# FIEC

## Amendment to Limit Government Interference with Abortion

23-07

2023

#### **Financial Impact Estimating Conference**

#### Amendment to Limit Government Interference with Abortion Serial Number 23-07

#### **Table of Contents**

Authorization
• Letter of Request for Financial Impact Estimating Conference (FIEC)
Current Law Tab 2
<ul> <li>Summary of Current Law</li> <li>Chapter 2022-69, Laws of Florida         <ul> <li>House of Representatives – Staff Final Bill Analysis, April 15, 2022</li> <li>The Florida Senate – Bill Analysis and Fiscal Impact Statement, February 1, 2022</li> </ul> </li> <li>Chapter 2023-21, Laws of Florida         <ul> <li>House of Representatives – Staff Final Bill Analysis, April 27, 2023</li> <li>The Florida Senate – Bill Analysis and Fiscal Impact Statement, March 27, 2023</li> <li>The Florida Senate – Bill Analysis and Fiscal Impact Statement, March 27, 2023</li> </ul> </li> <li>Sections 390.011025, F.S. – Termination of Pregnancies</li> <li>Section 286.31, F.S. – Prohibited Use of State Funds; Travel to Another State for Purpose of Abortion Services</li> <li>Section 101.161, F.S. – Referenda; ballots</li> <li>Renee B. v Florida Agency for Health Care Administration, Supreme Court of Florida, Decided July 12, 2001</li> </ul>
Federal Guidance Tab 3
State Reports
<ul> <li>Florida Senate Health Policy Committee – Florida Abortion Provisions Relating to HB 5 (2022) or SB 300 (2023), October 9, 2023</li> </ul>
Reports and Extracts Tab 5
<ul> <li>KFF – Status of Abortion Bans in the United States as of October 24, 2023</li> <li>KFF – Abortion Policy Tracker as of June 6, 2023</li> <li>Centers for Disease Control and Prevention (CDC) – Abortion Surveillance – United States, 2019</li> <li>Centers for Disease Control and Prevention (CDC) – Abortion Surveillance – United States, 2020</li> </ul>

• Office of Economic and Demographic Research (EDR) – Summary of Florida Specific Data in 2019-2020 CDC Reports and Supporting Data, October 10, 2023

- EDR Florida Abortion Statistics, October 13, 2023
- Agency for Health Care Administration (AHCA) Reported Induced Terminations of Pregnancy Total Cases by Patient County of Residence 2022 Year to Date, October 4, 2022
- AHCA Reported Induced Terminations of Pregnancy Total Cases by Patient County of Residence 2023 Year to Date, October 1, 2023
- The Journal of the American Medical Association Texas' Ban on Abortion in Early Pregnancy and Changes in Live Births, July 18, 2023
- Demography Fertility Effects of Abortion and Birth Control Pill Access for Minors, November 2008
- American Journal of Public Health Roe v Wade and American Fertility, February 1999
- The University of Chicago Illinois Abortion Update, May 2023
- Planned Parenthood Post-Dobbs: Planned Parenthood Sees 700% Increase in Abortion Patients Traveling to Illinois From Outside the Bi-State Region for Care [Press Release], June 23, 2023

Politico – Republicans Look to End Florida's Abortion-Haven Legacy, March 12, 2023 EDR Supporting Materials ...... Tab 7 Criminal Justice System, October 19, 2023 Educational Services, October 19, 2023 • Health and Human Services, October 19, 2023 Revenue Impact from Out-of-State Abortions Occurring in Florida, October 19, 2023 Materials from the Sponsor ...... Tab 8 Floridians Protecting Freedom Sponsor Submission to FIEC, October 18, 2023 Floridians Protecting Freedom – Additional Information, October 30, 2023 Criminal Justice Impact Conference – Summary of Final Actions, 2016 • Criminal Justice Estimating Conference – Capital and Operating Costs for the Department of Corrections for Use in Fiscal Impacts, Adopted March 27, 2023 House of Representatives – Staff Final Bill Analysis HB 7065, April 12, 2022 Floridians Protecting Freedom – Third Submission to the FIEC, November 15, 2023 Institute for Women's Policy Research – Submission to FIEC, October 27, 2023 • The Economic Impacts of Reproductive Health Restrictions in Florida Materials from Opponents ...... Tab 10 Susan B. Anthony Pro-Life America – FIEC Public Workshop, October 19, 2023 Susan B. Anthony Pro-Life America – Comment on Proposed Amendment 23-07's Negative Impact on Florida's Budget, October 31, 2023

The Heritage Foundation – Information for FIEC, November 9, 2023
 The Heritage Foundation – Amendment Analysis, November 9, 2023

• Florida Financial Impact Estimating Conference – Complete Financial Information Statement

## Tab 1

## **Authorization**



#### FLORIDA DEPARTMENT Of STATE

**RON DESANTIS** Governor **CORD BYRD** Secretary of State

September 7, 2023

Financial Impact Estimating Conference c/o Amy Baker Office of Economic and Demographic Research 111 West Madison Street, Ste. 574 Tallahassee, Florida 32399-6588

Dear Ms. Baker:

Section 100.371(13), Florida Statutes, provides that at the same time the Secretary of State submits an initiative petition to the Attorney General pursuant to section 15.21, the Secretary shall also submit a copy of the petition to the Financial Impact Estimating Conference.

The criteria in section 15.21, Florida Statutes, has been met for the initiative petition titled **Amendment to Limit Government Interference with Abortion,** Serial Number 23-07 and I have submitted the petition to the Attorney General. Therefore, I am also submitting a copy of the initiative petition to you.

Sincerely, Cord Byrd Secretary of State CB/am pc: Floridians Protecting Freedom, Inc.

Enclosures

#### CONSTITUTIONAL AMENDMENT FULL TEXT

Ballot Title: Amendment to Limit Government Interference with Abortion

**Ballot Summary:** No law shall prohibit, penalize, delay, or restrict abortion before viability or when necessary to protect the patient's health, as determined by the patient's healthcare provider. This amendment does not change the Legislature's constitutional authority to require notification to a parent or guardian before a minor has an abortion.

Article and Section Being Created or Amended: Creates - Article 1, New Section

**Full Text of the Proposed Amendment:** New Section, Amendment to Limit Government Interference with Abortion

Limiting government interference with abortion.— Except as provided in Article X, Section 22, no law shall prohibit, penalize, delay, or restrict abortion before viability or when necessary to protect the patient's health, as determined by the patient's healthcare provider.

**Initiative Information** 

Date Approved05/08/2023Sponsor Name:Floridians Protecting Freedom, Inc.Sponsor Address:Post Office Box 4068, Sarasota, FL 34230DS-DE 156 (10-2021)

Serial Number 23-07

R1S2.009, Fla. Admin. Code

### Tab 2

## **Current Law**

#### **Summary of Current Law**

Prepared for the FIEC by House and Senate Staff on October 11, 2023

In 2022, the Legislature passed HB 5 prohibiting a physician from performing an abortion if the physician determines the gestational age of the fetus is more than 15 weeks.<sup>1</sup> The bill became law and maintains medical<sup>2</sup> exceptions to the prohibition that were in effect under prior law while creating a new exception for fatal fetal abnormalities.<sup>3,4</sup> Shortly before the law was to take effect on July 1, 2022, various abortion providers filed a legal challenge to the 15-week prohibition. The case is currently pending before the Florida Supreme Court in *Planned Parenthood of Southwest and Central Florida v. State of Florida*.<sup>5</sup> The law is not enjoined and remains in effect throughout the duration of the pending litigation.

In 2023, the Legislature passed SB 300 prohibiting abortions if the gestational age of the fetus is more than 6 weeks. The bill retains the medical and fatal fetal abnormality exceptions and adds an exception for rape, incest, or human trafficking if the gestational age of the fetus is less than 15 weeks and the pregnant woman provides specified documentation. However, the provisions of SB 300 only take effect if specified events occur that change Florida's jurisprudence on the privacy clause in the state constitution, which include:

- The Florida Supreme Court:
  - Recedes from its decision in In Re T.W.<sup>6</sup> or its progeny; or
  - Determines that the Florida Constitution's privacy provision does not include abortion; or
  - Rules in favor of the state in case challenging the 15-week abortion ban (*Planned Parenthood of Southwest and Central Florida v. State of Florida*).

or

• Florida voters adopt a state constitutional amendment clarifying that the right to privacy does not include abortion.

To date, none of these events have occurred, and the provisions of HB 5 remain in effect.

<sup>&</sup>lt;sup>1</sup> 15 weeks is calculated based upon the first day of the woman's last menstrual period.

<sup>&</sup>lt;sup>2</sup> The medical exception applies if two physicians, or one physician in the case of an emergency, certify in writing that, in reasonable medical judgment, the termination of the pregnancy is necessary to save the pregnant woman's life or avert a serious risk of substantial and irreversible physical impairment of a major bodily function of the pregnant woman other than a psychological condition.

<sup>&</sup>lt;sup>3</sup> A "fatal fetal abnormality" is a terminal condition that, in reasonable medical judgment, regardless of the provision of lifesaving medical treatment, is incompatible with life outside the womb and will result in death upon birth or imminently thereafter.

<sup>&</sup>lt;sup>4</sup> Section 390.0111, F.S.

<sup>&</sup>lt;sup>5</sup> The Florida Supreme Court heard oral arguments on September 8, 2023, but to date has not rendered an opinion in this matter.

<sup>&</sup>lt;sup>6</sup> The Florida Supreme Court held in *In re T.W.* that the express right to privacy contained within Article I, s. 23 of the Florida Constitution "is clearly implicated in a woman's decision whether or not to continue her pregnancy".

#### **CHAPTER 2022-69**

#### Committee Substitute for House Bill No. 5

An act relating to reducing fetal and infant mortality; amending s. 381.84, F.S.; revising the purpose and requirements for the Comprehensive Statewide Tobacco Education and Use Prevention Program; revising a provision relating to a certain report to conform to changes made by the act; creating s. 383.21625, F.S.; providing a definition; requiring the Department of Health to contract with local healthy start coalitions for the creation of fetal and infant mortality review committees in all regions of the state; providing requirements for such committees; requiring local healthy start coalitions to report the findings and recommendations developed by the committees to the department annually; requiring the department to compile such findings and recommendations in a report and submit such report to the Governor and Legislature by a specified date and annually; authorizing the department to adopt rules; amending s. 390.011, F.S.; revising and providing definitions; amending s. 390.0111, F.S.; prohibiting a physician from performing a termination of pregnancy if the physician determines the gestational age of a fetus is more than a specified number of weeks; providing an exception; amending s. 390.0112, F.S.; revising a requirement that the directors of certain medical facilities submit a monthly report to the Agency for Health Care Administration; requiring certain physicians to submit such report to the agency; requiring the report to be submitted electronically on a form adopted by the agency, the Board of Medicine, and the Board of Osteopathic Medicine; requiring the report to include certain additional information; removing obsolete language; creating s. 395.1054, F.S.; requiring that certain hospitals participate in a minimum number of quality improvement initiatives developed in collaboration with the Florida Perinatal Quality Collaborative within the University of South Florida College of Public Health; providing an appropriation; providing an effective date.

Be It Enacted by the Legislature of the State of Florida:

Section 1. Subsections (2), (3), and (7) of section 381.84, Florida Statutes, are amended to read:

381.84 Comprehensive Statewide Tobacco Education and Use Prevention Program.—

(2) PURPOSE, FINDINGS, AND INTENT.—It is the purpose of this section to implement s. 27, Art. X of the State Constitution. The Legislature finds that s. 27, Art. X of the State Constitution requires the funding of a statewide tobacco education and use prevention program that focuses on tobacco use by youth. The Legislature further finds that the primary goals of the program are to reduce the prevalence of tobacco use among youth, adults, and pregnant women, and women who may become pregnant; reduce per capita tobacco consumption; and reduce exposure to environmental tobacco

1

smoke. Further, it is the intent of the Legislature to base increases in funding for individual components of the program on the results of assessments and evaluations. Recognizing that some components will need to grow faster than inflation, it is the intent of the Legislature to fund portions of the program on a nonrecurring basis in the early years so that those components that are most effective can be supported as the program matures.

(3) PROGRAM COMPONENTS AND REQUIREMENTS.—The department shall conduct a comprehensive, statewide tobacco education and use prevention program consistent with the recommendations for effective program components contained in the 1999 Best Practices for Comprehensive Tobacco Control Programs of the CDC, as amended by the CDC. The program shall include the following components, each of which shall focus on educating people, particularly <u>pregnant women</u>, women who may become <u>pregnant</u>, and youth and their parents, about the health hazards of tobacco and discouraging the use of tobacco:

(a) Counter-marketing and advertising; Internet resource center.—The counter-marketing and advertising campaign shall include, at a minimum, Internet, print, radio, and television advertising and shall be funded with a minimum of one-third of the total annual appropriation required by s. 27, Art. X of the State Constitution.

1. The campaign shall include an Internet resource center for copyrighted materials and information concerning tobacco education and use prevention, including cessation. The Internet resource center must be accessible to the public, including parents, teachers, and students, at each level of public and private schools, universities, and colleges in the state and shall provide links to other relevant resources. The Internet address for the resource center must be incorporated in all advertising. The information maintained in the resource center shall be used by the other components of the program.

2. The campaign shall use innovative communication strategies, such as targeting specific audiences who use personal communication devices and frequent social networking websites.

(b) Cessation programs, counseling, and treatment.—This program component shall include two subcomponents:

1. A statewide toll-free cessation service, which may include counseling, referrals to other local resources and support services, and treatment to the extent funds are available for treatment services; and

2. A local community-based program to disseminate information about tobacco-use cessation, how tobacco-use cessation relates to prenatal care and obesity prevention, and other chronic tobacco-related diseases.

 $\mathbf{2}$ 

(c) Surveillance and evaluation.—The program shall conduct ongoing epidemiological surveillance and shall contract for annual independent evaluations of the effectiveness of the various components of the program in meeting the goals as set forth in subsection (2).

(d) Youth school programs.—School and after-school programs shall use current evidence-based curricula and programs that involve youth to educate youth about the health hazards of tobacco, help youth develop skills to refuse tobacco, and demonstrate to youth how to stop using tobacco.

(e) Community programs and chronic disease prevention.—The department shall promote and support local community-based partnerships that emphasize programs involving youth, <u>pregnant women</u>, and <u>women who</u> <u>may become pregnant</u>, including programs for the prevention, detection, and early intervention of tobacco-related chronic diseases.

(f) Training.—The program shall include the training of health care practitioners, tobacco-use cessation counselors, and teachers by health professional students and other tobacco-use prevention specialists who are trained in preventing tobacco use and health education. Tobacco-use cessation counselors shall be trained by specialists who are certified in tobacco-use cessation.

(g) Administration and management, statewide programs, and county health departments.—The department shall administer the program within the expenditure limit established in subsection (8). Each county health department is eligible to receive a portion of the annual appropriation, on a per capita basis, for coordinating tobacco education and use prevention programs within that county. Appropriated funds may be used to improve the infrastructure of the county health department to implement the comprehensive, statewide tobacco education and use prevention program. Each county health department shall prominently display in all treatment rooms and waiting rooms counter-marketing and advertisement materials in the form of wall posters, brochures, television advertising if televisions are used in the lobby or waiting room, and screensavers and Internet advertising if computer kiosks are available for use or viewing by people at the county health department.

(h) Enforcement and awareness of related laws.—In coordination with the Department of Business and Professional Regulation, the program shall monitor the enforcement of laws, rules, and policies prohibiting the sale or other provision of tobacco to minors, as well as the continued enforcement of the Clean Indoor Air Act prescribed in chapter 386. The advertisements produced in accordance with paragraph (a) may also include information designed to make the public aware of these related laws and rules. The departments may enter into interagency agreements to carry out this program component.

3

(i) AHEC tobacco-use cessation initiative.—The AHEC network may administer the AHEC tobacco-use cessation initiative in each county within the state and perform other activities as determined by the department.

(7) ANNUAL REPORT REQUIRED.—By January 31 of each year, the department shall provide to the Governor, the President of the Senate, and the Speaker of the House of Representatives a report that evaluates the program's effectiveness in reducing and preventing tobacco use and that recommends improvements to enhance the program's effectiveness. The report must contain, at a minimum, an annual survey of youth attitudes and behavior toward tobacco, as well as a description of the progress in reducing the prevalence of tobacco use among youth, adults, and pregnant women, and women who may become pregnant; reducing per capita tobacco consumption; and reducing exposure to environmental tobacco smoke.

Section 2. Section 383.21625, Florida Statutes, is created to read:

383.21625 Fetal and infant mortality review committees.—

(1) As used in this section, the term "department" means the Department of Health.

(2) The department shall contract with local healthy start coalitions for the creation of fetal and infant mortality review committees in all regions of the state to improve fetal and infant mortality and morbidity in each region. Each committee shall:

(a) Review and analyze rates, trends, causes, and other data related to fetal and infant mortality and morbidity in a geographic area.

(b) Develop findings and recommendations for interventions and policy changes to reduce fetal and infant mortality and morbidity rates.

(c) Engage with local communities and stakeholders to implement recommended policies and procedures to reduce fetal and infant mortality and morbidity.

(3) Each local healthy start coalition shall report the findings and recommendations developed by each fetal and infant mortality review committee to the department annually. Beginning October 1, 2023, the department shall compile such findings and recommendations in an annual report, which must be submitted to the Governor, the President of the Senate, and the Speaker of the House of Representatives.

(4) The department may adopt rules necessary to implement this section.

Section 3. Subsections (6) and (7) of section 390.011, Florida Statutes, are renumbered as subsections (7) and (8), respectively, present subsections (8) through (13) are renumbered as subsections (10) through (15),

4

respectively, present subsection (6) is amended, and new subsections (6) and (9) are added to that section, to read:

390.011 Definitions.—As used in this chapter, the term:

(6) "Fatal fetal abnormality" means a terminal condition that, in reasonable medical judgment, regardless of the provision of life-saving medical treatment, is incompatible with life outside the womb and will result in death upon birth or imminently thereafter.

(7)(6) "Gestation" means the development of a human embryo or fetus <u>as</u> calculated from the first day of the pregnant woman's last menstrual period between fertilization and birth.

(9) "Medical abortion" means the administration or use of an abortioninducing drug to induce an abortion.

Section 4. Subsection (1) of section 390.0111, Florida Statutes, is amended to read:

390.0111 Termination of pregnancies.—

(1) TERMINATION <u>AFTER GESTATIONAL AGE OF 15 WEEKS</u> IN THIRD TRIMESTER; WHEN ALLOWED.—<u>A physician may not perform a</u> No termination of pregnancy <u>if the physician determines the gestational age</u> <u>of the fetus is more than 15 weeks shall be performed on any human being in</u> the third trimester of pregnancy unless one of the following conditions is met:

(a) Two physicians certify in writing that, in reasonable medical judgment, the termination of the pregnancy is necessary to save the pregnant woman's life or avert a serious risk of substantial and irreversible physical impairment of a major bodily function of the pregnant woman other than a psychological condition.

(b) The physician certifies in writing that, in reasonable medical judgment, there is a medical necessity for legitimate emergency medical procedures for termination of the pregnancy to save the pregnant woman's life or avert a serious risk of imminent substantial and irreversible physical impairment of a major bodily function of the pregnant woman other than a psychological condition, and another physician is not available for consultation.

(c) The fetus has not achieved viability under s. 390.01112 and two physicians certify in writing that, in reasonable medical judgement, the fetus has a fatal fetal abnormality.

Section 5. Section 390.0112, Florida Statutes, is amended to read:

390.0112 Termination of pregnancies; reporting.—

 $\mathbf{5}$ 

(1) The director of any medical facility in which abortions are performed, including surgical procedures and medical abortions, including a physician's office, shall submit a report each month to the agency. If the abortion is not performed in a medical facility, the physician performing the abortion shall submit the monthly report. The report <u>must may</u> be submitted electronically on a form adopted by the agency, the Board of Medicine, and the Board of <u>Osteopathic Medicine which</u>, may not include personal identifying information, and must include:

(a) Until the agency begins collecting data under paragraph (e), The number of abortions performed.

(b) The reasons such abortions were performed. If a woman upon whom an abortion is performed has provided evidence that she is a victim of human trafficking pursuant to s. 390.0111(3)(a)1.b.(IV), such reason must be included in the information reported under this section.

(c) For each abortion, the period of gestation at the time the abortion was performed.

(d) The number of infants born alive or alive immediately after an attempted abortion.

(e) Beginning no later than January 1, 2017, Information consistent with the United States Standard Report of Induced Termination of Pregnancy adopted by the Centers for Disease Control and Prevention.

(f) The number of medication abortion regimens prescribed or dispensed.

(2) The agency shall keep such reports in a central location for the purpose of compiling and analyzing statistical data and shall submit data reported pursuant to paragraph (1)(e) to the Division of Reproductive Health within the Centers for Disease Control and Prevention, as requested by the Centers for Disease Control and Prevention.

(3) If the termination of pregnancy is not performed in a medical facility, the physician performing the procedure shall be responsible for reporting such information as required in subsection (1).

(3)(4) Reports submitted pursuant to this section shall be confidential and exempt from the provisions of s. 119.07(1) and shall not be revealed except upon the order of a court of competent jurisdiction in a civil or criminal proceeding.

 $(\underline{4})(\underline{5})$  Any person required under this section to file a report or keep any records who willfully fails to file such report or keep such records may be subject to a \$200 fine for each violation. The agency shall be required to impose such fines when reports or records required under this section have not been timely received. For purposes of this section, timely received is defined as 30 days following the preceding month.

6

Section 6. Section 395.1054, Florida Statutes, is created to read:

<u>395.1054</u> Birthing quality improvement initiatives.—A hospital that provides birthing services shall at all times participate in at least two quality improvement initiatives developed in collaboration with the Florida Perinatal Quality Collaborative within the University of South Florida College of Public Health.

Section 7. For the 2022-2023 fiscal year, the sum of \$1,602,000 in recurring funds from the General Revenue Fund is appropriated to the Department of Health for the purpose of establishing fetal and infant mortality review committees under s. 383.21625, Florida Statutes.

Section 8. This act shall take effect July 1, 2022.

Approved by the Governor April 14, 2022.

Filed in Office Secretary of State April 14, 2022.

#### HOUSE OF REPRESENTATIVES STAFF FINAL BILL ANALYSIS

BILL #:CS/HB 5Reducing Fetal and Infant MortalitySPONSOR(S):Health Care AppropriationsSubcommittee, Grall and othersTIED BILLS:IDEN./SIM. BILLS:SB 146

FINAL HOUSE FLOOR ACTION: 78 Y's 39 N's GOVERNOR'S ACTION: Approved

#### SUMMARY ANALYSIS

CS/HB 5 passed the House on February 17, 2022, and subsequently passed the Senate on March 3, 2022.

The bill addresses fetal and infant mortality reduction related to fetal and infant mortality reviews (FIMR), hospital quality initiatives, comprehensive statewide tobacco education and use prevention, and abortion policy.

Fetal and infant mortality review (FIMR) is a community-based fetal and infant mortality review process to identify and address factors that affect infant mortality and morbidity, administered by Department of Health (DOH) contracts with Healthy Start Coalitions, FIMR programs are not available statewide. The bill requires DOH to contract for additional FIMR committees in all regions of the state. Each Coalition must report FIMR committee findings and recommendations to DOH annually and DOH must submit such in a report to the Governor, President of the Senate, and Speaker of the House of Representatives.

The Florida Perinatal Quality Collaborative (FPQC) partners with stakeholders and partners across the state to develop and implement quality initiatives to reduce maternal and infant mortality. FPQC's initiatives provide quality improvement data reports, toolkits, online toolboxes, and technical assistance to hospitals to assist with quality improvement initiatives. While many hospitals participate in FPQC initiatives, participation is voluntary and many do not. The bill requires hospitals that provide birthing services to participate in at least two quality improvement initiatives developed in collaboration with the FPQC.

The Comprehensive Statewide Tobacco Education and Use Prevention Program (Program) is a program based on best practices from the U.S. Centers for Disease Control and Prevention. The Program educates Floridians, particularly youth and their parents, about the hazards of tobacco and preventing use. The bill requires the Program to include a focus on pregnant women and women who may become pregnant.

Florida law prohibits abortions during the third trimester with certain medical exceptions. Current law also requires the physician performing the abortion to determine, by ultrasound, the gestational age of the fetus at the time the abortion is to be performed. The bill prohibits abortions if the physician performing abortion determines the gestational age of the fetus is more than 15 weeks, based on the first day of the woman's last menstrual period. This replaces the current prohibition against abortions during the third trimester. The bill retains the current maternal medical exceptions to prohibited abortions, and adds an exception for fatal fetal abnormalities.

Current law requires abortion providers to submit a monthly report to the Agency for Health Care Administration, but does not require them to report whether the abortion was due to human trafficking, or the number of medication abortion regimens prescribed or dispensed by abortion providers. The bill requires abortion providers to report whether abortions were due to human trafficking. The bill addresses potential data reporting gaps by clarifying that both surgical and medication-induced abortions must be reported and requiring providers to report the number of medication abortion regimens prescribed and dispensed. The bill also requires AHCA, the Board of Medicine and the Board of Osteopathic Medicine to adopt an electronic reporting form.

The bill appropriates \$1,602,000 in recurring General Revenue to the DOH, and has no fiscal impact on local governments.

The bill was approved by the Governor on April 14, 2022, ch. 2022-69, L.O.F., and will become effective on July 1, 2022.

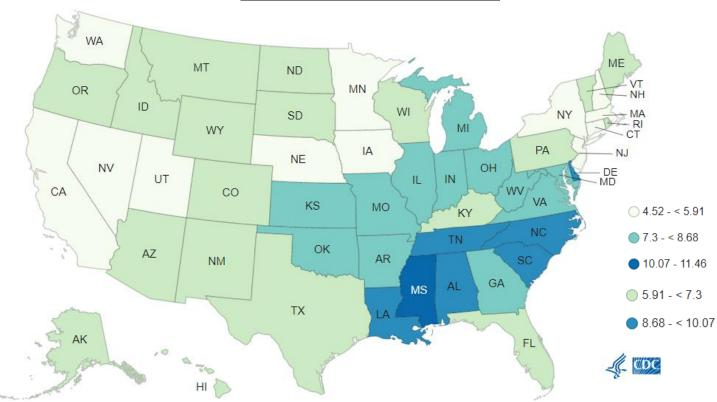
#### I. SUBSTANTIVE INFORMATION

#### A. EFFECT OF CHANGES:

#### Background

#### **Infant Mortality**

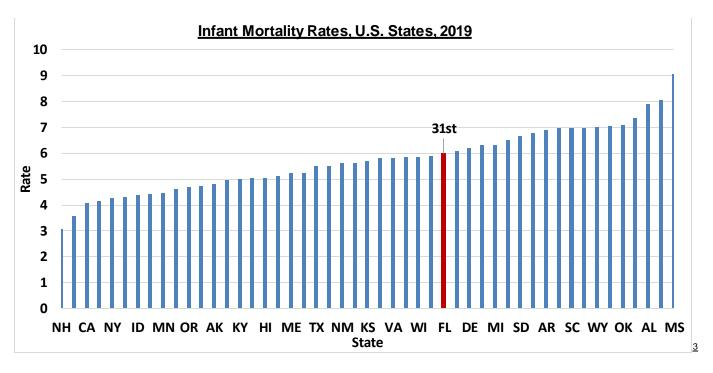
Infant mortality is the death of an infant before the first birthday. The infant mortality rate is the number of infant deaths for every 1,000 live births. In addition to giving key information about maternal and infant health, the infant mortality rate is a marker of the overall health of a society. In 2019, the infant mortality rate in the United States was 5.6 deaths per 1,000 live births.<sup>1</sup>



Infant Mortality Rates by State – 2019<sup>2</sup>

https://www.cdc.gov/reproductivehealth/maternalinfanthealth/infantmortality.htm (last visited March 11, 2022). <sup>2</sup> Centers for Disease Control and Prevention, *Infant Mortality Rates by State,* <u>https://www.cdc.gov/nchs/pressroom/sosmap/infant\_mortality\_rates/infant\_mortality.htm</u> (last visited March 11, 2022).

<sup>&</sup>lt;sup>1</sup> Centers for Disease Control and Prevention, Infant Mortality,



#### Infant Mortality in Florida

The Department of Health (DOH) reports annually on fetal and infant deaths through the Florida Vital Statistics Annual Report.<sup>4</sup> This report provides the number of fetal deaths per 1,000 live births, the number of deaths by race, and compares that data to national figures. Florida ranks 18<sup>th</sup> in the nation in infant mortality with a rate of six deaths per 1,000 live births (1,213 in 2020).<sup>5</sup>

In Florida, the leading causes of infant mortality, per 1,000 live births, are:<sup>6</sup>

- Birth defects (1.1);
- Preterm and low birth weight (0.9);
- Unintentional injuries (0.5);
- Maternal complications of pregnancy (0.4);
- Complications of placenta, cord, and membranes (0.3); and
- Sudden Infant Death Syndrome (0.3).

Note that Vermont's rate was determined unreliable for 2019 by the CDC and is not included in this chart.

<sup>&</sup>lt;sup>3</sup> Centers for Disease Control and Prevention, Reproductive Health – Infant Mortality Rates by State, 2019,

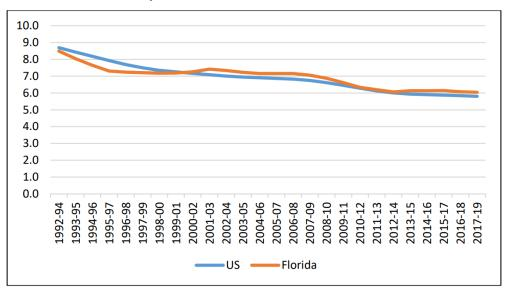
https://www.cdc.gov/reproductivehealth/maternalinfanthealth/infantmortality.htm#infant (last visited March 11, 2022).

<sup>&</sup>lt;sup>4</sup> Florida Vital Statistics Annual Report 2020, <u>http://www.flpublichealth.com/VSbook/PDF/2020/Fetal.pdf</u> (last visited March 11, 2022). <sup>5</sup> Id. See also Centers for Disease Control and Prevention, Infant Mortality Rates by State (2019),

https://www.cdc.gov/nchs/pressroom/sosmap/infant\_mortality\_rates/infant\_mortality.htm (last visited March 11, 2022).

<sup>&</sup>lt;sup>6</sup> Presentation by Shay Chapman, BSN, MBA, Deputy Division Director, Community Health Promotion, Sept. 21, 2021 meeting of the Professions and Public Health Subcommittee, available at

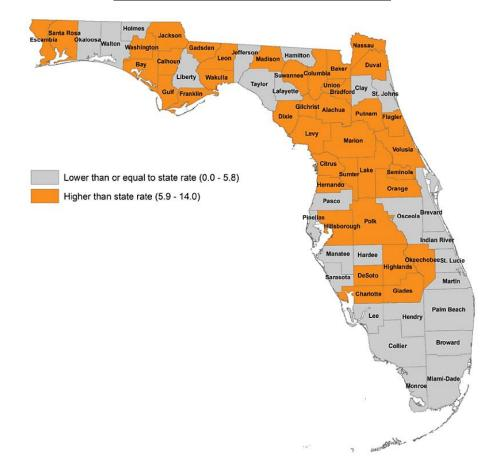
https://www.myfloridahouse.gov/Sections/Documents/loaddoc.aspx?PublicationType=Committees&CommitteeId=3093&Session=2022 &DocumentType=Meeting+Packets&FileName=pph+9-21-21.pdf (last visited March 11, 2022).



Infant Mortality Rates, 1992-2019, Florida vs. the United States

Source: Florida CHARTS, <u>www.flhealthcharts.com</u>.

#### Florida Infant Mortality Rates by County<sup>7</sup>



Fetal and Infant Mortality Review

<sup>7</sup> ld.

Fetal and infant mortality review (FIMR) is a process of community-based fetal and infant mortality reviews aimed at addressing factors and issues that affect infant mortality and morbidity. FIMR committees aim to gain knowledge through the reviews to empower communities to enhance services, influence policy, and direct planning efforts that will ultimately lower infant mortality rates. The process is based on the National FIMR model which supports case review and interventions at the local level.<sup>8</sup>

#### FIMR Process

In Florida, FIMR committees operate in a two-tier structure consisting of Healthy Start Coalitions (Coalition) and Case Review Teams (CRT). The FIMR process begins when infant death cases are selected for review by a committee within the Healthy Start Coalition (Coalition) based on specific criteria, including type of death, residence and race. Information is abstracted from birth, death, medical, hospital and autopsy records. Efforts are also made to interview the family. No information which identifies the family or medical providers is included on the abstraction form.<sup>9</sup>

Case summaries are developed by the Coalition committee and presented to the CRT, a multidisciplinary group of community medical and social service professionals. This group usually includes a district and local health officer, obstetrician, pediatrician, social worker, nurse-midwife, a hospital and community nurse, coroner or medical examiner, interviewer, abstractor, community outreach worker, mental health counselor, and other people important to the individual reviews. The CRT examines each case to determine medical, social, financial and other issues that may have impacted the poor birth outcome. Recommendations for community action are crafted by the CRT based on review findings. These recommendations are shared with the Community Action Group, a group of volunteers working with at-risk families and other partner agencies<sup>10</sup> in the region to implement and develop street-level outreach activities.<sup>11</sup>

FIMR work has several benefits, such as including the perspective of the family, identifying issues unique to a community, allowing for targeted initiatives, and engaging community leaders to identify and implement solutions.<sup>12</sup>

#### FIMR in Florida

DOH contracts with Healthy Start Coalitions around the state for FIMR programs.<sup>13</sup> FIMR is not a statewide program and there is no statutory directive for the FIMR process; programs are authorized in the General Appropriations Act. Approximately half of the counties in the state participate in a FIMR program.<sup>14</sup> Currently, Florida has:<sup>15</sup>

- 11 state-funded FIMR programs though contracts with Healthy Start;
- 3 FIMRs funded through the County Health Departments (Orange, Osceola, and Palm Beach counties); and
- 2 FIMRs independently funded (Hillsborough and Indian River counties); and

<sup>&</sup>lt;sup>8</sup> Florida Department of Health, *FIMR, available at <u>http://www.doh.state.fl.us/family/mch/FIMR/fimr\_facts.html</u> (last visited March 11, 2022).* 

<sup>&</sup>lt;sup>9</sup> ld.

<sup>&</sup>lt;sup>10</sup> Partner agencies may include health departments, hospitals, medical societies, schools, community and business leaders, and consumers

<sup>&</sup>lt;sup>11</sup> Supra, note 8.

<sup>&</sup>lt;sup>12</sup> National Fetal and Infant Mortality Review Program, A Guide for Communities: Fetal and Infant Mortality Review Manual, 2<sup>nd</sup> Edition (2008), <u>https://ncfrp.org/wp-content/uploads/NCRPCD-Docs/FIMRManual.pdf</u> (last visited March 11, 2022).

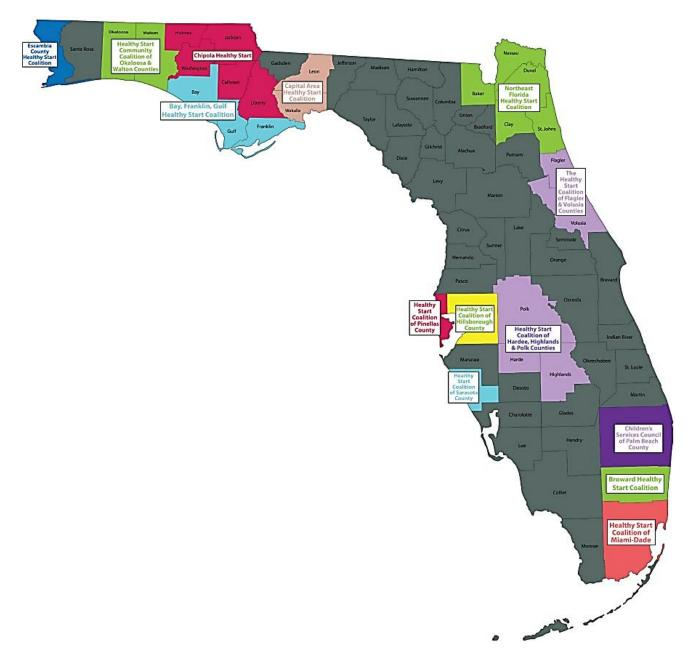
<sup>&</sup>lt;sup>13</sup> Email from Andrew Love, Director of Legislative Planning, Department of Health, Infant Mortality Policy Recommendations (Sept. 2, 2021).

<sup>&</sup>lt;sup>14</sup> Email from Andrew Love, Director of Legislative Planning, Department of Health, Follow Up Documents (July 26, 2021). See also Presentation by Cathy Timuta, CEO, Florida Association of Healthy Start Coalitions, Inc., and Faye Johnson, CEO, Northeast Florida Healthy Start Coalition, Inc., Oct. 13, 2021 meeting of the Professions and Public Health Subcommittee, available at

https://www.myfloridahouse.gov/Sections/Documents/loaddoc.aspx?PublicationType=Committees&CommitteeId=3093&Session=2022 &DocumentType=Meeting+Packets&FileName=pph+10-13-21.pdf (last visited March 11, 2022). <sup>15</sup> Id.

• 1 inactive FIMR (St. Lucie County).

#### Healthy Start Coalition FIMR Programs<sup>16</sup>



#### Comprehensive Statewide Tobacco Education and Use Prevention

On November 7, 2006, the voters in the State of Florida adopted Amendment 4, creating the Comprehensive Statewide Tobacco Education and Prevention Program.<sup>17</sup> Pursuant to the amendment, the state is required to create a comprehensive, statewide program consistent with the United States Department of Health and Human Services, Centers for Disease Control and Prevention 1999 best

 <sup>&</sup>lt;sup>16</sup> Presentation by Cathy Timuta, CEO, Florida Association of Healthy Start Coalitions, Inc., and Faye Johnson, CEO, Northeast Florida Healthy Start Coalition, Inc., Oct. 13, 2021 meeting of the Professions and Public Health Subcommittee, available at <a href="https://www.myfloridahouse.gov/Sections/Documents/loaddoc.aspx?PublicationType=Committees&CommitteeId=3093&Session=2022&BDocumentType=Meeting+Packets&FileName=pph+10-13-21.pdf">https://www.myfloridahouse.gov/Sections/Documents/loaddoc.aspx?PublicationType=Committees&CommitteeId=3093&Session=2022</a> <a href="https://www.myfloridahouse.gov/Sections/Documents/loaddoc.aspx?PublicationType=Committees&CommitteeId=3093&Session=2022">https://www.myfloridahouse.gov/Sections/Documents/loaddoc.aspx?PublicationType=Committees&CommitteeId=3093&Session=2022</a> <a href="https://www.myfloridahouse.gov/Sections/Documents/loaddoc.aspx?PublicationType=Committees&CommitteeId=3093&Session=2022">https://www.myfloridahouse.gov/Sections/Documents/loaddoc.aspx?PublicationType=Committees&CommitteeId=3093&Session=2022</a> <a href="https://www.myfloridahouse.gov/Sections/Documents/loaddoc.aspx?PublicationType=Committees@CommitteeId=3093&Session=2022">https://www.myfloridahouse.gov/Sections/Documents/loaddoc.aspx?PublicationType=Committees@CommitteeId=3093&Session=2022</a> <a href="https://www.myfloridahouse.gov/Sections">https://www.myfloridahouse.gov/Sections/Documents/loaddoc.aspx?PublicationType=Committees@CommitteeId=3093&Session=2022</a> <a href="https://www.myfloridahouse.gov/Sections">https://www.myfloridahouse.gov/Sections/Documents/loaddoc.aspx?PublicationType=Committees@CommitteeId=3093&Session=2022">https://www.myfloridahouse.gov/Sections/Documents/loaddoc.aspx?PublicationType=Committees@CommitteeId=3093&Session=2022</a> <a href="https://www.myfloridahouse.gov/Sections/loaddoc.aspx?">https://www.myfloridahouse.gov/Sections/loaddoc.aspx?">https://www.myfloridahouse.gov/Sections/loaddoc.aspx?</a> <a href="https://www.myfloridahouse.gov/Sections/loaddoc.aspx?

practices, as periodically amended. The program must consist, at a minimum, of the following components:<sup>18</sup>

- An advertising campaign, funded by at least one-third of the required annual appropriation;
- Evidence-based curricula and programs to educate youth about tobacco and discourage their use of it;
- Programs of local community-based partnerships;
- Enforcement of laws, regulations, and policies against the sale or other provision of tobacco to minors, and the possession of tobacco by minors; and
- Publicly-reported annual evaluations to ensure that moneys appropriated for the program are spent properly.

The Constitution specifies that the Legislature must appropriate 15 percent of the total gross funds that tobacco companies paid to the State of Florida in 2005 under the Tobacco Settlement. This amount must be adjusted annually for inflation using the Consumer Price Index. For Fiscal Year 2021-2022, the mandated appropriation is \$73.9 million.<sup>19</sup>

In 2007, the Legislature created section 381.84, Florida Statutes, the Comprehensive Statewide Tobacco Education and Use Prevention Program (Program), to implement the constitutional amendment. The Program consists of nine components:<sup>20</sup>

- Counter-marketing and advertising;
- Cessation programs, counseling and treatment;
- Surveillance and education;
- Youth and school programs;
- Community programs and chronic disease prevention;
- Training of health care practitioners, tobacco-use cessation counselors and teachers;
- Administration and management;
- Enforcement and awareness of related laws; and
- The area health education centers (AHEC) tobacco-use cessation initiative.

The Program requires each component to focus on educating people, particularly youth and their parents, about the hazards of tobacco and discouraging the use of tobacco. The Program does not specifically address pregnant women and women who may become pregnant.

#### **Hospitals and Infant Mortality**

Hospitals are regulated by the Agency for Health Care Administration (AHCA) under chapter 395, F.S., and the general licensure provisions of part II, of chapter 408, F.S. Hospitals offer a range of health care services with beds for use beyond 24 hours by individuals requiring diagnosis, treatment, or care.<sup>21</sup> Hospitals must make regularly available at least clinical laboratory services, diagnostic X-ray services, and treatment facilities for surgery or obstetrical care, or other definitive medical treatment.<sup>22</sup> Currently, hospitals that provide birthing services must incorporate information on safe sleep practices and the possible causes of Sudden Unexpected Infant Death into postpartum instruction on the care of newborns. Hospitals must also provide parents with an informational pamphlet on infant and childhood eye and vision disorders.<sup>23</sup>

#### Florida Perinatal Quality Collaborative

<sup>&</sup>lt;sup>18</sup> ld.

<sup>&</sup>lt;sup>19</sup> Fla. General Appropriation Act Fiscal Year 2021-2022, SB 2500 item 458.

<sup>&</sup>lt;sup>20</sup> S. 381.84(3), F.S.

<sup>&</sup>lt;sup>21</sup> S. 395.002(12), F.S.

<sup>&</sup>lt;sup>22</sup> ld. <sup>23</sup> S. 395.1053, F.S.

The Florida Perinatal Quality Collaborative (FPQC) was established in 2010 and housed in the Chiles Center at the University of South Florida College of Public Health. FPQC aims to improve Florida's maternal and infant health outcomes through evidence-based perinatal care. FPQC partners with stakeholders, such as perinatal-related organizations, individuals, families, health professionals, hospitals, and payers to develop and implement quality improvement initiatives at partner hospitals that provide birthing services (labor and delivery) to address maternal and infant mortality.<sup>24</sup> FPQC's initiatives provide quality improvement data reports, toolkits, online toolboxes, and technical assistance to hospitals to assist with implementing process changes to carry out quality improvement initiatives.

Hospital participation in FPQC initiatives is voluntary.

Currently, FPQC has four active initiatives:<sup>25</sup>

- Promoting Primary Vaginal Deliveries (PROVIDE):<sup>26</sup> The goal of the PROVIDE Initiative is to improve maternal and newborn outcomes by applying evidence-based interventions to promote primary vaginal deliveries at Florida delivery hospitals and ultimately reduce Nulliparous, Term, Singleton, Vertex cesareans.<sup>27</sup> Seventy-five hospitals currently participate in PROVIDE.
- Family-Centered Care in the NICU (PAIRED):<sup>28</sup> PAIRED helps hospital neonatal intensive care units (NICU) develop and implement unit-specific strategies to improve how a family engages with the NICU staff to assist in the care of their infant in a way that provides value to the family and to the NICU team. As its centerpiece project, this initiative facilitates adoption or expansion of safe skin-to-skin care, which has a growing evidence base for achieving better infant and family outcomes. Sixteen hospitals currently participate in PAIRED.
- Perinatal Quality Indicators System (PQI):<sup>29</sup> The PQI initiative supports hospital quality improvement efforts by providing hospital-specific semi-annual or guarterly reports of perinatal indicators and related reports. PQI is offered to all Florida delivery hospitals at no charge and hospitals can enroll at any time. Fifty-six hospitals currently participate in PQI.
- Maternal Opioid Recovery Effort (MORE):<sup>30</sup> MORE works with providers, hospitals, and other stakeholders to improve identification, clinical care, and coordinated treatment and support for pregnant women with opioid use disorder (OUD) and their infants. MORE focuses on standardization related to OUD screening, prevention, treatment, and comprehensive discharge planning. Thirty-one hospitals are currently participating in MORE.

Since the MORE initiative began in November 2019, participating hospitals have substantially increased screening for substance use disorder, mental health, intimate partner violence, and infectious diseases, as indicated by the graph below.<sup>31</sup>

https://health.usf.edu/publichealth/chiles/fpgc/paired (last visited March 11, 2022).

https://health.usf.edu/publichealth/chiles/fpqc/MORE (last visited March 11, 2022).

<sup>&</sup>lt;sup>24</sup> USF Health College of Public Health, Florida Perinatal Quality Collaborative – About the FPQC,

https://health.usf.edu/publichealth/chiles/fpgc/about (last visited March 11, 2022).

<sup>&</sup>lt;sup>25</sup> USF Health College of Public Health, Florida Perinatal Quality Collaborative, https://health.usf.edu/publichealth/chiles/fpgc (last visited March 11, 2022).

<sup>&</sup>lt;sup>26</sup> USF Health College of Public Health, Florida Perinatal Quality Collaborative – Promoting Vaginal Deliveries. https://health.usf.edu/publichealth/chiles/fpgc/provide (last visited March 11, 2022).

<sup>&</sup>lt;sup>27</sup> Nulliparous, Term, Singleton, Vertex (NTSV) Cesareans are cesarean births where babies are at or beyond 37.0 weeks gestation to women in their first pregnancy, that are singleton (no twins or beyond) and in the vertex presentation (no breech or transverse positions).

<sup>&</sup>lt;sup>28</sup> USF Health College of Public Health, Florida Perinatal Quality Collaborative – PAIRED Initiative,

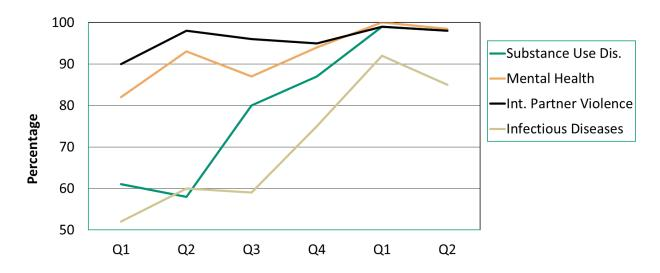
<sup>&</sup>lt;sup>29</sup> USF Health College of Public Health, Florida Perinatal Quality Collaborative – Perinatal Quality Indicators System,

https://health.usf.edu/publichealth/chiles/fpqc/indicators (last visited March 11, 2022). <sup>30</sup> USF Health College of Public Health, *Florida Perinatal Quality Collaborative – Maternal Opioid Recovery Effort (MORE)*,

<sup>&</sup>lt;sup>31</sup> Presentation by William Sappenfield, MD, MPH, CPH, Professor, Director of Chiles Center, University of South Florida, Oct. 13, 2021 meeting of the Professions and Public Health Subcommittee, available at:

https://www.myfloridahouse.gov/Sections/Documents/loaddoc.aspx?PublicationType=Committees&CommitteeId=3093&Session=2022 &DocumentType=Meeting+Packets&FileName=pph+10-13-21.pdf (last visited March 11, 2022).

Maternal Screening in MORE-Participating Hospitals, 2020-2021<sup>32</sup>



#### Federal Law on Abortion

In 1973, the foundation of modern abortion jurisprudence, *Roe v. Wade*<sup>33</sup>, was decided by the U.S. Supreme Court (Supreme Court). The Supreme Court determined that a woman's right to an abortion is part of a fundamental right to privacy guaranteed under the Due Process Clause of the Fourteenth Amendment of the U.S. Constitution. Further, the Court reasoned that state regulation limiting the exercise of this right is subject to strict scrutiny: it must be justified by a compelling state interest, and must be narrowly drawn.<sup>34</sup> In 1992, the fundamental holding of *Roe* was upheld by the U.S. Supreme Court in Planned Parenthood v. Casev.35

#### The Viability Standard

In Roe v. Wade, the Supreme Court established a rigid trimester framework dictating when, if ever, states can regulate abortion.<sup>36</sup> The Court held that states could not regulate abortions during the first trimester of pregnancy.<sup>37</sup> With respect to the second trimester, the Court held that states could only enact regulations aimed at protecting the mother's health, not the fetus's life. Therefore, no ban on abortions is permitted during the second trimester. The state's interest in the life of the fetus becomes sufficiently compelling only at the beginning of the third trimester, allowing it to prohibit abortions. Even then, the Court requires states to permit an abortion in circumstances necessary to preserve the health or life of the mother.38

The current viability standard is set forth in *Planned Parenthood v. Casev.*<sup>39</sup> Recognizing that medical advancements in neonatal care can advance viability to a point somewhat earlier than the third trimester, the Supreme Court rejected the trimester framework and, instead, limited the states' ability to regulate abortion pre-viability. Thus, while upholding the underlying holding in Roe, which authorizes states to "regulate, and even proscribe, abortion except where it is necessary, in appropriate medical judgment, for the preservation of the life or health of the mother[,]"40 the Court determined that the line for this authority should be drawn at "viability," because "there may be some medical developments that

<sup>32</sup> Id.

<sup>34</sup> Id.

<sup>&</sup>lt;sup>33</sup> Roe v. Wade, 410 U.S. 113 (1973).

<sup>35</sup> Casey, 505 U.S. 833 (1992). <sup>36</sup> Roe, 410 U.S. 113 (1973).

<sup>&</sup>lt;sup>37</sup> *Id.* at 163-64.

<sup>&</sup>lt;sup>38</sup> Id. at 164-165.

<sup>&</sup>lt;sup>39</sup> Planned Parenthood of SE Pa. v. Casey, 505 U.S. 833 (1992). <sup>40</sup> See Roe, 410 U.S. at 164-65.

affect the precise point of viability . . . but this is an imprecision within tolerable limits given that the medical community and all those who must apply its discoveries will continue to explore the matter."<sup>41</sup> Furthermore, the Court recognized that "[i]n some broad sense it might be said that a woman who fails to act before viability has consented to the State's intervention on behalf of the developing child."<sup>42</sup>

#### The Undue Burden Standard

In *Planned Parenthood v. Casey*, the Supreme Court established the undue burden standard for determining whether a law places an impermissible obstacle to a woman's right to an abortion. The Court held that health regulations which impose undue burdens on the right to abortion are invalid.<sup>43</sup> State regulation imposes an "undue burden" on a woman's decision to have an abortion if it has the purpose or effect of placing a substantial obstacle in the path of the woman who seeks the abortion of a nonviable fetus.<sup>44</sup> However, the court opined, not every law which makes the right to an abortion more difficult to exercise is an infringement of that right.<sup>45</sup>

#### The Medical Emergency Exception

In *Doe v. Bolton*, the Supreme Court was faced with determining, among other things, whether a Georgia statute criminalizing abortions (pre- and post-viability), except when determined to be necessary based upon a physician's "best clinical judgment," was unconstitutionally void for vagueness for inadequately warning a physician under what circumstances an abortion could be performed.<sup>46</sup> In its reasoning, the Court agreed with the district court decision that the exception was not unconstitutionally vague, by recognizing that:

[T]he medical judgment may be exercised in the light of all factors—physical, emotional, psychological, familial, and the woman's age-relevant to the well-being of the patient. All these factors may relate to health. This allows the attending physician the room he needs to make his best medical judgment.<sup>47</sup>

This broad interpretation of what constitutes a medical emergency was later tested in *Casey*<sup>48</sup>, albeit in a different context. One question before the Supreme Court in *Casey* was whether the medical emergency exception to a 24-hour waiting period for an abortion was too narrow in that there were some potentially significant health risks that would not be considered "immediate."<sup>49</sup> The exception in question provided that a medical emergency is:

[T]hat condition which, on the basis of the physician's good faith clinical judgment, so complicates the medical condition of a pregnant woman as to necessitate the immediate abortion of her pregnancy to avert her death or for which a delay will create serious risk of substantial and irreversible impairment of a major bodily function.<sup>50</sup>

In evaluating the more objective standard under which a physician is to determine the existence of a medical emergency, the Court in *Casey* determined that the exception would not significantly threaten

<sup>&</sup>lt;sup>41</sup> See Casey, 505 U.S. at 870.

<sup>&</sup>lt;sup>42</sup> Id.

<sup>&</sup>lt;sup>43</sup> ld. at 878.

<sup>&</sup>lt;sup>44</sup> ld. at 877

<sup>&</sup>lt;sup>45</sup> ld. at 873.

<sup>&</sup>lt;sup>46</sup> Doe, 410 U.S. at 179 (1973). Other exceptions, such as in cases of rape and when, "[t]he fetus would very likely be born with a grave, permanent, and irremediable mental or physical defect." *Id.* at 183. *See also, U.S. v. Vuitich*, 402 U.S. 62, 71-72 (1971) (determining that a medical emergency exception to a criminal statute banning abortions would include consideration of the mental health of the pregnant woman).

<sup>&</sup>lt;sup>47</sup> Doe, 410 U.S. at 192.

<sup>48</sup> Casey, 505. U.S. 833 (1992).

<sup>&</sup>lt;sup>49</sup> *Id.* at 880.

<sup>&</sup>lt;sup>50</sup> *Id.* at 879 (quoting 18 Pa. Cons. Stat. § 3203 (1990)).

the life and health of a woman and imposed no undue burden on the woman's right to have an abortion.<sup>51</sup>

#### Jackson Women's Health Organization v. Dobbs

In 2018, Mississippi enacted the Gestational Age Act (Act) which prohibited a person from performing an abortion if the probable gestational age of the fetus is greater than 15 weeks. Jackson Women's Health Organization filed a lawsuit challenging the Act alleging that it was an unconstitutional previability ban on abortion. The state argued the Act was a constitutional restriction on abortion. The federal trial court ruled in favor of Jackson Women's Health Organization, which was upheld by the Fifth Circuit of Appeals.<sup>52</sup>

The lawsuit matter is currently pending before the Supreme Court, which held oral arguments on December 1, 2021.<sup>53</sup>

#### Florida Abortion Law

#### Right to Abortion

The Florida Constitution, as interpreted by Florida courts, affords greater privacy rights than those provided by the U.S. Constitution. While the federal Constitution traditionally shields enumerated and implied individual liberties from state or federal intrusion, the Supreme Court has noted that state constitutions may provide greater protections.<sup>54</sup> Unlike the U.S. Constitution, Article I, s. 23 of the Florida Constitution contains an express right to privacy:

Every natural person has the right to be let alone and free from governmental intrusion into the person's private life except as otherwise provided herein. This section shall not be construed to limit the public's right of access to public records and meetings as provided by law.

The Florida Supreme Court opined in *In re T.W.* that this section provides greater privacy rights than those implied by the U.S. Constitution.<sup>55</sup>

The Florida Supreme Court has recognized Florida's constitutional right to privacy "is clearly implicated in a woman's decision whether or not to continue her pregnancy."<sup>56</sup> In *In re T.W.*, the Florida Supreme Court ruled that:<sup>57</sup>

[P]rior to the end of the first trimester, the abortion decision must be left to the woman and may not be significantly restricted by the state. Following this point, the state may impose significant restrictions only in the least intrusive manner designed to safeguard the health of the mother. Insignificant burdens during either period must substantially further important state interests....Under our Florida Constitution, the state's interest becomes compelling upon viability....Viability under Florida law occurs at that point in time when the fetus becomes capable of meaningful life outside the womb through standard medical procedures.

https://www.supremecourt.gov/search.aspx?filename=/docket/docketfiles/html/public/19-1392.html (last visited March 11, 2022). <sup>54</sup> Pruneyard Shopping Center v. Robins, 100 S.Ct. 2035, 2040 (1980), cited in *In re T.W.*, 551 So.2d 1186, 1191 (Fla. 1989). <sup>55</sup> Id. at 1191-1192.

<sup>&</sup>lt;sup>51</sup> *Id.* at 880.

<sup>&</sup>lt;sup>52</sup> See Jackson Women's Health Organization v. Dobbs, 945 F.3d 265 (5<sup>th</sup> Cir. 2019).

<sup>&</sup>lt;sup>53</sup> See Dobbs v. Jackson Women's Health Organization, Case No. 19-1932, available at

<sup>&</sup>lt;sup>56</sup> ld. at 1192.

<sup>&</sup>lt;sup>57</sup> ld. at 1193.

The court recognized that after viability, the state can regulate abortion in the interest of the unborn child if the mother's health is not in jeopardy.<sup>58</sup>

The state may regulate abortion pre-viability based upon its interest in maternal health beginning in the second trimester. In *Fla. Women's Medical Clinic, Inc. v. Smith,* the court held that the state has an interest in maternal health only after the first trimester, not before, and may not impose substantive clinical standards in the first trimester.<sup>59</sup>

#### Abortion Regulation

Abortion clinics are regulated by the Agency for Health Care Administration (AHCA) under ch. 390, F.S. Physicians performing abortions (which may take place in abortion clinics, hospitals, physician offices or other physician settings) are regulated by the Department of Health (DOH) under chs. 458 and 459 F.S.

In Florida, abortion is defined as the termination of a human pregnancy with an intention other than to produce a live birth or to remove a dead fetus.<sup>60</sup> An abortion must be performed by a physician<sup>61</sup> licensed under ch. 458, F.S., or ch. 459, F.S., or a physician practicing medicine or osteopathic medicine in the employment of the United States.<sup>62</sup>

Florida law prohibits abortions after viability, as well as during the third trimester, unless a medical exception exists. Section 390.01112(1), F.S., prohibits an abortion from being performed if a physician determines that, in reasonable medical judgment, the fetus has achieved viability.<sup>63</sup> Section 390.0111, F.S., prohibits an abortion from being performed during the third trimester.<sup>64</sup> Exceptions to both of these prohibitions exist if:

- Two physicians certify in writing that, in reasonable medical judgment, the termination of the pregnancy is necessary to save the pregnant woman's life or avert a serious risk of substantial and irreversible physical impairment of a major bodily function of the pregnant woman other than a psychological condition; or
- One physician certifies in writing that, in reasonable medical judgment, there is a medical necessity for legitimate emergency medical procedures for termination of the pregnancy to save the pregnant woman's life or avert a serious risk of imminent substantial and irreversible physical impairment of a major bodily function of the pregnant woman other than a psychological condition, and another physician is not available for consultation.<sup>65</sup>

Current law requires the physician performing the abortion to verify the probable gestational age of the fetus, by ultrasound, at the time the abortion is performed.<sup>66</sup> The physician performing the abortion, or person qualified to operate an ultrasound who is working with in conjunction with the physician, must perform the ultrasound.<sup>67</sup>

<sup>66</sup> Section 390.0111(3)(a)1.b.ll, F.S.

<sup>67</sup> Section 390.0111(3), F.S.

<sup>58</sup> ld. at 1194.

<sup>&</sup>lt;sup>59</sup> <u>Fla. Women's Medical Clinic, Inc. v. Smith</u>, 478 F.Supp. 233 (S.D. Fla. 1979); <u>Fla. Women's Medical Clinic, Inc. v. Smith</u>, 536 F.Supp. 1048 (S.D. Fla. 1982).

<sup>&</sup>lt;sup>60</sup> Section 390.011(1), F.S.

<sup>&</sup>lt;sup>61</sup> Section 390.0111(2), F.S.

<sup>&</sup>lt;sup>62</sup> Section 390.011(8), F.S.

<sup>&</sup>lt;sup>63</sup> Viability is defined as the stage of fetal development when the life of a fetus is sustainable outside the womb through standard medical measures. Section 390.011(13), F.S.

<sup>&</sup>lt;sup>64</sup> Section 390.011(11), F.S., defines the third trimester to mean the weeks of pregnancyafter the 24th week of pregnancy. <sup>65</sup> Sections 390.0111(1)(a) and (b) and 390.01112(1)(a) and (b), F.S.

Any person who willfully performs, or actively participates in, an abortion in violation of these statutory requirements commits a third degree felony and commits a second-degree felony if the woman dies.<sup>68</sup>

#### Abortion Data Reporting

Section 390.0112, F.S., requires the medical director of medical facilities where abortions are performed to submit a monthly report to AHCA that must contain information consistent with the United States Standard Report of Induced Termination of Pregnancy adopted by the Centers for Disease Control and Prevention (CDC).<sup>69</sup> If the abortion is performed in a location other than a medical facility, the physician who performed the abortion is responsible for reporting the information to AHCA.<sup>70</sup>

In 2020, there were 209,645 live births in Florida.<sup>71</sup> In the same year, there were 74,868 abortion procedures performed in the state. Of those:  $^{72}$ 

- 70,594 were performed in the first trimester (12 weeks and under);
- 4,274 were performed in the second trimester (13 to 24 weeks); and
- None were performed in the third trimester (25 weeks and over).

The majority of the procedures (65,210) were elective.<sup>73</sup> The remainder of the abortions were performed due to:<sup>74</sup>

- Emotional or psychological health of the mother (1,409);
- Physical health of the mother that was not life endangering (1,111);
- Life endangering physical condition (146);
- Rape (112);
- Incest (9);
- Serious fetal genetic defect, deformity, or abnormality (734); and
- Social or economic reasons (15,271).

AHCA must keep this information in a central location from which statistical data can be drawn and must provide this information to the CDC upon request.<sup>75</sup> The reports are confidential and exempt from public records requirements.<sup>76</sup> AHCA may impose fines for violations of the reporting requirements.<sup>77</sup>

Abortion providers report abortions due to rape or incest, but are not currently required to report whether the abortion was due to human trafficking.

<sup>&</sup>lt;sup>68</sup> Section 390.0111(10), F.S. Such regulations include basic clinical standards for abortion clinics performing abortions after the first trimester and informed consent.

<sup>&</sup>lt;sup>69</sup> The CDC requests the following information from states for the U.S. Standard Report of Induced Termination of Pregnancy: faci lity name (clinic or hospital); city, town or location; county; hospital or clinic's patient identification number (used for querying for missing information without identifying the patient); age; marital status; date of termination; residence of patient; ethnicity; race; education attainment; date of last menses; clinical estimate of gestation; previous pregnancy history; previous abortion history; type of abortion procedure; and name of attending physician and name of person completing report. Centers for Disease Control, Handbook on the Reporting of Induced Termination of Pregnancy, <u>www.cdc.gov/nchs/data/misc/hb\_itop.pdf</u> (last visited on March 11, 2022). <sup>70</sup> Section 390.0112(2), F.S.

<sup>&</sup>lt;sup>71</sup> Total Resident Live Births, Department of Health, available at

https://www.flhealthcharts.gov/ChartsReports/rdPage.aspx?rdReport=Birth.DataViewer&cid=25 (last viewed March 11, 2022). <sup>72</sup> Reported Induced Terminations of Pregnancyby Reason, by Trimester, Agency for Health Care Administration, available at <u>https://ahca.myflorida.com/mchq/central\_services/training\_support/docs/TrimesterByReason\_2020.pdf</u> (last viewed March 11, 2022). <sup>73</sup> Id.

<sup>&</sup>lt;sup>74</sup> Id.

<sup>&</sup>lt;sup>75</sup> Id. The CDC compiles statistics voluntarily reported by the 50 states, the District of Columbia and New York City, related to termination of pregnancies to produce a national data report. *Abortion Surveillance-United States, 2019*, Surveillance Summaries, Centers for Disease Control and Prevention, November 26, 2021 / 70(9);1–29 <u>https://www.cdc.gov/mmwr/volumes/70/ss/ss7009a1.htm</u> (last visited on March 11, 2022).

Additionally, potential gaps in abortion date may exist. If an abortion is performed outside of a medical facility, the physician performing the abortion must submit a monthly report to AHCA. Because AHCA has no regulatory oversight of physicians (this authority rests with the Boards), it is unclear whether all physicians performing abortions outside of medical facilities are reporting. It is equally unclear if all medication abortions are being reported as abortion providers are not currently required to report the number of medication abortion regimens<sup>78</sup> prescribed or dispensed.

#### Effect of the Bill

The bill addresses fetal and infant mortality reduction related to FIMR, hospital quality initiatives, comprehensive statewide tobacco education and use prevention, and abortion policy.

#### Fetal and Infant Mortality Review

The bill requires DOH to contract with local Healthy Start Coalitions to establish fetal and infant mortality review committees in all regions of the state, to improve fetal and infant mortality in each region. Each committee must:

- Review and analyze the geographic area's fetal and infant mortality rates, trends, causes, and other data;
- Develop findings and recommendations for interventions and policy changes to reduce rates; and
- Engage with local communities and stakeholders to implement recommended policies and procedures.

Each Coalition must report FIMR committee findings and recommendations to DOH annually. Beginning on October 1, 2023, DOH must compile FIMR committee findings and submit a report to the Governor, President of the Senate, and Speaker of the House of Representatives.

#### Comprehensive Statewide Tobacco Education and Use Prevention

The bill requires the Comprehensive Statewide Tobacco Education and Use Prevention Program to include a focus on pregnant women and women who may become pregnant in the program's components.

#### **Hospitals and Infant Mortality**

The bill requires hospitals that provide birthing services (labor and delivery) to participate in at least two quality improvement initiatives developed in collaboration with the FPQC at all times.

#### Abortion Regulation

The bill prohibits abortions if the physician performing abortion determines the gestational age of the fetus is more than 15 weeks, as calculated from the first day of the woman's last menstrual period. This replaces the current prohibition against abortions during the third trimester.

The bill retains the same medical exceptions to prohibited abortions in existing law:

<sup>&</sup>lt;sup>78</sup> The FDA approved medication abortion regimen consists of mifepristone and misoprostol which maybe taken through 70 days gestation (70 days or less since the first day of a woman's last menstrual period) to end a pregnancy. *Mifeprex (mifepristone) Information*, U.S. Food and Drug Administration, available at <u>https://www.fda.gov/drugs/postmarket-drug-safety-information-patients-and-providers/mifeprex-mifepristone-information</u> (last visited on March 11, 2022).

- Two physicians certify in writing that, in reasonable medical judgment, the termination of the pregnancy is necessary to save the pregnant woman's life or avert a serious risk of substantial and irreversible physical impairment of a major bodily function of the pregnant woman other than a psychological condition; or
- One physician certifies in writing that, in reasonable medical judgment, there is a medical necessity for legitimate emergency medical procedures for termination of the pregnancy to save the pregnant woman's life or avert a serious risk of imminent substantial and irreversible physical impairment of a major bodily function of the pregnant woman other than a psychological condition, and another physician is not available for consultation.

The bill adds an exception for fatal fetal abnormalities if two physicians certify in writing that, in reasonable medical judgment, the fetus has a fatal fetal abnormality. Because current law prohibits abortions past the gestational stage of viability, with no exceptions for fatal fetal abnormalities, this exception applies until the fetus reaches the gestational stage of viability. A fetal anomaly is a terminal condition that, in reasonable medical judgment, regardless of the provision of life-saving medical treatment, is incompatible with life outside the womb and will result in death upon birth or imminently thereafter.

#### Abortion Reporting

The bill enhances and clarifies current abortion reporting requirements. The bill requires abortion providers to report whether abortions were due to human trafficking. The bill addresses potential data reporting gaps by requiring abortion providers to report both surgical and medication-induced abortions and to report the number of medication abortion regimens prescribed and dispensed. The bill also requires AHCA and the Boards to adopt an electronic reporting form. This provides greater regulatory oversight over the reporting requirement for physicians performing abortions outside of a medical facility.

The bill provides an effective date of July 1, 2022.

#### **II. FISCAL ANALYSIS & ECONOMIC IMPACT STATEMENT**

- A. FISCAL IMPACT ON STATE GOVERNMENT:
  - 1. Revenues:

None.

2. Expenditures:

The bill appropriates \$1,602,000 in recurring General Revenue funds to DOH for the purpose of establishing FIMR committees in areas of the state where no state-funded FIMR committees exist and to supplement existing FIMR committees. This allows for a minimum of \$60,000 per FIMR committee to implement the bill.

- B. FISCAL IMPACT ON LOCAL GOVERNMENTS:
  - 1. Revenues:

None.

2. Expenditures:

Some local governments may experience a decrease in expenditures associated with state-funded FIMR programs as such counties may no longer need to fund local FIMR programs.

C. DIRECT ECONOMIC IMPACT ON PRIVATE SECTOR:

None.

D. FISCAL COMMENTS:

None.

#### The Florida Senate BILL ANALYSIS AND FISCAL IMPACT STATEMENT

			1	aff of the Committe		,
BILL:	SB 146					
INTRODUCER:	Senator Sta	argel				
SUBJECT:	Fetal and Infant Mortality Reduction					
DATE:	February 1	, 2022	REVISED:			
ANALYST		STA	F DIRECTOR	REFERENCE		ACTION
1. Looke		Brown		HP	Favorable	
2.				AP		

#### I. Summary:

SB 146 amends several sections of law with the aim of reducing fetal and infant mortality. The bill adds a requirement to the Comprehensive Statewide Tobacco Education and Use Prevention Program to target information towards pregnant women and women who may become pregnant; requires the Department of Health (DOH) to contract with local Healthy Start coalitions to establish fetal and infant mortality review committees (FIMR) in all regions of the state and appropriates \$260,000 in recurring funds for State Fiscal Year 2022-23 for this purpose; and requires all hospitals that provide birthing services to participate in at least two quality initiatives developed in collaboration with the Florida Perinatal Quality Collaborative (FPQC) within the University of South Florida College of Public Health.

The bill also amends several sections of law related to abortions.

The bill prohibits a physician from performing an abortion after the fetus has reached 15 weeks of gestational age and redefines the term "gestation" to measure this time period from the first day of the pregnant woman's last menstrual period (LMP).<sup>1</sup> The bill applies current law exceptions to the 15-week ban for emergencies and to save the pregnant woman's life or to prevent a serious risk of substantial and irreversible physical impairment of a major bodily function to the new prohibition. The bill also adds a new exception to the 15-week ban that applies if the fetus has a fatal fetal abnormality<sup>2</sup> and has not reached viability.

Additionally, the bill amends provisions related to reporting abortions to the Agency for Health Care Administration (AHCA). The bill requires the AHCA to adopt by rule a form for reporting abortions that is consistent with the United States Standard Report of Induced Termination of

<sup>&</sup>lt;sup>1</sup> Generally, the first day of the LMP will be about two weeks earlier than the date of conception. See <u>https://www.betterhealth.vic.gov.au/health/healthyliving/baby-due-date</u> (last visited Jan. 26, 2022).

<sup>&</sup>lt;sup>2</sup> "Fatal fetal abnormality" is defined in the bill to mean means a terminal condition that, in reasonable medical judgment, regardless of the provision of life-saving medical treatment, is incompatible with life outside the womb and will result in death upon birth or imminently thereafter.

Pregnancy adopted by the U.S. Centers for Disease Control and Prevention (CDC) and includes other specified information. The specified information includes information that is required to be reported under current law as well as adding the number of abortions performed and the number of drug regimens dispensed or prescribed for medical abortions.<sup>3</sup> Additionally, the bill specifies that, should a woman provide evidence of human trafficking under a specified exception, human trafficking must be reported as a reason for the abortion.

The bill makes other technical and conforming changes.

The bill provides an effective date of July 1, 2022.

#### II. Present Situation:

#### **Abortion in Florida**

Under Florida law, abortion is defined as the termination of a human pregnancy with an intention other than to produce a live birth or remove a dead fetus.<sup>4</sup> The termination of a pregnancy must be performed by a physician<sup>5</sup> licensed under ch. 458, F.S., or ch. 459, F.S., or a physician practicing medicine or osteopathic medicine in the employment of the United States.<sup>6</sup>

The termination of a pregnancy may not be performed in the third trimester or if a physician determines that the fetus has achieved viability unless there is a medical necessity. Florida law defines the third trimester to mean the weeks of pregnancy after the 24th week and defines viability to mean the state of fetal development when the life of a fetus is sustainable outside the womb through standard medical measures.<sup>7</sup>

Specifically, an abortion may not be lawfully performed in Florida after viability or within the third trimester unless two physicians certify in writing that, in reasonable medical judgment, the termination of the pregnancy is necessary to save the pregnant woman's life or avert a serious risk of substantial and irreversible physical impairment of a major bodily function of the pregnant woman, other than a psychological condition. If a second physician is not available, one physician may certify in writing to the medical necessity for legitimate emergency medical procedures for the termination of the pregnancy.<sup>8</sup> Additionally, an abortion may not be performed on a minor under the age of 18 without the consent of the minor's parent or guardian or without the minor obtaining authorization for the abortion from a court.<sup>9, 10</sup>

Sections 390.0111(4) and 390.01112(3), F.S., provide that if a termination of pregnancy is performed during the third trimester or during viability, the physician who performs or induces

<sup>&</sup>lt;sup>3</sup> The bill defines "medical abortion" as the administration or use of an abortion-inducing drug to induce an abortion.

<sup>&</sup>lt;sup>4</sup> Section 390.011(1), F.S.

<sup>&</sup>lt;sup>5</sup> Section 390.0111(2), F.S.

<sup>&</sup>lt;sup>6</sup> Section 390.011(9), F.S.

<sup>&</sup>lt;sup>7</sup> Sections 390.011(11) and (12), F.S.

<sup>&</sup>lt;sup>8</sup> Sections 390.0111(1) and 390.01112(1), F.S.

<sup>&</sup>lt;sup>9</sup> Section 390.01114, F.S.

<sup>&</sup>lt;sup>10</sup> It is of note that the requirement for parental consent, passed by the Florida Legislature in 2020, could potentially contradict the ruling in the controlling case on abortion in Florida, In re T.W., (discussed below). However, as of Jan. 27, 2022, no challenge of the parental consent requirements has been filed.

the termination of pregnancy must use that degree of professional skill, care, and diligence to preserve the life and health of the fetus, which the physician would be required to exercise in order to preserve the life and health of any fetus intended to be born and not aborted. However, the woman's life and health constitute an overriding and superior consideration to the concern for the life and health of the fetus when the concerns are in conflict. A termination of pregnancy after viability in an emergency situation must be performed in a hospital.<sup>11</sup>

Prior to performing an abortion, s. 390.0111(3), F.S., requires a physician to obtain voluntary and informed written consent from the pregnant woman. Except in the case of emergency, consent is considered voluntary and informed only if the physician who is to perform the procedure, or the referring physician, has, at a minimum, orally, while physically present in the same room, and at least 24 hours before the procedure, informed the woman of:

- The nature and risks of undergoing or not undergoing the proposed procedure that a reasonable patient would consider material to making a knowing and willful decision of whether to terminate a pregnancy.
- The probable gestational age of the fetus, verified by an ultrasound, at the time the termination of pregnancy is to be performed.

The person performing the ultrasound is required to offer the woman the opportunity to view the ultrasound, which the woman may decline. If the woman provides, at the time she schedules or arrives for her appointment to obtain an abortion, to the physician a copy of a restraining order, police report, medical record, or other court order or documentation evidencing that she is obtaining the abortion because she is a victim of rape, incest, domestic violence, or human trafficking, the person performing the ultrasound may not offer the opportunity to view the images and the information required to be provided may be provided less than 24 hours prior to performing the abortion.

#### Federal Case Law on Abortion

In 1973, the U.S. Supreme Court issued the landmark Roe v. Wade decision. Using the strict scrutiny standard, the Court determined that a woman's right to terminate a pregnancy is protected by a fundamental right to privacy guaranteed under the Due Process Clause of the Fourteenth Amendment of the U.S. Constitution. Further, the Court reasoned that state regulations limiting the exercise of this right must be justified by a compelling state interest and must be narrowly drawn.<sup>12</sup>

In 1992, the U.S. Supreme Court ruled on the constitutionality of a Pennsylvania statute involving a 24-hour waiting period between the provision of information to a woman and the performance of an abortion. In that decision, Planned Parenthood of Southeastern Pennsylvania v. Casey, the Court upheld the statute and relaxed the standard of review in abortion cases involving adult women from "strict scrutiny" to "unduly burdensome." An undue burden exists and makes a statute invalid if the statute's purpose or effect is to place a substantial obstacle in the way of a woman seeking an abortion before the fetus is viable.<sup>13</sup>

<sup>&</sup>lt;sup>11</sup> Section 797.03(3), F.S.

<sup>&</sup>lt;sup>12</sup> Roe v. Wade, 410 U.S. 113, 93 S. Ct. 705, 35 L. Ed. 2d 147 (1973).

<sup>&</sup>lt;sup>13</sup> Planned Parenthood of Se. Pennsylvania v. Casey, 505 U.S. 833, 112 S. Ct. 2791, 120 L. Ed. 2d 674 (1992)

The Court held that the undue burden standard is an appropriate means of reconciling a state's interest in human life with the woman's constitutionally protected liberty to decide whether to terminate a pregnancy. The Court determined that, prior to fetal viability, a woman has the right to an abortion without being unduly burdened by government interference. Before viability, a state's interests are not strong enough to support prohibiting an abortion or the imposition of a substantial obstacle to the woman's right to elect the procedure. However, once viability occurs, a state has the power to restrict abortions if the law contains exceptions for pregnancies that endanger a woman's life or health.<sup>14</sup>

#### Potential Updates to Federal Case Law on Abortion

Two cases are currently working their way through the legal system, each of which has the potential to overrule or modify the standards on abortion that were established in Roe v. Wade and Casey.

#### Jackson Women's Health Org. v. Dobbs

Jackson Women's Health Org. v. Dobbs,<sup>15</sup> is a case challenging Mississippi's Gestational Age Act. The Gestational Age Act<sup>16</sup> prohibited all abortions after 15 weeks of gestational age and was permanently enjoined by the lower courts in 2019. The U.S. Supreme Court held oral arguments on the case for Dec. 1, 2021, and will likely rule on the case sometime in mid-2022.

#### Whole Woman's Health v. Jackson

Whole Woman's Health v. Jackson<sup>17</sup> is a case challenging Texas's SB 8 (2021).<sup>18</sup> The Texas law, which is currently in effect, outlaws performing an abortion on an unborn child once a fetal heartbeat has been detected, with an exception for medical emergencies. However, unlike a standard abortion ban, the law specifically prohibits state actors from enforcing its provisions. Instead, the law creates a cause of action for any person, other than an officer or employee of the state or local governmental entity in the state, to sue in civil court over the performance of such an abortion or the aiding and abetting of such an abortion. If the claimant prevails, the law requires that the defendant pay at least \$10,000 per abortion performed or aided and abetted as well as court costs and attorney fees.

The status of the case is complicated, but, after multiple appeals and reviews regarding standing and the ability to seek a pre-enforcement review of the law, the U.S. Supreme Court ruled on December 10, 2021, that the pre-enforcement case may proceed, but the petitioners are only authorized to sue executive branch licensing officials. Currently, the case is in the possession of the Texas 5<sup>th</sup> Circuit Court of Appeals which has certified questions about the licensing-official defendants to the Texas Supreme Court rather than remand the case to the lower court to

<sup>&</sup>lt;sup>14</sup> Id.

<sup>&</sup>lt;sup>15</sup> Jackson Women's Health Org. v. Currier, 349 F. Supp. 3d 536 (S.D. Miss. 2018), aff'd sub nom. Jackson Women's Health Org. v. Dobbs, 945 F.3d 265 (5th Cir. 2019)

<sup>&</sup>lt;sup>16</sup> Mississippi HB 1510, available at <u>http://billstatus.ls.state.ms.us/documents/2018/html/HB/1500-</u> 1599/HB1510IN.htm#:~:text=AN%20ACT%20TO%20BE%20KNOWN,SECTION%201. (last visited Jan. 25, 2022).

<sup>&</sup>lt;sup>17</sup> Whole Woman's Health v. Jackson, 142 S. Ct. 522 (2021)

<sup>&</sup>lt;sup>18</sup> Available at Bill Text: TX SB8 | 2021-2022 | 87th Legislature | Enrolled | LegiScan (last visited Jan. 25, 2022).

continue its proceedings. Additionally, the Court of Appeals has refused to issue an injunction preventing the law from taking effect and, as such, the law is currently effective in Texas.

#### Florida Case Law on Abortion

In 1989 in the case In re T.W., a Minor,<sup>19</sup> the Florida Supreme Court upheld a lower court ruling striking the requirement that a minor obtain parental consent prior to obtaining an abortion. This ruling is the controlling case law for abortion law in Florida and is of consequence because, rather than standing the ruling upon the established Federal case law of Roe v. Wade and Planned Parenthood v. Casey, the Florida Supreme Court determined that:

To be held constitutional, the instant statute must pass muster under both the federal and state constitutions. Were we to examine it solely under the federal Constitution, our analysis necessarily would track the decisions noted above. However, Florida is unusual in that it is one of at least four states having its own express constitutional provision guaranteeing an independent right to privacy,... and we opt to examine the statute first under the Florida Constitution. If it fails here, then no further analysis under federal law is required.

The Court determined that the right to privacy enshrined in Art. I, S. 23 of the Florida Constitution "is clearly implicated in a woman's decision of whether or not to continue her pregnancy." Therefore, unlike under the Federal Constitution which requires a state only to show that a restriction on abortion is not "unduly burdensome," in Florida the state must show that the abortion restriction "furthers a compelling state interest through the least intrusive means."

The court further determined that "Under our Florida Constitution, the state's interest becomes compelling upon viability, as defined below. Until this point, the fetus is a highly specialized set of cells that is entirely dependent upon the mother for sustenance. No other member of society can provide this nourishment. The mother and fetus are so inextricably intertwined that their interests can be said to coincide. Upon viability, however, society becomes capable of sustaining the fetus, and its interest in preserving its potential for life thus becomes compelling."

#### **Abortion Data Reporting**

Section 390.0112, F.S., requires the medical director of medical facilities where abortions are performed to submit a monthly report to the AHCA that must contain information consistent with the United States Standard Report of Induced Termination of Pregnancy adopted by the CDC.<sup>20</sup> If the abortion is performed in a location other than a medical facility, the physician who performed the abortion is responsible for reporting the information to the AHCA.<sup>21</sup>

<sup>&</sup>lt;sup>19</sup> In re T.W., 551 So. 2d 1186 (Fla. 1989)

<sup>&</sup>lt;sup>20</sup> The CDC requests the following information from states for the U.S. Standard Report of Induced Termination of Pregnancy: facility name (clinic or hospital); city, town or location; county; hospital or clinic's patient identification number (used for querying for missing information without identifying the patient); age; marital status; date of termination; residence of patient; ethnicity; race; education attainment; date of last menses; clinical estimate of gestation; previous pregnancy history; previous abortion history; type of abortion procedure; and name of attending physician and name of person completing report. Centers for Disease Control, Handbook on the Reporting of Induced Termination of Pregnancy, www.cdc.gov/nchs/data/misc/hb\_itop.pdf (last visited on Jan. 25, 2022).

<sup>&</sup>lt;sup>21</sup> Section 390.0112(3), F.S.

In 2020, there were 209,645 live births in Florida.<sup>22</sup> In 2021, there were 68,449 abortion procedures performed in the state. Of those:  $^{23}$ 

- 64,345 were performed in the first trimester (12 weeks and under);
- 4,104 were performed in the second trimester (13 to 24 weeks); and
- None were performed in the third trimester (25 weeks and over).

The majority of the procedures (51,047) were elective.<sup>24</sup> The remainder of the abortions were performed due to:  $^{25}$ 

- Emotional or psychological health of the mother (1,340);
- Physical health of the mother that was not life endangering (927);
- Life endangering physical condition (106);
- Rape (97);
- Incest (8);
- Serious fetal genetic defect, deformity, or abnormality (642); and
- Social or economic reasons (14,282).

The AHCA must keep this information in a central location from which statistical data can be drawn and must provide this information to the CDC upon request.<sup>26</sup> The reports are confidential and exempt from public records requirements.<sup>27</sup> The AHCA may impose fines for violations of the reporting requirements.<sup>28</sup> Abortion providers report abortions due to rape or incest but are not currently required to report whether the abortion was due to human trafficking.

## **Infant Mortality**

Infant mortality is the death of an infant before the first birthday. The infant mortality rate is the number of infant deaths for every 1,000 live births. In addition to giving key information about maternal and infant health, the infant mortality rate is a marker of the overall health of a society. In 2019, the infant mortality rate in the United States was 5.6 deaths per 1,000 live births.<sup>29</sup>

<sup>27</sup> Section 390.0112(3), F.S.

<sup>&</sup>lt;sup>22</sup> Total Resident Live Births, Department of Health, available at

https://www.flhealthcharts.gov/ChartsReports/rdPage.aspx?rdReport=Birth.DataViewer&cid=25 (last viewed Jan. 25, 2022). <sup>23</sup> Reported Induced Terminations of Pregnancy by Reason, by Trimester, Agency for Health Care Administration, available at <u>https://ahca.myflorida.com/mchq/central\_services/training\_support/docs/TrimesterByReason\_2021.pdf</u> (last viewed Jan. 25, 2022).

<sup>&</sup>lt;sup>24</sup> Id.

<sup>&</sup>lt;sup>25</sup> Id.

<sup>&</sup>lt;sup>26</sup> *Id.* The CDC compiles statistics voluntarily reported by the 50 states, the District of Columbia and New York City, related to termination of pregnancies to produce a national data report. *Abortion Surveillance- United States, 2019*, Surveillance Summaries, Centers for Disease Control and Prevention, November 26, 2021 / 70(9);1–29 https://www.cdc.gov/mmwr/volumes/70/ss/ss7009a1.htm (last visited on Jan. 25, 2022).

<sup>&</sup>lt;sup>28</sup> Section 390.0112(4), F.S.

<sup>&</sup>lt;sup>29</sup> Centers for Disease Control and Prevention, Infant Mortality,

https://www.cdc.gov/reproductivehealth/maternalinfanthealth/infantmortality.htm (last visited Jan. 25, 2022).

## Infant Mortality in Florida

The DOH reports annually on fetal and infant deaths through the Florida Vital Statistics Annual Report.<sup>30</sup> This report provides the number of fetal deaths per 1,000 live births, the number of deaths by race, and compares that data to national figures. Florida ranks 18<sup>th</sup> in the nation in infant mortality with a rate of six deaths per 1,000 live births (1,213 in 2020).<sup>31</sup>

## Fetal and Infant Mortality Review

FIMR is a process of community-based fetal and infant mortality reviews aimed at addressing factors and issues that affect infant mortality and morbidity. FIMR committees aim to gain knowledge through the reviews to empower communities to enhance services, influence policy, and direct planning efforts that will ultimately lower infant mortality rates. The process is based on the National FIMR model which supports case review and interventions at the local level.<sup>32</sup>

## FIMR Process

In Florida, a FIMR committee operates in a two-tier structure consisting of a Healthy Start Coalition (Coalition) and a Case Review Team (CRT). The FIMR process begins when infant death cases are selected for review by a committee within a Coalition based on specific criteria, including type of death, residence, and race. Information is abstracted from birth, death, medical, hospital and autopsy records. Efforts are also made to interview the family. No information which identifies the family or medical providers is included on the abstraction form.<sup>33</sup>

Case summaries are developed by the Coalition committee and presented to the CRT, a multidisciplinary group of community medical and social service professionals. This group usually includes a district and local health officer, obstetrician, pediatrician, social worker, nurse-midwife, a hospital and community nurse, coroner or medical examiner, interviewer, abstractor, community outreach worker, mental health counselor, and other people important to the individual reviews. The CRT examines each case to determine medical, social, financial and other issues that may have impacted the poor birth outcome. Recommendations for community action are crafted by the CRT based on review findings. These recommendations are shared with the Community Action Group, a group of volunteers working with at-risk families and other partner agencies<sup>34</sup> in the region to implement and develop street-level outreach activities.<sup>35</sup>

<sup>&</sup>lt;sup>30</sup> Florida Vital Statistics Annual Report 2020, <u>http://www.flpublichealth.com/VSbook/PDF/2020/Fetal.pdf</u> (last visited Jan. 25, 2022).

<sup>&</sup>lt;sup>31</sup> Id. See also Centers for Disease Control and Prevention, Infant Mortality Rates by State (2019),

https://www.cdc.gov/nchs/pressroom/sosmap/infant\_mortality\_rates/infant\_mortality.htm (last visited Jan. 25, 2022). <sup>32</sup> Florida Department of Health. *FIMR, available at* http://www.doh.state.fl.us/family/mch/FIMR/fimr\_facts.html (last visited Jan. 25, 2022).

<sup>&</sup>lt;sup>33</sup> Id.

<sup>&</sup>lt;sup>34</sup> Partner agencies may include health departments, hospitals, medical societies, schools, community and business leaders, and consumers

<sup>&</sup>lt;sup>35</sup> *Supra*, note 31.

# **Comprehensive Statewide Tobacco Education and Use Prevention**

On November 7, 2006, the voters in the State of Florida adopted Amendment 4, creating the Comprehensive Statewide Tobacco Education and Prevention Program.<sup>36</sup> Pursuant to the amendment, the state is required to create a comprehensive, statewide program consistent with the CDC's 1999 best practices, as periodically amended. The program must consist, at a minimum, of the following components:<sup>37</sup>

- An advertising campaign, funded by at least one-third of the required annual appropriation;
- Evidence-based curricula and programs to educate youth about tobacco and discourage their use of it;
- Programs of local community-based partnerships;
- Enforcement of laws, regulations, and policies against the sale or other provision of tobacco to minors, and the possession of tobacco by minors; and
- Publicly-reported annual evaluations to ensure that moneys appropriated for the program are spent properly.

The Constitution specifies that the Legislature must appropriate 15 percent of the total gross funds that tobacco companies paid to the State of Florida in 2005 under the Tobacco Settlement. This amount must be adjusted annually for inflation using the Consumer Price Index. For State Fiscal Year 2021-22, the mandated appropriation is \$73.9 million.<sup>38</sup>

In 2007, the Legislature created s. 381.84, F.S., the Comprehensive Statewide Tobacco Education and Use Prevention Program (Program), to implement the constitutional amendment. The Program consists of nine components:<sup>39</sup>

- Counter-marketing and advertising;
- Cessation programs, counseling, and treatment;
- Surveillance and education;
- Youth and school programs;
- Community programs and chronic disease prevention;
- Training of health care practitioners, tobacco-use cessation counselors, and teachers;
- Administration and management;
- Enforcement and awareness of related laws; and
- The area health education centers (AHEC) tobacco-use cessation initiative.

# Florida Perinatal Quality Collaborative

The FPQC was established in 2010 and is housed in the Chiles Center at the University of South Florida College of Public Health. FPQC aims to improve Florida's maternal and infant health outcomes through evidence-based perinatal care. FPQC partners with stakeholders, such as perinatal-related organizations, individuals, families, health professionals, hospitals, and payers, to develop and implement quality improvement initiatives at partner hospitals that provide

<sup>&</sup>lt;sup>36</sup> Art. X, s. 27, Fla. Const.

<sup>&</sup>lt;sup>37</sup> Id.

<sup>&</sup>lt;sup>38</sup> Fla. General Appropriation Act Fiscal Year 2021-2022, SB 2500 item 458.

<sup>&</sup>lt;sup>39</sup> Section 381.84(3), F.S.

birthing services (labor and delivery) to address maternal and infant mortality.<sup>40</sup> Hospital participation in FPQC initiatives is voluntary.

Currently, FPQC has four active initiatives:<sup>41</sup>

- **Promoting Primary Vaginal Deliveries (PROVIDE):**<sup>42</sup> The goal of the PROVIDE Initiative is to improve maternal and newborn outcomes by applying evidence-based interventions to promote primary vaginal deliveries at Florida delivery hospitals and ultimately reduce Nulliparous, Term, Singleton, Vertex cesareans.<sup>43</sup> Seventy-five hospitals currently participate in PROVIDE.
- **Family-Centered Care in the NICU (PAIRED):**<sup>44</sup> PAIRED helps hospital neonatal intensive care units (NICU) develop and implement unit-specific strategies to improve how a family engages with the NICU staff to assist in the care of their infant in a way that provides value to the family and to the NICU team. As its centerpiece project, this initiative facilitates adoption or expansion of safe skin-to-skin care, which has a growing evidence base for achieving better infant and family outcomes. Sixteen hospitals currently participate in PAIRED.
- **Perinatal Quality Indicators System (PQI):**<sup>45</sup> The PQI initiative supports hospital quality improvement efforts by providing hospital-specific semi-annual or quarterly reports of perinatal indicators and related reports. PQI is offered to all Florida delivery hospitals at no charge and hospitals can enroll at any time. Fifty-six hospitals currently participate in PQI.
- Maternal Opioid Recovery Effort (MORE):<sup>46</sup> MORE works with providers, hospitals, and other stakeholders to improve identification, clinical care, and coordinated treatment and support for pregnant women with opioid use disorder (OUD) and their infants. MORE focuses on standardization related to OUD screening, prevention, treatment, and comprehensive discharge planning. Thirty-one hospitals are currently participating in MORE.

# III. Effect of Proposed Changes:

SB 146 amends several sections of law in order to reduce fetal and infant mortality.

<sup>&</sup>lt;sup>40</sup> USF Health College of Public Health, *Florida Perinatal Quality Collaborative – About the FPQC*, <u>https://health.usf.edu/publichealth/chiles/fpqc/about</u> (last visited Jan. 25, 2022).

<sup>&</sup>lt;sup>41</sup> USF Health College of Public Health, *Florida Perinatal Quality Collaborative*, <u>https://health.usf.edu/publichealth/chiles/fpqc</u> (last visited Jan. 25, 2022).

<sup>&</sup>lt;sup>42</sup> USF Health College of Public Health, *Florida Perinatal Quality Collaborative – Promoting Vaginal Deliveries*, https://health.usf.edu/publichealth/chiles/fpqc/provide (last visited Jan. 25, 2022).

<sup>&</sup>lt;sup>43</sup> Nulliparous, Term, Singleton, Vertex (NTSV) Cesareans are cesarean births where babies are at or beyond 37.0 weeks gestation to women in their first pregnancy, that are singleton (no twins or beyond) and in the vertex presentation (no breech or transverse positions).

<sup>&</sup>lt;sup>44</sup> USF Health College of Public Health, *Florida Perinatal Quality Collaborative – PAIRED Initiative*, <u>https://health.usf.edu/publichealth/chiles/fpqc/paired</u> (last visited Jan. 25, 2022).

<sup>&</sup>lt;sup>45</sup> USF Health College of Public Health, *Florida Perinatal Quality Collaborative – Perinatal Quality Indicators System*, <u>https://health.usf.edu/publichealth/chiles/fpqc/indicators</u> (last visited Jan. 25, 2022).

<sup>&</sup>lt;sup>46</sup> USF Health College of Public Health, *Florida Perinatal Quality Collaborative – Maternal Opioid Recovery Effort* (*MORE*), <u>https://health.usf.edu/publichealth/chiles/fpqc/MORE</u> (last visited Jan. 25, 2022).

**Section 1** amends s. 381.84, F.S., to add the requirement that the Comprehensive Statewide Tobacco Education and Use Prevention Program must target information towards pregnant women and women who may become pregnant.

Section 2 creates s. 383.21625, F.S., to require the DOH to contract with local Healthy Start coalitions for the creation of FIMRs in all regions of the state. Each FIMR committee is required to:

- Review and analyze rates, trends, causes, and other data related to fetal and infant mortality and morbidity in its geographic area.
- Develop findings and recommendations for interventions and policy changes to reduce fetal and infant mortality and morbidity rates.
- Engage with local communities and stakeholders to implement recommended policies and procedures to reduce fetal and infant mortality and morbidity.

The bill also requires each Healthy Start coalition to report the findings and recommendations developed by its FIMR committee to the DOH annually. The DOH is required to compile the findings and recommendations in an annual report submitted to the Governor and the Legislature beginning October 1, 2023.

The bill gives the DOH rulemaking authority to implement the section and **Section 7** of the bill and appropriates \$260,000 in recurring funds from General Revenue to the DOH to establish FIMRs in areas of the state where they do not exist.<sup>47</sup>

Sections 3, 4, and 5 amend ss. 390.011, 390.0111, and 390.0112, F.S., respectively, to amend provisions related to abortion.

# Section 3 amends s. 390.011, F.S., to:

- Define the term "fatal fetal abnormality" to mean a terminal condition that, in reasonable medical judgment, regardless of the provision of life-saving medical treatment, is incompatible with life outside the womb and will result in death upon birth or imminently thereafter.
- Redefine the term "gestation" to mean the development of a human embryo or fetus as calculated from the first day of the pregnant woman's LMP. The current law definition is "gestation" as the development of a human embryo or fetus between fertilization and birth.
- Define "medical abortion" to mean the administration or use of an abortion-inducing drug to induce an abortion.

**Section 4** amends s. 390.0111, F.S., to prohibit a physician from performing an abortion if the gestational age of the fetus is more than 15 weeks. The bill applies current law exceptions to the 15-week ban for emergencies and to save the pregnant woman's life or to prevent a serious risk of substantial and irreversible physical impairment of a major bodily function to the new

<sup>&</sup>lt;sup>47</sup> Currently, 19 Healthy Start Coalition areas do not have FIMRs. For a map of the areas that do and do not have FMIRs see: Presentation on FMIRs by Cathy Timuta, CEO, Florida Association of Health Start Coalitions, Inc., in the Florida House Professions and Public Health Subcommittee, October 13, 2021, p. 5, available at <u>https://www.myfloridahouse.gov/Sections/Documents/loaddoc.aspx?PublicationType=Committees&CommitteeId=3093&Se</u> ssion=2022&DocumentType=Meeting+Packets&FileName=pph+10-13-21.pdf (last visited Jan. 26, 2022).

prohibition. The bill also adds a new exception to the 15-week ban that applies if the fetus has a fatal fetal abnormality and has not reached viability.

**Section 5** amends s. 390.0112, F.S., to require that the AHCA adopt by rule a form for reporting abortions that is consistent with the United States Standard Report of Induced Termination of Pregnancy adopted by the CDC. The bill requires the form to include:

- Information required to be reported under current law;
- The number of abortions performed; and
- The number of drug regimens dispensed or prescribed for medical abortions.

Additionally, the bill specifies that, should a woman provide evidence of human trafficking under the exceptions provided for obtaining informed consent in s. 390.011(3), F.S., human trafficking must be reported as a reason for the abortion.

**Section 6** creates s. 395.1054, F.S, to require a hospital that provides birthing services to, at all times, participate in at least two quality improvement initiatives developed in collaboration with the FPQC within the University of South Florida College of Public Health.

The bill provides an effective date of July 1, 2022.

## IV. Constitutional Issues:

A. Municipality/County Mandates Restrictions:

None.

B. Public Records/Open Meetings Issues:

None.

C. Trust Funds Restrictions:

None.

D. State Tax or Fee Increases:

None.

E. Other Constitutional Issues:

This bill's provisions may implicate the privacy rights established by Federal case law, as well as privacy rights established in Art. I, s. 23, of the Florida Constitution. For a discussion on the relevant case law, please see the "Present Situation" section of this analysis.

## V. Fiscal Impact Statement:

A. Tax/Fee Issues:

None.

B. Private Sector Impact:

None.

C. Government Sector Impact:

The bill appropriates \$260,000 in recurring General Revenue funds to the DOH for the purpose of establishing FIMR committees in areas of the state where no state-funded FIMR committees exist.

## VI. Technical Deficiencies:

None.

#### VII. Related Issues:

None.

#### VIII. Statutes Affected:

This bill substantially amends the following sections of the Florida Statutes: 381.84, 390.011, 390.0111, and 390.0112

This bill creates the following sections of the Florida Statutes: 383.21625 and 395.1054

## IX. Additional Information:

A. Committee Substitute – Statement of Changes: (Summarizing differences between the Committee Substitute and the prior version of the bill.)

None.

B. Amendments:

None.

This Senate Bill Analysis does not reflect the intent or official position of the bill's introducer or the Florida Senate.

#### CHAPTER 2023-21

#### Senate Bill No. 300

An act relating to pregnancy and parenting support; providing a short title; creating s. 286.31, F.S.; defining the terms "educational institution" and "governmental entity"; prohibiting any person, governmental entity, or educational institution from expending state funds for a specified purpose; providing exceptions; amending s. 381.96, F.S.; revising the definitions of the terms "eligible client" and "pregnancy and parenting support services"; requiring the Department of Health to contract for the management and delivery of parenting support services, in addition to pregnancy support services; revising the contract requirements to conform to changes made by the act; requiring the department to report specified information to the Governor and the Legislature by a specified date each year; amending s. 390.0111, F.S.; prohibiting physicians from knowingly performing or inducing a termination of pregnancy after the gestational age of the fetus is determined to be more than 6 weeks, rather than 15 weeks, with exceptions; providing an exception if the woman obtaining the abortion is doing so because she is a victim of rape, incest, or human trafficking, subject to certain conditions; requiring physicians to report known or suspected human trafficking of adults to local law enforcement; requiring physicians to report incidents of rape, incest, or human trafficking of minors to the central abuse hotline; prohibiting any person other than a physician from inducing a termination of pregnancy; prohibiting physicians from using telehealth to perform abortions; requiring that medications intended for use in a medical abortion be dispensed in person by a physician; prohibiting the dispensing of such medication through the United States Postal Service or any other courier or shipping service; conforming provisions to changes made by the act; repealing s. 390.01112, F.S., relating to termination of pregnancies during viability; amending s. 390.012, F.S.; revising rules the Agency for Health Care Administration may develop and enforce to regulate abortion clinics: amending s. 456.47, F.S.; prohibiting telehealth providers from using telehealth to provide abortions; providing appropriations; providing effective dates.

Be It Enacted by the Legislature of the State of Florida:

Section 1. This act may be cited as the "Heartbeat Protection Act."

Section 2. Section 286.31, Florida Statutes, is created to read:

286.31 Prohibited use of state funds.—

(1) As used in this section, the term:

(a) "Educational institution" means public institutions under the control of a district school board, a charter school, a state university, a

1

developmental research school, a Florida College System institution, the Florida School for the Deaf and the Blind, the Florida Virtual School, private school readiness programs, voluntary prekindergarten programs, private K-12 schools, and private colleges and universities.

(b) "Governmental entity" means the state or any political subdivision thereof, including the executive, legislative, and judicial branches of government; the independent establishments of the state, counties, municipalities, districts, authorities, boards, or commissions; and any agencies that are subject to chapter 286.

(2) Any person, governmental entity, or educational institution may not expend state funds as defined in s. 215.31 in any manner for a person to travel to another state to receive services that are intended to support an abortion as defined in s. 390.011, unless:

(a) The person, governmental entity, or educational institution is required by federal law to expend state funds for such a purpose; or

(b) There is a medical necessity for legitimate emergency medical procedures for termination of the pregnancy to save the pregnant woman's life or to avert a serious risk of imminent substantial and irreversible physical impairment of a major bodily function of the pregnant woman other than a psychological condition.

Section 3. Effective upon this act becoming a law, section 381.96, Florida Statutes, is amended to read:

381.96 Pregnancy support and wellness services.—

- (1) DEFINITIONS.—As used in this section, the term:
- (a) "Department" means the Department of Health.
- (b) "Eligible client" means <u>any of the following:</u>

<u>1</u>. A pregnant woman or a woman who suspects she is pregnant, and the family of such woman, who voluntarily seeks pregnancy support services and any woman who voluntarily seeks wellness services.

2. A woman who has given birth in the previous 12 months and her family.

<u>3.</u> A parent or parents or a legal guardian or legal guardians, and the families of such parents and legal guardians, for up to 12 months after the birth of a child or the adoption of a child younger than 3 years of age.

(c) "Florida Pregnancy Care Network, Inc.," or "network" means the notfor-profit statewide alliance of pregnancy support organizations that provide pregnancy support and wellness services through a comprehensive system of care to women and their families.

 $\mathbf{2}$ 

(d) "Pregnancy <u>and parenting</u> support services" means services that promote and encourage childbirth, including, but not limited to:

1. Direct client services, such as pregnancy testing, counseling, referral, training, and education for pregnant women and their families. A woman and her family shall continue to be eligible to receive direct client services for up to 12 months after the birth of the child.

2. <u>Nonmedical material assistance that improves the pregnancy or</u> parenting situation of families, including, but not limited to, clothing, car seats, cribs, formula, and diapers.

3. Counseling or mentoring, education materials, and classes regarding pregnancy, parenting, adoption, life skills, and employment readiness.

<u>4. Network</u> Program awareness activities, including a promotional campaign to educate the public about the pregnancy support services offered by the network and a website that provides information on the location of providers in the user's area and other available community resources.

<u>5.3.</u> Communication activities, including the operation and maintenance of a hotline or call center with a single statewide toll-free number that is available 24 hours a day for an eligible client to obtain the location and contact information for a pregnancy center located in the client's area.

(e) "Wellness services" means services or activities intended to maintain and improve health or prevent illness and injury, including, but not limited to, high blood pressure screening, anemia testing, thyroid screening, cholesterol screening, diabetes screening, and assistance with smoking cessation.

(2) DEPARTMENT DUTIES.—The department shall contract with the network for the management and delivery of pregnancy <u>and parenting</u> support <u>services</u> and wellness services to eligible clients.

(3) CONTRACT REQUIREMENTS.—The department contract shall specify the contract deliverables, including financial reports and other reports due to the department, timeframes for achieving contractual obligations, and any other requirements the department determines are necessary, such as staffing and location requirements. The contract shall require the network to:

(a) Establish, implement, and monitor a comprehensive system of care through subcontractors to meet the pregnancy <u>and parenting</u> support and wellness needs of eligible clients.

(b) Establish and manage subcontracts with a sufficient number of providers to ensure the availability of pregnancy <u>and parenting</u> support <u>services</u> and wellness services for eligible clients, and maintain and manage the delivery of such services throughout the contract period.

3

(c) Spend at least <u>85</u> 90 percent of the contract funds on pregnancy <u>and</u> parenting support <u>services</u>, <u>excluding services</u> specified in <u>subparagraph</u> (1)(d)4., and wellness services.

(d) Offer wellness services through vouchers or other appropriate arrangements that allow the purchase of services from qualified health care providers.

(e) Require a background screening under s. 943.0542 for all paid staff and volunteers of a subcontractor if such staff or volunteers provide direct client services to an eligible client who is a minor or an elderly person or who has a disability.

(f) Annually monitor its subcontractors and specify the sanctions that shall be imposed for noncompliance with the terms of a subcontract.

(g) Subcontract only with providers that exclusively promote and support childbirth.

(h) Ensure that informational materials provided to an eligible client by a provider are current and accurate and cite the reference source of any medical statement included in such materials.

(i) Ensure that the department is provided with all information necessary for the report required under subsection (5).

(4) SERVICES.—Services provided pursuant to this section must be provided in a noncoercive manner and may not include any religious content.

(5) REPORT.—By July 1, 2024, and each year thereafter, the department shall report to the Governor, the President of the Senate, and the Speaker of the House of Representatives on the amount and types of services provided by the network; the expenditures for such services; and the number of, and demographic information for, women, parents, and families served by the network.

Section 4. Subsections (1), (2), (10), and (13) of section 390.0111, Florida Statutes, are amended to read:

390.0111 Termination of pregnancies.—

(1) TERMINATION AFTER GESTATIONAL AGE OF <u>6</u> 15 WEEKS; WHEN ALLOWED.—A physician may not <u>knowingly</u> perform <u>or induce</u> a termination of pregnancy if the physician determines the gestational age of the fetus is more than <u>6</u> 15 weeks unless one of the following conditions is met:

(a) Two physicians certify in writing that, in reasonable medical judgment, the termination of the pregnancy is necessary to save the pregnant woman's life or avert a serious risk of substantial and irreversible

physical impairment of a major bodily function of the pregnant woman other than a psychological condition.

(b) The physician certifies in writing that, in reasonable medical judgment, there is a medical necessity for legitimate emergency medical procedures for termination of the pregnancy to save the pregnant woman's life or avert a serious risk of imminent substantial and irreversible physical impairment of a major bodily function of the pregnant woman other than a psychological condition, and another physician is not available for consultation.

(c) The <u>pregnancy has not progressed to the third trimester</u> fetus has not achieved viability under s. 390.01112 and two physicians certify in writing that, in reasonable medical judgment, the fetus has a fatal fetal abnormality.

(d) The pregnancy is the result of rape, incest, or human trafficking and the gestational age of the fetus is not more than 15 weeks as determined by the physician. At the time the woman schedules or arrives for her appointment to obtain the abortion, she must provide a copy of a restraining order, police report, medical record, or other court order or documentation providing evidence that she is obtaining the termination of pregnancy because she is a victim of rape, incest, or human trafficking. If the woman is 18 years of age or older, the physician must report any known or suspected human trafficking to a local law enforcement agency. If the woman is a minor, the physician must report the incident of rape, incest, or human trafficking to the central abuse hotline as required by s. 39.201.

(2) <u>IN-PERSON</u> PERFORMANCE BY PHYSICIAN REQUIRED.—Only a physician may perform or induce a No termination of pregnancy shall be performed at any time except by a physician as defined in s. 390.011. <u>A</u> physician may not use telehealth as defined in s. 456.47 to perform an abortion, including, but not limited to, medical abortions. Any medications intended for use in a medical abortion must be dispensed in person by a physician and may not be dispensed through the United States Postal Service or by any other courier or shipping service.

(10) PENALTIES FOR VIOLATION.—Except as provided in subsections (3), (7), and (12):

(a) Any person who willfully performs, or actively participates in, a termination of pregnancy in violation of the requirements of this section or s. <del>390.01112</del> commits a felony of the third degree, punishable as provided in s. 775.082, s. 775.083, or s. 775.084.

(b) Any person who performs, or actively participates in, a termination of pregnancy in violation of this section or s. <u>390.01112</u> which results in the death of the woman commits a felony of the second degree, punishable as provided in s. <u>775.082</u>, s. <u>775.083</u>, or s. <u>775.084</u>.

 $\mathbf{5}$ 

(13) FAILURE TO COMPLY.—Failure to comply with the requirements of this section or s. 390.01112 constitutes grounds for disciplinary action under each respective practice act and under s. 456.072.

Section 5. <u>Section 390.01112</u>, Florida Statutes, is repealed.

Section 6. Subsection (1) of section 390.012, Florida Statutes, is amended to read:

390.012 Powers of agency; rules; disposal of fetal remains.—

(1) The agency may develop and enforce rules pursuant to ss. 390.011-390.018 and part II of chapter 408 for the health, care, and treatment of persons in abortion clinics and for the safe operation of such clinics.

(a) The rules  $\underline{\text{must}}$  shall be reasonably related to the preservation of maternal health of the clients and  $\underline{\text{must}}$ .

(b) The rules shall be in accordance with s. 797.03 and may not impose an unconstitutional burden on a woman's freedom to decide whether to terminate her pregnancy.

(c) The rules shall provide for:

 $(\underline{a})\mathbf{1}$ . The performance of pregnancy termination procedures only by a licensed physician.

(b)2. The making, protection, and preservation of patient records, which  $\underline{\text{must}}$  shall be treated as medical records under chapter 458. When performing a license inspection of a clinic, the agency shall inspect at least 50 percent of patient records generated since the clinic's last license inspection.

<u>(c)</u>3. Annual inspections by the agency of all clinics licensed under this chapter to ensure that such clinics are in compliance with this chapter and agency rules.

 $(\underline{d})4$ . The prompt investigation of credible allegations of abortions being performed at a clinic that is not licensed to perform such procedures.

Section 7. Paragraph (f) is added to subsection (2) of section 456.47, Florida Statutes, to read:

456.47 Use of telehealth to provide services.—

(2) PRACTICE STANDARDS.—

(f) A telehealth provider may not use telehealth to perform an abortion, including, but not limited to, medical abortions as defined in s. 390.011.

Section 8. (1) For the 2023-2024 fiscal year:

6

(a) In addition to any funds appropriated in the General Appropriations Act, the sum of \$5 million in recurring funds from the General Revenue Fund is appropriated to the Department of Health for the purpose of implementing s. 381.0051(3), (4), and (6), Florida Statutes.

(b) The sum of \$25 million in recurring funds from the General Revenue Fund is appropriated to the Department of Health for the purpose of implementing s. 381.96, Florida Statutes.

(2) This section takes effect upon this act becoming a law.

Section 9. Except as otherwise expressly provided in this act and except for this section, which shall take effect upon this act becoming a law, this act shall take effect 30 days after any of the following occurs: a decision by the Florida Supreme Court holding that the right to privacy enshrined in s. 23, Article I of the State Constitution does not include a right to abortion; a decision by the Florida Supreme Court in *Planned Parenthood v. State*, SC2022-1050, that allows the prohibition on abortions after 15 weeks in s. 390.0111(1), Florida Statutes, to remain in effect, including a decision approving, in whole or in part, the First District Court of Appeal's decision under review or a decision discharging jurisdiction; an amendment to the State Constitution clarifying that s. 23, Article I of the State Constitution does not include a right to abortion; or a decision from the Florida Supreme Court after March 7, 2023, receding, in whole or in part, from In re T.W., 551 So. 2d 1186 (Fla. 1989), North Fla. Women's Health v. State, 866 So. 2d 612 (Fla. 2003), or Gainesville Woman Care, LLC v. State, 210 So. 3d 1243 (Fla. 2017).

Approved by the Governor April 13, 2023.

Filed in Office Secretary of State April 13, 2023.

#### HOUSE OF REPRESENTATIVES STAFF FINAL BILL ANALYSIS

BILL #:CS/HB 7Pregnancy and Parenting SupportSPONSOR(S):Health & Human Services Committee, Persons-Mulicka and othersTIED BILLS:IDEN./SIM. BILLS:SB 300

FINAL HOUSE FLOOR ACTION: 70 Y's 40 N's GOVERNOR'S ACTION: Approved

#### SUMMARY ANALYSIS

CS/HB 7 passed the House on April 13, 2023, as SB 300.

The Florida Pregnancy Support Services Program (FPSSP) provides pregnancy support services and wellness services to eligible clients. Pregnancy support services are services that promote and encourage childbirth, including direct client services, program awareness activities, and communication activities. Wellness services are services or activities intended to maintain and improve health or prevent illness and injury. Eligible clients include pregnant women and their families.

CS/HB 7 expands the types of services that may be provided through the FPSSP to include parenting services, nonmedical material assistance, counseling, mentoring, education materials, and classes on pregnancy, parenting, adoption, life skills and employment readiness. The bill also expands eligibility for services to include adoptive parents of children under age three and their families. These provisions become effective upon becoming law.

Current law prohibits abortions if the gestational age of the fetus is more than 15 weeks, with a medical exception and an exception for fatal fetal anomalies. The bill prohibits abortions if the gestational age of the fetus is more than 6 weeks, and retains the medical and fatal fetal anomaly exceptions. The bill adds exceptions for rape, incest and human trafficking if the fetus is less than 15 weeks of age under certain circumstances. The bill also deletes all provisions in current law related to the viability standard, including the prohibition against abortions after viability, as these provisions are no longer necessary.

Medication abortion is a two-step, two-drug, process that does not require surgical intervention. Current law does not regulate how physicians dispense these abortion-inducing drugs, or the use of telehealth to provide abortions. The bill requires abortion-inducing drugs to be dispensed in person by a physician, and expressly prohibits the use of telehealth for abortions.

Currently, Florida law does not prohibit the use of state funds for reimbursement of travel expenses for abortion. The bill prohibits the use of state funds to pay for the travel out-of-state to obtain an abortion except for cases of medical emergencies and when federal law requires states to pay for such travel.

The abortion provisions of the bill will only take effect if specified events occur that change Florida's jurisprudence on the privacy clause in the state constitution.

The bill appropriates \$30 million in recurring General Revenue to the Department of Health. The bill has no fiscal impact on local government.

The bill was approved by the Governor on April 13, 2023, ch. 2023-21, L.O.F., and became effective upon becoming law, except as otherwise provided within the bill.

# I. SUBSTANTIVE INFORMATION

## A. EFFECT OF CHANGES:

#### **Present Situation**

#### Florida Pregnancy Support Services Program

The Florida Pregnancy Support Services Program (FPSSP) was created in 2005, in proviso in the General Appropriations Act, to encourage women to carry their pregnancies to term, and increase awareness of non-abortion counseling options, such as parenting or adoption.<sup>1</sup> In 2018, the Legislature created s. 381.96, F.S. to codify the FPSSP in Florida Statutes.

Current law requires the Department of Health (DOH) to contract with the Florida Pregnancy Care Network, Inc. (FPCN), to manage subcontracts with the direct service providers throughout the state to provide services under the FPSSP.<sup>2</sup> The contract with FPCN must:<sup>3</sup>

- Require that FPCN establish and manage subcontracts with a sufficient number of providers to ensure the availability pregnancy support and wellness services for eligible clients;
- Require that 90 percent of contract funds be used on pregnancy support and wellness services for eligible clients;
- Require that FPCN ensures that all paid staff and volunteers of the providers undergo background screenings if they provide direct client services to eligible clients who are minors, elderly, or have a disability;
- Require FPCN to annually monitor the providers for compliance with subcontract provisions and define the actions to be taken for noncompliance;
- Limit the providers with which FPCN may contract to those that solely promote and support childbirth;
- Provide that any informational materials provided to an eligible client by a provider must be current and accurate, with the reference source of any medical statement made available; and
- Define the contract deliverables, including financial reports and other reports due to DOH, timeframes for achieving contractual obligations, and any other requirements that DOH determines necessary, such as staffing and location requirements.

The FPSSP provides pregnancy support services and wellness services to eligible clients. Pregnancy support services are services that promote and encourage childbirth, including direct client services, program awareness activities, and communication activities<sup>4</sup>. Direct client services include, but are not limited to:

- Pregnancy testing;
- Counseling;
- Training; and
- Education.

Wellness services are services or activities intended to maintain and improve health or prevent illness and injury, including but not limited to:

<sup>&</sup>lt;sup>1</sup> Florida Pregnancy Care Network, Inc., *Florida Pregnancy Support Services Program (FPSSP), 2016-2017 Compliance Manual*, on file with the Health Quality Subcommittee.

<sup>&</sup>lt;sup>2</sup> S. 381.96, F.S.

<sup>&</sup>lt;sup>3</sup> ld.

<sup>&</sup>lt;sup>4</sup> Communication activities, include the operation and maintenance of a hotline or call center with a single statewide toll-free number that is available 24 hours a day for an eligible client to obtain the location and contact information for a pregnancy center located in the client's area.

- Anemia testing;
- Assistance with smoking cessation; and
- Screenings for high blood pressure, thyroid functioning, cholesterol, and diabetes.

State-funded pregnancy support services and wellness services must be provided in a noncoercive manner and may not include any religious content.

Current law requires the FPSSP to operate a 24-hour toll-free hotline. The hotline must provide an eligible client with the location and contact information for a pregnancy center located in the client's area.<sup>5</sup>

Eligible clients include a pregnant woman or a woman who suspects she is pregnant, and her family, who voluntarily seeks pregnancy support services, and any woman who voluntarily seeks wellness services. A woman and her family are eligible for direct client services for up to 12 months after the birth of the child. Adoptive parents and their families are not expressly eligible for FPSSP services.

Currently, 53 subcontractors, in 102 center locations, provide services in the FPSSP. In Fiscal Year 2021-2022 the FPSSP fielded 9,463 hotline calls and provided 143,000 services to over 42,000 women and their families.<sup>6</sup> The FPSSP is currently funded with \$4.5 million recurring General Revenue.<sup>7</sup>

#### Federal Law on Abortion

In 1973, the foundation of modern abortion jurisprudence, *Roe v. Wade*<sup>8</sup>, was decided by the U.S. Supreme Court (Supreme Court). The Supreme Court determined that a woman's right to an abortion is part of a fundamental right to privacy guaranteed under the Due Process Clause of the Fourteenth Amendment of the U.S. Constitution. Further, the Court reasoned that state regulation limiting the exercise of this right is subject to strict scrutiny: it must be justified by a compelling state interest, and must be narrowly drawn.<sup>9</sup> In 1992, the fundamental holding of *Roe* was upheld by the U.S. Supreme Court in *Planned Parenthood v. Casey*.<sup>10</sup>

## The Viability Standard

In *Roe v. Wade*, the Supreme Court established a rigid trimester framework dictating when, if ever, states can regulate abortion.<sup>11</sup> The Court held that states could not regulate abortions during the first trimester of pregnancy.<sup>12</sup> With respect to the second trimester, the Court held that states could only enact regulations aimed at protecting the mother's health, not the fetus's life. Therefore, no ban on abortions is permitted during the second trimester. The state's interest in the life of the fetus becomes sufficiently compelling only at the beginning of the third trimester, allowing it to prohibit abortions. Even then, the Court requires states to permit an abortion in circumstances necessary to preserve the health or life of the mother.<sup>13</sup>

The current viability standard is set forth in *Planned Parenthood v. Casey*.<sup>14</sup> Recognizing that medical advancements in neonatal care can advance viability to a point somewhat earlier than the third trimester, the Supreme Court rejected the trimester framework and, instead, limited the states' ability to regulate abortion pre-viability. Thus, while upholding the underlying holding in *Roe*, which authorizes

<sup>7</sup> ld.

<sup>9</sup> ld.

<sup>12</sup> *Id.* at 163-64. <sup>13</sup> *Id.* at 164-165.

<sup>&</sup>lt;sup>5</sup> S. 381.96, F.S.

<sup>&</sup>lt;sup>6</sup> Florida Pregnancy Care Network, Inc., *Florida Pregnancy Care Network Annual Report 2021-2022*, on file with the Healthcare Regulation Subcommittee.

<sup>&</sup>lt;sup>8</sup> Roe v. Wade, 410 U.S. 113 (1973).

<sup>&</sup>lt;sup>10</sup> Casey, 505 U.S. 833 (1992).

<sup>&</sup>lt;sup>11</sup> Roe, 410 U.S. 113 (1973).

<sup>&</sup>lt;sup>14</sup> Planned Parenthood of SE Pa. v. Casey, 505 U.S. 833 (1992).

states to "regulate, and even proscribe, abortion except where it is necessary, in appropriate medical judgment, for the preservation of the life or health of the mother[,]"<sup>15</sup> the Court determined that the line for this authority should be drawn at "viability," because "there may be some medical developments that affect the precise point of viability . . . but this is an imprecision within tolerable limits given that the medical community and all those who must apply its discoveries will continue to explore the matter."<sup>16</sup> Furthermore, the Court recognized that "[i]n some broad sense it might be said that a woman who fails to act before viability has consented to the State's intervention on behalf of the developing child."<sup>17</sup>

# The Undue Burden Standard

In *Planned Parenthood v. Casey*, the Supreme Court established the undue burden standard for determining whether a law places an impermissible obstacle to a woman's right to an abortion. The Court held that health regulations which impose undue burdens on the right to abortion are invalid.<sup>18</sup> State regulation imposes an "undue burden" on a woman's decision to have an abortion if it has the purpose or effect of placing a substantial obstacle in the path of the woman who seeks the abortion of a nonviable fetus.<sup>19</sup> However, the court opined, not every law which makes the right to an abortion more difficult to exercise is an infringement of that right.<sup>20</sup>

## The Medical Emergency Exception

In *Doe v. Bolton*, the Supreme Court was faced with determining, among other things, whether a Georgia statute criminalizing abortions (pre- and post-viability), except when determined to be necessary based upon a physician's "best clinical judgment," was unconstitutionally void for vagueness for inadequately warning a physician under what circumstances an abortion could be performed.<sup>21</sup> In its reasoning, the Court agreed with the district court decision that the exception was not unconstitutionally vague, by recognizing that:

[T]he medical judgment may be exercised in the light of all factors—physical, emotional, psychological, familial, and the woman's age-relevant to the well-being of the patient. All these factors may relate to health. This allows the attending physician the room he needs to make his best medical judgment.<sup>22</sup>

This broad interpretation of what constitutes a medical emergency was later tested in *Casey*<sup>23</sup>, albeit in a different context. One question before the Supreme Court in *Casey* was whether the medical emergency exception to a 24-hour waiting period for an abortion was too narrow in that there were some potentially significant health risks that would not be considered "immediate."<sup>24</sup> The exception in question provided that a medical emergency is:

[T]hat condition which, on the basis of the physician's good faith clinical judgment, so complicates the medical condition of a pregnant woman as to necessitate the immediate abortion of her pregnancy to avert her death or for which a delay will create serious risk of substantial and irreversible impairment of a major bodily function.<sup>25</sup>

<sup>&</sup>lt;sup>15</sup> See Roe, 410 U.S. at 164-65.

<sup>&</sup>lt;sup>16</sup> See Casey, 505 U.S. at 870.

<sup>&</sup>lt;sup>17</sup> Id.

<sup>&</sup>lt;sup>18</sup> ld. at 878.

<sup>&</sup>lt;sup>19</sup> Id. at 877

<sup>&</sup>lt;sup>20</sup> Id. at 873.

<sup>&</sup>lt;sup>21</sup> Doe, 410 U.S. at 179 (1973). Other exceptions, such as in cases of rape and when, "[t]he fetus would very likely be born with a grave, permanent, and irremediable mental or physical defect." *Id.* at 183. *See also, U.S. v. Vuitich*, 402 U.S. 62, 71-72 (1971) (determining that a medical emergency exception to a criminal statute banning abortions would include consideration of the mental health of the pregnant woman).

<sup>&</sup>lt;sup>22</sup> Doe, 410 U.S. at 192.

<sup>&</sup>lt;sup>23</sup> Casey, 505. U.S. 833 (1992).

<sup>&</sup>lt;sup>24</sup> *Id.* at 880.

<sup>&</sup>lt;sup>25</sup> *Id.* at 879 (quoting 18 Pa. Cons. Stat. § 3203 (1990)).

In evaluating the more objective standard under which a physician is to determine the existence of a medical emergency, the Court in *Casey* determined that the exception would not significantly threaten the life and health of a woman and imposed no undue burden on the woman's right to have an abortion.<sup>26</sup>

## Jackson Women's Health Organization v. Dobbs

In 2018, Mississippi enacted the Gestational Age Act (Act) which prohibited a person from performing an abortion if the probable gestational age of the fetus is greater than 15 weeks. Jackson Women's Health Organization filed a lawsuit challenging the Act alleging that it was an unconstitutional previability ban on abortion. The state argued the Act was a constitutional restriction on abortion. The federal trial court ruled in favor of Jackson Women's Health Organization, which was upheld by the Fifth Circuit of Appeals.<sup>27</sup> The state appealed the ruling to the Supreme Court. In June 2021, the Supreme Court ruled in favor of the state and overruled *Roe and Casey*. The Court held that the Constitution does not provide a right to abortion and the authority to regulate abortion is returned to the people and their elected representatives.<sup>28</sup> Thus, whether an abortion regulation is unconstitutional must be determined on the respective constitution of each state rather than the Constitution.

## Florida Abortion Law

## Privacy Clause

The Florida Constitution, as interpreted by Florida courts, affords greater privacy rights than those provided by the U.S. Constitution. While the federal Constitution traditionally shields enumerated and implied individual liberties from state or federal intrusion, the Supreme Court has noted that state constitutions may provide greater protections.<sup>29</sup> Unlike the U.S. Constitution, Article I, s. 23 of the Florida Constitution contains an express right to privacy:

Every natural person has the right to be let alone and free from governmental intrusion into the person's private life except as otherwise provided herein. This section shall not be construed to limit the public's right of access to public records and meetings as provided by law.

The Florida Supreme Court opined in *In re T.W.* that this section provides greater privacy rights than those implied by the U.S. Constitution.<sup>30</sup>

The Florida Supreme Court has recognized Florida's constitutional right to privacy "is clearly implicated in a woman's decision whether or not to continue her pregnancy."<sup>31</sup> In *In re T.W.*, the Florida Supreme Court ruled that:<sup>32</sup>

[P]rior to the end of the first trimester, the abortion decision must be left to the woman and may not be significantly restricted by the state. Following this point, the state may impose significant restrictions only in the least intrusive manner designed to safeguard the health of the mother. Insignificant burdens during either period must substantially further important state interests....Under our Florida Constitution, the state's interest becomes compelling upon viability....Viability under Florida law

<sup>&</sup>lt;sup>26</sup> *Id.* at 880.

<sup>&</sup>lt;sup>27</sup> See Jackson Women's Health Organization v. Dobbs, 945 F.3d 265 (5<sup>th</sup> Cir. 2019).

<sup>&</sup>lt;sup>28</sup> See Dobbsv. Jackson Women's Health Organization, 142 S.Ct. 2228 (2021).

<sup>&</sup>lt;sup>29</sup> Pruneyard Shopping Center v. Robins, 100 S.Ct. 2035, 2040 (1980), cited in In re T.W., 551 So.2d 1186, 1191 (Fla. 1989).

<sup>&</sup>lt;sup>30</sup> Id. at 1191-1192.

<sup>&</sup>lt;sup>31</sup> ld. at 1192.

<sup>&</sup>lt;sup>32</sup> ld. at 1193.

# occurs at that point in time when the fetus becomes capable of meaningful life outside the womb through standard medical procedures.

The court recognized that after viability, the state can regulate abortion in the interest of the unborn child if the mother's health is not in jeopardy.<sup>33</sup>

The state may regulate abortion pre-viability based upon its interest in maternal health beginning in the second trimester. In *Fla. Women's Medical Clinic, Inc. v. Smith,* the court held that the state has an interest in maternal health only after the first trimester, not before, and may not impose substantive clinical standards in the first trimester.<sup>34</sup>

## Abortion Regulation

Abortion clinics are regulated by the Agency for Health Care Administration (AHCA) under ch. 390, F.S. Physicians performing abortions (which may take place in abortion clinics, hospitals, physician offices or other physician settings) are regulated by the Department of Health (DOH) under chs. 458 and 459 F.S.

In Florida, abortion is defined as the termination of a human pregnancy with an intention other than to produce a live birth or to remove a dead fetus.<sup>35</sup> An abortion must be performed by a physician<sup>36</sup> licensed under ch. 458, F.S., or ch. 459, F.S., or a physician practicing medicine or osteopathic medicine in the employment of the United States.<sup>37</sup>

Florida law prohibits abortions if the physician performing abortion determines the gestational age of the fetus is more than 15 weeks, based on the first day of the woman's last menstrual period.<sup>38</sup> Section 390.01112, F.S., prohibits an abortion from being performed if a physician determines that, in reasonable medical judgment, the fetus has achieved viability.<sup>39</sup> Exceptions to both of these prohibitions exist if:

- Two physicians certify in writing that, in reasonable medical judgment, the termination of the pregnancy is necessary to save the pregnant woman's life or avert a serious risk of substantial and irreversible physical impairment of a major bodily function of the pregnant woman other than a psychological condition; or
- One physician certifies in writing that, in reasonable medical judgment, there is a medical necessity for legitimate emergency medical procedures for termination of the pregnancy to save the pregnant woman's life or avert a serious risk of imminent substantial and irreversible physical impairment of a major bodily function of the pregnant woman other than a psychological condition, and another physician is not available for consultation.<sup>40</sup>

<sup>&</sup>lt;sup>33</sup> Id. at 1194.

<sup>&</sup>lt;sup>34</sup> <u>Fla. Women's Medical Clinic, Inc. v. Smith</u>, 478 F.Supp. 233 (S.D. Fla. 1979); <u>Fla. Women's Medical Clinic, Inc. v. Smith</u>, 536 F.Supp. 1048 (S.D. Fla. 1982).

<sup>&</sup>lt;sup>35</sup> Section 390.011(1), F.S. Removal of a deceased fetus due to miscarriage or other causes is not abortion under Florida law.

<sup>&</sup>lt;sup>36</sup> Section 390.0111(2), F.S.

<sup>&</sup>lt;sup>37</sup> Section 390.011(8), F.S.

<sup>&</sup>lt;sup>38</sup> Section 390.0111(1), F.S.

<sup>&</sup>lt;sup>39</sup> Viability is defined as the stage of fetal development when the life of a fetus is sustainable outside the womb through standard medical measures. Section 390.011(13), F.S.

<sup>&</sup>lt;sup>40</sup> Sections 390.0111(1)(a) and (b) and 390.01112(1)(a) and (b), F.S.

Florida law also provides an exception to the 15-week prohibition if the fetus has not achieved viability and two physicians certify in writing that, in reasonable medical judgment, the fetus has a fatal fetal abnormality.<sup>41</sup>

In June 2022, shortly before the law was to take effect, various abortion providers filed a legal challenge to the prohibition against abortions after 15 weeks. The case is currently pending before the Florida Supreme Court in *Planned Parenthood of Southwest and Central Florida v. State of Florida*. The law remains in effect throughout the duration of the pending litigation.

# Abortion Data

In 2022, there were 224,582 live births in Florida.<sup>42</sup> In the same year, there were 82,192 abortion procedures<sup>43</sup> performed in the state. Of those:

- 75,118 were performed in the first trimester (12 weeks and under);
- 7,074 were performed in the second trimester (13 to 24 weeks); and
- None were performed in the third trimester (25 weeks and over).

The majority of the procedures (59,794) were elective.<sup>44</sup> The remainder of the abortions were performed due to:

- Emotional or psychological health of the mother (1,899);
- Physical health of the mother that was not life endangering (1,207);
- Life endangering physical condition (175);
- Rape (115);
- Incest (7);
- Serious fetal genetic defect, deformity, or abnormality (578); and
- Fatal fetal abnormality (66)
- Social or economic reasons (18,351).

No abortions were reported to have been performed due to human trafficking.

## **Medication Abortion**

Medication abortion is a two-step process that does not require surgical intervention. Medication abortions consist of a health care practitioner, usually a physician, providing a patient with mifepristone and misoprostol. The FDA has approved the use of these drugs during the first 70 days of a pregnancy under the following dosing regimen:<sup>45</sup>

- 200 mg of mifepristone taken by mouth. This blocks progesterone, which is a hormone that is necessary for a pregnancy to continue. Without progesterone, the embryo or fetus detaches from the uterine wall.
- 24 to 48 hours after taking mifepristone: 800 mcg of misoprostol taken buccally (in the cheek pouch), at a location appropriate for the patient. This softens and dilates the cervix and causes uterine contractions that expel the embryo or fetus.

https://ahca.myflorida.com/mchq/central\_services/training\_support/docs/TrimesterByReason\_2022.pdf (last viewed May 9, 2023).

<sup>&</sup>lt;sup>41</sup> Section 390.0111(1), F.S. A "fatal fetal abnormality" is a terminal condition that, in reasonable medical judgment, regardless of the provision of life-saving medical treatment, is incompatible with life outside the womb and will result in death upon birth or imminently thereafter.

<sup>&</sup>lt;sup>42</sup> Correspondence from the Department of Health dated March 11, 2023, on file with the Healthcare Regulation Subcommittee. <sup>43</sup> Reported Induced Terminations of Pregnancyby Reason, by Trimester, Agency for Health Care Administration, available at

<sup>&</sup>lt;sup>45</sup> Questions and Answers on Mifepristone for Medical Termination of Pregnancy Through Ten Weeks Gestation, U.S. Food & Drug Administration, available at <u>https://www.fda.gov/drugs/postmarket-drug-safety-information-patients-and-providers/questions-and-answers-mifepristone-medical-termination-pregnancy-through-ten-weeks-gestation</u> (last visited May 9, 2023).

• Seven to fourteen days after taking mifepristone: follow-up visit with the healthcare provider to confirm that the abortion is complete.

Originally, the FDA required practitioners to dispense mifepristone only in clinics, medical offices and hospitals.<sup>46</sup> This necessitates an in-person visit to obtain the drugs. This requirement discourages the use of telemedicine, although there is no express federal prohibition against using telemedicine for a medication abortion.

In April 2021, the FDA waived this in-person dispensing requirement for the duration of the COVID-19 federal public health emergency.<sup>47</sup> This allowed patients to receive abortion-inducing drugs through the mail or other home delivery services. This increased the probability of prescribers using telemedicine to perform medication abortion in states where not prohibited by state law.

On December 16, 2021, the FDA permanently removed the in-person dispensing requirement.<sup>48</sup>

The table below illustrates the current and prior FDA rules.

Protocol	Original FDA Regimen	New FDA Regimen (12/16/21)	
Maximum gestational age	70 days from LMP	Same	
Mifepristone dose	200 mg. orally	Same	
Misoprostol dose	800 mg. buccally (in cheek pouch)	Same	
Misoprostol timing	24-48 hours after mifepristone	Same	
Misoprostol location	Home	Same	
Follow-up visit	7-14 days after mifepristone	Same	
Dispensing Method	Both drugs may only be dispensed in-person to a patient, in clinics, medical offices and hospitals	In-person requirement eliminated. Both drugs may be dispensed by a pharmacy or mailed directly to a patient	

Because this drug regimen for abortion, and Florida law allows only physicians to perform abortions, only physicians can perform medication abortions. However, Florida law does not expressly regulate the manner in which a physician dispenses the abortion-inducing drug regimen.

## **Telehealth**

Telehealth is not a type of health care service; rather, it is a mechanism for delivery of health care services. Health care professionals use telehealth as a platform to provide traditional health care services in a non-traditional manner. These services include, among others, preventative medicine and the treatment of chronic conditions.<sup>49</sup> Section 456.74, F.S., enacted in 2019, regulates the use of telehealth by Florida and out-of-state healthcare providers.

<sup>&</sup>lt;sup>46</sup> ld.

<sup>&</sup>lt;sup>47</sup> Id.

<sup>&</sup>lt;sup>48</sup> ld.

<sup>&</sup>lt;sup>49</sup> U.S. Department of Health and Human Services, *Report to Congress: E-Health and Telemedicine* (August 12, 2016), available at <u>https://aspe.hhs.gov/system/files/pdf/206751/TelemedicineE-HealthReport.pdf</u> (last visited January 23, 2023).

Current law broadly defines telehealth as the use of synchronous or asynchronous telecommunications technology by a telehealth provider to provide health care services, including, but not limited to: <sup>50</sup>

- Assessment, diagnosis, consultation, treatment, and monitoring of a patient;
- Transfer of medical data;
- Patient and professional health-related education;
- Public health services; and
- Health administration.

A patient receiving telehealth services may be in any location at the time services are rendered and a telehealth provider may be in any location when providing telehealth services to a patient.

Health care services may be provided via telehealth by a Florida-licensed health care practitioner, a practitioner licensed under a multistate health care licensure compact of which Florida is a member,<sup>51</sup> or an out-of-state-health care provider who registers with the Department of Health.<sup>52</sup>

Current law requires telehealth providers to meet the same standard of care required for in-person health care services to patients in this state. This ensures that a patient receives the same standard of care irrespective of the modality used by the health care professional to deliver the services.<sup>53</sup>

#### Telehealth Abortion

Sixteen states currently have laws prohibiting the use of telemedicine to perform medication abortions.<sup>54</sup> In general, these laws expressly prohibit the use of telemedicine to perform abortions or require the physician to be physically present in the same room as the patient when performing the abortion.

Florida law does not expressly prohibit the use of telehealth to perform medication abortions; however, two requirements in current law prevent the use of telehealth for this purpose. First, current law requires the physician performing the abortion to verify the probable gestational age of the fetus, by ultrasound, at the time the abortion is performed.<sup>55</sup> This nature of the ultrasound procedure, and the requirement that it be contemporaneous with the abortion procedure, likely prevents telehealth use.

Second, current law also requires the physician performing the abortion or the referring physician to engage in an informed consent colloquy with the patient, in the same room as the patient, at least 24 hours before the abortion procedure.<sup>56</sup> While the abortion-inducing drug regimen could be provided by telehealth or mail after this, the need for an in-person appointment would negate the usefulness of telehealth.

#### Travel Reimbursement for Abortions

Following the Supreme Court's decision in *Dobbs*, several major corporations announced that they would be offering travel reimbursement for abortions to their employees.<sup>57</sup> The type of reimbursement

<sup>&</sup>lt;sup>50</sup> S. 456.47(1)(a), F.S.

<sup>&</sup>lt;sup>51</sup> Florida is a member of the Nurse Licensure Compact. See s. 464.0095, F.S.

<sup>&</sup>lt;sup>52</sup> S. 456.47(4), F.S.

<sup>&</sup>lt;sup>53</sup> S. 456.47(2), F.S.

<sup>&</sup>lt;sup>54</sup> AZ, AL, IN, KY, LA, MI, MS, MO, NE, NC, ND, SC, SD, TN, WV, WI.

<sup>&</sup>lt;sup>55</sup> Section 390.0111(3)(b), F.S. The physician performing the abortion, or person qualified to operate an ultrasound who is working with in conjunction with the physician, must perform the ultrasound.

<sup>&</sup>lt;sup>56</sup> Section 390.0111(3)(a), F.S.

<sup>&</sup>lt;sup>57</sup> These Companies Will Cover Travel Expenses for Employee Abortions, The New York Times, Emma Goldberg, August 19, 2022, available at <a href="https://www.nytimes.com/article/abortion-companies-travel-expenses.html">https://www.nytimes.com/article/abortion-companies-travel-expenses.html</a> (last viewed May 9, 2023); Employer Coverage of Travel Costs for Out-of-State Abortion, Kaiser Family Foundation, Michelle Long, Laurie Sobel, Alina Salganicoff, and Kaye Pestaina, May 16, 2022, available at <a href="https://www.kff.org/policy-watch/employer-coverage-travel-costs-out-of-state-abortion/">https://www.kff.org/policy-watch/employer-coverage-travel-expenses.html</a> (last viewed May 9, 2023); Companies Are Announcing Abortion-Travel Benefits Following Dobbs Decision, Society for Human Resource

available varies but often includes expenses for travel and lodging, with one company allowing up to \$4,000 for these expenses.<sup>58</sup> Reimbursement is commonly provided through the employers' health insurance plan or through employer-sponsored self-funded plans.<sup>59</sup>

Currently, Florida law does not prohibit the use of state funds for reimbursement of travel expenses for abortion.

## Family Planning

DOH administers Florida's comprehensive family planning program through local county health departments or contracted agencies. The program must include, at a minimum:60

- Comprehensive family planning education and counseling programs;
- Prescription for and provision of all medically recognized methods of contraception; •
- Medical evaluation, including cytological examination and other appropriate laboratory tests: • and
- Treatment of physical complications other than pregnancy resulting from the use of • contraceptive methods.

DOH must provide these services at locations and times readily available to the population served. Fees for these services are based upon the cost of the service and the individual's ability to pay.<sup>61</sup>

The program may provide maternal health and contraceptive information and services of a nonsurgical nature<sup>62</sup> to a minor if the minor:<sup>63</sup>

- Is married; •
- Is a parent; •
- Is pregnant; •
- Has the consent of a parent or legal guardian; or •
- May, in the opinion of the physician, suffer probable health hazards if such services are not provided.

In Fiscal Year 2021-2022 DOH expended approximately \$20 million in state and federal funds to provide services in the family planning program.<sup>64</sup>

## Effect of the Bill

#### **Pregnancy Support Services**

CS/HB 7 expands the types of services that may be provided through the FPSSP. These services include:

- Parenting services.
- Nonmedical material assistance including, but not limited to, cribs, car seats, clothing, diapers and formula.
- Counseling or mentoring.
- Education materials. •

Management, Stephen Miller, June 27, 2022, available at https://www.shrm.org/resourcesandtools/hr-topics/benefits/pages/companiesannounce-abortion-travel-benefits-following-dobbs-decision.aspx (last viewed May 9, 2023).

<sup>&</sup>lt;sup>58</sup> Id. <sup>59</sup> Id.

<sup>&</sup>lt;sup>60</sup> S. 381.0051(3), F.S. <sup>61</sup> Id.

<sup>&</sup>lt;sup>62</sup> Application of nonpermanent internal contraceptive devices are not considered to be a surgical procedure.

<sup>63</sup> S. 381.0051(4), F.S

<sup>&</sup>lt;sup>64</sup> Correspondence from DOH to the staff of the Health and Human Services Committee dated 3/13/23 on file with the committee.

• Classes on pregnancy, parenting, adoption, life skills and employment readiness.

The bill also expands eligibility for services to include adoptive parents of children under age three and their families.

The bill requires the FPSSP to spend at least 85 percent of the contract funds on pregnancy and parenting support services and wellness services.

The bill requires the FPSSP to submit an annual report to the Governor and the Legislature beginning July 1, 2024.

These bill provisions will be effective upon the bill becoming law.

## Abortion Regulations

## Six-Week Limit

CS\HB 7 names the act the "Heartbeat Protection Act" and prohibits abortions after 6 weeks' gestational age, as determined by the physician using an ultrasound. Gestational age is counted from the first day of the woman's last menstrual period (LMP), consistent with current law. This replaces the current 15-week limit.

The bill retains the same medical exception to prohibited abortions in existing law: 65

- Two physicians certify in writing that, in reasonable medical judgment, the termination of the pregnancy is necessary to save the pregnant woman's life or avert a serious risk of substantial and irreversible physical impairment of a major bodily function of the pregnant woman other than a psychological condition; or
- One physician certifies in writing that, in reasonable medical judgment, there is a medical necessity for legitimate emergency medical procedures for termination of the pregnancy to save the pregnant woman's life or avert a serious risk of imminent substantial and irreversible physical impairment of a major bodily function of the pregnant woman other than a psychological condition, and another physician is not available for consultation.

The bill also retains the exception for fatal fetal anomalies in current law, but modifies its applicability. Currently, the exception applies until the fetus achieves viability. Under the bill the exception is applicable if the pregnancy has not progressed to the third trimester.

The bill establishes an exception to prohibited abortions for women seeking an abortion because they are victims of rape, incest, or human trafficking. The fetus must be less than 15 weeks, as determined by the physician, and the woman must provide certain documentation when she schedules or arrives for the abortion. The woman must provide a copy of a restraining order, police report, medical record, or other court order or documentation providing evidence that she is obtaining the termination of pregnancy because she is a victim of rape or incest. This is the same documentation currently required for the rape and incest exceptions related to offers to view the ultrasound and the 24-hour waiting period.<sup>66</sup> The bill requires physicians to report incidents of rape, incest, and human trafficking to the central abuse hotline<sup>67</sup> if the woman is a minor and incidents of human trafficking to law enforcement if the woman is an adult.

<sup>&</sup>lt;sup>65</sup> Sections 390.0111(1)(a) and (b) and 390.01112(1)(a) and (b), F.S.

<sup>&</sup>lt;sup>66</sup> Sections 390.0111(3) (a), F.S.

<sup>&</sup>lt;sup>67</sup> Section 39.101, F.S., establishes the central abuse hotline and s. 39.201, F.S., sets forth mandatory reporting requirements.

The bill deletes all provisions in current law related to the viability standard including the prohibition against abortions after viability. These provisions are no longer necessary because the bill bans abortions after six weeks. The bill also deletes certain AHCA rule-making provisions for abortions clinics, related to federal jurisprudence prior to *Dobbs*.

#### Medication Abortion and Telehealth

Current law does not regulate how physicians dispense abortion-inducing drugs or the use of telehealth to provide abortions. The bill requires abortion-inducing drugs to be dispensed in-person by a physician and expressly prohibits the use of telehealth for abortions.

#### Travel Reimbursement for Abortions

Currently, Florida law does not prohibit the use of state funds for reimbursement of travel expenses for abortion. The bill prohibits the use of state funds to pay for the travel out-of-state to obtain an abortion except for cases of medical emergencies and when federal law requires states to pay for such travel.

#### Effective Date

These provisions only take effect if specified events occur that change Florida's jurisprudence on the privacy clause in the state constitution which include:

- The Florida Supreme Court:
  - Recedes from its decision in *In Re T.W.* or its progeny.
  - Determines that the Florida constitution right to privacy provision does not include abortion.
  - Rules in favor of the state in case challenging the 15-week abortion ban (*Planned Parenthood of Southwest and Central Florida v. State of Florida*).
- Florida voters adopt a state constitutional amendment clarifying that the right to privacy does not include abortion.

The bill becomes effective upon becoming law, except the provisions related to abortion regulation which are effective upon the jurisprudential change specified in the bill.

# II. FISCAL ANALYSIS & ECONOMIC IMPACT STATEMENT

## A. FISCAL IMPACT ON STATE GOVERNMENT:

1. Revenues:

None.

2. Expenditures:

The bill appropriates an additional \$25 million in recurring General Revenue to the DOH for the purpose of expanding the functions of the FPSSP. The bill also appropriates an additional \$5 million in recurring General Revenue for family planning services provided by the DOH pursuant to s. 381.0051, F.S.

#### B. FISCAL IMPACT ON LOCAL GOVERNMENTS:

1. Revenues:

None.

2. Expenditures:

None.

# C. DIRECT ECONOMIC IMPACT ON PRIVATE SECTOR:

None.

D. FISCAL COMMENTS:

None.

#### The Florida Senate BILL ANALYSIS AND FISCAL IMPACT STATEMENT (This document is based on the provisions contained in the legislation as of the latest date listed below.)

	Prepare	ed By: Th	ne Professional Sta	aff of the Committe	ee on Fiscal Polic	су		
BILL:	SB 300							
INTRODUCER:	Senator Grall and others							
SUBJECT:	Pregnancy and Parenting Support							
DATE:	March 27, 2023 REVISED:							
ANALYST		STAF	FDIRECTOR	REFERENCE		ACTION		
. Looke Brown		1	HP	Favorable				
2. Looke		Yeatman		FP	Favorable			

## I. Summary:

SB 300 amends and creates multiple provisions of law related to pregnancy support and wellness services, the state's Family Planning Program, and the termination of pregnancies.

The bill prohibits abortion after six weeks of gestation unless an exception is met. Current-law exceptions to abortion time frames are maintained and a new exception is established for cases in which the pregnancy is the result of rape or incest. This new exception is available until the 15<sup>th</sup> week of gestation under the bill.

The bill specifies that abortions, including medical abortions,<sup>1</sup> may not be provided through telehealth and that medication intended for the use in a medical abortion may only be dispensed by a physician and may not be dispensed via the U.S. Postal Service or by any other carrier. The bill also prohibits any person, educational institution, and governmental entity from expending state funds for a person to travel to another state to receive services that are intended to support an abortion, unless such expenditure is required by federal law or there is a legitimate medical emergency.

SB 300 also amends the pregnancy support and wellness services network established in s. 381.96, F.S., to expand eligibility for such services to women who have given birth in the past 12 months and to parents or guardians of children under the age of three for up to 12 months. The bill adds new services and assistance which the network is required to provide, including counseling, mentoring, educational materials, and classes as well as material assistance including clothing, car seats, cribs formula, and diapers. The bill also requires that the Department of Health (DOH) report to the Governor and the Legislature annually on the types, amount, and costs of services provided as well as demographic information on persons who receive such services.

<sup>&</sup>lt;sup>1</sup> Section 390.011(9), F.S., provides that "medical abortion" means the administration or use of an abortion-inducing drug to induce an abortion.

The bill appropriates \$25 million in recurring general revenue for the expanded network and specifies that contracted organizations in the network must spend at least 85 percent of the funds received on providing services and maintaining a hotline.

The bill also appropriates \$5 million in recurring general revenue, above what is currently appropriated in the General Appropriations Act (GAA), for family planning services provided by the Department of Health pursuant to s. 381.0051, F.S.

The bill makes other technical and clean-up changes, including repealing s. 390.01112, F.S., which is unused; clarifying that the current-law exception for fatal fetal anomalies is available until the third trimester of pregnancy, rather than until fetal viability; and repealing rulemaking language that is no longer applicable.

The provisions of the bill, other than the expansion of the pregnancy support network and the appropriations which are effective upon becoming law, are effective 30 days after one of several events occurs. These events include a Florida Supreme court ruling overturning *In re T.W.*,<sup>2</sup> or one of several other related cases; a Florida Supreme court ruling stating that the privacy clause in the Florida Constitution does not protect the right to abortion; or an amendment to the Florida Constitution which provides the same.

# II. Present Situation:

## Federal Case Law on Abortion

## Roe v. Wade

In 1973, the U.S. Supreme Court issued the landmark *Roe v. Wade* decision.<sup>3</sup> Using the strict scrutiny standard, the Court determined that a woman's right to terminate a pregnancy is protected by a fundamental right to privacy guaranteed under the Due Process Clause of the Fourteenth Amendment of the U.S. Constitution. Further, the Court reasoned that state regulations limiting the exercise of this right must be justified by a compelling state interest and must be narrowly drawn.

# Casey

In 1992, the U.S. Supreme Court ruled on the constitutionality of a Pennsylvania statute involving a 24-hour waiting period between the provision of information to a woman and the performance of an abortion. In that decision, *Planned Parenthood of Southeastern Pennsylvania v. Casey* (a.k.a. "*Casey*"),<sup>4</sup> the Court upheld the statute and relaxed the standard of review in abortion cases involving adult women from "strict scrutiny" to "unduly burdensome." Under *Casey*, an undue burden exists and makes a statute invalid if the statute's purpose or effect is to place a substantial obstacle in the way of a woman seeking an abortion before the fetus is viable.

<sup>&</sup>lt;sup>2</sup> The seminal case on abortion, discussed in the present situation.

<sup>&</sup>lt;sup>3</sup> Roe v. Wade, 410 U.S. 113, 93 S. Ct. 705, 35 L. Ed. 2d 147 (1973)

<sup>&</sup>lt;sup>4</sup> Planned Parenthood of Se. Pennsylvania v. Casey, 505 U.S. 833, 112 S. Ct. 2791, 120 L. Ed. 2d 674 (1992)

The Court held that the undue burden standard is an appropriate means of reconciling a state's interest in human life with the woman's constitutionally protected liberty to decide whether to terminate a pregnancy. The Court determined that, prior to fetal viability, a woman has the right to an abortion without being unduly burdened by government interference. Before viability, a state's interests are not strong enough under *Casey* to support prohibiting an abortion or the imposition of a substantial obstacle to the woman's right to select the procedure. However, once viability occurs, a state has the power to restrict abortions if the law contains exceptions for pregnancies that endanger a woman's life or health.

#### Dobbs

On June 24, 2022, the U.S. Supreme Court ruled on Jackson Women's Health Org. v. Dobbs (a.k.a. "*Dobbs*"),<sup>5</sup> a case involving Mississippi's Gestational Age Act. The Gestational Age Act prohibited all abortions after 15 weeks of gestational age and was permanently enjoined by the lower courts in 2019. In *Dobbs*, the U.S. Supreme Court explicitly and entirely overruled *Roe v*. *Wade* and *Casey*, returning all abortion regulation decisions back to state control. The Court stated:

[*Roe v. Wade*] was...egregiously wrong and on a collision course with the Constitution from the day it was decided. *Casey* perpetuated its errors, calling both sides of the national controversy to resolve their debate, but in doing so, *Casey* necessarily declared a winning side. Those on the losing side—those who sought to advance the State's interest in fetal life—could no longer seek to persuade their elected representatives to adopt policies consistent with their views. The Court short-circuited the democratic process by closing it to the large number of Americans who disagreed with *Roe*.<sup>6</sup>

The Court's final holding was that "the Constitution does not confer a right to abortion; *Roe* and *Casey* are overruled; and the authority to regulate abortion is returned to the people and their elected representatives."<sup>7</sup>

In Florida, however, abortion restrictions established under Florida Statutes are still held to the stricter standard established in *In re T.W.* (discussed below) unless the Florida Supreme Court eventually overturns the decision in that case.

## **Abortion Law in Florida**

Under Florida law, abortion is defined as the termination of a human pregnancy with an intention other than to produce a live birth or remove a dead fetus.<sup>8</sup> The termination of a pregnancy must be performed by a physician<sup>9</sup> licensed under ch. 458, F.S., or ch. 459, F.S., or a physician practicing medicine or osteopathic medicine in the employment of the United States.<sup>10</sup> The

<sup>&</sup>lt;sup>5</sup> Jackson Women's Health Org. v. Currier, 349 F. Supp. 3d 536 (S.D. Miss. 2018), aff'd sub nom. Jackson Women's Health Org. v. Dobbs, 945 F.3d 265 (5th Cir. 2019)

<sup>&</sup>lt;sup>6</sup> Dobbs v. Jackson Women's Health Org., No. 19-1392, 2022 WL 2276808 (U.S. June 24, 2022).

<sup>&</sup>lt;sup>7</sup> Id.

<sup>&</sup>lt;sup>8</sup> Section 390.011(1), F.S.

<sup>&</sup>lt;sup>9</sup> Section 390.0111(2), F.S.

<sup>&</sup>lt;sup>10</sup> Section 390.011(8), F.S.

Agency for Health Care Administration (AHCA) is responsible for licensing abortion clinics pursuant to ch. 390, F.S.

The termination of a pregnancy may not be performed after 15 weeks gestation<sup>11</sup> unless there is a medical necessity or the fetus has a fatal fetal abnormality. Specifically, an abortion may not be performed after 15 weeks unless two physicians certify in writing that, in reasonable medical judgment, the termination of the pregnancy is necessary to save the pregnant woman's life or avert a serious risk of substantial and irreversible physical impairment of a major bodily function of the pregnant woman, other than a psychological condition. If a second physician is not available, one physician may certify in writing to the medical necessity for legitimate emergency medical procedures for the termination of the pregnancy.<sup>12</sup> Additionally, an abortion may not be performed on a minor under the age of 18 without the consent of the minor's parent or guardian or without the minor obtaining authorization for the abortion from a court.<sup>13</sup>

Sections 390.0111(4) and 390.01112(3), F.S., provide that if a termination of pregnancy is performed during the third trimester or during viability, the physician who performs or induces the termination of pregnancy must use that degree of professional skill, care, and diligence to preserve the life and health of the fetus, which the physician would be required to exercise in order to preserve the life and health of any fetus intended to be born and not aborted. However, the woman's life and health constitute an overriding and superior consideration to the concern for the life and health of the fetus when the concerns are in conflict. A termination of pregnancy after viability in an emergency situation must be performed in a hospital.<sup>14</sup>

# Legal Challenge of the 15-Week Time Frame

The portions of ch. 2022-69, L.O.F., related to abortion were challenged by Planned Parenthood (Planned Parenthood v. the State of Florida), and the Second Judicial Circuit Court issued a temporary injunction preventing the law from being enforced, stating that the law does not meet the constitutional standards established under Florida case law in *In re T.W.*, (551 So. 2d 1186 (Fla. 1989)). However, upon appeal, the injunction was automatically stayed and the First District Court of Appeal declined to reverse the automatic stay.

Planned Parenthood of Southwest and Central Florida appealed the order declining to reverse the stay to the Florida Supreme Court. Additionally, Planned Parenthood asked the Supreme Court to accept jurisdiction over the case. On Jan. 23, 2023, the Court both accepted jurisdiction of the case and denied the motion to vacate the automatic stay of the temporary injunction. Currently, the case resides at the Supreme Court. The Petitioner's initial brief on the merits of the case was served on Feb. 27, 2023, and the response to the brief is due 30 days from then.<sup>15</sup>

<sup>&</sup>lt;sup>11</sup> In the 2022 session the Florida Legislature passed HB 5, a ban on abortions after 15 weeks of gestation with exceptions for emergencies, substantial physical impairment of a major bodily function, and genetic conditions incompatible with life outside of the womb and that will result in death upon birth or imminently thereafter. The law took effect on July 1, 2022.

<sup>&</sup>lt;sup>12</sup> Sections 390.0111(1) and 390.01112(1), F.S.

<sup>&</sup>lt;sup>13</sup> Section 390.01114, F.S.

<sup>&</sup>lt;sup>14</sup> Section 797.03(3), F.S.

<sup>&</sup>lt;sup>15</sup> PLANNED PARENTHOOD OF SOUTHWEST & CENTRAL FLORIDA, ET AL. vs. STATE OF FLORIDA, ET AL. 1<sup>st</sup> DCA case no. 1D22-2034 and Supreme Court case number SC22-1050.

## Florida Case Law on Abortion: In re T.W.

In the 1989 case *In re T.W.*, a Minor,<sup>16</sup> the Florida Supreme Court upheld a lower court ruling striking the requirement that a minor obtain parental consent prior to obtaining an abortion. This ruling is the controlling case law for abortion law in Florida and is of consequence because, rather than standing the ruling upon the established federal case law of *Roe v. Wade* and *Casey*, the Florida Supreme Court determined that:

To be held constitutional, the instant statute must pass muster under both the federal and state constitutions. Were we to examine it solely under the federal Constitution, our analysis necessarily would track the decisions noted above. However, Florida is unusual in that it is one of at least four states having its own express constitutional provision guaranteeing an independent right to privacy,... and we opt to examine the statute first under the Florida Constitution. If it fails here, then no further analysis under federal law is required.

The Court determined that the right to privacy enshrined in Art. I, S. 23 of the Florida Constitution "is clearly implicated in a woman's decision of whether or not to continue her pregnancy." Therefore, unlike under the Federal Constitution which requires a state only to show that a restriction on abortion is not "unduly burdensome," in Florida the state must show that the abortion restriction "furthers a compelling state interest through the least intrusive means."

The court further determined that "Under our Florida Constitution, the state's interest becomes compelling upon viability, as defined below. Until this point, the fetus is a highly specialized set of cells that is entirely dependent upon the mother for sustenance. No other member of society can provide this nourishment. The mother and fetus are so inextricably intertwined that their interests can be said to coincide. Upon viability, however, society becomes capable of sustaining the fetus, and its interest in preserving its potential for life thus becomes compelling."

# Florida Pregnancy Support and Services Network

Section 381.96, F.S., establishes the Florida Pregnancy Care Network (Network) defined as a "not-for-profit statewide alliance of pregnancy support organizations that provide pregnancy support and wellness services through a comprehensive system of care to women and their families." The statute requires the DOH to contract with the network for the management and delivery of pregnancy support and wellness services to eligible clients and draws a distinction between pregnancy support services and wellness services. Pregnancy support services are services that promote and encourage childbirth, including:

- Direct client services, such as pregnancy testing, counseling, referral, training, and education for pregnant women and their families. A woman and her family shall continue to be eligible to receive direct client services for up to 12 months after the birth of the child.
- Program awareness activities, including a promotional campaign to educate the public about the pregnancy support services offered by the network and a website that provides information on the location of providers in the user's area and other available community resources.

Page 5

<sup>16</sup> In re T.W., 551 So. 2d 1186 (Fla. 1989)

• Communication activities, including the operation and maintenance of a hotline or call center with a single statewide toll-free number that is available 24 hours a day for an eligible client to obtain the location and contact information for a pregnancy center located in the client's area.

Wellness services are services or activities intended to maintain and improve health or prevent illness and injury, including, but not limited to, high blood pressure screening, anemia testing, thyroid screening, cholesterol screening, diabetes screening, and assistance with smoking cessation.

Pregnancy support services are available to a pregnant woman or woman who suspects she is pregnant, and the family of such a woman, while wellness support services are available to any woman who seeks such services.

The section establishes contracting provisions which require the DOH to:

- Establish, implement, and monitor a comprehensive system of care through subcontractors to meet the pregnancy support and wellness needs of eligible clients.
- Establish and manage subcontracts with a sufficient number of providers to ensure the availability of pregnancy support and wellness services for eligible clients, and maintain and manage the delivery of such services throughout the contract period.
- Spend at least 90 percent of the contract funds on pregnancy support and wellness services.
- Offer wellness services through vouchers or other appropriate arrangements that allow the purchase of services from qualified health care providers.
- Require a background screening under s. 943.0542, F.S., for all paid staff and volunteers of a subcontractor if such staff or volunteers provide direct client services to an eligible client who is a minor or an elderly person or who has a disability.
- Annually monitor its subcontractors and specify the sanctions that shall be imposed for noncompliance with the terms of a subcontract.
- Subcontract only with providers that exclusively promote and support childbirth.
- Ensure that informational materials provided to an eligible client by a provider are current and accurate and cite the reference source of any medical statement included in such materials.

This section of statute specifies that services provided pursuant to the section must be provided in a non-coercive manner and may not include religious content.

# The Comprehensive Family Planning Act

Section 381.0051, F.S., establishes the Comprehensive Family Planning Act (Act). The Act requires the DOH to implement a comprehensive family planning program which must include, but is not limited to:

- Comprehensive family planning education and counseling programs.
- Prescription for and provision of all medically recognized methods of contraception.
- Medical evaluation, including cytological examination and other appropriate laboratory studies.

• Treatment of physical complications other than pregnancy resulting from the use of contraceptive methods.

The program must provide services at locations and times readily available to the population served and must emphasize service to postpartum mothers. The services are to be available to anyone who desires them on a fee schedule based on the cost of service and the individual's ability to pay.<sup>17</sup> Family planning and related health services are available in all 67 counties through local county health departments or contracted agencies.<sup>18</sup>

Minors are able to receive maternal health, contraceptive information, and services of a nonsurgical nature<sup>19</sup> if the services are provided by a physician or by the DOH directly through the program and if the minor:

- Is married;
- Is a parent;
- Is pregnant;
- Has the consent of a parent or legal guardian; or
- May, in the opinion of the physician, suffer probable health hazards if such services are not provided.

# **Medical Abortion**

Medical abortion is a two-step process that does not require surgical intervention. Medical abortions consist of a health care practitioner, usually a physician, providing a patient with mifepristone and misoprostol. The FDA has approved the use of these drugs during the first 70 days of a pregnancy under the following dosing regimen:<sup>20</sup>

- 200 mg of mifepristone taken by mouth. This blocks progesterone, which is a hormone that is necessary for a pregnancy to continue. Without progesterone, the embryo or fetus detaches from the uterine wall.
- 24 to 48 hours after taking mifepristone: 800 mcg of misoprostol taken buccally (in the cheek pouch), at a location appropriate for the patient. This softens and dilates the cervix and causes uterine contractions that expel the detached embryo or fetus.
- Seven to fourteen days after taking mifepristone: follow-up visit with the health care provider to confirm that the abortion is complete.

Originally, the FDA required practitioners to dispense mifepristone only in clinics, medical offices, and hospitals.<sup>21</sup> This necessitates an in-person visit to obtain the drugs. This requirement

<sup>&</sup>lt;sup>17</sup> One such fee schedule, from Martin County Health Department, for 2020/2021 provides for costs between \$28.32 and \$166.59 for most family planning items including annual exams and IUD insertion and removal. This fee schedule is available at <a href="https://martin.floridahealth.gov/about-us/documents/familyplanningfees2021.pdf">https://martin.floridahealth.gov/about-us/documents/familyplanningfees2021.pdf</a>, (last visited March 16, 2023).

<sup>&</sup>lt;sup>18</sup> Family Planning, DOH website, available at <u>https://www.floridahealth.gov/programs-and-services/womens-health/family-planning/index.html</u>, (last visited March 16, 2023).

<sup>&</sup>lt;sup>19</sup> The section specifies that the application of a nonpermanent internal contraceptive device is deemed to be nonsurgical.

<sup>&</sup>lt;sup>20</sup> Questions and Answers on Mifepristone for Medical Termination of Pregnancy Through Ten Weeks Gestation, U.S. Food & Drug Administration, available at <u>https://www.fda.gov/drugs/postmarket-drug-safety-information-patients-and-providers/questions-and-answers-mifepristone-medical-termination-pregnancy-through-ten-weeks-gestation</u> (last visited March 16, 2023).

discourages the use of telemedicine, although there is no express federal prohibition against using telemedicine for a medical abortion.

In April 2021, the FDA waived this in-person dispensing requirement for the duration of the COVID-19 federal public health emergency.<sup>22</sup> This allowed patients to receive abortion-inducing drugs through the mail or other home delivery services. This increased the probability of prescribers using telemedicine to perform medical abortion in states where not prohibited by state law. On December 16, 2021, the FDA permanently removed the in-person dispensing requirement.<sup>23</sup>

# Telehealth

Telehealth is a mechanism for delivery of health care services. Health care professionals use telehealth as a platform to provide traditional health care services in a non-traditional manner. These services include, among others, preventative medicine and the treatment of chronic conditions.<sup>24</sup> Section 456.74, F.S., enacted in 2019, regulates the use of telehealth by Florida and out-of-state health care providers.

Current law broadly defines telehealth as the use of synchronous or asynchronous telecommunications technology by a telehealth provider to provide health care services, including, but not limited to: <sup>25</sup>

- Assessment, diagnosis, consultation, treatment, and monitoring of a patient;
- Transfer of medical data;
- Patient and professional health-related education;
- Public health services; and
- Health administration.

A patient receiving telehealth services may be in any location at the time services are rendered and a telehealth provider may be in any location when providing telehealth services to a patient.

Health care services may be provided via telehealth by a Florida-licensed health care practitioner, a practitioner licensed under a multistate health care licensure compact of which Florida is a member,<sup>26</sup> or an out-of-state-health care provider who registers with the Department of Health.<sup>27</sup>

Current law requires telehealth providers to meet the same standard of care required for inperson health care services to patients in this state. This ensures that a patient receives the same standard of care irrespective of the modality used by the health care professional to deliver the services.<sup>28</sup>

- <sup>27</sup> S. 456.47(4), F.S.
- <sup>28</sup> S. 456.47(2), F.S.

<sup>&</sup>lt;sup>22</sup> Id.

<sup>23</sup> Id.

<sup>&</sup>lt;sup>24</sup> U.S. Department of Health and Human Services, *Report to Congress: E-Health and Telemedicine* (August 12, 2016), available at <u>https://aspe.hhs.gov/system/files/pdf/206751/TelemedicineE-HealthReport.pdf</u> (last visited March 16, 2023).

<sup>&</sup>lt;sup>25</sup> S. 456.47(1)(a), F.S.

<sup>&</sup>lt;sup>26</sup> Florida is a member of the Nurse Licensure Compact. See s. 464.0095, F.S.

## III. Effect of Proposed Changes:

#### **Abortion Restrictions**

SB 300 amends several sections of the Florida Statutes, and creates one new section of law, relating to abortion.

The bill amends s. 390.0111, F.S., to prohibit a physician from knowingly performing or inducing an abortion after six weeks of gestation.<sup>29</sup> The bill maintains current-law exceptions to abortion time frames and applies them to the six-week prohibition, including exceptions for the life and health of the mother, for emergency situations, and for a fetus with a fatal fetal abnormality.

The bill adds one new exception for cases in which the pregnancy is the result of rape or incest and the gestational age of the fetus is not more than 15 weeks. In order to qualify for the exception for rape or incest, at the time a pregnant woman schedules or arrives for her appointment to obtain the abortion, she must provide a copy of a restraining order, police report, medical record, or other court order or documentation providing evidence that she is obtaining the abortion because she is the victim of rape or incest. If the woman is a minor, the bill requires that the physician report the incident of rape or incest to the central abuse hotline as required by s. 39.201, F.S.

The bill specifies that only an allopathic or osteopathic physician may perform or induce an abortion and that a physician may not use telehealth to perform an abortion, including, but not limited to, medical abortions. The bill also amends s. 456.47, F.S., to include the prohibition on the use of telehealth in the established practice standards for telehealth.

The bill prohibits medications intended for use in a medical abortion from being dispensed by anyone other than a physician and from being dispensed through the United States Postal Service or by any other courier or shipping service.

Additionally, the bill creates s. 286.31, F.S., to prohibit any person, educational institution, or governmental entity from using state funds<sup>30</sup> for a person to travel to another state to receive services that are intended to support an abortion. The bill defines:

- "Educational institution" to mean any public institutions under the control of a district school board, a charter school, a state university, a developmental research school, a Florida College System institution, the Florida School for the Deaf and the Blind, the Florida Virtual School, private school readiness programs, voluntary prekindergarten programs, private K-12 schools, and private colleges and universities.
- "Governmental entity" to mean the state or any political subdivision thereof, including the executive, legislative, and judicial branches of government; the independent establishments of the state, counties, municipalities, districts, authorities, boards, or commissions; and any agencies that are subject to ch. 286, F.S.

<sup>&</sup>lt;sup>29</sup> "Gestation" is defined in s. 390.

<sup>&</sup>lt;sup>30</sup> As defined in s. 215.31, F.S., "state funds" means revenue, including licenses, fees, imposts, or exactions collected or received under the authority of the laws of the state by each and every state official, office, employee, bureau, division, board, commission, institution, agency, or undertaking of the state or the judicial branch

The bill provides exceptions to this prohibition when the person, governmental entity, or educational institution is required by federal law to expend state funds for such a purpose and for cases of a medical necessity for legitimate emergency medical procedures for termination of the pregnancy to save the pregnant woman's life or to avert a serious risk of imminent substantial and irreversible physical impairment of a major bodily function of the pregnant woman, other than a psychological condition.

## **Expansion of the Florida Pregnancy Care Network**

SB 300 amends s. 381.986, F.S., to expand the Network.

The bill amends to the definition of "eligible client" to add eligibility for:

- Women who have given birth in the previous 12 months; and
- Parents, or legal guardians, for up to 12 months after the birth of a child or the adoption of a child younger than three years of age.

The bill also amends the definition of "pregnancy support services" to be "pregnancy and parenting support services" and makes the following services available:

- Nonmedical material assistance that improves the pregnancy or parenting situation of families, including, but not limited to, clothing, car seats, cribs, formula, and diapers; and
- Counseling or mentoring, education materials, and classes regarding pregnancy, parenting, adoption, life skills, and employment readiness.

The bill requires the DOH's contract with the Network to require the Network to spend at least 85 percent of contract funds on pregnancy and parenting support services and to exclude network awareness activities from the services that qualify to make up the required 85 percent.<sup>31</sup>

Additionally, by July 1, 2024, and annually thereafter, the bill requires the DOH to report to the Governor and the Legislature on the amount and types of services provided by the network; the expenditures for such services; and the number of, and demographic information for, women, parents, and families served by the network. The bill also requires DOH's contract with the Network to ensure the DOH is provided with all information necessary for the annual report detailed below.

# **Funding Provisions**

In addition to any funds appropriated in the General Appropriations Act, SB 300 appropriates \$5 million in recurring funds from the General Revenue Fund (GR) to the DOH for the purpose of implementing the Family Planning Program, specifically subsections (3), (4), and (6) and s. 381.0051, F.S.

<sup>&</sup>lt;sup>31</sup> Current law requires the Network to spend at least 90 percent of funds on pregnancy support services, but also includes network awareness activities in the services that count toward the 90 percent. Effectively this change will limit the amount spent on network awareness activates, which includes a promotional campaign and a website, to 5 percent of the contracted funds.

The bill also appropriates \$25 million in recurring GR funds to the DOH for the purpose of implementing the expanded Florida Pregnancy Care Network.

### **Clean-Up Provisions**

SB 300 repeals s. 390.01112, F.S., which restricts abortion at the point of viability. This section is obsolete and is not used. Additionally, the bill strikes rule language requiring AHCA rules for abortion clinics to not impose an unconstitutional burden on a woman's freedom to decide whether to terminate her pregnancy. If the bill becomes effective due to one of the effective date triggers (detailed below), this provision will no longer be applicable as there will no longer be constitutional restraints on the ability for the Legislature to restrict abortion.

### **Effective Date**

Other than the expansion of the Network and the appropriation provisions, which are effective upon becoming law, SB 300 provides that the bill is effective 30 days after one of the following occurs:

- A decision by the Florida Supreme Court holding that the right to privacy enshrined in s. 23, Article I of the State Constitution does not include a right to abortion;
- A decision by the Florida Supreme Court in *Planned Parenthood v. State*, SC2022-1050, that allows the prohibition on abortions after 15 weeks in s. 390.0111(1), F.S., to remain in effect, including a decision approving, in whole or in part, the First District Court of Appeal's decision under review or a decision discharging jurisdiction;
- An amendment to the State Constitution clarifying that s. 23, Article I of the State Constitution does not include a right to abortion; or
- A decision from the Florida Supreme Court after March 7, 2023, receding, in whole or in part, from *In re T.W.*, 551 So. 2d 1186 (Fla. 1989), *North Fla. Women's Health v. State*, 866 So. 2d 612 (Fla. 2003), or *Gainesville Woman Care, LLC v. State*, 210 So. 3d 1243 (Fla. 2017).

# IV. Constitutional Issues:

A. Municipality/County Mandates Restrictions:

None.

B. Public Records/Open Meetings Issues:

None.

C. Trust Funds Restrictions:

None.

D. State Tax or Fee Increases:

None.

#### E. Other Constitutional Issues:

Because the provisions of the bill that might be challenged as unconstitutional do not become law unless specified criteria are met which would render such provisions constitutional, there are likely no constitutional issues with SB 300.

### V. Fiscal Impact Statement:

A. Tax/Fee Issues:

None.

#### B. Private Sector Impact:

None.

C. Government Sector Impact:

None.

### VI. Technical Deficiencies:

None.

#### VII. Related Issues:

None.

#### VIII. Statutes Affected:

This bill substantially amends the following sections of the Florida Statutes: 381.96, 390.0111, 390.012, and 456.47.

This bill creates section 286.31 of the Florida Statutes.

This bill repeals section 390.01112 of the Florida Statutes.

### IX. Additional Information:

# A. Committee Substitute – Statement of Changes:

(Summarizing differences between the Committee Substitute and the prior version of the bill.)

None.

B. Amendments:

None.

This Senate Bill Analysis does not reflect the intent or official position of the bill's introducer or the Florida Senate.



Select Year: 2023 ✔ Go

# The 2023 Florida Statutes

<u>Title XXIX</u> PUBLIC HEALTH Chapter 390 TERMINATION OF PREGNANCIES View Entire Chapter

CHAPTER 390

#### **TERMINATION OF PREGNANCIES**

390.011 Definitions.

390.0111 Termination of pregnancies.

390.01112 Termination of pregnancies during viability.

390.01114 Parental Notice of and Consent for Abortion Act.

390.01116 Public records exemptions; minors seeking waiver of notice requirements.

390.01118 Public records exemptions; minors seeking waiver of consent requirements.

390.0112 Termination of pregnancies; reporting.

390.012 Powers of agency; rules; disposal of fetal remains.

390.014 Licenses; fees.

390.015 Application for license.

390.018 Administrative fine.

390.025 Abortion referral or counseling agencies; penalties.

**390.011 Definitions.**—As used in this chapter, the term:

(1) "Abortion" means the termination of human pregnancy with an intention other than to produce a live birth or to remove a dead fetus.

(2) "Abortion clinic" or "clinic" means any facility in which abortions are performed. The term does not include:

(a) A hospital; or

(b) A physician's office, provided that the office is not used primarily for the performance of abortions.

(3) "Agency" means the Agency for Health Care Administration.

(4) "Born alive" means the complete expulsion or extraction from the mother of a human infant, at any stage of development, who, after such expulsion or extraction, breathes or has a beating heart, or definite and voluntary movement of muscles, regardless of whether the umbilical cord has been cut and regardless of whether the expulsion or extraction occurs as a result of natural or induced labor, caesarean section, induced abortion, or other method.

(5) "Department" means the Department of Health.

(6) "Fatal fetal abnormality" means a terminal condition that, in reasonable medical judgment, regardless of the provision of life-saving medical treatment, is incompatible with life outside the womb and will result in death upon birth or imminently thereafter.

(7) "Gestation" means the development of a human embryo or fetus as calculated from the first day of the pregnant woman's last menstrual period.

(8) "Hospital" means a facility as defined in s. 395.002(12) and licensed under chapter 395 and part II of chapter 408.

(9) "Medical abortion" means the administration or use of an abortion-inducing drug to induce an abortion.

(10) "Partial-birth abortion" means a termination of pregnancy in which the physician performing the termination of pregnancy partially vaginally delivers a living fetus before killing the fetus and completing the delivery.

(11) "Physician" means a physician licensed under chapter 458 or chapter 459 or a physician practicing medicine or osteopathic medicine in the employment of the United States.

 $\frac{1}{(12)}$  "Reasonable medical judgment" means a medical judgment that would be made by a reasonably prudent physician, knowledgeable about the case and the treatment possibilities with respect to the medical conditions involved.

 $\frac{1}{(13)}$  "Standard medical measure" means the medical care that a physician would provide based on the particular facts of the pregnancy, the information available to the physician, and the technology reasonably available in a hospital, as defined in s. 395.002, with an obstetrical department, to preserve the life and health of the fetus, with or without temporary artificial life-sustaining support, if the fetus were born at the same stage of fetal development.

(14) "Trimester" means one of the following three distinct periods of time in the duration of a pregnancy:

(a) "First trimester," which is the period of time from fertilization through the end of the 11th week of gestation.

(b) "Second trimester," which is the period of time from the beginning of the 12th week of gestation through the end of the 23rd week of gestation.

(c) "Third trimester," which is the period of time from the beginning of the 24th week of gestation through birth.

 $\frac{1}{(15)}$  "Viable" or "viability" means the stage of fetal development when the life of a fetus is sustainable outside the womb through standard medical measures.

History.-s. 1, ch. 78-382; s. 1, ch. 86-286; ss. 4, 5, ch. 88-97; s. 4, ch. 91-429; s. 4, ch. 97-151; s. 37, ch. 97-264; s. 3, ch. 98-1; s. 14, ch. 2007-230; s. 1, ch. 2013-121; s. 1, ch. 2014-137; s. 1, ch. 2016-150; s. 6, ch. 2021-112; s. 37, ch. 2022-4; s. 3, ch. 2022-69.

<sup>1</sup>Note.—Section 5, ch. 2014-137, provides:

"Severability and reversion.-

"(1) If any provision of this act or its application to any person or circumstance is held invalid, the invalidity does not affect other provisions or applications of this act which can be given effect without the invalid provision or application, and to this end the provisions of this act are severable.

"(2) Notwithstanding subsection (1), if s. 390.01112, Florida Statutes, is held unconstitutional and severed by a court having jurisdiction, the amendments made by this act to s. 390.011, Florida Statutes, and subsections (4), (10), and (13) of s. 390.0111, Florida Statutes, will be repealed and will revert to the law as it existed on January 1, 2014."

#### 390.0111 Termination of pregnancies.—

1(1) TERMINATION AFTER GESTATIONAL AGE OF 15 WEEKS; WHEN ALLOWED.—A physician may not perform a termination of pregnancy if the physician determines the gestational age of the fetus is more than 15 weeks unless one of the following conditions is met:

(a) Two physicians certify in writing that, in reasonable medical judgment, the termination of the pregnancy is necessary to save the pregnant woman's life or avert a serious risk of substantial and irreversible physical impairment of a major bodily function of the pregnant woman other than a psychological condition.

(b) The physician certifies in writing that, in reasonable medical judgment, there is a medical necessity for legitimate emergency medical procedures for termination of the pregnancy to save the pregnant woman's life or avert a serious risk of imminent substantial and irreversible physical impairment of a major bodily function of the pregnant woman other than a psychological condition, and another physician is not available for consultation.

(c) The fetus has not achieved viability under s. 390.01112 and two physicians certify in writing that, in reasonable medical judgment, the fetus has a fatal fetal abnormality.

 $\frac{1}{2}$  PERFORMANCE BY PHYSICIAN REQUIRED.—No termination of pregnancy shall be performed at any time except by a physician as defined in s. 390.011.

(3) CONSENTS REQUIRED.—A termination of pregnancy may not be performed or induced except with the voluntary and informed written consent of the pregnant woman or, in the case of a mental incompetent, the

voluntary and informed written consent of her court-appointed guardian.

(a) Except in the case of a medical emergency, consent to a termination of pregnancy is voluntary and informed only if:

1. The physician who is to perform the procedure, or the referring physician, has, at a minimum, orally, while physically present in the same room, and at least 24 hours before the procedure, informed the woman of:

a. The nature and risks of undergoing or not undergoing the proposed procedure that a reasonable patient would consider material to making a knowing and willful decision of whether to terminate a pregnancy.

b. The probable gestational age of the fetus, verified by an ultrasound, at the time the termination of pregnancy is to be performed.

(I) The ultrasound must be performed by the physician who is to perform the abortion or by a person having documented evidence that he or she has completed a course in the operation of ultrasound equipment as prescribed by rule and who is working in conjunction with the physician.

(II) The person performing the ultrasound must offer the woman the opportunity to view the live ultrasound images and hear an explanation of them. If the woman accepts the opportunity to view the images and hear the explanation, a physician or a registered nurse, licensed practical nurse, advanced practice registered nurse, or physician assistant working in conjunction with the physician must contemporaneously review and explain the images to the woman before the woman gives informed consent to having an abortion procedure performed.

(III) The woman has a right to decline to view and hear the explanation of the live ultrasound images after she is informed of her right and offered an opportunity to view the images and hear the explanation. If the woman declines, the woman shall complete a form acknowledging that she was offered an opportunity to view and hear the explanation of the images but that she declined that opportunity. The form must also indicate that the woman's decision was not based on any undue influence from any person to discourage her from viewing the images or hearing the explanation and that she declined of her own free will.

(IV) Unless requested by the woman, the person performing the ultrasound may not offer the opportunity to view the images and hear the explanation and the explanation may not be given if, at the time the woman schedules or arrives for her appointment to obtain an abortion, a copy of a restraining order, police report, medical record, or other court order or documentation is presented which provides evidence that the woman is obtaining the abortion because the woman is a victim of rape, incest, domestic violence, or human trafficking or that the woman has been diagnosed as having a condition that, on the basis of a physician's good faith clinical judgment, would create a serious risk of substantial and irreversible impairment of a major bodily function if the woman delayed terminating her pregnancy.

c. The medical risks to the woman and fetus of carrying the pregnancy to term.

The physician may provide the information required in this subparagraph within 24 hours before the procedure if requested by the woman at the time she schedules or arrives for her appointment to obtain an abortion and if she presents to the physician a copy of a restraining order, police report, medical record, or other court order or documentation evidencing that she is obtaining the abortion because she is a victim of rape, incest, domestic violence, or human trafficking.

2. Printed materials prepared and provided by the department have been provided to the pregnant woman, if she chooses to view these materials, including:

a. A description of the fetus, including a description of the various stages of development.

b. A list of entities that offer alternatives to terminating the pregnancy.

c. Detailed information on the availability of medical assistance benefits for prenatal care, childbirth, and neonatal care.

3. The woman acknowledges in writing, before the termination of pregnancy, that the information required to be provided under this subsection has been provided.

Nothing in this paragraph is intended to prohibit a physician from providing any additional information which the physician deems material to the woman's informed decision to terminate her pregnancy.

(b) If a medical emergency exists and a physician cannot comply with the requirements for informed consent, a physician may terminate a pregnancy if he or she has obtained at least one corroborative medical opinion attesting to the medical necessity for emergency medical procedures and to the fact that to a reasonable degree of medical certainty the continuation of the pregnancy would threaten the life of the pregnant woman. If a second physician is not available for a corroborating opinion, the physician may proceed but shall document reasons for the medical necessity in the patient's medical records.

(c) Violation of this subsection by a physician constitutes grounds for disciplinary action under s. 458.331 or s.
 459.015. Substantial compliance or reasonable belief that complying with the requirements of informed consent would threaten the life or health of the patient is a defense to any action brought under this paragraph.

(4) STANDARD OF MEDICAL CARE TO BE USED IN THIRD TRIMESTER.—If a termination of pregnancy is performed in the third trimester, the physician performing the termination of pregnancy must exercise the same degree of professional skill, care, and diligence to preserve the life and health of the fetus which the physician would be required to exercise in order to preserve the life and health of a fetus intended to be born and not aborted. However, if preserving the life and health of the fetus conflicts with preserving the life and health of the pregnant woman, the physician must consider preserving the woman's life and health the overriding and superior concern.

(5) PARTIAL-BIRTH ABORTION PROHIBITED; EXCEPTION.—

(a) No physician shall knowingly perform a partial-birth abortion.

(b) A woman upon whom a partial-birth abortion is performed may not be prosecuted under this section for a conspiracy to violate the provisions of this section.

(c) This subsection shall not apply to a partial-birth abortion that is necessary to save the life of a mother whose life is endangered by a physical disorder, illness, or injury, provided that no other medical procedure would suffice for that purpose.

(6) EXPERIMENTATION ON FETUS PROHIBITED; EXCEPTION.—No person shall use any live fetus or live, premature infant for any type of scientific, research, laboratory, or other kind of experimentation either prior to or subsequent to any termination of pregnancy procedure except as necessary to protect or preserve the life and health of such fetus or premature infant.

(7) FETAL REMAINS.—Fetal remains shall be disposed of in a sanitary manner pursuant to s. 381.0098 and rules adopted thereunder. Failure to dispose of fetal remains in accordance with this subsection is a misdemeanor of the first degree, punishable as provided in s. 775.082 or s. 775.083.

(8) REFUSAL TO PARTICIPATE IN TERMINATION PROCEDURE.—Nothing in this section shall require any hospital or any person to participate in the termination of a pregnancy, nor shall any hospital or any person be liable for such refusal. No person who is a member of, or associated with, the staff of a hospital, nor any employee of a hospital or physician in which or by whom the termination of a pregnancy has been authorized or performed, who shall state an objection to such procedure on moral or religious grounds shall be required to participate in the procedure which will result in the termination of pregnancy. The refusal of any such person or employee to participate shall not form the basis for any disciplinary or other recriminatory action against such person.

(9) EXCEPTION.—The provisions of this section shall not apply to the performance of a procedure which terminates a pregnancy in order to deliver a live child.

 $\frac{3}{10}$  PENALTIES FOR VIOLATION. - Except as provided in subsections (3), (7), and (12):

(a) Any person who willfully performs, or actively participates in, a termination of pregnancy in violation of the requirements of this section or s. 390.01112 commits a felony of the third degree, punishable as provided in s. 775.082, s. 775.083, or s. 775.084.

(b) Any person who performs, or actively participates in, a termination of pregnancy in violation of this section or s. 390.01112 which results in the death of the woman commits a felony of the second degree, punishable as provided in s. 775.082, s. 775.083, or s. 775.084.

(11) CIVIL ACTION PURSUANT TO PARTIAL-BIRTH ABORTION; RELIEF.-

(a) The father, if married to the mother at the time she receives a partial-birth abortion, and, if the mother has not attained the age of 18 years at the time she receives a partial-birth abortion, the maternal grandparents of

the fetus may, in a civil action, obtain appropriate relief, unless the pregnancy resulted from the plaintiff's criminal conduct or the plaintiff consented to the abortion.

(b) In a civil action under this section, appropriate relief includes:

1. Monetary damages for all injuries, psychological and physical, occasioned by the violation of subsection (5).

2. Damages equal to three times the cost of the partial-birth abortion.

(12) INFANTS BORN ALIVE. –

(a) An infant born alive during or immediately after an attempted abortion is entitled to the same rights, powers, and privileges as are granted by the laws of this state to any other child born alive in the course of natural birth.

(b) If an infant is born alive during or immediately after an attempted abortion, any health care practitioner present at the time shall humanely exercise the same degree of professional skill, care, and diligence to preserve the life and health of the infant as a reasonably diligent and conscientious health care practitioner would render to an infant born alive at the same gestational age in the course of natural birth.

(c) An infant born alive during or immediately after an attempted abortion must be immediately transported and admitted to a hospital pursuant to s. 390.012(3)(c) or rules adopted thereunder.

(d) A health care practitioner or any employee of a hospital, a physician's office, or an abortion clinic who has knowledge of a violation of this subsection must report the violation to the department.

(e) A person who violates this subsection commits a felony of the third degree, punishable as provided in s. 775.082, s. 775.083, or s. 775.084. This subsection shall not be construed as a specific provision of law relating to a particular subject matter that would preclude prosecution of a more general offense, regardless of the penalty.

(f) This subsection does not affirm, deny, expand, or contract any legal status or legal right applicable to any member of the species *Homo sapiens* at any point prior to being born alive as defined in s. 390.011.

 $\frac{3}{13}$  FAILURE TO COMPLY.—Failure to comply with the requirements of this section or s. 390.01112 constitutes grounds for disciplinary action under each respective practice act and under s. 456.072.

(14) RULES.—The applicable boards, or the department if there is no board, shall adopt rules necessary to implement the provisions of this section.

(15) USE OF PUBLIC FUNDS RESTRICTED.—A state agency, a local governmental entity, or a managed care plan providing services under part IV of chapter 409 may not expend funds for the benefit of, pay funds to, or initiate or renew a contract with an organization that owns, operates, or is affiliated with one or more clinics that are licensed under this chapter and perform abortions unless one or more of the following applies:

(a) All abortions performed by such clinics are:

1. On fetuses that are conceived through rape or incest; or

2. Are medically necessary to preserve the life of the pregnant woman or to avert a serious risk of substantial and irreversible physical impairment of a major bodily function of the pregnant woman, other than a psychological condition.

(b) The funds must be expended to fulfill the terms of a contract entered into before July 1, 2016.

(c) The funds must be expended as reimbursement for Medicaid services provided on a fee-for-service basis. History.-s. 1, ch. 79-302; s. 1, ch. 80-208; s. 6, ch. 88-97; s. 6, ch. 91-223; s. 64, ch. 91-224; s. 694, ch. 95-148; s. 2, ch. 97-151; s. 1, ch. 98-1; s. 201, ch. 99-13; s. 1, ch. 2011-224; s. 2, ch. 2013-121; s. 2, ch. 2014-137; s. 1, ch. 2015-118; s. 2, ch. 2016-150; s. 20, ch. 2018-106; s. 1, ch. 2020-147; s. 4, ch. 2022-69; s. 4, ch. 2023-21.

<sup>1</sup>Note.—Section 9, ch. 2023-21, provides that "[e]xcept as otherwise expressly provided in this act and except for this section, which shall take effect upon this act becoming a law, this act shall take effect 30 days after any of the following occurs: a decision by the Florida Supreme Court holding that the right to privacy enshrined in s. 23, Article I of the State Constitution does not include a right to abortion; a decision by the Florida Supreme Court in *Planned Parenthood* v. *State*, SC2022-1050, that allows the prohibition on abortions after 15 weeks in s. 390.0111(1), Florida Statutes, to remain in effect, including a decision approving, in whole or in part, the First District Court of Appeal's decision under review or a decision discharging jurisdiction; an amendment to the State Constitution clarifying that s. 23, Article I of the State Constitution does not include a right to abortion; or a decision from the Florida Supreme Court after March 7, 2023, receding, in whole or in part, from *In re T.W.*, 551 So. 2d 1186 (Fla. 1989), *North Fla. Women's Health* v. *State*, 866 So. 2d 612 (Fla. 2003), or *Gainesville Woman Care*, *LLC* v. *State*, 210 So. 3d 1243 (Fla. 2017)." Effective 30 days after any of these contingencies occur, subsections (1) and (2), as amended by s. 4, ch. 2023-21, will read:

#### Statutes & Constitution : View Statutes : Online Sunshine

(1) TERMINATION AFTER GESTATIONAL AGE OF 6 WEEKS; WHEN ALLOWED.—A physician may not knowingly perform or induce a termination of pregnancy if the physician determines the gestational age of the fetus is more than 6 weeks unless one of the following conditions is met:

(a) Two physicians certify in writing that, in reasonable medical judgment, the termination of the pregnancy is necessary to save the pregnant woman's life or avert a serious risk of substantial and irreversible physical impairment of a major bodily function of the pregnant woman other than a psychological condition.

(b) The physician certifies in writing that, in reasonable medical judgment, there is a medical necessity for legitimate emergency medical procedures for termination of the pregnancy to save the pregnant woman's life or avert a serious risk of imminent substantial and irreversible physical impairment of a major bodily function of the pregnant woman other than a psychological condition, and another physician is not available for consultation.

(c) The pregnancy has not progressed to the third trimester and two physicians certify in writing that, in reasonable medical judgment, the fetus has a fatal fetal abnormality.

(d) The pregnancy is the result of rape, incest, or human trafficking and the gestational age of the fetus is not more than 15 weeks as determined by the physician. At the time the woman schedules or arrives for her appointment to obtain the abortion, she must provide a copy of a restraining order, police report, medical record, or other court order or documentation providing evidence that she is obtaining the termination of pregnancy because she is a victim of rape, incest, or human trafficking. If the woman is 18 years of age or older, the physician must report any known or suspected human trafficking to a local law enforcement agency. If the woman is a minor, the physician must report the incident of rape, incest, or human trafficking to the central abuse hotline as required by s. 39.201.

(2) IN-PERSON PERFORMANCE BY PHYSICIAN REQUIRED.—Only a physician may perform or induce a termination of pregnancy. A physician may not use telehealth as defined in s. 456.47 to perform an abortion, including, but not limited to, medical abortions. Any medications intended for use in a medical abortion must be dispensed in person by a physician and may not be dispensed through the United States Postal Service or by any other courier or shipping service.

<sup>2</sup>Note.-Section 5, ch. 2014-137, provides:

"Severability and reversion.-

"(1) If any provision of this act or its application to any person or circumstance is held invalid, the invalidity does not affect other provisions or applications of this act which can be given effect without the invalid provision or application, and to this end the provisions of this act are severable.

"(2) Notwithstanding subsection (1), if s. 390.01112, Florida Statutes, is held unconstitutional and severed by a court having jurisdiction, the amendments made by this act to s. 390.011, Florida Statutes, and subsections (4), (10), and (13) of s. 390.0111, Florida Statutes, will be repealed and will revert to the law as it existed on January 1, 2014."

<sup>3</sup>Note.-

A. Section 5, ch. 2014-137, provides:

"Severability and reversion.-

"(1) If any provision of this act or its application to any person or circumstance is held invalid, the invalidity does not affect other provisions or applications of this act which can be given effect without the invalid provision or application, and to this end the provisions of this act are severable.

"(2) Notwithstanding subsection (1), if s. 390.01112, Florida Statutes, is held unconstitutional and severed by a court having jurisdiction, the amendments made by this act to s. 390.011, Florida Statutes, and subsections (4), (10), and (13) of s. 390.0111, Florida Statutes, will be repealed and will revert to the law as it existed on January 1, 2014."

B. Section 9, ch. 2023-21, provides that "[e]xcept as otherwise expressly provided in this act and except for this section, which shall take effect upon this act becoming a law, this act shall take effect 30 days after any of the following occurs: a decision by the Florida Supreme Court holding that the right to privacy enshrined in s. 23, Article I of the State Constitution does not include a right to abortion; a decision by the Florida Supreme Court in *Planned Parenthood v. State*, SC2022-1050, that allows the prohibition on abortions after 15 weeks in s. 390.0111(1), Florida Statutes, to remain in effect, including a decision approving, in whole or in part, the First District Court of Appeal's decision under review or a decision discharging jurisdiction; an amendment to the State Constitution clarifying that s. 23, Article I of the State Constitution does not include a right to abortion; or a decision from the Florida Supreme Court after March 7, 2023, receding, in whole or in part, from *In re T.W.*, 551 So. 2d 1186 (Fla. 1989), *North Fla. Women's Health v. State*, 866 So. 2d 612 (Fla. 2003), or *Gainesville Woman Care*, *LLC v. State*, 210 So. 3d 1243 (Fla. 2017)." Effective 30 days after any of these contingencies occur, subsections (10) and (13), as amended by s. 4, ch. 2023-21, will read:

(10) PENALTIES FOR VIOLATION.-Except as provided in subsections (3), (7), and (12):

(a) Any person who willfully performs, or actively participates in, a termination of pregnancy in violation of the requirements of this section commits a felony of the third degree, punishable as provided in s. 775.082, s. 775.083, or s. 775.084.

(b) Any person who performs, or actively participates in, a termination of pregnancy in violation of this section which results in the death of the woman commits a felony of the second degree, punishable as provided in s. 775.082, s. 775.083, or s. 775.084.

(13) FAILURE TO COMPLY.-Failure to comply with the requirements of this section constitutes grounds for disciplinary action under each respective practice act and under s. 456.072.

Note.-Former s. 390.001.

## <sup>1</sup>390.01112 Termination of pregnancies during viability.-

(1) No termination of pregnancy shall be performed on any human being if the physician determines that, in reasonable medical judgment, the fetus has achieved viability, unless:

(a) Two physicians certify in writing that, in reasonable medical judgment, the termination of the pregnancy is necessary to save the pregnant woman's life or avert a serious risk of substantial and irreversible physical impairment of a major bodily function of the pregnant woman other than a psychological condition; or

(b) The physician certifies in writing that, in reasonable medical judgment, there is a medical necessity for legitimate emergency medical procedures for termination of the pregnancy to save the pregnant woman's life or avert a serious risk of imminent substantial and irreversible physical impairment of a major bodily function of the pregnant woman other than a psychological condition, and another physician is not available for consultation.

(2) Before performing a termination of pregnancy, a physician must determine if the fetus is viable by, at a minimum, performing a medical examination of the pregnant woman and, to the maximum extent possible through reasonably available tests and the ultrasound required under s. 390.0111(3), an examination of the fetus. The physician must document in the pregnant woman's medical file the physician's determination and the method, equipment, fetal measurements, and any other information used to determine the viability of the fetus.

(3) If a termination of pregnancy is performed during viability, the physician performing the termination of pregnancy must exercise the same degree of professional skill, care, and diligence to preserve the life and health of the fetus that the physician would be required to exercise in order to preserve the life and health of a fetus intended to be born and not aborted. However, if preserving the life and health of the fetus conflicts with preserving the life and health of the woman, the physician must consider preserving the woman's life and health the overriding and superior concern.

History.-s. 3, ch. 2014-137; s. 5, ch. 2023-21.

<sup>1</sup>Note.-

A. Section 5, ch. 2014-137, provides:

"Severability and reversion.-

"(1) If any provision of this act or its application to any person or circumstance is held invalid, the invalidity does not affect other provisions or applications of this act which can be given effect without the invalid provision or application, and to this end the provisions of this act are severable.

"(2) Notwithstanding subsection (1), if s. 390.01112, Florida Statutes, is held unconstitutional and severed by a court having jurisdiction, the amendments made by this act to s. 390.011, Florida Statutes, and subsections (4), (10), and (13) of s. 390.0111, Florida Statutes, will be repealed and will revert to the law as it existed on January 1, 2014."

B. Section 9, ch. 2023-21, provides that "[e]xcept as otherwise expressly provided in this act and except for this section, which shall take effect upon this act becoming a law, this act shall take effect 30 days after any of the following occurs: a decision by the Florida Supreme Court holding that the right to privacy enshrined in s. 23, Article I of the State Constitution does not include a right to abortion; a decision by the Florida Supreme Court in *Planned Parenthood v. State*, SC2022-1050, that allows the prohibition on abortions after 15 weeks in s. 390.0111(1), Florida Statutes, to remain in effect, including a decision approving, in whole or in part, the First District Court of Appeal's decision under review or a decision discharging jurisdiction; an amendment to the State Constitution clarifying that s. 23, Article I of the State Constitution does not include a right to abortion; or a decision from the Florida Supreme Court after March 7, 2023, receding, in whole or in part, from *In re T.W.*, 551 So. 2d 1186 (Fla. 1989), *North Fla. Women's Health v. State*, 866 So. 2d 612 (Fla. 2003), or *Gainesville Woman Care*, *LLC v. State*, 210 So. 3d 1243 (Fla. 2017)." Effective 30 days after any of these contingencies occur, s. 390.01112 is repealed by s. 5, ch. 2023-21.

#### 390.01114 Parental Notice of and Consent for Abortion Act.-

(1) SHORT TITLE.-This section may be cited as the "Parental Notice of and Consent for Abortion Act."

(2) DEFINITIONS.—As used in this section, the term:

(a) "Actual notice" means notice that is given directly, in person or by telephone, to a parent or legal guardian of a minor, by a physician, at least 48 hours before the inducement or performance of a termination of pregnancy, and documented in the minor's files.

(b) "Child abuse" means abandonment, abuse, harm, mental injury, neglect, physical injury, or sexual abuse of a child as those terms are defined in ss. 39.01, 827.04, and 984.03.

(c) "Constructive notice" means notice that is given in writing, signed by the physician, and mailed at least 72 hours before the inducement or performance of the termination of pregnancy, to the last known address of the

parent or legal guardian of the minor, by first-class mail and by certified mail, return receipt requested, and delivery restricted to the parent or legal guardian. After the 72 hours have passed, delivery is deemed to have occurred.

(d) "Medical emergency" means a condition that, on the basis of a physician's good faith clinical judgment, so complicates the medical condition of a pregnant woman as to necessitate the immediate termination of her pregnancy to avert her death, or for which a delay in the termination of her pregnancy will create serious risk of substantial and irreversible impairment of a major bodily function.

(e) "Sexual abuse" has the meaning ascribed in s. 39.01.

(f) "Minor" means a person under the age of 18 years.

(3) TERMINATION OF THE PREGNANCY OF A MINOR.—A physician may not perform or induce the termination of a pregnancy of a minor unless the physician has complied with the notice and consent requirements of this section.

(4) NOTIFICATION REQUIRED.—

(a) Actual notice shall be provided by the physician performing or inducing the termination of pregnancy before the performance or inducement of the termination of the pregnancy of a minor. The notice may be given by a referring physician. The physician who performs or induces the termination of pregnancy must receive the written statement of the referring physician certifying that the referring physician has given notice. If actual notice is not possible after a reasonable effort has been made, the physician performing or inducing the termination of pregnancy or the referring physician must give constructive notice. Notice given under this subsection by the physician performing or inducing the termination of pregnancy must include the name and address of the facility providing the termination of pregnancy and the name of the physician providing notice. Notice given under this subsection by a referring physician must include the name and address of the facility where he or she is referring the minor and the name of the physician providing notice. If actual notice is provided by telephone, the physician must actually speak with the parent or guardian, and must record in the minor's medical file the name of the parent or guardian provided notice, the phone number dialed, and the date and time of the call. If constructive notice is given, the physician must document that notice by placing copies of any document related to the constructive notice, including, but not limited to, a copy of the letter and the return receipt, in the minor's medical file. Actual notice given by telephone shall be confirmed in writing, signed by the physician, and mailed to the last known address of the parent or legal guardian of the minor, by first-class mail and by certified mail, return receipt requested, with delivery restricted to the parent or legal guardian.

(b) Notice is not required if:

1. In the physician's good faith clinical judgment, a medical emergency exists and there is insufficient time for the attending physician to comply with the notification requirements. If a medical emergency exists, the physician shall make reasonable attempts, whenever possible, without endangering the minor, to contact the parent or legal guardian, and may proceed, but must document reasons for the medical necessity in the patient's medical records. The physician shall provide notice directly, in person or by telephone, to the parent or legal guardian, including details of the medical emergency and any additional risks to the minor. If the parent or legal guardian has not been notified within 24 hours after the termination of the pregnancy, the physician shall provide notice in writing, including details of the medical emergency and any additional risks to the minor, signed by the physician, to the last known address of the parent or legal guardian of the minor, by first-class mail and by certified mail, return receipt requested, with delivery restricted to the parent or legal guardian;

2. Notice is waived in writing by the person who is entitled to notice and such waiver is notarized, dated not more than 30 days before the termination of pregnancy, and contains a specific waiver of the right of the parent or legal guardian to notice of the minor's termination of pregnancy;

3. Notice is waived by the minor who is or has been married or has had the disability of nonage removed under s. 743.015 or a similar statute of another state;

4. Notice is waived by the patient because the patient has a minor child dependent on her; or

5. Notice is waived under subsection (6).

(c) Violation of this subsection by a physician constitutes grounds for disciplinary action under s. 458.331 or s. 459.015.

(5) PARENTAL CONSENT REQUIRED.—

(a) A physician must obtain written consent from a parent or legal guardian before performing or inducing the termination of a pregnancy of a minor.

1. The consenting parent or legal guardian shall provide to the physician a copy of a government-issued proof of identification. The parent or legal guardian shall certify in a signed, dated, and notarized document, initialed on each page, that he or she consents to the termination of the pregnancy of the minor. The document must include the following statement, which must precede the signature of the parent or guardian: "I, <u>(insert name of parent or legal guardian)</u>, am the <u>(select "parent" or "legal guardian," as appropriate)</u> of <u>(insert name of minor)</u> and give consent for <u>(insert name of physician)</u> to perform or induce a termination of pregnancy on her. Under penalties of perjury, I declare that I have read the foregoing statement and that the facts stated in it are true." A copy of the parent's or legal guardian's government-issued proof of identification must be attached to the notarized document.

2. The physician shall keep a copy of the proof of identification of the parent or legal guardian and the certified statement in the medical file of the minor for 5 years after the minor reaches the age of 18 years, but in no event less than 7 years.

3. A physician receiving consent from a parent or guardian under this section shall execute for inclusion in the medical record of the minor an affidavit stating: "I, <u>(insert name of physician)</u>, certify that, according to my best information and belief, a reasonable person under similar circumstances would rely on the information presented by both the minor and her parent or legal guardian as sufficient evidence of identity."

(b) The consent of a parent or guardian is not required if:

1. Notification is not required as provided in subparagraph (4)(b)1., subparagraph (4)(b)3., subparagraph (4)(b)4., or subparagraph (4)(b)5.;

2. Notification is not required due to the existence of a waiver as provided in subparagraph (4)(b)2., if that waiver is signed by the minor's parent or legal guardian, is notarized, is dated within 30 days before the termination of the pregnancy, contains a specific waiver of the right of the parent or legal guardian to consent to the minor's termination of pregnancy, and a copy of the parent's or legal guardian's government-issued proof of identification is attached to the waiver;

3. Consent is waived under subsection (6); or

4. In the physician's good faith clinical judgment, a medical emergency exists and there is insufficient time for the attending physician to comply with the consent requirement. If a medical emergency exists, the physician must make reasonable attempts, whenever possible, and without endangering the minor, to contact the parent or legal guardian of the minor, and may proceed, but must document reasons for the medical necessity in the minor patient's medical records. The physician shall inform the parent or legal guardian, in person or by telephone, within 24 hours after the termination of the pregnancy of the minor, including details of the medical emergency that necessitated the termination of the pregnancy without the parent's or legal guardian's consent. The physician shall also provide this information in writing to the parent or legal guardian at his or her last known address, by first-class mail or by certified mail, return receipt requested, with delivery restricted to the parent or legal guardian.

(c)1. A physician who intentionally or recklessly performs or induces, or attempts to perform or induce, a termination of a pregnancy of a minor without obtaining the required consent pursuant to this subsection commits a felony of the third degree, punishable as provided in s. 775.082, s. 775.083, or s. 775.084. A penalty may not be assessed against the minor upon whom a termination of pregnancy is performed or induced or upon whom a termination of pregnancy is attempted to be performed or induced.

2. It is a defense to prosecution that a minor misrepresented her age or identity to a physician by displaying a driver license or identification card issued by the state or another state which indicated that the minor was 18 years of age or older and that the appearance of the minor was such that a reasonably prudent person would believe that the minor was not under 18 years of age. To use the defense, a physician must provide a copy of the driver license or identification card used by the minor. The defense does not apply if the physician is shown to have had independent knowledge of the minor's actual age or identity or to have failed to use due diligence in determining the minor's age or identity.

(6) PROCEDURE FOR JUDICIAL WAIVER.-

(a) A minor may petition any circuit court in which the minor resides for a waiver of the requirements of this section and may participate in proceedings on her own behalf. The petition may be filed under a pseudonym or through the use of initials, as provided by court rule. The petition must include a statement that the petitioner is pregnant and that the requirements of this section have not been waived. The court shall advise the minor that she has a right to court-appointed counsel at no cost to the minor. The court shall, upon request, provide counsel for the minor at least 24 hours before the court proceeding.

(b)1. Court proceedings under this section must be given precedence over other pending matters to the extent necessary to ensure that the court reaches a decision promptly. The court shall rule, and issue written findings of fact and conclusions of law, within 3 business days after the petition is filed, except that the 3-business-day limitation may be extended at the request of the minor. If the court fails to rule within the 3-business-day period and an extension has not been requested, the minor may immediately petition for a hearing upon the expiration of the 3-business-day period to the chief judge of the circuit, who must ensure a hearing is held within 48 hours after receipt of the minor's petition and an order is entered within 24 hours after the hearing.

2. If the circuit court does not grant judicial waiver of the requirements of this section, the minor has the right to appeal. An appellate court must rule within 7 days after receipt of appeal, but a ruling may be remanded with further instruction for a ruling within 3 business days after the remand. The reason for overturning a ruling on appeal must be based on abuse of discretion by the court and may not be based on the weight of the evidence presented to the circuit court since the proceeding is a nonadversarial proceeding.

(c) If the court finds, by clear and convincing evidence, that the minor is sufficiently mature to decide whether to terminate her pregnancy, the court shall issue an order authorizing the minor to consent to the performance or inducement of a termination of the pregnancy. If the court does not make the finding specified in this paragraph or paragraph (d), it must dismiss the petition. Factors the court shall consider include:

- 1. The minor's:
- a. Age.
- b. Overall intelligence.
- c. Emotional development and stability.
- d. Credibility and demeanor as a witness.
- e. Ability to accept responsibility.

f. Ability to assess both the immediate and long-range consequences of the minor's choices.

g. Ability to understand and explain the medical risks of terminating her pregnancy and to apply that understanding to her decision.

2. Whether there may be any undue influence by another on the minor's decision to have an abortion.

(d) If the court finds, by a preponderance of the evidence, that the petitioner is the victim of child abuse or sexual abuse inflicted by one or both of her parents or her guardian, or by clear and convincing evidence that the requirements of this section are not in the best interest of the petitioner, the court shall issue an order authorizing the minor to consent to the performance or inducement of a termination of the pregnancy. The best-interest standard does not include financial best interest or financial considerations or the potential financial impact on the minor or the minor's family if the minor does not terminate the pregnancy. If the court finds evidence of child abuse or sexual abuse of the minor petitioner by any person, the court shall report the evidence of child abuse or sexual abuse of the petitioner, as provided in s. 39.201. If the court does not make the finding specified in this paragraph or paragraph (c), it must dismiss the petition.

- (e) A court that conducts proceedings under this section shall:
- 1. Provide for a written transcript of all testimony and proceedings;

2. Issue a final written order containing factual findings and legal conclusions supporting its decision, including factual findings and legal conclusions relating to the maturity of the minor as provided under paragraph (c); and

3. Order that a confidential record be maintained, as required under s. 390.01116.

(f) All hearings under this section, including appeals, shall remain confidential and closed to the public, as provided by court rule. Subject to a judge's availability as required under s. 26.20, hearings held under this section www.leg.state.fl.us/statutes/index.cfm?App\_mode=Display\_Statute&URL=0300-0399/0390.0390.html must be held in chambers or in a similarly private and informal setting within the courthouse.

(g) An expedited appeal shall be made available, as the Supreme Court provides by rule, to any minor to whom the circuit court denies a waiver of the requirements of this section. An order authorizing a termination of pregnancy under this subsection is not subject to appeal.

(h) Filing fees or court costs may not be required of any pregnant minor who petitions a court for a waiver of the requirements of this section at either the trial or the appellate level.

(i) A county is not obligated to pay the salaries, costs, or expenses of any counsel appointed by the court under this subsection.

(7) PROCEEDINGS.—The Supreme Court is requested to adopt rules and forms for petitions to ensure that proceedings under subsection (6) are handled expeditiously and in a manner consistent with this act. The Supreme Court is also requested to adopt rules to ensure that the hearings protect the minor's confidentiality and the confidentiality of the proceedings.

(8) REPORT.—The Supreme Court, through the Office of the State Courts Administrator, shall report by February 1 of each year to the Governor, the President of the Senate, and the Speaker of the House of Representatives on the number of petitions filed under subsection (6) for the preceding year, and the timing and manner of disposal of such petitions by each circuit court. For each petition resulting in a waiver of the requirements of this section, the reason for the waiver shall be included in the report.

History.-s. 2, ch. 2005-52; s. 43, ch. 2006-1; s. 47, ch. 2011-213; s. 1, ch. 2011-227; s. 2, ch. 2020-147.

**390.01116** Public records exemptions; minors seeking waiver of notice requirements.—Any information that can be used to identify a minor petitioning a circuit court for a judicial waiver, as provided in s. 390.01114, of the notice requirements under the Parental Notice of Abortion Act is:

(1) Confidential and exempt from s. 24(a), Art. I of the State Constitution if held by a circuit court or an appellate court.

(2) Confidential and exempt from s. 119.07(1) and s. 24(a), Art. I of the State Constitution if held by the office of criminal conflict and civil regional counsel or the Justice Administrative Commission.

History.-s. 1, ch. 99-321; ss. 1, 2, ch. 2005-104; ss. 1, 3, ch. 2010-41; s. 1, ch. 2015-74.

**390.01118** Public records exemptions; minors seeking waiver of consent requirements.—Any information that can be used to identify a minor who is petitioning a circuit court for a judicial waiver, as provided in s. 390.01114, of the consent requirements under the Parental Notice of and Consent for Abortion Act is:

(1) Confidential and exempt from s. 24(a), Art. I of the State Constitution, if held by a circuit court or an appellate court.

(2) Confidential and exempt from s. 119.07(1) and s. 24(a), Art. I of the State Constitution, if held by the office of criminal conflict and civil regional counsel or the Justice Administrative Commission.

This section is subject to the Open Government Sunset Review Act in accordance with s. 119.15 and shall stand repealed on October 2, 2025, unless reviewed and saved from repeal through reenactment by the Legislature. History.-s. 1, ch. 2020-148.

#### 390.0112 Termination of pregnancies; reporting.-

(1) The director of any medical facility in which abortions are performed, including surgical procedures and medical abortions, shall submit a report each month to the agency. If the abortion is not performed in a medical facility, the physician performing the abortion shall submit the monthly report. The report must be submitted electronically on a form adopted by the agency, the Board of Medicine, and the Board of Osteopathic Medicine which may not include personal identifying information and must include:

(a) The number of abortions performed.

(b) The reasons such abortions were performed. If a woman upon whom an abortion is performed has provided evidence that she is a victim of human trafficking pursuant to s. 390.0111(3)(a)1.b.(IV), such reason must be included in the information reported under this section.

(c) For each abortion, the period of gestation at the time the abortion was performed.

(d) The number of infants born alive or alive immediately after an attempted abortion.

(e) Information consistent with the United States Standard Report of Induced Termination of Pregnancy adopted by the Centers for Disease Control and Prevention.

(f) The number of medication abortion regimens prescribed or dispensed.

(2) The agency shall keep such reports in a central location for the purpose of compiling and analyzing statistical data and shall submit data reported pursuant to paragraph (1)(e) to the Division of Reproductive Health within the Centers for Disease Control and Prevention, as requested by the Centers for Disease Control and Prevention.

Reports submitted pursuant to this section shall be confidential and exempt from the provisions of s.
 119.07(1) and shall not be revealed except upon the order of a court of competent jurisdiction in a civil or criminal proceeding.

(4) Any person required under this section to file a report or keep any records who willfully fails to file such report or keep such records may be subject to a \$200 fine for each violation. The agency shall be required to impose such fines when reports or records required under this section have not been timely received. For purposes of this section, timely received is defined as 30 days following the preceding month.

History. – s. 2, ch. 79-302; s. 1, ch. 90-336; s. 191, ch. 97-101; s. 3, ch. 97-151; s. 2, ch. 98-1; s. 78, ch. 99-8; s. 202, ch. 99-13; s. 3, ch. 2013-121; s. 3, ch. 2016-150; s. 5, ch. 2022-69.

Note.-Former s. 390.002.

#### 390.012 Powers of agency; rules; disposal of fetal remains.-

 $\frac{1}{1}$  (1) The agency may develop and enforce rules pursuant to ss. 390.011-390.018 and part II of chapter 408 for the health, care, and treatment of persons in abortion clinics and for the safe operation of such clinics.

(a) The rules shall be reasonably related to the preservation of maternal health of the clients.

(b) The rules shall be in accordance with s. 797.03 and may not impose an unconstitutional burden on a woman's freedom to decide whether to terminate her pregnancy.

(c) The rules shall provide for:

1. The performance of pregnancy termination procedures only by a licensed physician.

2. The making, protection, and preservation of patient records, which shall be treated as medical records under chapter 458. When performing a license inspection of a clinic, the agency shall inspect at least 50 percent of patient records generated since the clinic's last license inspection.

3. Annual inspections by the agency of all clinics licensed under this chapter to ensure that such clinics are in compliance with this chapter and agency rules.

4. The prompt investigation of credible allegations of abortions being performed at a clinic that is not licensed to perform such procedures.

(2) For clinics that perform abortions in the first trimester of pregnancy only, these rules must be comparable to rules that apply to all surgical procedures requiring approximately the same degree of skill and care as the performance of first trimester abortions and must require:

(a) Clinics to have a written patient transfer agreement with a hospital within reasonable proximity to the clinic which includes the transfer of the patient's medical records held by the clinic and the treating physician to the licensed hospital; or

(b) Physicians who perform abortions at the clinic to have admitting privileges at a hospital within reasonable proximity to the clinic.

(3) For clinics that perform or claim to perform abortions after the first trimester of pregnancy, the agency shall adopt rules pursuant to ss. 120.536(1) and 120.54 to implement the provisions of this chapter, including the following:

(a) Rules for an abortion clinic's physical facilities. At a minimum, these rules shall prescribe standards for:

1. Adequate private space that is specifically designated for interviewing, counseling, and medical evaluations.

2. Dressing rooms for staff and patients.

- 3. Appropriate lavatory areas.
- 4. Areas for preprocedure hand washing.
- 5. Private procedure rooms.

6. Adequate lighting and ventilation for abortion procedures.

- 7. Surgical or gynecological examination tables and other fixed equipment.
- 8. Postprocedure recovery rooms that are equipped to meet the patients' needs.
- 9. Emergency exits to accommodate a stretcher or gurney.
- 10. Areas for cleaning and sterilizing instruments.
- 11. Adequate areas for the secure storage of medical records and necessary equipment and supplies.

12. The display in the abortion clinic, in a place that is conspicuous to all patients, of the clinic's current license issued by the agency.

(b) Rules to prescribe abortion clinic supplies and equipment standards, including supplies and equipment that are required to be immediately available for use or in an emergency. At a minimum, these rules shall:

1. Prescribe required clean and sterilized equipment and supplies, including medications, required for the conduct, in an appropriate fashion, of any abortion procedure that the medical staff of the clinic anticipates performing and for monitoring the progress of each patient throughout the procedure and recovery period.

2. Prescribe required equipment, supplies, and medications that shall be available and ready for immediate use in an emergency and requirements for written protocols and procedures to be followed by staff in an emergency, such as the loss of electrical power.

3. Prescribe equipment and supplies for required laboratory tests and requirements for protocols to calibrate and maintain laboratory equipment or equipment operated by clinic staff at the abortion clinic.

4. Require ultrasound equipment.

5. Require that all equipment is safe for the patient and the staff, meets applicable federal standards, and is checked annually to ensure safety and appropriate calibration.

(c) Rules relating to abortion clinic personnel. At a minimum, these rules shall require that:

1. The abortion clinic designate a medical director who is licensed to practice medicine in this state, and all physicians who perform abortions in the clinic have admitting privileges at a hospital within reasonable proximity to the clinic, unless the clinic has a written patient transfer agreement with a hospital within reasonable proximity to the clinic which includes the transfer of the patient's medical records held by both the clinic and the treating physician.

2. If a physician is not present after an abortion is performed, a registered nurse, licensed practical nurse, advanced practice registered nurse, or physician assistant be present and remain at the clinic to provide postoperative monitoring and care until the patient is discharged.

3. Surgical assistants receive training in counseling, patient advocacy, and the specific responsibilities associated with the services the surgical assistants provide.

4. Volunteers receive training in the specific responsibilities associated with the services the volunteers provide, including counseling and patient advocacy as provided in the rules adopted by the director for different types of volunteers based on their responsibilities.

(d) Rules relating to the medical screening and evaluation of each abortion clinic patient. At a minimum, these rules shall require:

1. A medical history including reported allergies to medications, antiseptic solutions, or latex; past surgeries; and an obstetric and gynecological history.

2. A physical examination, including a bimanual examination estimating uterine size and palpation of the adnexa.

- 3. The appropriate laboratory tests, including:
- a. Urine or blood tests for pregnancy performed before the abortion procedure.
- b. A test for anemia.
- c. Rh typing, unless reliable written documentation of blood type is available.
- d. Other tests as indicated from the physical examination.

4. An ultrasound evaluation for all patients. The rules shall require that if a person who is not a physician performs an ultrasound examination, that person shall have documented evidence that he or she has completed a course in the operation of ultrasound equipment as prescribed in rule. The rules shall require clinics to be in compliance with s. 390.0111.

5. That the physician is responsible for estimating the gestational age of the fetus based on the ultrasound examination and obstetric standards in keeping with established standards of care regarding the estimation of fetal age as defined in rule and shall write the estimate in the patient's medical history. The physician shall keep original prints of each ultrasound examination of a patient in the patient's medical history file.

(e) Rules relating to the abortion procedure. At a minimum, these rules shall require:

1. That a physician, registered nurse, licensed practical nurse, advanced practice registered nurse, or physician assistant is available to all patients throughout the abortion procedure.

2. Standards for the safe conduct of abortion procedures that conform to obstetric standards in keeping with established standards of care regarding the estimation of fetal age as defined in rule.

3. Appropriate use of general and local anesthesia, analgesia, and sedation if ordered by the physician.

4. Appropriate precautions, such as the establishment of intravenous access at least for patients undergoing post-first trimester abortions.

5. Appropriate monitoring of the vital signs and other defined signs and markers of the patient's status throughout the abortion procedure and during the recovery period until the patient's condition is deemed to be stable in the recovery room.

(f) Rules that prescribe minimum recovery room standards. At a minimum, these rules must require that:

1. Postprocedure recovery rooms be supervised and staffed to meet the patients' needs.

2. Immediate postprocedure care consist of observation in a supervised recovery room for as long as the patient's condition warrants.

3. A registered nurse, licensed practical nurse, advanced practice registered nurse, or physician assistant who is trained in the management of the recovery area and is capable of providing basic cardiopulmonary resuscitation and related emergency procedures remain on the premises of the abortion clinic until all patients are discharged.

4. A physician sign the discharge order and be readily accessible and available until the last patient is discharged to facilitate the transfer of emergency cases if hospitalization of the patient or viable fetus is necessary.

5. A physician discuss Rho(D) immune globulin with each patient for whom it is indicated and ensure that it is offered to the patient in the immediate postoperative period or will be available to her within 72 hours after completion of the abortion procedure. If the patient refuses the Rho(D) immune globulin, she and a witness must sign a refusal form approved by the agency which must be included in the medical record.

6. Written instructions with regard to postabortion coitus, signs of possible problems, and general aftercare which are specific to the patient be given to each patient. The instructions must include information regarding access to medical care for complications, including a telephone number for use in the event of a medical emergency.

7. A minimum length of time be specified, by type of abortion procedure and duration of gestation, during which a patient must remain in the recovery room.

8. The physician ensure that, with the patient's consent, a registered nurse, licensed practical nurse, advanced practice registered nurse, or physician assistant from the abortion clinic makes a good faith effort to contact the patient by telephone within 24 hours after surgery to assess the patient's recovery.

9. Equipment and services be readily accessible to provide appropriate emergency resuscitative and life support procedures pending the transfer of the patient or viable fetus to the hospital.

(g) Rules that prescribe standards for followup care. At a minimum, these rules shall require that:

1. A postabortion medical visit that includes a medical examination and a review of the results of all laboratory tests is offered.

2. A urine pregnancy test is obtained at the time of the followup visit to rule out continuing pregnancy.

3. If a continuing pregnancy is suspected, the patient shall be evaluated and a physician who performs abortions shall be consulted.

(h) Rules to prescribe minimum abortion clinic incident reporting. At a minimum, these rules shall require that:

1. The abortion clinic records each incident that results in serious injury to a patient or a viable fetus at an abortion clinic and shall report an incident in writing to the agency within 10 days after the incident occurs. For the purposes of this paragraph, "serious injury" means an injury that occurs at an abortion clinic and that creates a serious risk of substantial impairment of a major bodily organ.

2. If a patient's death occurs, other than a fetal death properly reported pursuant to law, the abortion clinic reports it to the department not later than the next department workday.

(4) The rules adopted pursuant to this section shall not limit the ability of a physician to advise a patient on any health issue.

(5) The provisions of this section and the rules adopted pursuant hereto shall be in addition to any other laws, rules, and regulations which are applicable to facilities defined as abortion clinics under this section.

(6) The agency may adopt and enforce rules, in the interest of protecting the public health, to ensure the prompt and proper disposal of fetal remains and tissue resulting from pregnancy termination.

(7) If an owner, operator, or employee of an abortion clinic fails to dispose of fetal remains and tissue in a sanitary manner pursuant to s. 381.0098, rules adopted thereunder, and rules adopted by the agency pursuant to this section, the license of such clinic may be suspended or revoked, and such person commits a misdemeanor of the first degree, punishable as provided in s. 775.082 or s. 775.083.

(8) Beginning February 1, 2017, and annually thereafter, the agency shall submit a report to the President of the Senate and the Speaker of the House of Representatives which summarizes all regulatory actions taken during the prior year by the agency under this chapter.

History. – s. 2, ch. 78-382; s. 1, ch. 80-413; s. 1, ch. 86-286; ss. 1, 4, 5, ch. 88-97; s. 65, ch. 91-224; s. 4, ch. 91-429; s. 5, ch. 97-151; s. 2, ch. 2005-95; s. 15, ch. 2007-230; s. 96, ch. 2008-4; s. 2, ch. 2011-224; s. 2, ch. 2015-118; s. 4, ch. 2016-150; s. 21, ch. 2018-106; s. 6, ch. 2023-21.

<sup>1</sup>Note.—Section 9, ch. 2023-21, provides that "[e]xcept as otherwise expressly provided in this act and except for this section, which shall take effect upon this act becoming a law, this act shall take effect 30 days after any of the following occurs: a decision by the Florida Supreme Court holding that the right to privacy enshrined in s. 23, Article I of the State Constitution does not include a right to abortion; a decision by the Florida Supreme Court in *Planned Parenthood* v. *State*, SC2022-1050, that allows the prohibition on abortions after 15 weeks in s. 390.0111(1), Florida Statutes, to remain in effect, including a decision approving, in whole or in part, the First District Court of Appeal's decision under review or a decision discharging jurisdiction; an amendment to the State Constitution clarifying that s. 23, Article I of the State Constitution clarifying that s. 23, Article I of the State Constitution clarifying that s. 23, Article I of the State Constitution clarifying that s. 23, Article I of the State Constitution clarifying that s. 23, Article I of the State Constitution does not include a right to abortion; or a decision from the Florida Supreme Court after March 7, 2023, receding, in whole or in part, from *In re T.W.*, 551 So. 2d 1186 (Fla. 1989), *North Fla. Women's Health* v. *State*, 866 So. 2d 612 (Fla. 2003), or *Gainesville Woman Care*, *LLC* v. *State*, 210 So. 3d 1243 (Fla. 2017)." Effective 30 days after any of these contingencies occur, subsection (1), as amended by s. 6, ch. 2023-21, will read:

(1) The agency may develop and enforce rules pursuant to ss. 390.011-390.018 and part II of chapter 408 for the health, care, and treatment of persons in abortion clinics and for the safe operation of such clinics. The rules must be reasonably related to the preservation of maternal health of the clients and must provide for:

(a) The performance of pregnancy termination procedures only by a licensed physician.

(b) The making, protection, and preservation of patient records, which must be treated as medical records under chapter 458. When performing a license inspection of a clinic, the agency shall inspect at least 50 percent of patient records generated since the clinic's last license inspection.

(c) Annual inspections by the agency of all clinics licensed under this chapter to ensure that such clinics are in compliance with this chapter and agency rules.

(d) The prompt investigation of credible allegations of abortions being performed at a clinic that is not licensed to perform such procedures.

#### 390.014 Licenses; fees.-

(1) The requirements of part II of chapter 408 shall apply to the provision of services that require licensure pursuant to ss. 390.011-390.018 and part II of chapter 408 and to entities licensed by or applying for such licensure from the Agency for Health Care Administration pursuant to ss. 390.011-390.018. A license issued by the agency is required in order to operate a clinic in this state.

(2) A separate license shall be required for each clinic maintained on separate premises, even though it is operated by the same management as another clinic; but a separate license shall not be required for separate buildings on the same premises.

(3) In accordance with s. 408.805, an applicant or licensee shall pay a fee for each license application submitted under this chapter and part II of chapter 408. The amount of the fee shall be established by rule and may not be more than required to pay for the costs incurred by the agency in administering this chapter.

(4) Counties and municipalities applying for licenses under this act shall be exempt from the payment of the license fees.

History.-s. 4, ch. 78-382; s. 1, ch. 86-286; ss. 4, 5, ch. 88-97; s. 5, ch. 91-282; s. 4, ch. 91-429; s. 6, ch. 97-151; s. 17, ch. 2007-230; s. 97, ch. 2008-4; s. 5, ch. 2016-150.

**390.015** Application for license.—In addition to the requirements of part II of chapter 408, an application for a license to operate an abortion clinic shall be made to the agency and must include the location of the clinic for which application is made and a statement that local zoning ordinances permit such location.

History.-s. 5, ch. 78-382; s. 1, ch. 86-286; ss. 4, 5, ch. 88-97; s. 4, ch. 91-429; s. 7, ch. 97-151; ss. 21, 71, ch. 98-171; s. 61, ch. 2000-349; s. 25, ch. 2001-53; s. 2, ch. 2001-67; s. 148, ch. 2001-277; s. 41, ch. 2004-267; s. 18, ch. 2007-230.

**390.018** Administrative fine. — In addition to the requirements of part II of chapter 408, the agency may impose a fine upon the clinic in an amount not to exceed \$1,000 for each violation of any provision of this chapter, part II of chapter 408, or applicable rules.

History.-s. 8, ch. 78-382; s. 1, ch. 86-286; ss. 4, 5, ch. 88-97; s. 4, ch. 91-429; s. 10, ch. 97-151; s. 21, ch. 2007-230; s. 98, ch. 2008-4.

#### 390.025 Abortion referral or counseling agencies; penalties.—

(1) As used in this section, an "abortion referral or counseling agency" is any person, group, or organization, whether funded publicly or privately, that provides advice or help to persons in obtaining abortions.

(2) An abortion referral or counseling agency, before making a referral or aiding a person in obtaining an abortion, shall furnish such person with a full and detailed explanation of abortion, including the effects of and alternatives to abortion. If the person advised is a minor, a good faith effort shall be made by the referral or counseling agency to furnish such information to the parents or guardian of the minor. No abortion referral or counseling agency shall charge or accept any fee, kickback, or compensation of any nature from a physician, hospital, clinic, or other medical facility for referring a person thereto for an abortion.

(3) An abortion referral or counseling agency, as defined in subsection (1), shall register with the Agency for Health Care Administration. To register or renew a registration an applicant must pay an initial or renewal registration fee established by rule, which must not exceed the costs incurred by the agency in administering this section. Registrants must include in any advertising materials the registration number issued by the agency and must renew their registration biennially.

(4) The following are exempt from the requirement to register pursuant to subsection (3):

(a) Facilities licensed pursuant to this chapter, chapter 395, chapter 400, or chapter 408;

(b) Facilities that are exempt from licensure as a clinic under s. 400.9905(4) and that refer five or fewer patients for abortions per month; and

(c) Health care practitioners, as defined in s. 456.001, who, in the course of their practice outside of a facility licensed pursuant to this chapter, chapter 395, chapter 400, or chapter 408, refer five or fewer patients for abortions each month.

(5) The agency shall adopt rules to administer this section and part II of chapter 408.

(6) Any person who violates the provisions of subsection (2) commits a misdemeanor of the first degree, punishable as provided in s. 775.082 or s. 775.083. In addition to any other penalties imposed pursuant to this chapter, the Agency for Health Care Administration may assess costs related to an investigation of violations of this section which results in a successful prosecution. Such costs may not include attorney fees.

History.-s. 1, ch. 79-302; s. 66, ch. 91-224; s. 6, ch. 2016-150.

L

# The Florida Senate 2023 Florida Statutes

<u>Title XIX</u>	Chapter 286	SECTION 31
PUBLIC BUSINESS	PUBLIC BUSINESS:	Prohibited use of state funds; travel
	MISCELLANEOUS PROVISIONS	to another state for purpose of
		abortion services.
	Entire Chapter	

#### <sup>1</sup>286.31 Prohibited use of state funds; travel to another state for purpose of abortion services.—

(1) As used in this section, the term:

(a) "Educational institution" means public institutions under the control of a district school board, a charter school, a state university, a developmental research school, a Florida College System institution, the Florida School for the Deaf and the Blind, the Florida Virtual School, private school readiness programs, voluntary prekindergarten programs, private K-12 schools, and private colleges and universities.

(b) "Governmental entity" means the state or any political subdivision thereof, including the executive, legislative, and judicial branches of government; the independent establishments of the state, counties, municipalities, districts, authorities, boards, or commissions; and any agencies that are subject to this chapter.

(2) Any person, governmental entity, or educational institution may not expend state funds as defined in s. <u>215.31</u> in any manner for a person to travel to another state to receive services that are intended to support an abortion as defined in s. <u>390.011</u>, unless:

(a) The person, governmental entity, or educational institution is required by federal law to expend state funds for such a purpose; or

(b) There is a medical necessity for legitimate emergency medical procedures for termination of the pregnancy to save the pregnant woman's life or to avert a serious risk of imminent substantial and irreversible physical impairment of a major bodily function of the pregnant woman other than a psychological condition.

History.—s. 2, ch. 2023-21.

<sup>1</sup>Note. – Section 9, ch. 2023-21, provides that "[e]xcept as otherwise expressly provided in this act and except for this section, which shall take effect upon this act becoming a law, this act shall take effect 30 days after any of the following occurs: a decision by the Florida Supreme Court holding that the right to privacy enshrined in s. 23, Article I of the State Constitution does not include a right to abortion; a decision by the Florida Supreme Court in *Planned Parenthood v. State*, SC2022-1050, that allows the prohibition on abortions after 15 weeks in s. 390.0111(1), Florida Statutes, to remain in effect, including a decision approving, in whole or in part, the First District Court of Appeal's decision under review or a decision discharging jurisdiction; an amendment to the State Constitution clarifying that s. 23, Article I of the State Constitution does not include a right to abortion; or a decision from the Florida Supreme Court after March 7, 2023, receding, in whole or in part, from *In re T.W.*, 551 So. 2d 1186 (Fla. 1989), *North Fla. Women's Health v. State*, 866 So. 2d 612 (Fla. 2003), or *Gainesville Woman Care, LLC v. State*, 210 So. 3d 1243 (Fla. 2017)."

# Disclaimer: The information on this system is unverified. The journals or printed bills of the respective chambers should be consulted for official purposes.

Copyright © 2000- 2023 State of Florida.

# The Florida Senate 2023 Florida Statutes

<u>Title IX</u>	Chapter 101	SECTION 161
ELECTORS AND ELECTIONS	VOTING METHODS AND	Referenda; ballots.
	PROCEDURE	
	Entire Chapter	

#### 101.161 Referenda; ballots.—

(1) Whenever a constitutional amendment or other public measure is submitted to the vote of the people, a ballot summary of such amendment or other public measure shall be printed in clear and unambiguous language on the ballot after the list of candidates, followed by the word "yes" and also by the word "no," and shall be styled in such a manner that a "yes" vote will indicate approval of the proposal and a "no" vote will indicate rejection. The ballot summary of the amendment or other public measure and the ballot title to appear on the ballot shall be embodied in the constitutional revision commission proposal, constitutional convention proposal, taxation and budget reform commission proposal, or enabling resolution or ordinance. The ballot summary of the amendment or other public measure shall be an explanatory statement, not exceeding 75 words in length, of the chief purpose of the measure. In addition, for every constitutional amendment proposed by initiative, the ballot shall include, following the ballot summary, in the following order:

(a) A separate financial impact statement concerning the measure prepared by the Financial Impact Estimating Conference in accordance with s. <u>100.371</u>(13).

(b) If the financial impact statement projects a net negative impact on the state budget, the following statement in bold print:

THIS PROPOSED CONSTITUTIONAL AMENDMENT IS ESTIMATED TO HAVE A NET NEGATIVE IMPACT ON THE STATE BUDGET. THIS IMPACT MAY RESULT IN HIGHER TAXES OR A LOSS OF GOVERNMENT SERVICES IN ORDER TO MAINTAIN A BALANCED STATE BUDGET AS REQUIRED BY THE CONSTITUTION.

(c)1. If the financial impact statement projects a net positive impact on the state budget resulting in whole or in part from additional tax revenue, the following statement in bold print:

THIS PROPOSED CONSTITUTIONAL AMENDMENT IS ESTIMATED TO HAVE A NET POSITIVE IMPACT ON THE STATE BUDGET. THIS IMPACT MAY RESULT IN GENERATING ADDITIONAL REVENUE OR AN INCREASE IN GOVERNMENT SERVICES.

2. If the financial impact statement projects a net positive impact on the state budget for reasons other than those specified in subparagraph 1., the following statement in bold print:

THIS PROPOSED CONSTITUTIONAL AMENDMENT IS ESTIMATED TO HAVE A NET POSITIVE IMPACT ON THE STATE BUDGET. THIS IMPACT MAY RESULT IN LOWER TAXES OR AN INCREASE IN GOVERNMENT SERVICES.

(d) If the financial impact statement is indeterminate or the members of the Financial Impact Estimating Conference are unable to agree on the financial impact statement, the following statement in bold print:

THE FINANCIAL IMPACT OF THIS AMENDMENT CANNOT BE DETERMINED DUE TO AMBIGUITIES AND UNCERTAINTIES SURROUNDING THE AMENDMENT'S IMPACT.

The ballot title shall consist of a caption, not exceeding 15 words in length, by which the measure is commonly referred to or spoken of. This subsection does not apply to constitutional amendments or revisions proposed by joint

resolution.

(2) The ballot summary and ballot title of a constitutional amendment proposed by initiative shall be prepared by the sponsor and approved by the Secretary of State in accordance with rules adopted pursuant to s. <u>120.54</u>. The Department of State shall give each proposed constitutional amendment a designating number for convenient reference. This number designation shall appear on the ballot. Designating numbers shall be assigned in the order of filing or certification and in accordance with rules adopted by the Department of State. The Department of State shall furnish the designating number, the ballot title, and, unless otherwise specified in a joint resolution, the ballot summary of each amendment to the supervisor of elections of each county in which such amendment is to be voted on.

(3)(a) Each joint resolution that proposes a constitutional amendment or revision shall include one or more ballot statements set forth in order of priority. Each ballot statement shall consist of a ballot title, by which the measure is commonly referred to or spoken of, not exceeding 15 words in length, and a ballot summary that describes the chief purpose of the amendment or revision in clear and unambiguous language. If a joint resolution that proposes a constitutional amendment or revision contains only one ballot statement, the ballot summary may not exceed 75 words in length. If a joint resolution that proposes a constitutional amendment or revision contains more than one ballot statement, the first ballot summary, in order of priority, may not exceed 75 words in length.

(b) The Department of State shall furnish a designating number pursuant to subsection (2) and the appropriate ballot statement to the supervisor of elections of each county. The ballot statement shall be printed on the ballot after the list of candidates, followed by the word "yes" and also by the word "no," and shall be styled in such a manner that a "yes" vote will indicate approval of the amendment or revision and a "no" vote will indicate rejection.

(c)1. Any action for a judicial determination that one or more ballot statements embodied in a joint resolution are defective must be commenced by filing a complaint or petition with the appropriate court within 30 days after the joint resolution is filed with the Secretary of State. The complaint or petition shall assert all grounds for challenge to each ballot statement. Any ground not asserted within 30 days after the joint resolution is filed with the Secretary of State is waived.

2. The court, including any appellate court, shall accord an action described in subparagraph 1. priority over other pending cases and render a decision as expeditiously as possible. If the court finds that all ballot statements embodied in a joint resolution are defective and further appeals are declined, abandoned, or exhausted, unless otherwise provided in the joint resolution, the Attorney General shall, within 10 days, prepare and submit to the Department of State a revised ballot title or ballot summary that corrects the deficiencies identified by the court, and the Department of State shall furnish a designating number and the revised ballot title or ballot summary to the supervisor of elections of each county for placement on the ballot. The revised ballot summary may exceed 75 words in length. The court shall retain jurisdiction over challenges to a revised ballot title or ballot summary must be filed within 10 days after a revised ballot title or ballot title or ballot summary must be filed within 10 days after a revised ballot title or ballot summary is submitted to the Department of State.

(4)(a) For any general election in which the Secretary of State, for any circuit, or the supervisor of elections, for any county, has certified the ballot position for an initiative to change the method of selection of judges, the ballot for any circuit must contain the statement in paragraph (b) or paragraph (c) and the ballot for any county must contain the statement in paragraph (e).

(b) In any circuit where the initiative is to change the selection of circuit court judges to selection by merit selection and retention, the ballot shall state: "Shall the method of selecting circuit court judges in the <u>(number of the circuit)</u> judicial circuit be changed from election by a vote of the people to selection by the judicial nominating commission and appointment by the Governor with subsequent terms determined by a retention vote of the people?" This statement must be followed by the word "yes" and also by the word "no."

(c) In any circuit where the initiative is to change the selection of circuit court judges to election by the voters, the ballot shall state: "Shall the method of selecting circuit court judges in the <u>(number of the circuit)</u> judicial circuit be changed from selection by the judicial nominating commission and appointment by the Governor with subsequent terms determined by a retention vote of the people to election by a vote of the people?" This statement must be followed by the word "yes" and also by the word "no."

https://www.flsenate.gov/Laws/Statutes/2023/101.161

9/29/23, 10:58 AM

#### Chapter 101 Section 161 - 2023 Florida Statutes - The Florida Senate

(d) In any county where the initiative is to change the selection of county court judges to merit selection and retention, the ballot shall state: "Shall the method of selecting county court judges in <u>(name of county)</u> be changed from election by a vote of the people to selection by the judicial nominating commission and appointment by the Governor with subsequent terms determined by a retention vote of the people?" This statement must be followed by the word "yes" and also by the word "no."

(e) In any county where the initiative is to change the selection of county court judges to election by the voters, the ballot shall state: "Shall the method of selecting county court judges in <u>(name of the county)</u> be changed from selection by the judicial nominating commission and appointment by the Governor with subsequent terms determined by a retention vote of the people to election by a vote of the people?" This statement must be followed by the word "yes" and also by the word "no."

History. – s. 34, ch. 4328, 1895; GS 218; RGS 262; CGL 318; ss. 1-11, ch. 16180, 1933; s. 1, ch. 16877, 1935; s. 4, ch. 17898, 1937; s. 1, ch. 22626, 1945; s. 5, ch. 26870, 1951; ss. 10, 35, ch. 69-106; s. 1, ch. 73-7; s. 13, ch. 77-175; s. 16, ch. 79-365; s. 2, ch. 80-305; s. 32, ch. 84-302; s. 11, ch. 90-203; s. 10, ch. 99-355; s. 1, ch. 2000-361; s. 4, ch. 2001-75; s. 5, ch. 2002-390; s. 5, ch. 2004-33; s. 11, ch. 2005-2; s. 33, ch. 2005-278; s. 29, ch. 2011-40; s. 6, ch. 2013-57; s. 16, ch. 2020-2; s. 4, ch. 2020-15.

Note. – Former s. 99.16.

Disclaimer: The information on this system is unverified. The journals or printed bills of the respective chambers should be consulted for official purposes.

Copyright © 2000- 2023 State of Florida.

# Renee B. v. Florida Agency for Health Care Administration

790 So. 2d 1036 (Fla. 2001) Decided Jul 12, 2001

No. SC00-989

Opinion filed July 12, 2001.

Application for Review of the Decision of the District Court of Appeal — Certified Great Public Importance First District — Case No. 1D99-1238 (Leon County)

Larry Helm Spalding, ACLU Foundation of Florida, Tallahassee, Florida, and Bonnie Scott Jones, Center for Reproductive Law Policy, New York, New York, for Petitioners William H. Roberts, Deputy General Counsel, Agency For Health Care Administration, Tallahassee, Florida, for Respondent Elizabeth Cavendish, National Abortion and Reproductive Rights Action League, Washington, D.C., and James P. Joseph and Julie K. Stapel of Arnold Porter, Washington, D.C., for the National Abortion and Reproductive Rights Action League, Inc., Amici Curiae Thomas A. Horkan, Jr., Tallahassee, Florida, and Paul Benjamin Linton, Northbrook, Illinois, for Members of the Florida Legislature, Amici Curiae 1037\*1037

HARDING, J.

We have for review a decision of a district court of appeal on the following question, which the court certified to be of great public importance: DOES THE EXCEPTION FROM MEDICAID COVERAGE FOR MEDICALLY NECESSARY ABORTIONS VIOLATE THE EXPRESS RIGHT OF PRIVACY FOUND IN ARTICLE I, SECTION 23 OF THE FLORIDA CONSTITUTION?

Renee B. v. State Agency for Health Care Administration, 756 So.2d 218, 223 (Fla. 1st DCA 2000). We have jurisdiction. See art. V,  $\S$  3(b)(4), Fla. Const. For the reasons expressed below, we answer the certified question in the negative.

This case involves a class action suit filed in March of 1993 on behalf of:

all women in the state of Florida who (1) are, have been, or will be during the pendency of the litigation pregnant and Medicaid eligible; (2) have decided or will decide, in consultation with their physicians, to have abortions; (3) are, have been, or will be denied Medicaid coverage for abortions and related procedures.

The plaintiffs are three Medicaid-eligible women, seven reproductive health clinics that provide abortions, two physicians, and a nonprofit organization that provides financial aid to women who cannot afford abortions. The petitioners sought declaratory relief based on challenges to three rules of the Agency for Health Care Administration (AHCA): rules 59G-4.150(4)(a) (12),<sup>1</sup> 59G-4.160(4)(a)(5)(b)3,<sup>2</sup> and 59G-4.230(2),<sup>3</sup> Fla. Admin. Code (1999.) The rules exclude medically necessary abortions from

- 1038 Medicaid coverage, \*1038 except in cases where the pregnancy endangers the life of the mother or is the result of rape or incest. The petitioners argue that the rules<sup>4</sup> violate the privacy clause of the Florida Constitution.
  - <sup>1</sup> Rule 59G-4.150(4)(a)12 provided:

Inpatient hospital care for induced abortions and related procedures shall be reimbursed only to save the life of the mother or, when the pregnancy is the result of rape (as defined in Section 794.011, F.S. (1993)) or incest (as defined in Section 826.04, F.S., (1993)). The attending physician must complete the abortion certification form, as found in the Reimbursement Medicaid Handbook. UB-92. This form must be attached to the hospital claim submitted for reimbursement.

(b) Procedures and services excluded from reimbursement within the Inpatient Hospital Services Program....

. . . .

9. Induced abortions and related procedures except as provided in subparagraph (4)(a)11. [sic]

<sup>2</sup> Rule 59G-4.160, entitled "Outpatient Hospital Services," provided:

(4) Reimbursable OutpatientHospital Services.

(a) Outpatient hospital services are reimbursable within certain limitations. . . . .

5. Outpatient hospital care for induced abortions and related procedures shall be reimbursed only if the requirements in section 59G-4.150(4)(a)10. F.A.C., have been met.

. . . .

(b) Procedures and services excluded from reimbursement:

. . . .

3. Induced abortions and related procedures except as provided in section 59G-4.150, Inpatient Hospital Services, F.A.C.

<sup>3</sup> 59G-4.230(2) provided:

All physician services providers enrolled in the Medicaid program must be in compliance with the Florida Medicaid Physician Coverage Limitations and Handbook, January 1998, which is incorporated by reference, and the Florida Medicaid Provider Reimbursement Handbook. HCFA 1500 and EPSDT 221, which is incorporated in 59G-5.020.

<sup>4</sup> At the beginning of this year, the rules at issue in this case were amended. The rules no longer contain language regarding which abortions are covered by Medicaid. Rather, the amended rules simply incorporate by reference the Florida Medicaid Provider Reimbursement Handbook and the Florida Medicaid



Hospital Coverage and Limitations Handbook. The Handbooks contain the same restrictions as the previous version of the rules.

The petitioners in this case consist of women who allegedly need medically necessary abortions but were denied funding under the current scheme. Barbara Hunter has Grave's Disease which requires radio-iodine treatment. This treatment, however, would harm the fetus, so Hunter had to stop treatment during the duration of her pregnancy. Renee B.'s pregnancy caused her to hemorrhage and have high blood sugar. Diabetes runs in her family. She was advised to confine herself to home, keep off her feet, and change her diet. In addition to these two examples, the petitioners cite to a number of other causes of potential medically necessary abortions which are not covered: HIV, AIDS, diabetes, lupus, renal disease, sickle cell anemia, congenital heart disease, or fetal anomalies. All of the named petitioners in this case ultimately received abortions with non-state funds.

The petitioners originally filed their complaint in the Fifteenth Circuit Court of Palm Beach County in 1993. The petitioners sought a declaration that the regulations were unconstitutional, a permanent injunction prohibiting enforcement of the regulations, and reimbursement to the Medicaideligible women and providers for medically necessary abortions performed during the pendency of this suit. The trial court certified the class in 1994 and transferred the case to the Second Circuit Court in Leon County in 1995. Both the petitioners and AHCA filed motions for summary judgment. In 1998, the trial court denied the petitioners' motion and granted AHCA's motion, ruling that the challenged rules did not violate the privacy or equal protection clauses. After receiving the case on appeal, the First District Court of Appeal certified the case as one of great public importance requiring immediate resolution by this Court. However, this Court declined jurisdiction and remanded the case back

to the district court. On remand, the First District Court of Appeal affirmed the trial court's order and certified the question above.

We begin our analysis by looking at the framework of the Medicaid program in this country and in Florida. In 1965, Congress established the federal Medicaid program when it enacted Title XIX of the Social Security Act. See 42 U.S.C.A. § 1396. Medicaid is a joint federalstate program designed to provide medical care to the poor. Although states develop individual plans for implementing Medicaid, the federal government requires that states provide certain mandatory categories of services and permits the states to provide additional optional services. After states have paid for medical services, the federal government reimburses the states for a portion of those costs.

In 1976, Congress passed the Hyde Amendment, which restricts the availability of federal funds for abortions. <u>See</u> Pub.L. No. 94-439, § 209, 90 Stat. 1434 (1976). Although there have been several variations, some initial versions of the Hyde Amendment only permitted federal funds to be used for abortions if the procedure was necessary

1039to save a woman's life. \*1039 However, a subsequent version of the Hyde Amendment expanded federal funding to include abortions for victims of rape and incest. See Pub.L. No. 103-112, § 509, 107 Stat. 1082-1113 (1993). In Harris v. McRae, 448 U.S. 297 (1980), the United States Supreme Court concluded that the Hyde Amendment did not violate either the Equal Protection Clause or the right of privacy found in the Due Process Clause of the federal constitution.

The Medicaid program in Florida is administered by AHCA. <u>See</u> § 409.902, Fla. Stat. (2000). Section 409.902 provides that state Medicaid payments "shall be made, subject to any limitations or directions provided for in the General Appropriations Act, only for services included in the program, shall be made only on behalf of eligible individuals, and shall be made only to qualified providers in accordance with federal requirements for Title XIX of the Social Security Act and the provisions of state law." Sections 409.905 and 409.906 only permit payments for services which are either required or optional under the federal program. Pursuant to the Hyde Amendment, the abortions sought by the petitioners in this case are neither required nor optional under the federal program. Section 409.908 gives AHCA the authority to establish rules for reimbursement in accordance with state and federal law.

In <u>Harris v. McRae</u>, the Supreme Court pointed out that the Hyde Amendment does not place a limit on state funds and therefore states can choose to fund other procedures, including abortions, beyond those procedures that are funded by the Hyde Amendment. <u>See 448 U.S. at 310 n. 16</u>. Hence, the focus of the present case is whether AHCA's rules violate the Florida Constitution.

The petitioners argue that Medicaid generally provides reimbursement for all medical services that are rendered to eligible individuals and medically necessary. They assert that for no other service does Florida require that a patient's condition be life-threatening or caused by a crime. In contrast, AHCA argues that Medicaid does not pay for all medically necessary procedures. AHCA points to certain organ transplants as examples.

In <u>Winfield v. Division of Pari-Mutuel Wagering</u>, 477 So.2d 544 (Fla. 1985), this Court stated the following regarding Florida's right of privacy: The citizens of Florida opted for more protection from governmental intrusion when they approved article I, section 23, Florida of the Constitution. This amendment independent, is an freestanding constitutional provision which declares the fundamental right to privacy. Article I, section 23, was intentionally phrased in strong terms. The drafters of the amendment rejected the use words "unreasonable" of the or "unwarranted" before the phrase "governmental intrusion" in order to make the privacy right as strong as possible. Since the people of this state exercised prerogative their and enacted an amendment to the Florida Constitution which expressly and succinctly provides for a strong right of privacy not found in the United States Constitution, it can only be concluded that the right is much broader in scope than that of the Federal Constitution.

<u>Id</u>. at 548. We proceeded to state that the right of privacy is a fundamental right which demands the compelling state interest standard of scrutiny. That test shifts the burden of proof to the State to justify an intrusion on privacy, a burden which can only be met by "demonstrating that the challenged regulation serves a compelling state interest and 1040 accomplishes its \*1040 goal through the use of the least intrusive means." <u>Id</u>. at 547.

The strict scrutiny standard, however, would only be necessary in the instant case if it is first determined that the challenged rules violate the petitioners' right of privacy. In the order below, the trial court found no violation: There is a big difference between a government making a decision not to fund the exercise of a constitutional right and doing something affirmatively to prohibit, restrict, or interfere with it. In both [In re] T.W.[, 551 So.2d 1186, 1192 (Fla. 1989),] and [State v.] Presidential Women's Center, [ 707 So.2d 1145 (Fla. 4th DCA 1998),] the government affirmatively imposed some barrier or obstacle between a woman and her physician in terms of making a decision as to whether to have an abortion.

Obviously, the decision by government to not do something can have a negative effect on a person's ability to fully exercise a constitutional right. It is difficult to see, however, how such a decision could be violative of the privacy provision of the Florida Constitution, the heart of which is the right to be let alone and free from government intrusion into private affairs. The plaintiffs' argument, in effect, says to the government: leave me alone, stay out of my private affairs, and let me chose [sic] what it is I want to do concerning reproduction, except that I want you to finance my choice. This the constitution does not require.

Renee B. v. State Agency for Health Care Admin., No. 97-3983, Order at 5 (Fla. 2d Cir. Ct. Oct. 9, 1998). We agree with the reasoning of the trial court. We are also persuaded by the following language from the Supreme Court's opinion in <u>McRae</u>:

As the Court [in <u>Maher v. Roe</u>, 432 U.S. 464 (1977)] elaborated:

"The Connecticut regulation before us is different in kind from the laws invalidated in our previous abortion decisions. The Connecticut regulation places no obstacles — absolute or otherwise — in the pregnant woman's path to an abortion. An indigent woman who desires an abortion suffers no disadvantage as a consequence of Connecticut's decision to fund childbirth; she continues as before to be dependent on private sources for the service she desires. The State may have made childbirth a more attractive alternative, thereby influencing the woman's decision, but it has imposed no restriction on access to abortions that was not already there. The indigence that may make it difficult — and in some cases, perhaps, impossible — for some women to have abortions is neither created nor in any way affected by the Connecticut regulation." Ibid.

. . . Constitutional concerns are greatest when the State attempts to impose its will by force of law; the State's power to encourage actions deemed to be in the public interest is necessarily far broader.

. . . .

. . . [I]t simply does not follow that a woman's freedom of choice carries with it a constitutional entitlement to the financial resources to avail herself of the full range of protected choices. The reason why was explained in Maher: although government may not place obstacles in the path of a woman's exercise of her freedom of choice, it need not remove those not of its own creation. Indigence falls in the latter category. The financial constraints that restrict an indigent woman's ability to enjoy the full range of constitutionally protected freedom of choice are the product not of \*1041 governmental restrictions on access to abortions, but rather of her indigence. Although Congress has opted to subsidize medically necessary services generally, but not certain medically necessary abortions, the fact remains that the Hyde Amendment leaves an indigent woman with at least the same range of choice in deciding whether to obtain a medically necessary abortion as she would have had if Congress had chosen to subsidize no health care costs at all.

448 U.S. at 314-17 (quoting Maher v. Roe, 432 U.S. 464, 474 (1977)).See also Doe v. Dep't. of Social Servs., 487 N.W.2d 166 (Mich. 1992); Rosie J. v. North Carolina Dep't of Human Resources, 491 S.E.2d 535 (N.C. 1997); Fischer v. Dep't of Public Welfare, 502 A.2d 114 (Pa. 1985). Although the Florida Legislature has opted to subsidize medically necessary services generally, but not certain medically necessary abortions, the fact remains that Florida's Medicaid program leaves an indigent woman with at least the same range of choice in deciding whether to obtain a medically necessary abortion as she would have had if the Legislature had chosen to subsidize no health care costs at all. The right of privacy in the Florida Constitution protects a woman's right to choose an abortion. But contrary to the petitioners'

arguments, the right of privacy does not create an entitlement to the financial resources to avail herself of this choice. Poverty may make it difficult for some women to obtain abortions. Nevertheless, the State has imposed no restriction on access to abortions that was not already present. Therefore, we find that the rules in question do not violate the right of privacy in the Florida Constitution. We answer the certified question in the negative.

We are aware that the petitioners have also raised an equal protection challenge to AHCA's rules. The petitioners claim that AHCA's rules discriminate on the basis of gender. They assert that Florida's Medicaid program provides a full range of health services, including reproductive services, to eligible men, as long as the services are medically necessary. In contrast, the petitioners argue that Florida's Medicaid program denies women medically necessary abortions unless their pregnancy is life-threatening or the result of rape or incest.

The petitioners raised their gender discrimination claim in their original 1993 complaint. The trial court's order, which was rendered on October 9, 1998, did not address this claim. Nevertheless, in November of 1998, the citizens of Florida approved the following amendment to article I, section 2 of the Florida Constitution:

Basic rights. — All natural persons, <u>female</u> <u>and male alike</u>, are equal before the law and have inalienable rights, among which are the right to enjoy and defend life and liberty, to pursue happiness, to be rewarded for industry, and to acquire, possess and protect property; except that the ownership, inheritance, disposition and possession of real property by aliens ineligible for citizenship may be regulated or prohibited by law. No person shall be deprived of any right because of race, religion, national origin, or physical disability.

1041

The petitioners assert in their briefs filed in this Court that the amendment to article I, section II requires claims of gender discrimination to be examined with strict scrutiny. Due to the inadequate record in this case and the fact that neither the trial court nor the district court<sup>5</sup> ruled on this issue, we decline to address the petitioners' 1042 equal protection claim. Our decision \*1042 today

- does not foreclose this claim being raised in an appropriate tribunal in the future.
  - <sup>5</sup> The district court's opinion was issued on April 20, 2000 (after the 1998 amendment to article I, section 2).

Accordingly, for the reasons stated in this opinion, we answer the certified question in the negative and approve the decision of the district court of appeal.

It is so ordered.

WELLS, C.J., and ANSTEAD, LEWIS, and QUINCE, JJ., concur.

SHAW, J., concurs in part and dissents in part with an opinion.

PARIENTE, J., recused.

SHAW, J., concurring in part and dissenting in part.

I concur in the majority's rejection of the petitioners' privacy claim; however, I dissent from the majority's decision to forego treatment of the petitioners' equal protection claim based on gender discrimination.

Although the amendment to article I, section 2, succeeded the petitioners' original complaint, the petitioners pressed their gender discrimination claim in the trial court. Moreover, the gender discrimination claim was fully briefed before the First District and this Court. While both the trial court and the First District neglected to address this facet of the petitioners' equal protection claim,

this Court clearly has the authority to address the issue. <u>See, e.g., Fulton County Adm'r. v. Sullivan</u>, 753 So.2d 549, 553 n. 3 (Fla. 1999) ("Given our jurisdiction on the basis of the certified question, we have jurisdiction over all of the issues raised in this case.").

As to the question of whether this Court should exercise its discretion, the majority indicates that the record is not ripe for this Court's review of the gender discrimination claim. However, the majority does not suggest what pertinent information is missing from the record and I am unable to ascertain what further information could be garnered from renewed or additional litigation on an issue that in my opinion demands resolution and will undoubtedly wind its way back to this Court. In sum, the majority's act of judicial restraint appears to be without justification. As Justice Drew duly observed in Zirin v. Charles Pfizer Co., 128 So.2d 594, 596 (Fla. 1961), this Court should be resolute in avoiding needless litigation:

Needless steps in litigation should be avoided wherever possible and courts should always bear in mind the almost universal command of constitutions that justice should be administered without "sale, denial or delay." Piecemeal determination of a cause by our appellate court should be avoided and when a case is properly lodged here there is no reason why it should not then be terminated here.

I believe the majority's restraint, rather than effecting a more complete presentation of this issue in the future, will only result in a fruitless delay. Accordingly, I dissent.



# Tab 3

# **Federal Guidance**

# (None Provided)

Tab 4

# **State Reports**

## Florida Abortion Provisions Relating to HB 5 (2022) or SB 300 (2023)

Subject	Pre-HB 5	HB 5 (2022)	SB 300 (2023) If It Takes Effect		
Definitions in Sec. 390.011, F.S.					
Fatal Fetal Abnormality	N/A	"Means a terminal condition that, in reasonable medical judgment, regardless of the provision of life-saving medical treatment, is incompatible with life outside the womb and will result in death upon birth or imminently thereafter."	No change.		
Gestation	"Means the development of a human embryo or fetus between fertilization and birth."	"Means the development of a human embryo or fetus <u>as</u> <u>calculated from the first day of</u> <u>the pregnant woman's last</u> <u>menstrual period between</u> <u>fertilization and birth</u> ."	No change.		
Medical Abortion	N/A	"Means the administration or use of an abortion inducing drug to induce an abortion."	No change.		
Time frame after which abortion is prohibited:	Third trimester (s. 390.0111, F.S.) or	15 weeks gestation	6 weeks gestation		
Sec. 390.0111, F.S.	Viability (s. 390.01112, F.S.)		(Repeals s. 390.01112, F.S.)		
Exceptions to time frame: Sec. 390.0111(1), F.S.	<i>Two physicians</i> certify abortion is necessary to save the pregnant woman's life or avert a serious risk of substantial and irreversible physical impairment of a major bodily function other than a psychological condition. or <i>One physician</i> certifies the same as above in an emergency situation and a second physician is not available.	Maintains the pre-HB 5 exceptions and adds a new exception that applies if the fetus has not achieved viability and two physicians certify the fetus has a fatal fetal abnormality.	Modifies the exception for fatal fetal abnormalities to be available until the third trimester, rather than until viability. Adds an exception for rape, incest, or human trafficking, until 15 weeks gestation. Provides documentation requirements. Requires the physician to report the rape, incest, or human trafficking to law enforcement or to the DCF central abuse hotline.		

Pre-HB 5	HB 5 (2022)	SB 300 (2023) If It Takes Effect
Provides that no termination of pregnancy shall be performed at any time except by a licensed	No change.	Specifies that only a physician may perform <i>or induce</i> a termination of pregnancy.
allopathic or osteopathic physician or a physician practicing medicine or osteopathic medicine in the		Specifically prohibits the use of telehealth for the performance of abortions, including medical abortions.
employment of the United States.		Requires medical abortion medications to be dispensed in- person by a physician and prohibits such medication from being dispensed by mail or other shipping service.
<ul> <li>Requires the physician to inform the patient, while physically in the same room and at least 24 hours prior to the procedure, of:</li> <li>The nature and risks of undergoing or not undergoing an abortion;</li> <li>The probable gestational age of the fetus as determined by an ultrasound, and the person performing the ultrasound must offer the woman the opportunity to view the live ultrasound images and hear an explanation of them; and</li> <li>The medical risks to the woman and fetus of carrying the pregnancy to term.</li> </ul>	No change.	No change.
	Provides that no termination of pregnancy shall be performed at any time except by a licensed allopathic or osteopathic physician or a physician practicing medicine or osteopathic medicine in the employment of the United States. Requires the physician to inform the patient, while physically in the same room and at least 24 hours prior to the procedure, of: • The nature and risks of undergoing or not undergoing an abortion; • The probable gestational age of the fetus as determined by an ultrasound, and the person performing the ultrasound must offer the woman the opportunity to view the live ultrasound images and hear an explanation of them; and • The medical risks to the woman and fetus of carrying	Provides that no termination of pregnancy shall be performed at any time except by a licensed allopathic or osteopathic physician or a physician practicing medicine or osteopathic medicine in the employment of the United States.       No change.         Requires the physician to inform the patient, while physically in the same room and at least 24 hours prior to the procedure, of:       No change.         • The nature and risks of undergoing or not undergoing an abortion;       • The probable gestational age of the fetus as determined by an ultrasound, and the person performing the ultrasound must offer the woman the opportunity to view the live ultrasound images and hear an explanation of them; and       • The medical risks to the woman and fetus of carrying

Subject	Pre-HB 5	HB 5 (2022)	SB 300 (2023) If It Takes Effect
Exceptions to informed consent requirements: Sec. 390.0111(3)(a)1.b.(III) and flush-left language for subparagraph (3)(a)1.	<ul> <li>If the woman seeking an abortion provides documentation of rape, incest, domestic violence, or human trafficking as the reason for the abortion:</li> <li>The 24-hour requirement is set aside; and</li> <li>The person performing the ultrasound is prohibited from offering the woman an opportunity to view the ultrasound images and to have them explained (unless she requests to see them and hear the explanation).</li> </ul>	No change.	No change.
Penalties for violations: Sec. 390.0111(10), F.S.	<ul> <li>Except for provisions relating to informed consent, fetal remains, and infants born alive:</li> <li>Any person who willfully performs, or actively participates in, a termination of pregnancy in violation of the requirements of this section or s. 390.01112 (termination of pregnancies during viability) commits a felony of the third degree.</li> <li>Any person who performs, or actively participates in, a termination of pregnancy in violation s. 390.01112 (termination of pregnancies during viability) commits a felony of the third degree.</li> <li>Any person who performs, or actively participates in, a termination of pregnancy in violation of this section or s. 390.01112 which results in the death of the woman commits a felony of the second degree.</li> </ul>	No change.	Removes s. 390.01112, F.S., from the penalty provisions since that section is repealed by SB 300.

Subject	Pre-HB 5	HB 5 (2022)	SB 300 (2023) If It Takes Effect
Reporting requirements: Sec. 390.0112, F.S.	Requires the director of a medical facility, or the physician performing the abortion if not performed in a facility, to report specified data to the Agency for Health Care Administration (AHCA).	Specifies that the reporting must pertain to both surgical and medical abortions and adds a data point for the number of medication abortion regimens prescribed or dispensed. Requires that the reporting be done on a form adopted by the AHCA, the Board of Medicine, and the Board of Osteopathic Medicine. Requires that, if a woman provides evidence that she is a victim of human trafficking, that reason must be included on the reporting.	No change.
Agency for Health Care Administration (AHCA) rules: Sec. 390.012, F.S.	Requires that rules adopted by AHCA for abortion clinics must be reasonably related to the preservation of maternal health of clients and may not impose an unconstitutional burden on a woman's freedom to decide whether to terminate her pregnancy. Specifies that the AHCA must provide separate standards for clinics that only perform first trimester abortions and for clinics that perform first and	No change.	Repeals the prohibition on adopting rules that impose an unconstitutional burden on a woman's freedom to decide whether to terminate her pregnancy.

Subject	Pre-HB 5	HB 5 (2022)	SB 300 (2023) If It Takes Effect
Parental Notice and Consent for Abortion Act: Sec. 390.01114, F.S.	Requires that parents be notified and provide consent prior to an abortion being performed on a minor (under 18). Allows a minor to go through a judicial bypass to circumvent the notice and consent requirements. Provides	No change.	No change.
	other exceptions for minors who are married, have had the disability of nonage removed, or who have other minor children dependent on her.		

10/9/2023

# Tab 5

# **Reports and Extracts**

# Status of Abortion Bans in the United States as of October 24, 2023

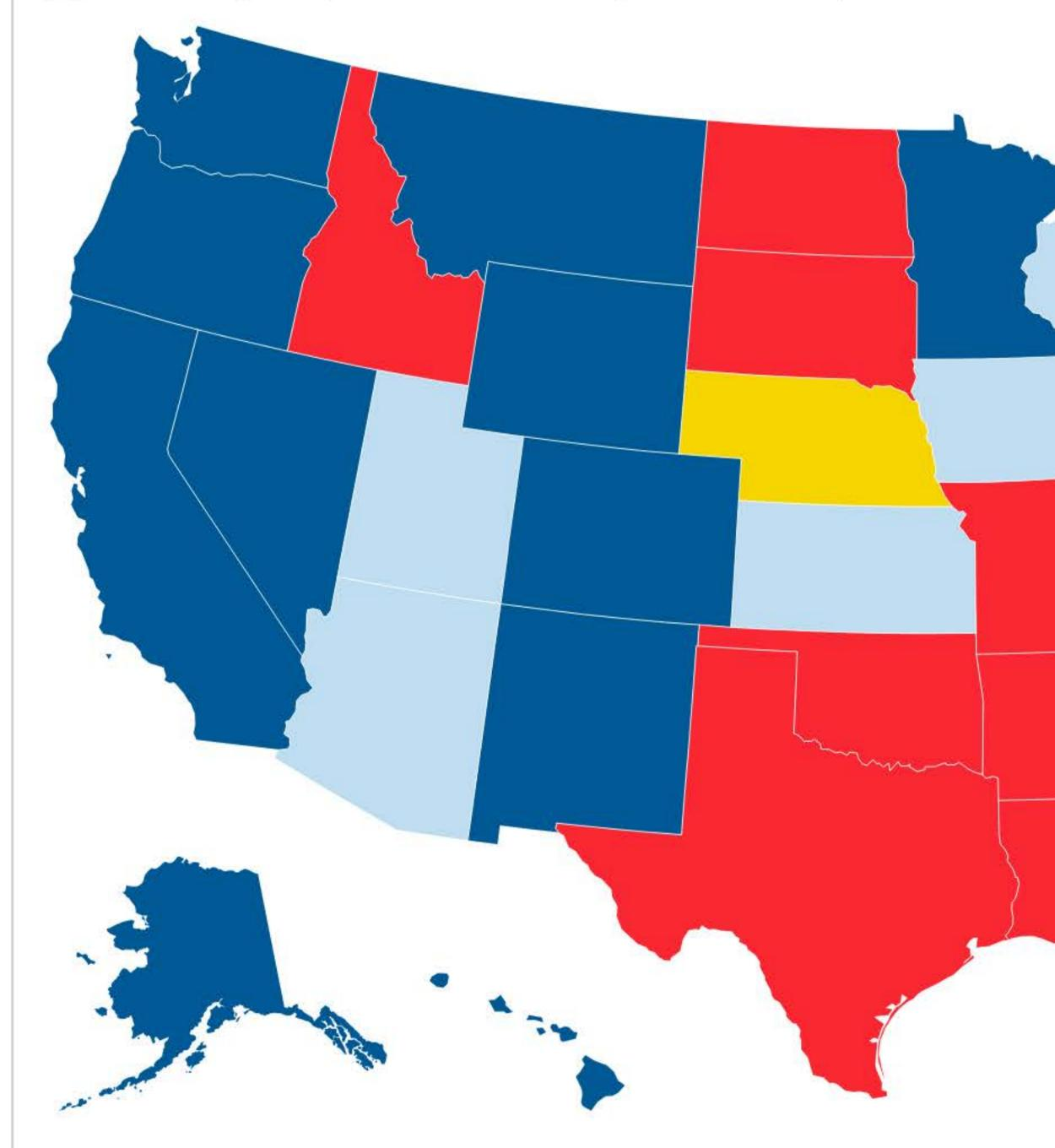
# Hover over state for more details

Abortion Banned (14 states)

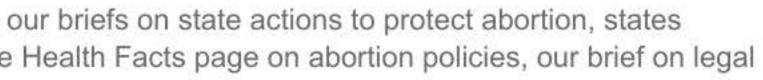
Gestational limit between 6 and 12 weeks LMP (4 states)

Gestational limit between 15 and 22 weeks LMP (7 states)

Abortion legal beyond 22 weeks LMP (25 states & DC)



NOTE: LMP = Last Menstrual Period. For more information on state policies, please see our briefs on state actions to protect abortion, states without laws protecting or restricting abortion, our brief on the Dobbs case, our KFF State Health Facts page on abortion policies, our brief on legal challenges to state abortion bans, and our brief on abortion ban exceptions. Since the Dobbs decision, 25 states have tried to implement a complete ban or a pre-viability ban. In 5 states, these laws are currently blocked by courts. The 25 states are: AL, AZ, AR, FL, GA, ID, IN, IA, KY, LA, MS, MO, NE, NC, ND, OH, OK, SC, SD, TN, TX, UT, WV, WI, and WY. SOURCE: KFF analysis of state policies and court decisions, as of October 24, 2023.





### Title: Abortion Policy Tracker | KFF

Timeframe: as of June 6, 2023

Location	Status of Abortion	Notes
United States		
Alabama	Abortion banned	State abortion ban went into effect June 24, 2022
Alaska	Abortion legal beyond 22 weeks LMP	No state law protecting or banning abortion; The State Supreme Court recognized the right to abortion under the State constitution
Arizona	Gestational limit between 15 and 22 weeks LMP	Current gestational limit is 15 weeks LMP. Pre-Roe ban was temporarily blocked on 10/7/2022
Arkansas	Abortion banned	Trigger law went into effect June 24, 2022, after Attorney General certified decision
California	Abortion legal beyond 22 weeks LMP	State law protects the right to abortion
Colorado	Abortion legal beyond 22 weeks LMP	State law protects the right to abortion
Connecticut	Abortion legal beyond 22 weeks LMP	State law protects the right to abortion
Delaware	Abortion legal beyond 22 weeks LMP	State law protects the right to abortion
District of Columbia	Abortion legal beyond 22 weeks LMP	State law protects the right to abortion
		The state's 15 week LMP ban is in effect—ban had been scheduled to go into effect on 7/1/22 but was temporarily blocked by courts on 6/30/22. Ban
		was reinstated on 7/5/22 after a state appeal. A 6 week LMP ban was signed by the Governor on 4/13/2023 but is not currently in effect. Ban would
		not go into effect before State Supreme Court rules on the constitutionality of the 15 week LMP ban. The State Supreme Court recognized the right to
Florida	Gestational limit between 15 and 22 weeks LMP	abortion under the State constitution.
Georgia	Gestational limit between 6 and 12 weeks LMP	State's 6-week LMP ban was reinstated 11/23/2022 after ban was blocked by courts on 11/15/22.
Hawaii	Abortion legal beyond 22 weeks LMP	State law protects the right to abortion
		State trigger law in effect on August 25, 2022, 30 days after SCOTUS judgement. A judge blocked part of the state's abortion ban on August 24, 2022,
Idaho	Abortion banned	ruling that doctors cannot be prosecuted for performing abortions in medical emergencies.
Illinois	Abortion legal beyond 22 weeks LMP	State law protects the right to abortion
		Current gestational limit is 22 weeks LMP. State abortion ban was temporarily blocked on 9/22/2022. On October 12, Indiana Supreme Court upheld
Indiana	Gestational limit between 15 and 22 weeks LMP	injunction, allowing clinics to stay open. On 1/19/2023, the Indiana Supreme Court heard oral arguments for the appeal to the injunction.
lowa	Gestational limit between 15 and 22 weeks LMP	Current gestational limit is 22 weeks LMP
Kansas	Gestational limit between 15 and 22 weeks LMP	Current gestational limit is 22 weeks LMP; The State Supreme Court recognized the right to abortion under State Constitution
		State trigger law in effect—law had initially gone into effect June 24, 2022 but was temporarily blocked by courts on 6/30/2022. Temporary stay was
Kentucky	Abortion banned	lifted on 8/1/2022.
		State trigger law in effect—law had initially gone into effect on 6/24/2022 but was temporarily blocked by courts on 6/27/2022. Temporary stay was
Louisiana	Abortion banned	lifted on 7/8/2022, and law was temporarily blocked again on 7/12/2022. Trigger ban went into effect once again on 7/29/2022.
Maine	Abortion legal beyond 22 weeks LMP	State law protects the right to abortion
Maryland	Abortion legal beyond 22 weeks LMP	State law protects the right to abortion
Massachusetts	Abortion legal beyond 22 weeks LMP	State law protects the right to abortion; Current gestational limit is 24 weeks LMP
Michigan	Abortion legal beyond 22 weeks LMP	In November 2022, Michigan voters approved a ballot measure for a constitutional amendment recognizing the right to abortion.
Minnesota	Abortion legal beyond 22 weeks LMP	The State Supreme Court recognized the right to abortion under the State constitution
Mississippi	Abortion banned	Trigger law went into effect on July 7, 2022, 10 days after Attorney General certified SCOTUS's decision.
Missouri	Abortion banned	Trigger law went into effect June 24, 2022
Montana	Abortion legal beyond 22 weeks LMP	The State Supreme Court recognized the right to abortion under the State constitution
Nebraska	Gestational limit between 6 and 12 weeks LMP	The State's 12-week LMP ban in effect as of May 22, 2023
Nevada	Abortion legal beyond 22 weeks LMP	Current gestational limit is 24 weeks LMP
New Hampshire	Abortion legal beyond 22 weeks LMP	Current gestational limit is 24 weeks LMP
New Jersey	Abortion legal beyond 22 weeks LMP	State law protects the right to abortion
New Mexico	Abortion legal beyond 22 weeks LMP	No state law expressly protecting or banning abortion
New York	Abortion legal beyond 22 weeks LMP	State law protects the right to abortion
North Carolina	Gestational limit between 15 and 22 weeks LMP	Current gestational limit is 20 weeks LMP. Reinstated on August 17, 2022. A 12-week LMP ban is scheduled to go into effect July 1, 2023.

North Dakota	Abortion banned	On April 24, 2023, the North Dakota governor signed a total ban that went into effect immediately. Currently gestational limit is 22 weeks LMP. A judge granted a preliminary injunction blocking the enforcement of the State's 6-week LMP ban. The
Ohio	Gestational limit between 15 and 22 weeks LMP	state is expected to appeal.
Oklahoma	Abortion banned	Trigger law went into effect June 24, 2022.
Oregon	Abortion legal beyond 22 weeks LMP	State law protects the right to abortion
Pennsylvania	Abortion legal beyond 22 weeks LMP	Current gestational limit is 24 weeks LMP
Rhode Island	Abortion legal beyond 22 weeks LMP	State law protects the right to abortion
		Currently gestational limit is 22 weeks LMP. On 5/26/23 a judge granted a stay blocking the enforcement of the State's 6-week LMP ban that had gone into effect on 5/25/2023. In January 2023, in a 3-2 ruling the South Carolina Supreme Court struck down the state's previous 6-week LMP ban as
South Carolina	Gestational limit between 15 and 22 weeks LMP	unconstitutional.
South Dakota	Abortion banned	State trigger law went into effect June 24, 2022
Tennessee	Abortion banned	State trigger law in effect as of August 25, 2022, 30 days after SCOTUS judgement.
		Pre-Roe ban in effect—had previously been blocked by courts but State Supreme Court allowed it to go into effect on July 1, 2022. State trigger law
_		went into effect on August 25, 2022, 30 days after SCOTUS judgement. The trigger law increases the criminal and civil penalties associated with
Texas	Abortion banned	abortion.
Utah	Gestational limit between 15 and 22 weeks LMP	The state's 18 week LMP ban is in effect. State trigger ban temporarily blocked by courts.
Vermont	Abortion legal beyond 22 weeks LMP	State law protects the right to abortion
Virginia	Abortion legal beyond 22 weeks LMP	No state law expressly protecting or banning abortion
Washington	Abortion legal beyond 22 weeks LMP	State law protects the right to abortion
West Virginia	Abortion banned	New abortion ban went into effect Sept. 16, 2022. State pre-Roe ban blocked by courts on 7/18/2022.
		Pre-Roe Ban is in effect but the Attorney General has said he would offer clemency to anyone prosecuted. The Attorney General has challenged the
Wisconsin	Abortion banned	ban. Clinics are not providing abortions.
Wyoming	Abortion legal beyond 22 weeks LMP	State abortion ban not in effectban was in place as of March 19, 2023 but was temporarily blocked on March 22, 2023.

#### Notes

On June 24, 2022, the Supreme Court issued its decision in <i>Dobbs v. Jackson</i> Women's Health, overturning <i>Roe v. Wade</i>, eliminating the federal standard protecting the right to abortion. With this decision, regulation of abortion is returned to the states. States are responding by implementing bans or protecting access to abortion. For more information on state policies, please see our briefs on [state actions to protect abortion](https://www.kff.org/womens-health-policy/issue-brief/state-actions-to-protect-and-expand-access-to-abortion-services/), [states without laws protecting abortion](https://www.kff.org/policy-watch/reading-the-post-roe-tea-leaves-in-states-without-abortion-bans-or-protections/), our [brief on the Dobbs case](https://www.kff.org/report-section/abortion-at-scotus-dobbs-v-jackson-womens-health-table/), and our [KFF State Health Facts page on abortion policies](https://www.kff.org/state-category/womens-health/abortion-statistics-and-policies/).

\*LMP\*: Last Menstrual Period

#### Sources

KFF analysis of state policies and court decisions, as of June 6, 2023

https://www.kff.org/other/state-indicator/abortion-policy-tracker/?currentTimeframe=0&sortModel=%7B%22colId%22:%22Location%22,%22sort%22:%22asc%22%7D

Please note: This <u>report</u> has been corrected. An <u>erratum</u> has been published.



Surveillance Summaries / Vol. 70 / No. 9

Morbidity and Mortality Weekly Report November 26, 2021

# Abortion Surveillance — United States, 2019



**U.S. Department of Health and Human Services** Centers for Disease Control and Prevention

#### CONTENTS

Introduction	2
Methods	2
Results	4
Discussion	
Limitations	
Public Health Implications	
References	
ווכוכוכוונכז	9

The *MMWR* series of publications is published by the Center for Surveillance, Epidemiology, and Laboratory Services, Centers for Disease Control and Prevention (CDC), U.S. Department of Health and Human Services, Atlanta, GA 30329-4027.

Suggested citation: [Author names; first three, then et al., if more than six.] [Title]. MMWR Surveill Summ 2021;70(No. SS-#):[inclusive page numbers].

**Centers for Disease Control and Prevention** 

Rochelle P. Walensky, MD, MPH, Director

Debra Houry, MD, MPH, *Acting Principal Deputy Director* Daniel B. Jernigan, MD, MPH, *Deputy Director for Public Health Science and Surveillance* Rebecca Bunnell, PhD, MEd, *Director, Office of Science* 

Jennifer Layden, MD, PhD, Deputy Director, Office of Science

Michael F. Iademarco, MD, MPH, Director, Center for Surveillance, Epidemiology, and Laboratory Services

#### MMWR Editorial and Production Staff (Serials)

Charlotte K. Kent, PhD, MPH, Editor in Chief Christine G. Casey, MD, Editor Mary Dott, MD, MPH, Online Editor Terisa F. Rutledge, Managing Editor David C. Johnson, Lead Technical Writer-Editor Catherine B. Lansdowne, MS, Project Editor Martha F. Boyd, *Lead Visual Information Specialist* Alexander J. Gottardy, Maureen A. Leahy, Julia C. Martinroe, Stephen R. Spriggs, Tong Yang, *Visual Information Specialists* Quang M. Doan, MBA, Phyllis H. King, Terraye M. Starr, Moua Yang, *Information Technology Specialists* 

#### **MMWR** Editorial Board

Matthew L. Boulton, MD, MPH Carolyn Brooks, ScD, MA Jay C. Butler, MD Virginia A. Caine, MD Jonathan E. Fielding, MD, MPH, MBA David W. Fleming, MD Timothy F. Jones, MD, *Chairman* William E. Halperin, MD, DrPH, MPH Jewel Mullen, MD, MPH, MPA Jeff Niederdeppe, PhD Celeste Philip, MD, MPH Patricia Quinlisk, MD, MPH Patrick L. Remington, MD, MPH Ian Branam, MA, Acting Lead Health Communication Specialist Shelton Bartley, MPH, Leslie Hamlin, Lowery Johnson, Amanda Ray, Health Communication Specialists Will Yang, MA, Visual Information Specialist

> Carlos Roig, MS, MA William Schaffner, MD Nathaniel Smith, MD, MPH Morgan Bobb Swanson, BS Abbigail Tumpey, MPH

### Abortion Surveillance — United States, 2019

Katherine Kortsmit, PhD<sup>1</sup>; Michele G. Mandel<sup>1</sup>; Jennifer A. Reeves, MD<sup>1</sup>; Elizabeth Clark, MD<sup>1</sup>; H. Pamela Pagano, DrPH<sup>1</sup>; Antoinette Nguyen, MD<sup>1</sup>; Emily E. Petersen, MD<sup>1</sup>; Maura K. Whiteman, PhD<sup>1</sup>

<sup>1</sup>Division of Reproductive Health, National Center for Chronic Disease Prevention and Health Promotion, CDC

#### **Abstract**

**Problem/Condition:** CDC conducts abortion surveillance to document the number and characteristics of women obtaining legal induced abortions and number of abortion-related deaths in the United States.

#### Period Covered: 2019.

**Description of System:** Each year, CDC requests abortion data from the central health agencies for 50 states, the District of Columbia, and New York City. For 2019, 49 reporting areas voluntarily provided aggregate abortion data to CDC. Of these, 48 reporting areas provided data each year during 2010–2019. Census and natality data were used to calculate abortion rates (number of abortions per 1,000 women aged 15–44 years) and ratios (number of abortions per 1,000 live births), respectively. Abortion-related deaths from 2018 were assessed as part of CDC's Pregnancy Mortality Surveillance System (PMSS).

**Results:** A total of 629,898 abortions for 2019 were reported to CDC from 49 reporting areas. Among 48 reporting areas with data each year during 2010–2019, in 2019, a total of 625,346 abortions were reported, the abortion rate was 11.4 abortions per 1,000 women aged 15–44 years, and the abortion ratio was 195 abortions per 1,000 live births. From 2018 to 2019, the total number of abortions increased 2% (from 614,820 total abortions), the abortion rate increased 0.9% (from 11.3 abortions per 1,000 women aged 15–44 years), and the abortion ratio increased 3% (from 189 abortions per 1,000 live births). From 2010 to 2019, the total number of reported abortions, abortion rate, and abortion ratio decreased 18% (from 762,755), 21% (from 14.4 abortions per 1,000 live births), respectively.

In 2019, women in their 20s accounted for more than half of abortions (56.9%). Women aged 20–24 and 25–29 years accounted for the highest percentages of abortions (27.6% and 29.3%, respectively) and had the highest abortion rates (19.0 and 18.6 abortions per 1,000 women aged 20–24 and 25–29 years, respectively). By contrast, adolescents aged <15 years and women aged  $\geq$ 40 years accounted for the lowest percentages of abortions (0.2% and 3.7%, respectively) and had the lowest abortion rates (0.4 and 2.7 abortions per 1,000 women aged <15 and  $\geq$ 40 years, respectively). However, abortion ratios in 2019 were highest among adolescents (aged  $\leq$ 19 years) and lowest among women aged 25–39 years. Abortion rates decreased from 2010 to 2019 for all women, regardless of age. The decrease in abortion rate was highest among adolescents compared with any other age group. From 2018 to 2019, abortion ratios also decreased or did not change from 2010 to 2019 for all age groups, except adolescents aged <15 years. The decrease in abortion ratio was highest among women aged  $\geq$ 40 years compared with any other age groups, except adolescents aged <15 years. The decrease in abortion ratio was highest among women aged  $\geq$ 40 years compared with any other age groups, except adolescents aged <15 years. The decrease in abortion ratio was highest among women aged  $\geq$ 40 years compared with any other age groups. From 2018 to 2019, abortion ratios also decreased or did not change from 2010 to 2019 for all age groups, except adolescents aged <15 years. The decrease in abortion ratio was highest among women aged  $\geq$ 40 years compared with any other age groups. From 2018 to 2019, abortion ratios increased for all age groups, except adolescents aged <15 years.

In 2019, 79.3% of abortions were performed at  $\leq 9$  weeks' gestation, and nearly all (92.7%) were performed at  $\leq 13$  weeks' gestation. During 2010–2019, the percentage of abortions performed at >13 weeks' gestation remained consistently low ( $\leq 9.0\%$ ). In 2019, the highest proportion of abortions were performed by surgical abortion at  $\leq 13$  weeks' gestation (49.0%), followed by early medical abortion at  $\leq 9$  weeks' gestation (42.3%), surgical abortion at >13 weeks' gestation (7.2%), and medical abortion at >9 weeks' gestation (1.4%); all other methods were uncommon (<0.1%). Among those that were eligible ( $\leq 9$  weeks' gestation), 53.7% of abortions were early medical abortions. In 2018, the most recent year for which PMSS data were reviewed for pregnancy-related deaths, two women died as a result of complications from legal induced abortion.

**Interpretation:** Among the 48 areas that reported data continuously during 2010–2019, overall decreases were observed during 2010–2019 in the total number, rate, and ratio of reported abortions; however, from 2018 to 2019, 1%–3% increases were observed across all measures.

**Corresponding author:** Division of Reproductive Health, National Center for Chronic Disease Prevention and Health Promotion, CDC. E-mail: cdcinfo@cdc.gov.

**Public Health Action:** Abortion surveillance can be used to help evaluate programs aimed at promoting equitable access to patient-centered quality contraceptive services in the United States to reduce unintended pregnancies.

#### Introduction

This report summarizes data on legal induced abortions for 2019 that were provided voluntarily to CDC by the central health agencies of 49 reporting areas (47 states, the District of Columbia, and New York City, excluding California, Maryland, and New Hampshire) and comparisons over time for the 48 reporting areas that reported each year during 2010–2019 (47 states and New York City). This report also summarizes abortion-related deaths reported voluntarily to CDC for 2018 as part of the Pregnancy Mortality Surveillance System (PMSS).

Since 1969, CDC has conducted abortion surveillance to document the number and characteristics of women obtaining legal induced abortions in the United States. After nationwide legalization of abortion in 1973, the total number, rate (number of abortions per 1,000 women aged 15-44 years), and ratio (number of abortions per 1,000 live births) of reported abortions increased rapidly, reaching the highest levels in the 1980s, before decreasing at a slow yet steady pace (1,2). During 2006-2008, a break occurred in the previously sustained pattern of decrease (3,4), although this break was followed in subsequent years by even greater decreases (5,6). In 2017, the total number, rate, and ratio of reported abortions reached historic lows, followed by 1%-2% increases across all measures from 2017 to 2018 (5). Nonetheless, despite the overall decreases, abortion incidence and practices have varied over the years and continue to vary across subpopulations (7-11), highlighting the need for continued surveillance.

#### **Methods**

#### **Description of the Surveillance System**

Each year, CDC requests aggregated data from the central health agencies of the 50 states, the District of Columbia, and New York City to document the number and characteristics of women obtaining legal induced abortions in the United States. Not all persons who obtain abortions identify as women; the term "women" has been maintained in this report to be consistent with the collection and reporting of denominator data used to calculate abortion rates and ratios. This report contains data voluntarily reported to CDC as of April 9, 2021. For the purpose of surveillance, legal induced abortion is defined as an intervention performed within the limits of state law by a licensed clinician (e.g., a physician, nurse-midwife, nurse practitioner, or physician assistant) intended to terminate a suspected or known intrauterine pregnancy and that does not result in a live birth. All abortions in this report are considered to be legally induced unless stated otherwise.

In most states and jurisdictions, collection of abortion data is facilitated by a legal requirement for hospitals, facilities, or physicians to report abortions to a central health agency (12); however, reporting is not complete in all areas, including in some areas with reporting requirements (13). Because the reporting of abortion data to CDC is voluntary, many reporting areas have developed their own data collection forms and might not collect or provide all the information requested by CDC. As a result, the level of detail reported by CDC on the characteristics of women obtaining abortions might vary from year to year and by reporting area. To encourage uniform collection of data, CDC has collaborated with the National Association for Public Health Statistics and Information Systems to develop reporting standards and provide technical guidance for vital statistics personnel who collect and summarize abortion data within the United States.

#### Variables and Categorization of Data

Each year, CDC sends a suggested template to central health agencies in the United States for compilation of aggregated abortion data among women obtaining legal induced abortions. Aggregate abortion numbers, without individuallevel records, are requested for the following variables:

- Age group in years of women obtaining legal induced abortions (<15, 15–19 [age group and by individual year], 20–24, 25–29, 30–34, 35–39, or ≥40)
- Gestational age of pregnancy in completed weeks at the time of abortion (≤6, 7–20 by individual week, or ≥21)
- Race (Black, White, or other [including Asian, Pacific Islander, other races, and multiple races]), ethnicity (Hispanic or non-Hispanic), and race by ethnicity
- Method type (surgical abortion, intrauterine instillation, medical [nonsurgical] abortion, or hysterectomy/hysterotomy)
- Marital status (married [including currently married or separated] or unmarried [including never married, widowed, or divorced])
- Number of previous live births (zero, one, two, three, or four or more)
- Number of previous induced abortions (zero, one, two, or three or more)
- Residence (the state, jurisdiction, territory, or foreign country in which the women obtaining the abortion lived, or, if additional details are unavailable, in-reporting area versus out-of-reporting area)

In addition, the template provided by CDC requests that aggregate numbers for certain variables be cross-tabulated by a second variable. The cross-tabulations presented in this report include weeks of gestation separately by method type, by age group, and by race/ethnicity. Beginning with 2014 data, instead of reporting the clinicians' estimates of gestational age or estimates of gestational age based on last menstrual period, some areas have reported "probable postfertilization age," "clinician's estimate of gestation based on date of conception," and "probable gestational age" to CDC. To ensure consistency between data reported as postfertilization age and the data collection practices for gestational age recommended by CDC's National Center for Health Statistics (14), 2 weeks were added to probable postfertilization age. This method was used to account for time after last menstrual period until ovulation in a standard 28-day cycle because fertilization occurs around the time of ovulation (15). No modifications were made to data reported as clinician's estimate of gestational age based on date of conception or data reported as probable gestational age.

In this report, medical and surgical abortions are further categorized by gestational age when available in the categories reported by CDC. Early medical abortion is defined as the administration of medications (typically mifepristone followed by misoprostol) to induce an abortion at  $\leq 9$  completed weeks' gestation consistent with the current Food and Drug Administration (FDA) labeling for mifepristone (implemented in 2016) (16). CDC collects information only on the estimated number of weeks (not days) of gestation and acknowledges the conventional use of completed weeks of gestation to describe pregnancy duration; therefore, CDC's category of  $\leq 9$  weeks' gestation includes abortions through 9 weeks and 6 days. Medications (typically serial prostaglandins, sometimes administered after mifepristone) may also be used to induce an abortion at >9 weeks' gestation. Surgical abortions, which include uterine aspiration (i.e., dilation and curettage, aspiration curettage, suction curettage, manual vacuum aspiration, menstrual extraction, or sharp curettage) and dilation and evacuation procedures, are categorized as having been performed at  $\leq 13$  weeks' gestation or at >13 weeks' gestation because of differences in surgical technique at these gestational ages (17). Finally, because intrauterine instillations are unlikely to be performed early in gestation (18), abortions reported to have been performed by intrauterine instillation at ≤12 weeks' gestation are excluded from calculation of the percentage of abortions by known method type and are grouped with unknown type. The cutoff of  $\leq 12$  weeks was selected because this procedure is unlikely to be performed at earlier gestational ages.

#### **Measures of Abortion**

Four measures of abortion are presented in this report: 1) the number of abortions in a given population, 2) the percentage of abortions among women by selected characteristics, 3) the

abortion rate (number of abortions per 1,000 women within a given population), and 4) the abortion ratio (number of abortions per 1,000 live births within a given population). Abortion rates adjust for differences in population size. Abortion ratios measure the relative number of pregnancies in a population that end in abortion compared with live birth.

The U.S. Census Bureau estimates of the resident female population were used as the denominator for calculating abortion rates (19-28). Overall abortion rates were calculated from the population of women aged 15-44 years living in the reporting areas that provided continuously reported data. For adolescents aged <15 years, abortion rates were calculated using the number of adolescents aged 13-14 years; for women aged ≥40 years, abortion rates were calculated using the number of women aged 40-44 years. For the calculation of abortion ratios, live birth data were obtained from CDC natality files and included births to women of all ages living in the reporting areas that provided abortion data (29,30). For calculation of the total abortion rates and total ratios only, women with unknown data on selected characteristics (e.g., age, race/ ethnicity, and marital status) were distributed according to the distribution of abortions among those with known information on the characteristic. For calculation of totals only, abortions for women with an unknown gestational age of pregnancy but known method type were distributed according to the distribution of abortions among those with known information on method type by gestational age to the following categories: surgical, ≤13 weeks' gestation; surgical, >13 weeks' gestation; medical ≤9 weeks' gestation; and medical >9 weeks' gestation.

#### **Data Presentation and Analysis**

This report provides aggregate and reporting area-specific abortion numbers, rates, and ratios for the 49 areas that reported to CDC for 2019, which excluded California, Maryland, and New Hampshire. In addition, this report describes characteristics of women who obtained abortions in 2019. The data in this report are presented by the reporting area in which the abortions were performed.

The completeness and quality of data received vary by year and by variable; this report only describes the characteristics of women obtaining abortions in reporting areas that met CDC reporting standards (i.e., reported at least 20 abortions overall, provided data categorized in accordance with requested variables, and had <15% unknown values for a given characteristic). Cells with a value in the range of 1–4 or cells that would allow for calculation of these values have been suppressed in this report to maintain confidentiality in tables presented by reporting area of occurrence. Trends in the number, rate, and ratio of reported abortions and annual data are presented for the 48 areas that reported every year during 2010–2019. The percentage change in abortion measures from the most recent past year (2018 to 2019) and during the 10-year period of analysis (2010 to 2019) were calculated for these 48 reporting areas.

Trends are also reported for abortions by age group, weeks of gestation, and early medical abortions (≤9 completed weeks' gestation). Annual data are presented for areas that met reporting standards every year during 2010-2019; the percentage change was calculated from the beginning to the end of the 10-year period of analysis (2010-2019), in 5-year increments from the beginning to the end of the first and second halves of this period (2010-2014 and 2015-2019), and from the most recent past year (2018 to 2019). Consistent with previous reports (5), key findings for trends are presented to highlight observed changes over time and differences between groups. Trends for early medical abortions are reported to monitor any changes in clinical practice that might have occurred with the accumulation of evidence on the safety and effectiveness of medical abortion past 63 days of gestation (8 completed weeks' gestation) (31), changes in professional practice guidelines published in 2013 and 2014 (32,33), and the 2016 FDA extension of the gestational age limit for the use of mifepristone for early medical abortion from 63 days to 70 days (9 completed weeks' gestation) (34). No statistical testing was performed. Comparisons do not imply statistical significance, and lack of comment regarding the difference between values does not imply that no statistically significant difference exists.

Data from reporting areas are not included in trends if the data did not meet reporting standards every year during 2010–2019. As a result, aggregate measures for 2019 in trend analyses might differ from the point estimates reported for 2019.

#### **Abortion Mortality**

CDC has reported data on abortion-related deaths periodically since information on abortion mortality first was included in the 1972 abortion surveillance report (5,35). An abortion-related death is defined as a death resulting from a direct complication of an abortion (legal or illegal), an indirect complication caused by a chain of events initiated by an abortion, or an aggravation of a preexisting condition by the physiologic or psychologic effects of abortion (36). An abortion is categorized as legal when it is performed by a licensed clinician within the limits of state law.

Since 1987, CDC has monitored abortion-related deaths through PMSS (*37*). Sources of data to identify abortion-related deaths have included state vital records; media reports,

including computerized searches of full-text newspaper and other print media databases; and individual case reports by public health agencies, including maternal mortality review committees, health care providers and provider organizations, private citizens, and citizen groups. For each death that is possibly related to abortion, CDC requests clinical records and autopsy reports. Two medical epidemiologists independently review these reports to determine the cause of death and whether the death was abortion related. Discrepancies are discussed and resolved by consensus. Each death is categorized by abortion type as legal induced, illegal induced, spontaneous, or unknown type.

This report provides PMSS data on induced abortion-related deaths that occurred in 2018, the most recent year for which PMSS data are available. Data on induced abortion-related deaths that occurred during 1972-2017 have been published (1,5,38). For 1998–2018, abortion surveillance data reported to CDC cannot be used alone to calculate national case-fatality rates for legal induced abortions (number of legal induced abortion-related deaths per 100,000 reported legal induced abortions in the United States) because eight reporting areas did not report abortion data every year during this period (Alaska, 1998-2000; California, 1998-2018; District of Columbia, 2016; Louisiana, 2005; Maryland, 2007-2018; New Hampshire, 1998-2018; Oklahoma, 1998-1999; and West Virginia, 2003-2004). Thus, denominator data for calculation of national legal induced abortion case-fatality rates were obtained from a published report by the Guttmacher Institute that includes estimated total numbers of abortions in the United States from a national survey of abortion-providing facilities (6). For 2018, the case-fatality rate was calculated using denominator data for 2017, the most recent year for which data from the Guttmacher Institute are available. Because rates determined on the basis of a numerator of <20 deaths are unstable (39), national case-fatality rates for legal induced abortion were calculated for consecutive 5-year periods during 1973-2012 and then for a consecutive 6-year period during 2013-2018.

#### Results

#### Total Abortions Reported to CDC by Occurrence

Among the 49 reporting areas that provided data for 2019, a total of 629,898 abortions were reported. Of these abortions, 625,346 (99.3%) were from 48 reporting areas that provided data every year during 2010–2019. In 2019, these continuously reporting areas had an abortion rate

of 11.4 abortions per 1,000 women aged 15-44 years and an abortion ratio of 195 abortions per 1,000 live births (Table 1). From 2018 to 2019, the total number of reported abortions increased 2% (from 614,820 total abortions), the abortion rate increased 0.9% (from 11.3 abortions per 1,000 women aged 15-44 years), and the abortion ratio increased 3% (from 189 abortions per 1,000 live births). From 2010 to 2019, the total number of reported abortions decreased 18% (from 762,755), the abortion rate decreased 21% (from 14.4 abortions per 1,000 women aged 15-44 years), and the abortion ratio decreased 13% (from 225 abortions per 1,000 live births) (Figure).

In 2019, a considerable range existed in abortion rates by reporting area of occurrence (from 0.3 to 27.2 abortions per 1,000 women aged 15–44 years in Wyoming and New York City) and abortion ratios (from 5 to 501 abortions per 1,000 live births in Wyoming and the District of Columbia) (Table 2). The

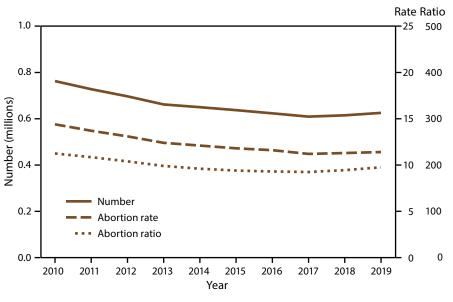
percentage of abortions obtained by out-of-state residents also varied among reporting areas (from 0.5% in Arizona to 68.7% in the District of Columbia). Overall, 0.9% of abortions were reported to CDC with unknown residence.

#### Age Group, Race/Ethnicity, and Marital Status

Among the 49 areas that reported abortion numbers by women's age for 2019, women in their 20s accounted for the majority (56.9%) of abortions (Table 3). Women aged 20-24 and 25-29 years accounted for the highest percentages of abortions (27.6% and 29.3%, respectively) and had the highest abortion rates (19.0 and 18.6 abortions per 1,000 women aged 20-24 and 25-29 years, respectively). By contrast, those in the youngest (<15 years) and oldest (≥40 years) age groups accounted for the smallest percentages of abortions (0.2% and 3.7%) and had the lowest abortion rates (0.4 and 2.7 abortions per 1,000 women aged <15 and ≥40 years). However, abortion ratios in 2019 were highest among adolescents (873 and 348 abortions per 1,000 live births among those aged <15 years and 15-19 years) and lowest among women aged 25-39 years (194, 132, and 145 abortions per 1,000 live births among those aged 25-29, 30-34, and 35-39 years, respectively).

Among the 44 reporting areas that provided data each year by women's age for 2010–2019, this pattern across age groups was stable, with the majority of abortions and the highest abortion

FIGURE. Number, rate,\* and ratio<sup>†</sup> of abortions performed, by year — selected reporting areas,<sup>§</sup> United States, 2010–2019



\* Number of abortions per 1,000 women aged 15-44 years.

<sup>†</sup> Number of abortions per 1,000 live births.

<sup>§</sup> Data are for 48 reporting areas; excludes California, District of Columbia, Maryland, and New Hampshire.

rates occurring among women aged 20-29 years and the lowest percentages of abortions and abortion rates occurring among those in the youngest and oldest age groups (Table 4). From 2010 to 2019, abortion rates decreased among all age groups, although the decreases for adolescents (60% and 50% for adolescents aged <15 and 15-19 years) were greater than the decreases for all older age groups. From 2010 to 2014, the abortion rates decreased for all age groups, and from 2015 to 2019, the abortion rates decreased or did not change for all age groups except women aged 30-34 years and  $\geq 40$  years. From 2018 to 2019, abortion rates decreased or did not change for women aged  $\leq 24$  years; however, the abortion rate increased among those aged ≥25 years. During 2010–2019, abortion ratios decreased or did not change among all age groups, except for adolescents aged <15 years. The abortion ratio decreased for all age groups from 2010 to 2014; however, from 2015 to 2019, abortion ratios only decreased for women aged  $\geq$ 35 years. From 2018 to 2019, abortion ratios increased for all age groups, except adolescents aged <15 years, for which it decreased.

Among the 47 areas that reported age by individual year among adolescents for 2019, adolescents aged 18–19 years accounted for the majority (70.2%) of adolescent abortions and had the highest adolescent abortion rates (8.6 and 12.2 abortions per 1,000 adolescents aged 18 and 19 years, respectively) (Table 5). Adolescents aged <15 years accounted for the smallest percentage of adolescent abortions (2.6%) and had the lowest adolescent abortion rate (0.4 abortions per 1,000 adolescents aged 13–14 years). In 2019, the abortion ratio for adolescents was highest among adolescents aged <15 years (853 abortions per 1,000 live births) and was lowest among adolescents aged 17–19 years (344, 358, and 294 abortions per 1,000 live births among adolescents aged 17, 18, and 19 years).

Among the 30 areas that reported race by ethnicity data for 2019, non-Hispanic White women and non-Hispanic Black women accounted for the largest percentages of all abortions (33.4% and 38.4%, respectively), and Hispanic women and non-Hispanic women in the other race category accounted for smaller percentages (21.0% and 7.2%, respectively) (Table 6). Non-Hispanic White women had the lowest abortion rate (6.6 abortions per 1,000 women) and ratio (117 abortions per 1,000 live births), and non-Hispanic Black women had the highest abortion rate (23.8 abortions per 1,000 women) and ratio (386 abortions per 1,000 live births).

Among the 42 areas that reported by marital status for 2019, 14.5% of women who obtained an abortion were married, and 85.5% were unmarried (Table 7). The abortion ratio was 46 abortions per 1,000 live births for married women and 394 abortions per 1,000 live births for unmarried women.

#### Previous Live Births and Previous Induced Abortions

Among the 45 areas that reported the number of previous live births for 2019, 40.2%, 24.5%, 20.0%, 9.2%, and 6.0% of women had zero, one, two, three, or four or more previous live births (Table 8). Among the 44 areas that reported the number of previous induced abortions for 2019, the majority of women (58.2%) had previously had no abortions, 23.8% had previously had one abortion, 10.5% had previously had two abortions, and 7.5% had previously had three or more abortions (Table 9).

#### Weeks of Gestation and Method Type

Among the 43 areas that reported gestational age at the time of abortion for 2019, 79.3% of abortions were performed at  $\leq$ 9 weeks' gestation, and nearly all (92.7%) were performed at  $\leq$ 13 weeks' gestation (Table 10). Fewer abortions were performed at 14–20 weeks' gestation (6.2%) or at  $\geq$ 21 weeks' gestation (<1.0%). Among the 34 reporting areas that provided data every year on gestational age for 2010–2019, the percentage of abortions performed at  $\leq$ 13 weeks' gestation changed negligibly, from 91.9% to 92.0% (Table 11). However, within this gestational age range, a shift occurred toward earlier gestational ages, with the percentage of abortions performed at  $\leq$ 6 weeks' gestation increasing 8% and the percentage of abortions performed at 7–9 weeks' and 10–13 weeks' gestation decreasing 0.5% and 14%, respectively.

Among the 47 areas that reported by method type for 2019 and included medical abortion on their reporting form, 49.0% of abortions were surgical abortions at  $\leq 13$  weeks' gestation, 42.3% were early medical abortions (a nonsurgical abortion at ≤9 weeks' gestation), 7.2% were surgical abortions at >13 weeks' gestation, and 1.4% were medical abortions at >9 weeks' gestation; other methods, including intrauterine instillation and hysterectomy/hysterotomy, were both uncommon (<0.1%) (Table 12). During 2010-2019, 35 reporting areas (excludes Alabama, Arizona, California, Delaware, District of Columbia, Florida, Hawaii, Illinois, Louisiana, Maine, Maryland, New Hampshire, New Mexico, Tennessee, Vermont, Wisconsin, and Wyoming) provided continuous data and included medical abortion on their reporting form. Among these 35 areas, use of early medical abortion increased 10% from 2018 to 2019 (from 37.5% of abortions to 41.1%) and 123% from 2010 to 2019 (from 18.4% of abortions to 41.1%).

Among the 42 areas that reported abortions categorized by individual weeks of gestation and method type for 2019, surgical abortion accounted for the largest percentage of abortions within every gestational age category, except ≤6 weeks' gestation (Table 13). At ≤6 weeks' gestation, surgical abortion accounted for 41.3% of abortions. Surgical abortion accounted for 52.2% of abortions at 7-9 weeks' gestation, 93.2% of abortions at 10-13 weeks' gestation, 96.9%–99.2% of abortions at 14–20 weeks' gestation, and 87.0% of abortions at ≥21 weeks' gestation. In contrast, medical abortion accounted for 58.6% of abortions at ≤6 weeks' gestation, 47.8% of abortions at 7-9 weeks' gestation, 6.8% of abortions at 10-13 weeks' gestation, 0.8%-2.3% of abortions at 14–20 weeks' gestation, and 11.6% of abortions at ≥21 weeks' gestation. For each gestational age category as applicable, abortions performed by intrauterine instillation or hysterectomy/ hysterotomy were rare (<0.1%–1.3% of abortions).

#### Weeks of Gestation by Age Group and Race/Ethnicity

In selected reporting areas, abortions that were categorized by weeks of gestation were further categorized by age and by race/ ethnicity (Table 14). In every subgroup for these characteristics, the largest percentage of abortions occurred at  $\leq 9$  weeks' gestation. In 43 reporting areas, by age, 61.3% of adolescents aged <15 years and 73.6% of adolescents aged 15–19 years obtained an abortion at  $\leq 9$  weeks' gestation, compared with  $\geq$ 78.6% among women in older age groups. Conversely, 19.8% of adolescents aged <15 years and 9.6% of adolescents aged 15–19 years obtained an abortion after 13 weeks' gestation, compared with 6.8%–7.5% for women in older age groups. In 29 reporting areas, by race/ethnicity, 76.2% of non-Hispanic Black women obtained an abortion at  $\leq$ 9 weeks' gestation, compared with 80.6%–82.4% of women in other racial/ethnic groups. Differences in abortions after 13 weeks' gestation across race/ethnicity were minimal (7.8% among non-Hispanic Black women, compared with 6.1%–7.7% among women in other racial/ethnic groups).

#### **Abortion Mortality**

Using national PMSS data (37), CDC identified two abortion-related deaths for 2018, the most recent year for which data were reviewed for abortion-related deaths (Table 15). Investigation of these cases indicated that both deaths were related to legal abortion.

The annual number of deaths related to legal induced abortion has fluctuated from year to year since 1973 (Table 15). Because of this variability and the limited number of deaths related to legal induced abortions every year, national case-fatality rates for legal abortion were calculated for consecutive 5-year periods during 1973–2012 and then for a consecutive 6-year period during 2013–2018. The national case-fatality rate for legal induced abortion for 2013–2018 was 0.41 deaths related to legal induced abortions per 100,000 reported legal abortions. This case-fatality rate was lower than the rates for the previous 5-year periods.

#### Discussion

For 2019, a total of 629,898 abortions were reported to CDC by 49 areas. Of these reporting areas, 48 submitted data every year for 2010–2019, thus providing the information necessary for consistently reporting trends. Among these 48 areas, for 2019, the abortion rate was 11.4 abortions per 1,000 women aged 15–44 years, and the abortion ratio was 195 abortions per 1,000 live births. From 2018 to 2019, the number of abortions increased 2%, the abortion rate increased 0.9%, and the abortion ratio increased 3%. Although the rate of reported abortions declined overall from 2010 to 2019, after reaching a historic low in 2017, the abortion rates increased overall between 2017 and 2019.

Approximately 18% of all pregnancies in the United States end in induced abortion (6). Multiple factors influence the incidence of abortion, including access to health care services and contraception (40-43); the availability of abortion providers (4,6,44-47); state regulations, such as mandatory waiting periods (48-50), parental involvement laws (51,52), and legal restrictions on abortion providers (53-57); and changes in the economy and the resulting impact on family planning decisions and contraceptive use (58).

Among areas that reported data continuously by age during 2010–2019, women in their 20s accounted for the majority of abortions and had the highest abortion rates, whereas adolescents aged <15 years had the lowest abortion rates, and adolescents aged <15 years and 15–19 years had the highest abortion ratios. During 2010–2019, women aged ≥40 years accounted for a relatively small proportion of reported abortions (3.4%–3.7%). However, the abortion ratio among women aged ≥40 years continues to be higher than among women aged 25–39 years. These data underscore important age differences in abortion measures.

The trends in adolescent abortions described in this report are important for monitoring trends in adolescent pregnancies in the United States. From 2010 to 2019, national birth data indicate that the birth rate for adolescents aged 15–19 years decreased 51% (*30*), and the data in this report indicate that the abortion rate for the same age group decreased 50%. These findings highlight that decreases in adolescent births in the United States have been accompanied by large decreases in adolescent abortions (*30*).

As in previous years, abortion rates and ratios differ across racial/ethnic groups. For example, in 2019, compared with non-Hispanic White women, abortion rates and ratios were 3.6 and 3.3 times higher among non-Hispanic Black women and 1.8 and 1.5 times higher among Hispanic women. Similar differences have been demonstrated in other U.S.-based studies (2,7-10,59). The factors leading to higher abortion rates among certain racial/ethnic minority groups are complex. In addition to disparities in rates of unintended pregnancies, structural factors, including unequal access to quality family planning services (60,61), economic disadvantage, and distrust of the medical system (62), might contribute to observed differences. Strategies are needed to address these broader structural inequities.

In 2019, the majority of abortions occurred early in gestation ( $\leq 9$  weeks), when the risks for complications are lowest (63–66). In addition, over the past 10 years, approximately three fourths of abortions were performed at  $\leq 9$  weeks' gestation, and this percentage increased from 74.8% in 2010 to 77.4% in 2019. Moreover, among areas that reported abortions at  $\leq 13$  weeks' gestation by individual week, the distribution of abortions by gestational age continued to shift toward earlier weeks of gestation, with the percentage of early abortions performed at  $\leq 6$  weeks' gestation increasing from 34.7% in 2010 to 37.5% in 2019. Previous research indicates that the distribution of abortions by gestational age differs by various sociodemographic characteristics (67–69).

In this report, the percentage of adolescents aged  $\leq$ 19 years who obtained abortions at >13 weeks' gestation was higher than the percentage of abortions obtained among older age groups. The gestational age when abortions are performed might be influenced by multiple factors, including state abortion restrictions, accurate estimation of gestational age, income level, age, and presence of pregnancy-related health conditions (48,59,66,68–73).

Changes in abortion practices have facilitated the trend of obtaining abortions earlier in pregnancy. Research conducted in the United States during the 1970s indicated that surgical abortion procedures performed at ≤6 weeks' gestation, compared with 7–12 weeks' gestation, were less likely to result in successful termination of the pregnancy (74). However, subsequent advances in technology (e.g., improved transvaginal ultrasonography and sensitivity of pregnancy tests) have allowed very early surgical abortions to be performed with completion rates exceeding 97% (75-78). Likewise, the development of early medical abortion regimens has allowed for abortions to be performed early in gestation, with completion rates for regimens that combine mifepristone and misoprostol reaching 96%–98% (78–81). Among those that were eligible (≤9 weeks' gestation), 53.7% were reported as early medical abortions. Moreover, among areas that reported by method type and included medical abortion on their reporting form, the percentage of all abortions performed by early medical abortion increased 123% from 2010 to 2019.

Because the annual number of deaths related to legal induced abortion is small and statistically unstable, case-fatality rates were calculated for consecutive 5-year periods during 1973– 2012 and then for a consecutive 6-year period during 2013– 2018. The national case-fatality rate for legal induced abortion for 2013–2018 was 0.41 deaths per 100,000 abortions; since the late 1970s, all rates for the preceding 5-year periods have been fewer than 1 death per 100,000 abortions, demonstrating the low risk for death associated with legal induced abortion.

#### Limitations

The findings in this report are subject to at least four limitations. First, because reporting to CDC is voluntary and reporting requirements vary by the individual reporting areas (13), CDC is unable to report the total number of abortions performed in the United States. Of the 52 areas from which CDC requested data for 2019, California, Maryland, and New Hampshire did not submit abortion data. In 2017, the most recent year for which data are available through the Guttmacher Institute's national survey of abortion-providing facilities, abortions performed in these states accounted for

approximately 19% of all abortions in the United States (6). In addition, New Jersey did not have abortion reporting requirements to a centralized health agency during the period covered in this report (12), which potentially affects the representativeness of data provided to CDC. Some reporting areas (the District of Columbia and Wyoming) implemented new legislation that could improve reporting of 2019 abortion data. Nonetheless, even in reporting areas that legally require clinicians to submit a report for every abortion they perform, enforcement of this requirement varies.

Second, many states use abortion reporting forms that differ from the technical guidance that CDC developed in collaboration with the National Association for Public Health Statistics and Information Systems. Consequently, some reporting areas do not collect all variables requested by CDC (e.g., age and race/ethnicity) or do not report the data in a manner consistent with this guidance (e.g., gestational age). Missing demographic information can reduce the extent to which the statistics in this report represent women who have had abortions. Findings in this report on the age of women seeking abortions were generally similar to previously published data from Guttmacher Institute's national survey of abortion patients in 2014, although the percentage of abortions among non-Hispanic Black women was lower and among Hispanic women was higher compared with data provided to CDC (82). Differences might be attributable to the fact that only 30 reporting areas reported race/ethnicity data to CDC that met CDC's reporting standards. Some areas that either do not report to CDC (e.g., California) or do not report race/ethnicity data (e.g., Illinois) have sufficiently large populations of racial/ethnic minority groups that the absence of data from these areas likely reduces the representativeness of CDC data for these variables. In addition, some areas collect gestational age data that are based on estimated date of conception or probable postfertilization age, which are not consistent with medical conventions for gestational age reporting. Without medical guidance on how to report these data, the validity and reliability of gestational age for these reporting areas is uncertain.

Third, abortion data are compiled and reported to CDC by the central health agency of the reporting area in which the abortion was performed rather than the reporting area in which the person lived. Thus, the available population (19-28) and birth data (29,30), which are organized by the states in which women live, might differ from the population of women who undergo abortions in a given reporting area. This likely results in an overestimation of abortions for reporting areas in which a higher percentage of abortions are obtained by out-of-state residents and an underestimation of abortions for reporting areas where residents more frequently obtain abortions out of state. Limited abortion services, stringent regulatory requirements for obtaining an abortion, or geographic proximity to services in another state might influence where women obtain abortion services (83).

Finally, CDC reporting of sociodemographic characteristics of women obtaining abortions is limited to data collected on jurisdiction reporting forms. Therefore, examining additional demographic variables (e.g., socioeconomic status) is not possible.

#### **Public Health Implications**

Ongoing surveillance of legal induced abortion is important for several reasons. First, abortion surveillance can be used to help evaluate programs aimed at promoting equitable access to patient-centered contraceptive care in the United States to reduce unintended pregnancies. Cost, inadequate provider reimbursement and training, insufficient patientcentered counseling, lack of youth-friendly services, and low client awareness of available contraceptive methods are reported barriers to accessing contraception (40-42,84-90). Reducing these barriers might help ensure equitable access to patient-centered contraceptive care and promote equitable reproductive health in the United States (91).

Second, routine abortion surveillance is needed to assess trends in clinical practice patterns over time. Information in this report on the number of abortions performed through different methods (e.g., medical or surgical) and at different gestational ages provides the denominator data that are necessary for analyses of the relative safety of abortion practices (*38*). Finally, information on the number of pregnancies ending in abortion is needed in conjunction with data on births and fetal losses to estimate the number of pregnancies in the United States and determine rates for various outcomes of public health importance (e.g., adolescent pregnancies) (*11*).

#### **Conflicts of Interest**

All authors have completed and submitted the International Committee of Medical Journal Editors form for disclosure of potential conflicts of interest. No potential conflicts of interest were disclosed.

#### References

- Gamble SB, Strauss LT, Parker WY, Cook DA, Zane SB, Hamdan S; CDC. Abortion surveillance—United States, 2005. MMWR Surveill Summ 2008;57(No. SS-13). PMID:19037196
- Jones RK, Kost K, Singh S, Henshaw SK, Finer LB. Trends in abortion in the United States. Clin Obstet Gynecol 2009;52:119–29. PMID:19407518 https://doi.org/10.1097/GRF.0b013e3181a2af8f
- Pazol K, Zane SB, Parker WY, Hall LR, Berg C, Cook DA; CDC. Abortion surveillance—United States, 2008. MMWR Surveill Summ 2011;60(No. SS-15). PMID:22108620

- Jones RK, Kooistra K. Abortion incidence and access to services in the United States, 2008. Perspect Sex Reprod Health 2011;43:41–50. PMID:21388504 https://doi.org/10.1363/4304111
- Kortsmit K, Jatlaoui TC, Mandel MG, et al. Abortion surveillance— United States, 2018. MMWR Surveill Summ 2020;69(No. SS-7). PMID:33237897 https://doi.org/10.15585/mmwr.ss6907a1
- 6. Jones RK, Witwer E, Jerman J. Abortion incidence and service availability in the United States, 2017. New York, NY: Guttmacher Institute; 2019. https://www.guttmacher.org/report/ abortion-incidence-service-availability-us-2017
- Henshaw SK, Silverman J. The characteristics and prior contraceptive use of U.S. abortion patients. Fam Plann Perspect 1988;20:158–68. PMID:3243346 https://doi.org/10.2307/2135791
- Jones RK, Darroch JE, Henshaw SK. Patterns in the socioeconomic characteristics of women obtaining abortions in 2000–2001. Perspect Sex Reprod Health 2002;34:226–35. PMID:12392215 https://doi. org/10.2307/3097821
- Jones RK, Kavanaugh ML. Changes in abortion rates between 2000 and 2008 and lifetime incidence of abortion. Obstet Gynecol 2011;117:1358–66. PMID:21606746 https://doi.org/10.1097/AOG.0b013e31821c405e
- Jones RK, Jerman J. Population group abortion rates and lifetime incidence of abortion: United States, 2008–2014. Am J Public Health 2017;107:1904–9. PMID:29048970 https://doi.org/10.2105/ AJPH.2017.304042
- Maddow-Zimet I, Kost K. Pregnancies, births and abortions in the United States, 1973–2017: national and state trends by age. New York, NY: Guttmacher Institute; 2021. https://www.guttmacher.org/report/ pregnancies-births-abortions-in-united-states-1973-2017
- 12. Guttmacher Institute. Abortion reporting requirements. New York, NY: Guttmacher Institute; 2021. https://www.guttmacher.org/state-policy/ explore/abortion-reporting-requirements
- Saul R. Abortion reporting in the United States: an examination of the federal-state partnership. Fam Plann Perspect 1998;30:244–7. PMID:9782049 https://doi.org/10.2307/2991612
- 14. National Center for Health Statistics. Guide to completing the facility worksheets for the certificate of live birth and report of fetal death. Hyattsville, MD: US Department of Health and Human Services, CDC, National Center for Health Statistics; 2016. https://www.cdc.gov/nchs/ data/dvs/GuidetoCompleteFacilityWks.pdf
- Fritz MA, Speroff L. Clinical gynecologic endocrinology and infertility. Philadelphia, PA: Wolters Kluwer Health; 2012.
- 16. Mifeprex (mifepristone) [Package insert]. New York, NY: Danco Laboratories; 2016.
- Paul M, Lichtenberg ES, Borgatta L, Grimes DA, Stubblefield PG, Creinin MD. Management of unintended and abnormal pregnancy: comprehensive abortion care. Oxford, England: Blackwell Publishing Ltd.; 2009.
- Lichtman AS, Brenner P, Mishell DR Jr. Intrauterine administration of prostaglandin F2alpha as an outpatient procedure for termination of early pregnancy. Contraception 1974;9:403–8. PMID:4442283 https:// doi.org/10.1016/0010-7824(74)90083-3
- CDC. Bridged-race population estimates, April 1, 2010. [File census\_0401\_2010.sas7bdat.zip]. Hyattsville, MD: US Department of Health and Human Services, CDC, National Center for Health Statistics; 2011. https://www.cdc.gov/nchs/nvss/bridged\_race/data\_ documentation.htm#april2010
- 20. CDC. Postcensal estimates of the resident population of the United States as of July 1, 2011, by year, state and county, age, bridged race, sex, and Hispanic origin (Vintage 2011). [File pcen\_v2011\_y11. sas7bdat]. Hyattsville, MD: US Department of Health and Human Services, CDC, National Center for Health Statistics; 2012. https:// www.cdc.gov/nchs/nvss/bridged\_race/data\_documentation. htm#vintage2011

- 21. CDC. Postcensal estimates of the resident population of the United States as of July 1, 2012, by year, state and county, age, bridged race, sex, and Hispanic origin (Vintage 2012) [File pcen\_v2012\_y12. sas7bdat]. Hyattsville, MD: US Department of Health and Human Services, CDC, National Center for Health Statistics; 2013. https:// www.cdc.gov/nchs/nvss/bridged\_race/data\_documentation. htm#vintage2012
- 22. CDC. Postcensal estimates of the resident population of the United States as of July 1, 2013, by year, state and county, age, bridged race, sex, and Hispanic origin (Vintage 2013) [File pcen\_v2013\_y13. sas7bdat]. Hyattsville, MD: US Department of Health and Human Services, CDC, National Center for Health Statistics; 2014. https:// www.cdc.gov/nchs/nvss/bridged\_race/data\_documentation. htm#vintage2013
- 23. CDC. Postcensal estimates of the resident population of the United States as of July 1, 2014, by year, state and county, age, bridged race, sex, and Hispanic origin (Vintage 2014). [File pcen\_v2014\_y14. sas7bdat]. Hyattsville, MD: US Department of Health and Human Services, CDC, National Center for Health Statistics; 2015. http://www. cdc.gov/nchs/nvss/bridged\_race/data\_documentation.htm#vintage2014
- 24. CDC. Postcensal estimates of the resident population of the United States as of July 1, 2015, by year, state and county, age, bridged race, sex, and Hispanic origin (Vintage 2015). [File pcen\_v2015\_y15. sas7bdat]. Hyattsville, MD: US Department of Health and Human Services, CDC, National Center for Health Statistics; 2016. https:// www.cdc.gov/nchs/nvss/bridged\_race/data\_documentation. htm#vintage2015
- 25. CDC. Postcensal estimates of the resident population of the United States as of July 1, 2016, by year, state and county, age, bridged race, sex, and Hispanic origin (Vintage 2016). [File pcen\_v2016\_y16. sas7bdat]. Hyattsville, MD: US Department of Health and Human Services, CDC, National Center for Health Statistics; 2017. https:// www.cdc.gov/nchs/nvss/bridged\_race/data\_documentation. htm#Vintage2016
- 26. CDC. Postcensal estimates of the resident population of the United States as of July 1, 2017, by year, state and county, age, bridged race, sex, and Hispanic origin (Vintage 2017). [File pcen\_v2017\_y17. sas7bdat]. Hyattsville, MD: US Department of Health and Human Services, CDC, National Center for Health Statistics; 2018. https:// www.cdc.gov/nchs/nvss/bridged\_race/data\_documentation. htm#Vintage2017
- 27. CDC. Postcensal estimates of the resident population of the United States as of July 1, 2018, by year, state and county, age, bridged race, sex, and Hispanic origin (Vintage 2018). [File pcen\_v2018\_y18. sas7bdat]. Hyattsville, MD: US Department of Health and Human Services, CDC, National Center for Health Statistics; 2019. https:// www.cdc.gov/nchs/nvss/bridged\_race/data\_documentation. htm#Vintage2018
- 28. CDC. Postcensal estimates of the resident population of the United States as of July 1, 2019, by year, state and county, age, bridged race, sex, and Hispanic origin (Vintage 2019). [File pcen\_v2019\_y19. sas7bdat]. Hyattsville, MD: US Department of Health and Human Services, CDC, National Center for Health Statistics; 2020. https:// www.cdc.gov/nchs/nvss/bridged\_race/data\_documentation. htm#Vintage2019
- CDC. Natality files. Hyattsville, MD: US Department of Health and Human Services, CDC, National Center for Health Statistics. https:// wonder.cdc.gov/Natality.html
- Martin JA, Hamilton BE, Osterman MJK, Driscoll AK. Births: final data for 2019. Natl Vital Stat Rep 2021;70:1–51. PMID:33814033
- Winikoff B, Dzuba IG, Chong E, et al. Extending outpatient medical abortion services through 70 days of gestational age. Obstet Gynecol 2012;120:1070–6. PMID:23090524 https://doi.org/10.1097/ AOG.0b013e31826c315f

- 32. National Abortion Federation. 2013 clinical policy guidelines. Washington, DC: National Abortion Federation; 2013. https://www.prochoice.org/ pubs\_research/publications/documents/2013NAFCPGsforweb.pdf
- Creinin M, Grossman DA. Medical management of first-trimester abortion. Contraception 2014;89:148–61. PMID:24795934 https:// doi.org/10.1016/j.contraception.2014.01.016
- 34. Food and Drug Administration. Mifeprex (mifepristone) information. Silver Spring, MD: US Department of Health and Human Services, Food and Drug Administration; 2016. https://www.fda.gov/Drugs/ DrugSafety/PostmarketDrugSafetyInformationforPatientsandProviders/ ucm111323.htm
- 35. CDC. Abortion surveillance, 1972. Atlanta, GA: US Department of Health, Education, and Welfare, Public Health Service, CDC; 1974.
- CDC. Abortion surveillance, 1977. Atlanta, GA: US Department of Health, Education, and Welfare, Public Health Service, CDC; 1979.
- 37. CDC. Pregnancy Mortality Surveillance System. Atlanta, GA: US Department of Health and Human Services, CDC; 2020. https://www. cdc.gov/reproductivehealth/maternal-mortality/pregnancy-mortalitysurveillance-system.htm
- Zane S, Creanga AA, Berg CJ, et al. Abortion-related mortality in the United States: 1998–2010. Obstet Gynecol 2015;126:258–65. PMID:26241413 https://doi.org/10.1097/AOG.00000000000945
- 39. Hoyert DL. Maternal mortality and related concepts. Vital Health Stat 3 2007;33:1–13. PMID:17460868
- Peipert JF, Madden T, Allsworth JE, Secura GM. Preventing unintended pregnancies by providing no-cost contraception. Obstet Gynecol 2012;120:1291–7. PMID:23168752 https://doi.org/10.1097/ AOG.0b013e318273eb56
- 41. Biggs MA, Rocca CH, Brindis CD, Hirsch H, Grossman D. Did increasing use of highly effective contraception contribute to declining abortions in Iowa? Contraception 2015;91:167–73. PMID:25465890 https://doi.org/10.1016/j.contraception.2014.10.009
- 42. Ricketts S, Klingler G, Schwalberg R. Game change in Colorado: widespread use of long-acting reversible contraceptives and rapid decline in births among young, low-income women. Perspect Sex Reprod Health 2014;46:125–32. PMID:24961366 https://doi.org/10.1363/46e1714
- 43. Roth LP, Sanders JN, Simmons RG, Bullock H, Jacobson E, Turok DK. Changes in uptake and cost of long-acting reversible contraceptive devices following the introduction of a new low-cost levonorgestrel IUD in Utah's Title X clinics: a retrospective review. Contraception 2018;98:63–8. PMID:29574095 https://doi.org/10.1016/j.contraception.2018.03.029
- 44. Jones RK, Jerman J. Abortion incidence and service availability in the United States, 2011. Perspect Sex Reprod Health 2014;46:3–14. PMID:24494995 https://doi.org/10.1363/46e0414
- 45. Finer LB, Henshaw SK. Abortion incidence and services in the United States in 2000. Perspect Sex Reprod Health 2003;35:6–15. PMID:12602752
- 46. Henshaw SK. Abortion incidence and services in the United States, 1995–1996. Fam Plann Perspect 1998;30:263–70, 287. PMID:9859016 https://doi.org/10.2307/2991501
- 47. Quast T, Gonzalez F, Ziemba R. Abortion facility closings and abortion rates in Texas. Inquiry 2017;54:46958017700944. PMID:28351188 https://doi.org/10.1177/0046958017700944
- 48. Joyce TJ, Henshaw SK, Dennis A, Finer LB, Blanchard K. The impact of state mandatory counseling and waiting period laws on abortion: a literature review. New York, NY: Guttmacher Institute; 2009. https:// www.guttmacher.org/pubs/MandatoryCounseling.pdf
- 49. Sanders JN, Conway H, Jacobson J, Torres L, Turok DK. The longest wait: examining the impact of Utah's 72-hour waiting period for abortion. Womens Health Issues 2016;26:483–7. PMID:27502901 https://doi.org/10.1016/j.whi.2016.06.004

- 50. Ely G, Polmanteer RSR, Caron A. Access to abortion services in Tennessee: does distance traveled and geographic location influence return for a second appointment as required by the mandatory waiting period policy? Health Soc Work 2019;44:13–21. PMID:30561624 https://doi.org/10.1093/hsw/hly039
- 51. Dennis A, Henshaw SK, Joyce TJ, Finer LB, Blanchard K. The impact of laws requiring parental involvement for abortion: a literature review. New York, NY: Guttmacher Institute; 2009. https://www.guttmacher. org/pubs/ParentalInvolvementLaws.pdf
- Ramesh S, Zimmerman L, Patel A. Impact of parental notification on Illinois minors seeking abortion. J Adolesc Health 2016;58:290–4. PMID:26794433 https://doi.org/10.1016/j.jadohealth.2015.11.004
- Grossman D, Baum S, Fuentes L, et al. Change in abortion services after implementation of a restrictive law in Texas. Contraception 2014;90:496–501. PMID:25128413 https://doi.org/10.1016/j.contraception.2014.07.006
- 54. Joyce T. The supply-side economics of abortion. N Engl J Med 2011;365:1466–9. PMID:22010912 https://doi.org/10.1056/ NEJMp1109889
- 55. Grossman D, White K, Hopkins K, Potter JE. Change in distance to nearest facility and abortion in Texas, 2012 to 2014. JAMA 2017;317:437–9. PMID:28114666 https://doi.org/10.1001/ jama.2016.17026
- 56. White K, Baum SE, Hopkins K, Potter JE, Grossman D. Change in second-trimester abortion after implementation of a restrictive state law. Obstet Gynecol 2019;133:771–9. PMID:30870293 https://doi. org/10.1097/AOG.00000000003183
- Jones RK, Ingerick M, Jerman J. Differences in abortion service delivery in hostile, middle-ground, and supportive states in 2014. Womens Health Issues 2018;28:212–8. PMID:29339010 https://doi. org/10.1016/j.whi.2017.12.003
- 58. Guttmacher İnstitute. A real-time look at the impact of the recession on women's family planning and pregnancy decisions. New York, NY: Guttmacher Institute; 2009. https://www.guttmacher.org/pubs/ RecessionFP.pdf
- Jones RK, Jerman J. Characteristics and circumstances of U.S. women who obtain very early and second-trimester abortions. PLoS One 2017;12:e0169969. PMID:28121999 https://doi.org/10.1371/journal. pone.0169969
- 60. Dehlendorf C, Rodriguez MI, Levy K, Borrero S, Steinauer J. Disparities in family planning. Am J Obstet Gynecol 2010;202:214–20. PMID:20207237 https://doi.org/10.1016/j.ajog.2009.08.022
- 61. Pazol K, Robbins CL, Black LI, et al. Receipt of selected preventive health services for women and men of reproductive age—United States, 2011–2013. MMWR Surveill Summ 2017;66(No. SS-20). PMID:29073129 https://doi.org/10.15585/mmwr.ss6620a1
- 62. Dehlendorf C, Harris LH, Weitz TA. Disparities in abortion rates: a public health approach. Am J Public Health 2013;103:1772–9. PMID:23948010 https://doi.org/10.2105/AJPH.2013.301339
- 63. Buehler JW, Schulz KF, Grimes DA, Hogue CJ. The risk of serious complications from induced abortion: do personal characteristics make a difference? Am J Obstet Gynecol 1985;153:14–20. PMID:4036997 https://doi.org/10.1016/0002-9378(85)90582-4
- 64. Ferris LE, McMain-Klein M, Colodny N, Fellows GF, Lamont J. Factors associated with immediate abortion complications. CMAJ 1996;154:1677–85. PMID:8646655
- 65. Bartlett LA, Berg CJ, Shulman HB, et al. Risk factors for legal induced abortion-related mortality in the United States. Obstet Gynecol 2004;103:729–37. PMID:15051566 https://doi.org/10.1097/01. AOG.0000116260.81570.60
- 66. Lichtenberg ES, Paul M; Society of Family Planning. Surgical abortion prior to 7 weeks of gestation. Contraception 2013;88:7–17. PMID:23574709 https://doi.org/10.1016/j.contraception.2013.02.008
- Foster DG, Kimport K. Who seeks abortions at or after 20 weeks? Perspect Sex Reprod Health 2013;45:210–8. PMID:24188634 https:// doi.org/10.1363/4521013

- Jones RK, Finer LB. Who has second-trimester abortions in the United States? Contraception 2012;85:544–51. PMID:22176796 https://doi. org/10.1016/j.contraception.2011.10.012
- 69. Kiley JW, Yee LM, Niemi CM, Feinglass JM, Simon MA. Delays in request for pregnancy termination: comparison of patients in the first and second trimesters. Contraception 2010;81:446–51. PMID:20399953 https://doi.org/10.1016/j.contraception.2009.12.021
- 70. Drey EA, Foster DG, Jackson RA, Lee SJ, Cardenas LH, Darney PD. Risk factors associated with presenting for abortion in the second trimester. Obstet Gynecol 2006;107:128–35. PMID:16394050 https:// doi.org/10.1097/01.AOG.0000189095.32382.d0
- Finer LB, Frohwirth LF, Dauphinee LA, Singh S, Moore AM. Timing of steps and reasons for delays in obtaining abortions in the United States. Contraception 2006;74:334–44. PMID:16982236 https://doi. org/10.1016/j.contraception.2006.04.010
- 72. Goyal V, Wallace R, Dermish AI, et al. Factors associated with abortion at 12 or more weeks gestation after implementation of a restrictive Texas law. Contraception 2020;102:314–7. PMID:32592799 https://doi. org/10.1016/j.contraception.2020.06.007
- 73. Janiak E, Kawachi I, Goldberg A, Gottlieb B. Abortion barriers and perceptions of gestational age among women seeking abortion care in the latter half of the second trimester. Contraception 2014;89:322–7. PMID:24332434 https://doi.org/10.1016/j.contraception.2013.11.009
- 74. Kaunitz AM, Rovira EZ, Grimes DA, Schulz KF. Abortions that fail. Obstet Gynecol 1985;66:533–7. PMID:4047543
- Creinin MD, Edwards J. Early abortion: surgical and medical options. Curr Probl Obstet Gynecol Fertil 1997;20:1–32.
- 76. Edwards J, Carson SA. New technologies permit safe abortion at less than six weeks' gestation and provide timely detection of ectopic gestation. Am J Obstet Gynecol 1997;176:1101–6. PMID:9166176 https://doi.org/10.1016/S0002-9378(97)70410-1
- 77. Paul ME, Mitchell CM, Rogers AJ, Fox MC, Lackie EG. Early surgical abortion: efficacy and safety. Am J Obstet Gynecol 2002;187:407–11. PMID:12193934 https://doi.org/10.1067/mob.2002.123898
- Baldwin MK, Bednarek PH, Russo J. Safety and effectiveness of medication and aspiration abortion before or during the sixth week of pregnancy: A retrospective multicenter study. Contraception 2020;102:13–7. PMID:32298713 https://doi.org/10.1016/j.contraception.2020.04.004
- 79. Kapp N, Baldwin MK, Rodriguez MI. Efficacy of medical abortion prior to 6 gestational weeks: a systematic review. Contraception 2018;97:90–9. PMID:28935220 https://doi.org/10.1016/j.contraception.2017.09.006
- Kapp N, Eckersberger E, Lavelanet A, Rodriguez MI. Medical abortion in the late first trimester: a systematic review. Contraception 2019;99:77–86. PMID:30444970 https://doi.org/10.1016/j.contraception.2018.11.002
- Nippita S, Paul M. Abortion. In: Hatcher R, Nelson A, Trussell J, et al., eds. Contraceptive technology. 21st ed. New York, NY: Ayer Company Publishers, Inc.; 2018:779–827.
- 82. Jerman J, Jones RK, Onda T. Characteristics of U.S. abortion patients in 2014 and changes since 2008. New York, NY: Guttmacher Institute; 2016. https://www.guttmacher.org/sites/default/files/report\_pdf/ characteristics-us-abortion-patients-2014.pdf
- Jerman J, Frohwirth L, Kavanaugh ML, Blades N. Barriers to abortion care and their consequences for patients traveling for services: qualitative findings from two states. Perspect Sex Reprod Health 2017;49:95–102. PMID:28394463 https://doi.org/10.1363/psrh.12024
- 84. Goyal V, Canfield C, Aiken ARA, Dermish A, Potter JE. Postabortion contraceptive use and continuation when long-acting reversible contraception is free. Obstet Gynecol 2017;129:655–62. PMID:28277358 https://doi.org/10.1097/AOG.0000000000001926
- 85. Gyllenberg FK, Saloranta TH, But A, Gissler M, Heikinheimo O. Induced abortion in a population entitled to free-of-charge long-acting reversible contraception. Obstet Gynecol 2018;132:1453–60. PMID:30399102 https://doi.org/10.1097/AOG.000000000002966

- Biggs MA, Taylor D, Upadhyay UD. Role of insurance coverage in contraceptive use after abortion. Obstet Gynecol 2017;130:1338–46. PMID:29112661 https://doi.org/10.1097/AOG.00000000002361
- 87. Boulet SL, D'Angelo DV, Morrow B, et al. Contraceptive use among nonpregnant and postpartum women at risk for unintended pregnancy, and female high school students, in the context of Zika preparedness— United States, 2011–2013 and 2015. MMWR Morb Mortal Wkly Rep 2016;65:780–7. PMID:27490117 https://doi.org/10.15585/mmwr. mm6530e2
- Kumar N, Brown JD. Access barriers to long-acting reversible contraceptives for adolescents. J Adolesc Health 2016;59:248–53. PMID:27247239 https://doi.org/10.1016/j.jadohealth.2016.03.039
- Parks C, Peipert JF. Eliminating health disparities in unintended pregnancy with long-acting reversible contraception (LARC). Am J Obstet Gynecol 2016;214:681–8. PMID:26875950 https://doi. org/10.1016/j.ajog.2016.02.017
- Klein DA, Berry-Bibee EN, Keglovitz Baker K, Malcolm NM, Rollison JM, Frederiksen BN. Providing quality family planning services to LGBTQIA individuals: a systematic review. Contraception 2018;97:378–91. PMID:29309754 https://doi.org/10.1016/j.contraception.2017.12.016
- 91. Holt K, Reed R, Crear-Perry J, Scott C, Wulf S, Dehlendorf C. Beyond same-day long-acting reversible contraceptive access: a person-centered framework for advancing high-quality, equitable contraceptive care. Am J Obstet Gynecol 2020;222(4S):878.e1, 878.e6. PMID:31809706 https://doi.org/10.1016/j.ajog.2019.11.1279

	Selected reporting areas§	Continuously re	sly reporting areas <sup>¶</sup>		
Year	No.	No. (%)**	Rate	Ratio	
2010	765,651	762,755 (99.6)	14.4	225	
2011	730,322	727,554 (99.6)	13.7	217	
2012	699,202	696,587 (99.6)	13.1	208	
2013	664,435	661,874 (99.6)	12.4	198	
2014	652,639	649,849 (99.6)	12.1	192	
2015	638,169	636,902 (99.8)	11.8	188	
2016	623,471	623,471 (100.0)	11.6	186	
2017	612,719	609,095 (99.4)	11.2	185	
2018	619,591	614,820 (99.2)	11.3	189	
2019	629,898	625,346 (99.3)	11.4	195	

 TABLE 1. Number, percentage, rate,\* and ratio<sup>†</sup> of reported abortions — selected reporting areas, United States, 2010–2019

\* Number of abortions per 1,000 women aged 15–44 years.

<sup>+</sup> Number of abortions per 1,000 live births.

<sup>§</sup> For each given year, excludes reporting areas that did not report that year's abortion numbers to CDC: California (2010–2019), District of Columbia (2016), Maryland (2010–2019), and New Hampshire (2010–2019).

<sup>¶</sup> For all years, excludes reporting areas that did not report abortion numbers every year during the period of analysis (2010–2019): California, District of Columbia, Maryland, and New Hampshire.

\*\* Abortions from areas that reported every year during 2010–2019 as a percentage of all reported abortions for a given year.

	Abortio	ns reported by area of occu	rrence**	Abortions obtained by out-of-state residents	
State/Area	No.	Rate	Ratio	No. (%)	
Alabama	6,009	6.3	103	1,040 (17.3)	
Alaska	1,270	8.8	129	19 (1.5)	
Arizona	13,097	9.4	165	67 (0.5)	
Arkansas	2,963	5.1	81	338 (11.4)	
Colorado	9,002	7.6	143	946 (10.5)	
Connecticut	9,202	13.7	269	334 (3.6)	
Delaware	2,042	11.3	193	277 (13.6)	
District of Columbia	4,552	23.9	501	3,126 (68.7)	
Florida	71,914	18.5	327	2,256 (3.1)	
Georgia	36,907	16.9	292	6,500 (17.6)	
Hawaii	2,003	7.6	119	49 (2.4)	
Idaho	1,513	4.4	69	78 (5.2)	
Illinois	46,517	18.6	332	7,534 (16.2)	
Indiana	7,637	5.8	94	618 (8.1)	
lowa	3,566	6.0	95	490 (13.7)	
Kansas	6,894	12.3	195	3,372 (48.9)	
Kentucky	3,664	4.3	69	643 (17.5)	
Louisiana	8,144	8.8	138	1,358 (16.7)	
Maine		8.7	172		
	2,021		269	107 (5.3)	
Massachusetts	18,593	13.3		631 (3.4) 1 435 (5.2)	
Michigan	27,339	14.6	253	1,435 (5.2)	
Minnesota	9,940	9.2	151	888 (8.9)	
Mississippi	3,194	5.5	87	335 (10.5)	
Missouri	1,471	1.2	20	128 (8.7)	
Montana	1,568	8.0	142	169 (10.8)	
Nebraska	2,068	5.5	84	267 (12.9)	
Nevada	8,414	14.0	240	434 (5.2)	
New Jersey <sup>††</sup>	22,178	13.2	223	1,309 (5.9)	
New Mexico	3,942	9.9	172	939 (23.8)	
New York	78,587	20.3	355	<del>6,989 (8.9)</del>	
New York City	49,784	27.2	472	4,668 (9.4)	
New York State	28,803	14.1	248	2,321 (8.1)	
North Carolina	28,450	13.8	240	5,079 (17.9)	
North Dakota	1,121	7.6	107	289 (25.8)	
Ohio	20,102	9.1	150	1,186 (5.9)	
Oklahoma	4,995	6.4	102	407 (8.1)	
Oregon	8,688	10.5	208	795 (9.2)	
Pennsylvania	31,018	13.0	231	2,222 (7.2)	
Rhode Island	2,099	10.1	206	274 (13.1)	
South Carolina	5,101	5.2	89	312 (6.1)	
South Dakota	414	2.6	36	82 (19.8)	
Tennessee	9,719	7.3	121	1,823 (18.8)	
Texas	57,275	9.5	152	1,303 (2.3)	
Utah	2,922	4.2	62	146 (5.0)	
Vermont	1,195	10.4	223	265 (22.2)	
Virginia	15,601	9.2	160	867 (5.6)	
Washington	17,262	9.2	203	848 (4.9)	
West Virginia	1,183	3.8	65	168 (14.2)	
5					
Wisconsin	6,511	6.0	103	139 (2.1)	
Wyoming	31	0.3	5	5 (16.1)	
Total	629,898	NA	NA	NA	

TABLE 2. Number, rate,\* and ratio<sup>†</sup> of reported abortions, by reporting area of occurrence and number of abortions obtained by out-of-state residents<sup>§</sup> — United States, 2019<sup>¶</sup>

Abbreviation: NA = not applicable.

\* Number of abortions per 1,000 women aged 15-44 years.

<sup>†</sup> Number of abortions per 1,000 live births.

§ Additional details on the reporting area in which abortions were provided, cross-tabulated by the state/area of residence, are available at https://www.cdc.gov/ reproductivehealth/data\_stats/Abortion.htm.

<sup>1</sup> Data from 49 reporting areas; excludes three reporting areas (California, Maryland, and New Hampshire) that did not report or did not meet reporting standards.

\*\* The total abortions include those with known and unknown residence status.

<sup>+†</sup> Reporting to the central health agency is not required. Data are requested from hospitals and licensed ambulatory care facilities only.

	Age group (yrs)						Total abortions	
	<15	15–19	20–24	25–29	30–34	35–39	≥40	reported by known age
State/Area	No. (%)†	No. (%)	No. (%)	No. (%)	No. (%)	No. (%)	No. (%)	No. (% of all reported abortions) <sup>§</sup>
Alabama	23 (0.4)	526 (8.8)	1,807 (30.1)	1,783 (29.7)	1,119 (18.6)	565 (9.4)	183 (3.0)	6,006 (100.0)
Alaska	¶	123 (9.7)	351 (27.6)	363 (28.6)	246 (19.4)	137 (10.8)	1	1,270 (100.0)
Arizona	19 (0.1)	1,163 (8.9)	3,932 (30.0)	3,631 (27.7)	2,446 (18.7)	1,420 (10.8)	482 (3.7)	13,093 (100.0)
Arkansas	10 (0.3)	294 (9.9)	892 (30.1)	901 (30.4)	513 (17.3)	260 (8.8)	90 (3.0)	2,960 (99.9)
Colorado	27 (0.3)	812 (9.0)	2,596 (28.9)	2,557 (28.4)	1,735 (19.3)	948 (10.5)	319 (3.5)	8,994 (99.9)
Connecticut	20 (0.2)	788 (8.7)	2,382 (26.3)	2,600 (28.8)	1,885 (20.9)	1,042 (11.5)	323 (3.6)	9,040 (98.2)
Delaware	8 (0.4)	240 (11.8)	575 (28.2)	574 (28.1)	388 (19.0)	209 (10.2)	48 (2.4)	2,042 (100.0)
District of Columbia	10 (0.2)	386 (8.5)	1,262 (27.7)	1,388 (30.5)	870 (19.1)	483 (10.6)	152 (3.3)	4,551 (100.0)
Florida	118 (0.2)	5,231 (7.3)	18,889 (26.5)	20,741 (29.1)	15,051 (21.1)	8,425 (11.8)	2,907 (4.1)	71,362 (99.2)
Georgia	71 (0.2)	2,832 (7.7)	10,185 (27.6)	11,361 (30.8)	7,254 (19.7)	3,932 (10.7)	1,272 (3.4)	36,907 (100.0)
Hawaii	6 (0.3)	190 (9.5)	549 (27.4)	546 (27.3)	381 (19.0)	238 (11.9)	93 (4.6)	2,003 (100.0)
Idaho	¶	187 (12.4)	477 (31.5)	378 (25.0)	252 (16.7)	161 (10.6)	¶	1,512 (99.9)
Illinois**	75 (0.2)	3,492 (9.1)	10,960 (28.4)	11,819 (30.6)	7,166 (18.6)	3,813 (9.9)	1,255 (3.3)	38,580 (99.5)
Indiana	18 (0.2)	768 (10.1)	2,324 (30.4)	2,168 (28.4)	1,354 (17.7)	745 (9.8)	260 (3.4)	7,637 (100.0)
lowa	12 (0.3)	357 (10.0)	957 (26.8)	1,000 (28.1)	679 (19.0)	401 (11.2)	159 (4.5)	3,565 (100.0)
Kansas	12 (0.2)	632 (9.2)	2,148 (31.2)	1,932 (28.0)	1,239 (18.0)	692 (10.0)	239 (3.5)	6,894 (100.0)
Kentucky	11 (0.3)	294 (8.0)	1,071 (29.2)	1,069 (29.2)	719 (19.6)	384 (10.5)	116 (3.2)	3,664 (100.0)
Louisiana	26 (0.3)	726 (8.9)	2,302 (28.3)	2,521 (31.0)	1,534 (18.8)	782 (9.6)	253 (3.1)	8,144 (100.0)
Maine	5 (0.2)	198 (9.8)	585 (29.0)	534 (26.4)	381 (18.9)	254 (12.6)	63 (3.1)	2,020 (100.0)
Massachusetts	28 (0.2)	1,306 (7.0)	4,613 (24.8)	5,313 (28.6)	4,028 (21.7)	2,390 (12.9)	910 (4.9)	18,588 (100.0)
Michigan	51 (0.2)	2,328 (8.6)	7,538 (27.7)	8,697 (32.0)	5,201 (19.1)	2,545 (9.4)	831 (3.1)	27,191 (99.5)
Minnesota	26 (0.3)	823 (8.3)	2,693 (27.1)	2,837 (28.6)	2,015 (20.3)	1,205 (12.1)	336 (3.4)	9,935 (99.9)
Mississippi	7 (0.2)	295 (9.2)	970 (30.4)	1,003 (31.4)	574 (18.0)	276 (8.6)	69 (2.2)	3,194 (100.0)
Missouri	5 (0.3)	141 (9.6)	422 (28.7)	436 (29.6)	253 (17.2)	156 (10.6)	58 (3.9)	1,471 (100.0)
Montana	5 (0.3)	157 (10.0)	458 (29.2)	454 (29.0)	269 (17.2)	161 (10.3)	64 (4.1)	1,568 (100.0)
Nebraska	7 (0.3)	187 (9.0)	625 (30.2)	534 (25.8)	400 (19.3)	234 (11.3)	81 (3.9)	2,068 (100.0)
Nevada	19 (0.2)	691 (8.6)	2,200 (27.2)	2,257 (27.9)	1,630 (20.2)	918 (11.4)	363 (4.5)	8,078 (96.0)
New Jersey <sup>††</sup>	50 (0.2)	1,958 (8.8)	5,648 (25.5)	6,497 (29.3)	4,462 (20.1)	2,604 (11.7)	959 (4.3)	22,178 (100.0)
New Mexico	22 (0.6)	507 (13.8)	1,111 (30.3)	921 (25.1)	621 (16.9)	379 (10.3)	104 (2.8)	3,665 (93.0)
New York	186 (0.2)	6,919 (8.8)	20,238 (25.8)	22,267 (28.4)	16,014 (20.4)	9,438 (12.0)	3,386 (4.3)	78,448 (99.8)
New York City	109 (0.2)	4,052 (8.1)	12,471 (25.1)	14,159 (28.4)	10,414 (20.9)	6,260 (12.6)	2,318 (4.7)	49,783 (100.0)
New York State	77 (0.3)	2,867 (10.0)	7,767 (27.1)	8,108 (28.3)	5,600 (19.5)	3,178 (11.1)	1,068 (3.7)	28,665 (99.5)
North Carolina	60 (0.2)	2,252 (8.3)	7,768 (28.8)	8,270 (30.6)	5,095 (18.9)	2,687 (9.9)	880 (3.3)	27,012 (94.9)
North Dakota	0 (—)	121 (10.8)	349 (31.1)	326 (29.1)	189 (16.9)	107 (9.5)	29 (2.6)	1,121 (100.0)
Ohio	63 (0.3)	1,737 (8.6)	5,887 (29.3)	6,057 (30.1)	3,720 (18.5)	1,983 (9.9)	655 (3.3)	20,102 (100.0)
Oklahoma	89 (1.8)	440 (8.8)	1,517 (30.4)	1,384 (27.7)	901 (18.0)	491 (9.8)	172 (3.4)	4,994 (100.0)
Oregon	19 (0.2)	837 (9.6)	2,373 (27.3)	2,326 (26.8)	1,702 (19.6)	1,049 (12.1)	382 (4.4)	8,688 (100.0)
Pennsylvania	71 (0.2)	2,474 (8.0)	8,435 (27.2)	9,529 (30.7)	6,188 (19.9)	3,244 (10.5)	1,077 (3.5)	31,018 (100.0)
Rhode Island	1	185 (8.8)	611 (29.1)	584 (27.8)	411 (19.6)	222 (10.6)	1	2,098 (100.0)
South Carolina	10 (0.2)	499 (9.8)	1,403 (27.5)	1,500 (29.4)	961 (18.8)	544 (10.7)	184 (3.6)	5,101 (100.0)
South Dakota	1	1	129 (31.2)	117 (28.3)	61 (14.7)	45 (10.9)	1	414 (100.0)
Tennessee	17 (0.2)	830 (8.6)	2,884 (29.8)	2,982 (30.8)	1,791 (18.5)	913 (9.4)	275 (2.8)	9,692 (99.7)
Texas	106 (0.2)	5,041 (8.8)	16,647 (29.1)	16,327 (28.5)	10,907 (19.0)	6,152 (10.7)	2,095 (3.7)	57,275 (100.0)
Utah	6 (0.2)	371 (12.7)	915 (31.3)	761 (26.0)	470 (16.1)	305 (10.4)	94 (3.2)	2,922 (100.0)
Vermont	1	108 (9.1)	305 (25.6)	322 (27.0)	247 (20.7)	153 (12.8)	1	1,191 (99.7)
Virginia	25 (0.2)	1,108 (7.1)	4,162 (26.7)	4,626 (29.7)	3,186 (20.4)	1,869 (12.0)	605 (3.9)	15,581 (99.9)
Washington	32 (0.2)	1,647 (9.6)	4,598 (26.7)	4,723 (27.4)	3,367 (19.5)	2,095 (12.2)	765 (4.4)	17,227 (99.8)
West Virginia	8 (0.7)	115 (9.7)	377 (31.9)	320 (27.0)	194 (16.4)	136 (11.5)	33 (2.8)	1,183 (100.0)
Wisconsin	17 (0.3)	690 (10.6)	1,917 (29.4)	1,806 (27.7)	1,202 (18.5)	637 (9.8)	242 (3.7)	6,511 (100.0)
Wyoming	¶	1	6 (19.4)	10 (32.3)	8 (25.8)	6 (19.4)	1	31 (100.0)

TABLE 3. Number of reported abortions, by known age group and reporting area of occurrence — selected reporting areas,\* United States, 2019

See table footnotes on the next page.

	Age group (yrs)							Total abortions
	<15	<15 15–19	20–24 25	25–29	25–29 30–34	35-39	≥40	reported by known age No. (% of all reported abortions) <sup>§</sup>
State/Area	No. (%)†	No. (%)	No. (%)	No. (%)	No. (%)	No. (%)	No. (%)	
Total	1,410 (0.2)	53,049 (8.6)	171,043 (27.6)	181,052 (29.3)	121,279 (19.6)	67,835 (11.0)	23,121 (3.7)	618,789 (99.5) <sup>§§</sup>
Abortion rate <sup>¶¶</sup> Abortion ratio****	0.4 873	6.0 348	19.0 275	18.6 194	13.0 132	7.4 145	2.7 224	NA NA

TABLE 3. (*Continued*) Number of reported abortions, by known age group and reporting area of occurrence — selected reporting areas,\* United States, 2019

Abbreviation: NA = not applicable.

\* Data from 49 reporting areas; excludes three reporting areas (California, Maryland, and New Hampshire) that did not report, did not report by age, or did not meet reporting standards.

<sup>†</sup> Percentages for the individual component categories might not add to 100% because of rounding.

§ Percentage is calculated as the number of abortions reported by known age divided by the sum of abortions reported by known and unknown age. Values ≥99.95% are rounded to 100.0%.

<sup>1</sup> Cells with a value in the range of 1–4 or cells that would allow for calculation of these small values have been suppressed.

\*\* Includes residents only.

<sup>++</sup> Reporting to the central health agency is not required. Data are requested from hospitals and licensed ambulatory care facilities only.

§§ Percentage based on a total of 622,137 abortions reported among the areas that met reporting standards for age; reporting standards for age were applied to abortions for residents of Illinois only.

<sup>¶¶</sup> Number of abortions obtained by women in a given age group per 1,000 women in that same age group. Adolescents aged 13–14 years were used as the denominator for the group of adolescents aged <15 years, and women aged 40–44 years were used as the denominator for the group of women aged ≥40 years. For the total abortion rate only, abortions for women of unknown age were distributed according to the distribution of abortions among women of known age.</p>

\*\*\* Number of abortions obtained by women in a given age group per 1,000 live births to women in that same age group. For the total abortion ratio only, abortions for women of unknown age were distributed according to the distribution of abortions among women of known age.

Age					١	′ear						% Cl	nange	
group (yrs)	2010	2011	2012	2013	2014	2015	2016	2017	2018	2019	2010 to 2014	2015 to 2019	2018 to 2019	2010 to 2019
Reported	abortions	by known	age (%)											
<15	0.5	0.4	0.4	0.3	0.3	0.3	0.3	0.2	0.2	0.2	-40.0	-33.3	0.0	-60.0
15–19	14.6	13.5	12.2	11.4	10.4	9.8	9.4	9.1	8.8	8.7	-28.8	-11.2	-1.1	-40.4
20–24	32.9	32.9	32.8	32.7	32.1	31.1	30.0	29.3	28.5	27.8	-2.4	-10.6	-2.5	-15.5
25–29	24.5	24.9	25.4	25.9	26.8	27.6	28.5	29.0	29.4	29.3	9.4	6.2	-0.3	19.6
30–34	15.3	15.8	16.4	16.8	17.2	17.7	18.0	18.3	18.8	19.4	12.4	9.6	3.2	26.8
35–39	8.9	8.9	9.1	9.2	9.7	10.0	10.3	10.5	10.7	10.8	9.0	8.0	0.9	21.3
≥40	3.4	3.6	3.7	3.6	3.6	3.6	3.6	3.6	3.5	3.7	5.9	2.8	5.7	8.8
Abortion	rate													
<15	1.0	0.9	0.8	0.6	0.5	0.5	0.4	0.4	0.4	0.4	-50.0	-20.0	0.0	-60.0
15–19	11.7	10.5	9.2	8.2	7.3	6.7	6.2	5.9	5.8	5.8	-37.6	-13.4	0.0	-50.4
20–24	26.8	25.0	23.3	21.9	20.9	19.9	19.0	18.4	18.2	18.1	-22.0	-9.0	-0.5	-32.5
25–29	20.2	19.5	18.9	18.2	18.1	17.9	17.7	17.3	17.6	17.8	-10.4	-0.6	1.1	-11.9
30–34	13.2	12.7	12.4	11.8	11.7	11.7	11.6	11.5	11.9	12.3	-11.4	5.1	3.4	-6.8
35–39	7.6	7.5	7.3	7.0	7.1	7.0	6.9	6.7	6.8	7.0	-6.6	0.0	2.9	-7.9
≥40	2.8	2.8	2.8	2.5	2.5	2.5	2.5	2.5	2.5	2.6	-10.7	4.0	4.0	-7.1
Abortion	ratio													
<15	848	839	804	791	745	699	729	777	853	851	-12.1	21.7	-0.2	0.4
15–19	332	326	304	300	291	289	295	301	318	332	-12.3	14.9	4.4	0.0
20–24	291	284	272	262	256	250	249	249	256	260	-12.0	4.0	1.6	-10.7
25–29	184	178	174	169	167	167	169	171	178	183	-9.2	9.6	2.8	-0.5
30–34	138	132	128	122	116	115	113	114	119	124	-15.9	7.8	4.2	-10.1
35–39	171	165	158	148	145	140	136	134	135	137	-15.2	-2.1	1.5	-19.9
≥40	274	275	269	245	239	228	218	211	206	213	-12.8	-6.6	3.4	-22.3
Total (no.) <sup>¶,**</sup>	672,271	640,719	611,540	579,406	565,691	553,596	542,922	528,308	533,557	539,634	NA	NA	NA	NA

TABLE 4. Percentage, rate,\* and ratio<sup>†</sup> of reported abortions, by known age group and year — selected reporting areas,<sup>§</sup> United States, 2010–2019

Abbreviation: NA = not applicable.

\* Number of abortions obtained by women in a given age group per 1,000 women in that same age group. Adolescents aged 13–14 years were used as the denominator for the group of adolescents aged <15 years, and women aged 40–44 years were used as the denominator for the group of women aged ≥40 years. Abortions for women of unknown age were distributed according to the distribution of abortions among women of known age.

<sup>+</sup> Number of abortions obtained by women in a given age group per 1,000 live births to women in that same age group. Abortions for women of unknown age were distributed according to the distribution of abortions among women of known age.

<sup>5</sup> Data from 44 reporting areas; excludes eight reporting areas (California, District of Columbia, Florida, Maine, Maryland, New Hampshire, Vermont, and Wyoming) that did not report, did not report by age, or did not meet reporting standards for ≥1 year.

<sup>1</sup> By year, the total number of abortions represents 99.4%–99.7% of all abortions reported to CDC among the areas that met reporting standards for age during 2010–2019; reporting standards for age were applied to abortions for residents of Illinois only.

\*\* The total number is different than previously reported because the totals by known age are presented and data for out-of-state residents were subsequently added for Wisconsin.

		Age group (yrs)										
	<15	15	16	17	18	19						
State/Area	No. (%)†	No. (%)	No. (%)	No. (%)	No. (%)	No. (%)	Total no.					
Alabama	23 (4.2)	23 (4.2)	43 (7.8)	65 (11.8)	171 (31.1)	224 (40.8)	549					
Alaska	§	§	§	§	§	§	§					
Arizona	19 (1.6)	40 (3.4)	79 (6.7)	150 (12.7)	367 (31.0)	527 (44.6)	1,182					
Arkansas	10 (3.3)	22 (7.2)	33 (10.9)	36 (11.8)	87 (28.6)	116 (38.2)	304					
Colorado	27 (3.2)	39 (4.6)	62 (7.4)	130 (15.5)	259 (30.9)	322 (38.4)	839					
Delaware	8 (3.2)	12 (4.8)	21 (8.5)	43 (17.3)	70 (28.2)	94 (37.9)	248					
District of Columbia	10 (2.5)	19 (4.8)	35 (8.8)	74 (18.7)	99 (25.0)	159 (40.2)	396					
lorida	118 (2.2)	199 (3.7)	402 (7.5)	689 (12.9)	1,585 (29.6)	2,356 (44.0)	5,349					
Georgia	71 (2.4)	115 (4.0)	209 (7.2)	383 (13.2)	860 (29.6)	1,265 (43.6)	2,903					
ławaii	6 (3.1)	9 (4.6)	15 (7.7)	31 (15.8)	48 (24.5)	87 (44.4)	196					
daho	§	§	§	§	§	§	§					
ndiana	18 (2.3)	35 (4.5)	67 (8.5)	103 (13.1)	234 (29.8)	329 (41.9)	786					
owa	12 (3.3)	24 (6.5)	36 (9.8)	49 (13.3)	108 (29.3)	140 (37.9)	369					
Cansas	12 (1.9)	28 (4.3)	46 (7.1)	75 (11.6)	216 (33.5)	267 (41.5)	644					
Kentucky	11 (3.6)	16 (5.2)	24 (7.9)	33 (10.8)	82 (26.9)	139 (45.6)	305					
ouisiana	26 (3.5)	54 (7.2)	74 (9.8)	134 (17.8)	200 (26.6)	264 (35.1)	752					
Maine	5 (2.5)	14 (6.9)	16 (7.9)	33 (16.3)	54 (26.6)	81 (39.9)	203					
Massachusetts	28 (2.1)	43 (3.2)	100 (7.5)	169 (12.7)	383 (28.7)	611 (45.8)	1,334					
Aichigan	51 (2.1)	134 (5.6)	191 (8.0)	318 (13.4)	658 (27.7)	1,027 (43.2)	2,379					
Ainnesota	26 (3.1)	43 (5.1)	68 (8.0)	122 (14.4)	255 (30.0)	335 (39.5)	849					
	7 (2.3)	26 (8.6)	. ,	, ,	90 (29.8)	. ,	302					
Aississippi Aissouri	. ,	. ,	24 (7.9)	44 (14.6)	. ,	111 (36.8)	302 146					
Aissouri	5 (3.4)	15 (10.3)	12 (8.2)	27 (18.5)	37 (25.3)	50 (34.2)						
Nontana	5 (3.1)	10 (6.2)	17 (10.5)	26 (16.0)	42 (25.9)	62 (38.3)	162					
Nebraska	7 (3.6)	10 (5.2)	15 (7.7)	34 (17.5)	37 (19.1)	91 (46.9)	194					
levada	19 (2.7)	37 (5.2)	62 (8.7)	101 (14.2)	219 (30.8)	272 (38.3)	710					
lew Jersey <sup>¶</sup>	50 (2.5)	84 (4.2)	206 (10.3)	344 (17.1)	539 (26.8)	785 (39.1)	2,008					
lew Mexico	22 (4.2)	34 (6.4)	65 (12.3)	93 (17.6)	120 (22.7)	195 (36.9)	529					
New York	186 (2.6)	316 (4.4)	657 (9.2)	1,218 (17.1)	2,026 (28.5)	2,702 (38.0)	7,105					
New York City	109 (2.6)	192 (4.6)	406 (9.8)	735 (17.7)	1,170 (28.1)	1,549 (37.2)	4,161					
New York State	77 (2.6)	124 (4.2)	251 (8.5)	483 (16.4)	856 (29.1)	1,153 (39.2)	2,944					
North Carolina	60 (2.6)	112 (4.8)	186 (8.0)	282 (12.2)	689 (29.8)	983 (42.5)	2,312					
lorth Dakota	0 (—)	6 (5.0)	13 (10.7)	16 (13.2)	33 (27.3)	53 (43.8)	121					
Dhio	63 (3.5)	89 (4.9)	147 (8.2)	239 (13.3)	516 (28.7)	746 (41.4)	1,800					
Oklahoma	89 (16.8)	19 (3.6)	29 (5.5)	67 (12.7)	145 (27.4)	180 (34.0)	529					
Dregon	19 (2.2)	35 (4.1)	76 (8.9)	136 (15.9)	218 (25.5)	372 (43.5)	856					
Pennsylvania	71 (2.8)	116 (4.6)	224 (8.8)	346 (13.6)	736 (28.9)	1,052 (41.3)	2,545					
Rhode Island	§	§	§	§	§	§	§					
outh Carolina	10 (2.0)	16 (3.1)	42 (8.3)	115 (22.6)	138 (27.1)	188 (36.9)	509					
outh Dakota	§	§	§	§	§	§	§					
ennessee	17 (2.0)	38 (4.5)	76 (9.0)	108 (12.8)	238 (28.1)	370 (43.7)	847					
exas	106 (2.1)	213 (4.1)	426 (8.3)	677 (13.2)	1,449 (28.2)	2,276 (44.2)	5,147					
Jtah	6 (1.6)	13 (3.4)	23 (6.1)	49 (13.0)	119 (31.6)	167 (44.3)	377					
/ermont	§	§	§		§	ś	§					
/irginia	25 (2.2)	57 (5.0)	82 (7.2)	138 (12.2)	325 (28.7)	506 (44.7)	1,133					
Vashington	32 (1.9)	74 (4.4)	145 (8.6)	277 (16.5)	477 (28.4)	674 (40.1)	1,679					
Vest Virginia	8 (6.5)	5 (4.1)	7 (5.7)	19 (15.4)	35 (28.5)	49 (39.8)	123					
Visconsin**	17 (2.5)	27 (4.0)	73 (10.8)	77 (11.4)	195 (28.8)	289 (42.6)	678					
Vyoming	§	27 (4.0) §	/ J (10.5)	§	199 (20.0) §	205 (42.0) §	§					

TABLE 5. Number of reported abortions among adolescents, by known age and reporting area of occurrence — selected reporting areas,\* United States, 2019

See table footnotes on the next page.

		Age group (yrs)											
	<15 1		15 16		18	19							
State/Area	No. (%)†	No. (%)	No. (%)	No. (%)	No. (%)	No. (%)	Total no.						
Total	1,315 (2.6)	2,248 (4.5)	4,175 (8.3)	7,148 (14.3)	14,378 (28.7)	20,791 (41.5)	50,055						
Abortion rate <sup>††</sup>	0.4	1.4	2.6	4.4	8.6	12.2	NA						
Abortion ratio <sup>§§</sup>	853	559	415	344	358	294	NA						

### TABLE 5. (*Continued*) Number of reported abortions among adolescents, by known age and reporting area of occurrence — selected reporting areas,\* United States, 2019

Abbreviation: NA = not applicable.

\* Data from 47 reporting areas; excludes five reporting areas (California, Connecticut, Illinois, Maryland, and New Hampshire) that did not report, did not report age among adolescents by individual year, or did not meet reporting standards.

<sup>+</sup> Percentages for the individual component categories might not add to 100% because of rounding.

<sup>§</sup> Cells with a value in the range of 1–4 or cells that would allow for calculation of these small values have been suppressed.

<sup>¶</sup> Reporting to the central health agency is not required. Data are requested from hospitals and licensed ambulatory care facilities only.

\*\* Includes residents only.

<sup>++</sup> Number of abortions obtained by women in a given age group per 1,000 women in that same age group. Adolescents aged 13–14 years were used as the denominator for the group of adolescents aged <15 years. For the total abortion rate only, abortions for women of unknown age were distributed according to the distribution of abortions among women of known age.

<sup>§§</sup> Number of abortions obtained by women in a given age group per 1,000 live births to women in that same age group. For the total abortion ratio only, abortions for women of unknown age were distributed according to the distribution of abortions among women of known age.

		Non-Hispanic			Total abortions reported		
	White	Black	Other	Hispanic	by known race/ethnicity		
State/Area	No. (%)†	No. (%)	No. (%)	No. (%)	No. (% of all reported abortions) $^{\$}$		
Alabama	1,823 (30.4)	3,717 (61.9)	142 (2.4)	323 (5.4)	6,005 (99.9)		
Alaska	584 (49.0)	85 (7.1)	470 (39.5)	52 (4.4)	1,191 (93.8)		
Arizona	4,821 (38.4)	1,376 (10.9)	1,241 (9.9)	5,130 (40.8)	12,568 (96.0)		
Arkansas	1,277 (44.0)	1,370 (47.2)	68 (2.3)	190 (6.5)	2,905 (98.0)		
Connecticut	3,122 (37.4)	2,754 (33.0)	506 (6.1)	1,971 (23.6)	8,353 (90.8)		
Delaware	863 (42.5)	850 (41.9)	72 (3.5)	244 (12.0)	2,029 (99.4)		
District of Columbia	831 (18.8)	2,365 (53.4)	517 (11.7)	717 (16.2)	4,430 (97.3)		
Florida	20,576 (30.9)	23,072 (34.6)	3,189 (4.8)	19,829 (29.7)	66,666 (92.7)		
Georgia	7,102 (21.2)	21,709 (64.9)	1,724 (5.2)	2,924 (8.7)	33,459 (90.7)		
Idaho	939 (67.5)	39 (2.8)	68 (4.9)	346 (24.9)	1,392 (92.0)		
ndiana	3,919 (51.6)	2,404 (31.6)	583 (7.7)	691 (9.1)	7,597 (99.5)		
Kansas	3,722 (54.0)	1,631 (23.7)	534 (7.8)	1,000 (14.5)	6,887 (99.9)		
Kentucky	2,041 (55.7)	1,236 (33.7)	133 (3.6)	253 (6.9)	3,663 (100.0)		
Michigan	10,578 (39.9)	13,687 (51.6)	1,201 (4.5)	1,041 (3.9)	26,507 (97.0)		
Minnesota	4,310 (46.8)	2,569 (27.9)	1,392 (15.1)	937 (10.2)	9,208 (92.6)		
Vississippi	619 (19.5)	2,352 (74.0)	114 (3.6)	95 (3.0)	3,180 (99.6)		
Vontana	1,293 (82.5)	_1	142 (9.1)	1	1,568 (100.0)		
Vevada	2,841 (37.0)	1,409 (18.4)	924 (12.0)	2,497 (32.6)	7,671 (91.2)		
New Jersey**	5,133 (26.7)	7,453 (38.8)	3,206 (16.7)	3,427 (17.8)	19,219 (86.7)		
New Mexico	930 (27.6)	160 (4.8)	380 (11.3)	1,897 (56.3)	3,367 (85.4)		
North Carolina	8,096 (30.7)	12,968 (49.2)	1,990 (7.6)	3,298 (12.5)	26,352 (92.6)		
South Carolina	2,481 (48.8)	1,986 (39.0)	232 (4.6)	390 (7.7)	5,089 (99.8)		
South Dakota	259 (62.6)	46 (11.1)	69 (16.7)	40 (9.7)	414 (100.0)		
Tennessee	3,688 (38.9)	4,842 (51.0)	363 (3.8)	595 (6.3)	9,488 (97.6)		
Fexas <sup>††</sup>	15,066 (26.3)	15,921 (27.8)	3,989 (7.0)	22,217 (38.8)	57,193 (99.9)		
Jtah	1,721 (60.4)	133 (4.7)	214 (7.5)	779 (27.4)	2,847 (97.4)		
/ermont	1,045 (89.7)	47 (4.0)	41 (3.5)	32 (2.7)	1,165 (97.5)		
/irginia	4,802 (33.6)	6,515 (45.5)	1,512 (10.6)	1,476 (10.3)	14,305 (91.7)		
West Virginia	987 (83.4)	153 (12.9)	1	1	1,183 (100.0)		
Nyoming	17 (60.7)	1	1	8 (28.6)	28 (90.3)		
Total	115,486 (33.4)	132,878 (38.4)	25,056 (7.2)	72,509 (21.0)	345,929 (94.5) <sup>§§</sup>		
Abortion rate <sup>¶¶</sup>	6.6	23.8	13.0	11.7	NA		
Abortion ratio***	117	386	236	170	NA		

TABLE 6. Number of reported abortions, by known race/ethnicity and reporting area of occurrence — selected reporting areas,\* United States, 2019

Abbreviation: NA = not applicable.

\* Data from 30 reporting areas; excludes 22 reporting areas (California, Colorado, Hawaii, Illinois, Iowa, Louisiana, Maine, Maryland, Massachusetts, Missouri, Nebraska, New Hampshire, New York City, New York State, North Dakota, Ohio, Oklahoma, Oregon, Pennsylvania, Rhode Island, Washington, and Wisconsin) that did not report, did not report by race/ethnicity, or did not meet reporting standards.

<sup>+</sup> Percentages for the individual component categories might not add to 100% because of rounding.

§ Percentage is calculated as the number of abortions reported by known race/ethnicity divided by the sum of abortions reported by known and unknown race/ ethnicity. Values ≥99.95% are rounded to 100.0%.

<sup>1</sup> Cells with a value in the range of 1–4 or cells that would allow for calculation of these small values have been suppressed.

\*\* Reporting to the central health agency is not required. Data are requested from hospitals and licensed ambulatory care facilities only.

<sup>++</sup> Reporting form contains only one question for race/ethnicity; therefore, abortions reported for women of White, Black, and other races (Asian and Native American) are not explicitly identified as non-Hispanic.

<sup>§§</sup> Percentage based on a total of 366,130 abortions reported among the areas that met reporting standards for race/ethnicity.

<sup>11</sup> Number of abortions obtained by women in a given racial/ethnic group per 1,000 women in that same racial/ethnic group. For the total abortion rate only, abortions for women of unknown race/ethnicity were distributed according to the distribution of abortions among women of known race/ethnicity.

\*\*\* Number of abortions obtained by women in a given racial/ethnic group per 1,000 live births to women in that same racial/ethnic group. For the total abortion ratio only, abortions for women of unknown race/ethnicity were distributed according to the distribution of abortions among women of known race/ethnicity.

	Mari	tal status	Total abortions reported by		
	Married	Unmarried	known marital status		
State/Area	No. (%) <sup>†</sup>	No. (%)	No. (% of all reported abortions) <sup>§</sup>		
Alabama	663 (11.0)	5,342 (89.0)	6,005 (99.9)		
Alaska	253 (21.1)	945 (78.9)	1,198 (94.3)		
Arizona	1,878 (14.3)	11,219 (85.7)	13,097 (100.0)		
Arkansas	376 (12.7)	2,575 (87.3)	2,951 (99.6)		
Colorado	1,559 (19.1)	6,596 (80.9)	8,155 (90.6)		
Connecticut	939 (11.5)	7,232 (88.5)	8,171 (88.8)		
Delaware	224 (11.0)	1,818 (89.0)	2,042 (100.0)		
Florida	10,136 (16.1)	52,629 (83.9)	62,765 (87.3)		
Georgia	4,410 (12.8)	30,033 (87.2)	34,443 (93.3)		
daho	302 (21.6)	1,094 (78.4)	1,396 (92.3)		
llinois¶	3,575 (9.5)	33,868 (90.5)	37,443 (96.6)		
ndiana	1,094 (14.3)	6,543 (85.7)	7,637 (100.0)		
owa	633 (17.8)	2,925 (82.2)	3,558 (99.8)		
Kansas	1,063 (15.5)	5,811 (84.5)	6,874 (99.7)		
Kentucky	525 (14.3)	3,139 (85.7)	3,664 (100.0)		
ouisiana	828 (10.5)	7,063 (89.5)	7,891 (96.9)		
Vaine	308 (16.0)	1,612 (84.0)	1,920 (95.0)		
Michigan	2,660 (10.3)	23,095 (89.7)	25,755 (94.2)		
Vinnesota	1,535 (16.2)	7,959 (83.8)	9,494 (95.5)		
Vississippi	290 (9.1)	2,893 (90.9)	3,183 (99.7)		
Nissouri	224 (16.0)	1,179 (84.0)	1,403 (95.4)		
Nontana	286 (18.2)	1,282 (81.8)	1,568 (100.0)		
Nebraska	306 (15.0)	1,732 (85.0)	2,038 (98.5)		
New Jersey**	2,515 (11.5)	19,372 (88.5)	21,887 (98.7)		
New Mexico	563 (15.3)	3,128 (84.7)	3,691 (93.6)		
New York City	8,269 (18.5)	36,518 (81.5)	44,787 (90.0)		
North Carolina	3,622 (14.4)	21,547 (85.6)	25,169 (88.5)		
North Dakota	162 (14.5)	958 (85.5)	1,120 (99.9)		
Dhio	2,603 (14.0)	16,027 (86.0)	18,630 (92.7)		
Oklahoma	941 (18.9)	4,043 (81.1)	4,984 (99.8)		
Dregon	1,573 (20.3)	6,193 (79.7)	7,766 (89.4)		
Pennsylvania	3,766 (12.2)	27,221 (87.8)	30,987 (99.9)		
Rhode Island	263 (12.2)	1,782 (87.1)	2,045 (97.4)		
South Carolina	726 (14.4)	4,331 (85.6)	5,057 (99.1)		
South Dakota	85 (20.5)	329 (79.5)	414 (100.0)		
ennessee					
	1,295 (14.0)	7,985 (86.0)	9,280 (95.5) 57,147 (00.8)		
exas	9,784 (17.1)	47,363 (82.9)	57,147 (99.8)		
Jtah (ormont	724 (24.9)	2,182 (75.1)	2,906 (99.5)		
/ermont /irginia <sup>tt</sup>	216 (20.3)	847 (79.7)	1,063 (89.0) 15 601 (100.0)		
/irginia <sup>††</sup>	2,349 (15.1)	13,252 (84.9)	15,601 (100.0)		
Vest Virginia	203 (17.2)	979 (82.8)	1,182 (99.9)		
Visconsin	852 (13.2)	5,615 (86.8)	6,467 (99.3)		
Total	74,578 (14.5)	438,256 (85.5)	512,834 (94.5) <sup>§§</sup>		
Abortion ratio <sup>¶¶</sup>	46	394	NA		

#### TABLE 7. Number of reported abortions, by known marital status and reporting area of occurrence — selected reporting areas,\* United States, 2019

Abbreviation: NA = not applicable.

\* Data from 42 reporting areas; excludes 10 reporting areas (California, District of Columbia, Hawaii, Maryland, Massachusetts, Nevada, New Hampshire, New York State, Washington, and Wyoming) that did not report, did not report by marital status, or did not meet reporting standards.

<sup>†</sup> Percentages for the individual component categories might not add to 100% because of rounding.

<sup>§</sup> Percentage is calculated as the number of abortions reported by known marital status divided by the sum of abortions reported by known and unknown marital status. Values ≥99.95% are rounded to 100.0%.

<sup>¶</sup> Includes residents only.

\*\* Reporting to the central health agency is not required. Data are requested from hospitals and licensed ambulatory care facilities only.

<sup>+†</sup> Recorded as patient married or not married to father. <sup>§§</sup> Percentage based on a total of 542,479 abortions reported among the areas that met reporting standards for marital status; reporting standards for marital status were applied to abortions for residents of Illinois only.

💶 Number of abortions obtained by marital status per 1,000 live births to women of the same marital status. For the total abortion ratio only, abortions for women of unknown marital status were distributed according to the distribution of abortions among women of known marital status.

			No. of previous live	births		Total abortions reported
	0	1	2	3	≥4	<ul> <li>by known number of previous live births</li> </ul>
State/Area	No. (%)†	No. (%)	No. (%)	No. (%)	No. (%)	No. (% of all reported abortions) <sup>§</sup>
Alabama	2,030 (33.8)	1,660 (27.6)	1,369 (22.8)	602 (10.0)	348 (5.8)	6,009 (100.0)
Alaska	575 (45.3)	233 (18.4)	258 (20.3)	103 (8.1)	100 (7.9)	1,269 (99.9)
Arizona	5,707 (44.0)	2,784 (21.5)	2,426 (18.7)	1,195 (9.2)	846 (6.5)	12,958 (98.9)
Arkansas	1,042 (35.2)	771 (26.0)	650 (21.9)	295 (10.0)	205 (6.9)	2,963 (100.0)
Colorado	5,167 (57.7)	1,644 (18.3)	1,268 (14.1)	573 (6.4)	310 (3.5)	8,962 (99.6)
Connecticut	3,731 (40.6)	2,319 (25.2)	1,833 (20.0)	839 (9.1)	465 (5.1)	9,187 (99.8)
Delaware	849 (42.1)	501 (24.8)	390 (19.3)	159 (7.9)	118 (5.9)	2,017 (98.8)
Florida	27,510 (38.3)	18,129 (25.2)	14,878 (20.7)	6,660 (9.3)	4,737 (6.6)	71,914 (100.0)
Georgia	14,313 (38.8)	9,116 (24.7)	7,405 (20.1)	3,646 (9.9)	2,425 (6.6)	36,905 (100.0)
Hawaii	1,096 (54.8)	338 (16.9)	313 (15.7)	160 (8.0)	92 (4.6)	1,999 (99.8)
Idaho	694 (46.3)	316 (21.1)	277 (18.5)	130 (8.7)	83 (5.5)	1,500 (99.1)
Indiana	3,045 (39.9)	1,831 (24.0)	1,558 (20.4)	780 (10.2)	423 (5.5)	7,637 (100.0)
lowa	1,430 (40.4)	781 (22.1)	705 (19.9)	356 (10.1)	268 (7.6)	3,540 (99.3)
Kansas	2,795 (40.5)	1,686 (24.5)	1,327 (19.2)	681 (9.9)	405 (5.9)	6,894 (100.0)
Kentucky	1,300 (35.5)	934 (25.5)	871 (23.8)	338 (9.2)	221 (6.0)	3,664 (100.0)
Louisiana	2,627 (32.3)	2,231 (27.5)	1,807 (22.2)	894 (11.0)	564 (6.9)	8,123 (99.7)
Maine	1,002 (49.7)	431 (21.4)	362 (18.0)	148 (7.3)	73 (3.6)	2,016 (99.8)
Massachusetts	7,765 (46.2)	3,910 (23.3)	3,147 (18.7)	1,324 (7.9)	645 (3.8)	16,791 (90.3)
Michigan <sup>¶</sup>	9,472 (34.7)	7,075 (25.9)	6,209 (22.7)	2,827 (10.3)	1,748 (6.4)	27,331 (100.0)
Minnesota	3,954 (40.1)	2,265 (23.0)	1,944 (19.7)	964 (9.8)	730 (7.4)	9,857 (99.2)
Mississippi	996 (31.2)	924 (28.9)	714 (22.4)	342 (10.7)	218 (6.8)	3,194 (100.0)
Missouri	561 (38.1)	353 (24.0)	301 (20.5)	146 (9.9)	110 (7.5)	1,471 (100.0)
Montana	746 (47.6)	357 (22.8)	260 (16.6)	129 (8.2)	76 (4.8)	1,568 (100.0)
Nebraska	819 (39.6)	445 (21.5)	429 (20.8)	216 (10.4)	158 (7.6)	2,067 (100.0)
Nevada	3,606 (42.9)	1,954 (23.2)	1,496 (17.8)	790 (9.4)	567 (6.7)	8,413 (100.0)
New Jersey**	8,148 (36.9)	6,140 (27.8)	4,303 (19.5)	2,105 (9.5)	1,411 (6.4)	22,107 (99.7)
New Mexico	1,502 (42.6)	801 (22.7)	621 (17.6)	357 (10.1)	248 (7.0)	3,529 (89.5)
New York City	20,793 (45.8)	11,596 (25.5)	8,380 (18.4)	2,987 (6.6)	1,680 (3.7)	45,436 (91.3)
North Carolina	9,498 (37.4)	6,067 (23.9)	5,016 (19.8)	2,660 (10.5)	2,154 (8.5)	25,395 (89.3)
North Dakota	452 (40.3)	243 (21.7)	223 (19.9)	118 (10.5)	85 (7.6)	1,121 (100.0)
Ohio <sup>††</sup>	7,074 (36.1)	4,963 (25.3)	4,176 (21.3)	2,049 (10.4)	1,360 (6.9)	19,622 (97.6)
Oklahoma	1,890 (37.9)	1,208 (24.2)	1,055 (21.1)	507 (10.2)	332 (6.7)	4,992 (99.9)
Oregon	4,366 (50.6)	1,759 (20.4)	1,501 (17.4)	590 (6.8)	407 (4.7)	8,623 (99.3)
Pennsylvania	11,760 (37.9)	7,926 (25.6)	6,367 (20.5)	3,046 (9.8)	1,919 (6.2)	31,018 (100.0)
Rhode Island	963 (45.9)	506 (24.1)	393 (18.7)	144 (6.9)	92 (4.4)	2,098 (100.0)
South Carolina	2,129 (41.7)	1,294 (25.4)	1,027 (20.1)	409 (8.0)	242 (4.7)	5,101 (100.0)
South Dakota	165 (39.9)	72 (17.4)	94 (22.7)	§§	§§	414 (100.0)
Tennessee	3,484 (36.3)	2,498 (26.0)	1,974 (20.6)	940 (9.8)	695 (7.2)	9,591 (98.7)
Texas	22,862 (39.9)	13,628 (23.8)	11,985 (20.9)	5,483 (9.6)	3,317 (5.8)	57,275 (100.0)
Utah	1,496 (51.2)	555 (19.0)	470 (16.1)	230 (7.9)	171 (5.9)	2,922 (100.0)
Vermont	597 (50.0)	235 (19.7)	231 (19.3)	88 (7.4)	43 (3.6)	1,194 (99.9)
Virginia	5,531 (35.5)	4,095 (26.2)	3,326 (21.3)	1,646 (10.6)	1,003 (6.4)	15,601 (100.0)
Washington	8,035 (46.7)	3,845 (22.3)	3,163 (18.4)	1,370 (8.0)	805 (4.7)	17,218 (99.7)
West Virginia	421 (35.6)	347 (29.4)	255 (21.6)	97 (8.2)	62 (5.2)	1,182 (99.9)
Wyoming	17 (54.8)	5 (16.1)	7 (22.6)	§§	§§	31 (100.0)
Total	214,015 (40.2)	130,771 (24.5)	106,764 (20.0)	49,178 (9.2)	31,991 (6.0)	532,719 (98.0) <sup>¶¶</sup>

### TABLE 8. Number of reported abortions, by known number of previous live births and reporting area of occurrence — selected reporting areas,\* United States, 2019

\* Data from 45 reporting areas; excludes seven reporting areas (California, District of Columbia, Illinois, Maryland, New Hampshire, New York State, and Wisconsin) that did not report, did not report by number of previous live births, or did not meet reporting standards.

<sup>†</sup> Percentages for the individual component categories might not add to 100% because of rounding.

§ Percentage is calculated as the number of abortions reported by known number of previous live births divided by the sum of abortions reported by known and unknown number of previous live births. Values ≥99.95% are rounded to 100.0%.

<sup>¶</sup> Recorded as the number of previous pregnancies carried to term.

\*\* Reporting to the central health agency is not required. Data are requested from hospitals and licensed ambulatory care facilities only.

<sup>++</sup> Recorded as the number of living children.

<sup>§§</sup> Cells with a value in the range of 1–4 or cells that would allow for calculation of these small values have been suppressed.

<sup>¶¶</sup> Percentage based on a total of 543,515 abortions reported among the areas that met reporting standards for the number of previous live births.

		No. of previous i	nduced abortions		Total abortions reported by	
	0	1	2	≥3	known number of previous induced abortions	
State/Area	No. (%)†	No. (%)	No. (%)	No. (%)	No. (% of all reported abortions) <sup>§</sup>	
Alabama	4,008 (66.7)	1,332 (22.2)	443 (7.4)	226 (3.8)	6,009 (100.0)	
Alaska	819 (64.5)	271 (21.4)	109 (8.6)	70 (5.5)	1,269 (99.9)	
Arizona	8,472 (65.6)	3,047 (23.6)	955 (7.4)	445 (3.4)	12,919 (98.6)	
Arkansas	1,915 (64.6)	587 (19.8)	233 (7.9)	228 (7.7)	2,963 (100.0)	
Colorado	6,287 (69.9)	1,852 (20.6)	601 (6.7)	251 (2.8)	8,991 (99.9)	
Connecticut	4,883 (53.2)	2,163 (23.5)	1,123 (12.2)	1,018 (11.1)	9,187 (99.8)	
Delaware	1,244 (61.5)	472 (23.3)	197 (9.7)	109 (5.4)	2,022 (99.0)	
lorida	41,693 (58.0)	17,171 (23.9)	7,405 (10.3)	5,645 (7.8)	71,914 (100.0)	
Georgia	22,534 (61.1)	8,778 (23.8)	3,605 (9.8)	1,990 (5.4)	36,907 (100.0)	
Hawaii	1,244 (62.2)	452 (22.6)	178 (8.9)	125 (6.3)	1,999 (99.8)	
ldaho	1,228 (81.8)	209 (13.9)	44 (2.9)	21 (1.4)	1,502 (99.3)	
ndiana	5,160 (67.6)	1,712 (22.4)	539 (7.1)	226 (3.0)	7,637 (100.0)	
lowa	2,675 (75.6)	565 (16.0)	186 (5.3)	114 (3.2)	3,540 (99.3)	
Kansas	4,647 (67.4)	1,467 (21.3)	499 (7.2)	281 (4.1)	6,894 (100.0)	
Kentucky	2,324 (63.4)	866 (23.6)	293 (8.0)	181 (4.9)	3,664 (100.0)	
ouisiana	5,098 (62.7)	2,006 (24.7)	732 (9.0)	291 (3.6)	8,127 (99.8)	
Maine	1,314 (65.1)	455 (22.6)	153 (7.6)	95 (4.7)	2,017 (99.8)	
Massachusetts	9,507 (52.6)	4,868 (26.9)	2,240 (12.4)	1,466 (8.1)	18,081 (97.2)	
Aichigan	14,134 (51.7)	6,797 (24.9)	3,684 (13.5)	2,712 (9.9)	27,327 (100.0)	
Ainnesota	6,030 (61.1)	2,197 (22.3)	937 (9.5)	708 (7.2)	9,872 (99.3)	
Nississippi	2,159 (67.6)	685 (21.4)	249 (7.8)	101 (3.2)	3,194 (100.0)	
Aissouri	882 (60.0)	367 (24.9)	141 (9.6)	81 (5.5)	1,471 (100.0)	
Nontana	643 (41.0)	622 (39.7)	199 (12.7)	104 (6.6)	1,568 (100.0)	
Vebraska	1,429 (69.1)	430 (20.8)	142 (6.9)	67 (3.2)	2,068 (100.0)	
Vevada	5,281 (62.8)	1,874 (22.3)	744 (8.8)	512 (6.1)	8,411 (100.0)	
New Jersey <sup>¶</sup>	13,486 (60.9)	4,195 (18.9)	2,251 (10.2)	2,223 (10.0)	22,155 (99.9)	
New York City	16,911 (37.9)	11,024 (24.7)	8,392 (18.8)	8,244 (18.5)	44,571 (89.5)	
North Carolina	15,400 (61.4)	5,874 (23.4)	2,474 (9.9)	1,329 (5.3)	25,077 (88.1)	
North Dakota	778 (70.7)	200 (18.2)	92 (8.4)	31 (2.8)	1,101 (98.2)	
Dhio	11,689 (59.7)	4,727 (24.2)	1,915 (9.8)	1,242 (6.3)	19,573 (97.4)	
Oklahoma	3,558 (71.3)	975 (19.5)	304 (6.1)	155 (3.1)	4,992 (99.9)	
Dregon	5,182 (60.1)	2,064 (23.9)	809 (9.4)	574 (6.7)	8,629 (99.3)	
Pennsylvania	16,327 (52.6)	7,699 (24.8)	3,829 (12.3)	3,163 (10.2)	31,018 (100.0)	
Rhode Island	1,286 (61.4)	480 (22.9)	218 (10.4)	110 (5.3)	2,094 (99.8)	
South Carolina	3,320 (65.1)	1,160 (22.7)	414 (8.1)	207 (4.1)	5,101 (100.0)	
South Dakota	285 (68.8)	88 (21.3)	**	**	414 (100.0)	
Tennessee	6,230 (64.7)	2,326 (24.2)	724 (7.5)	348 (3.6)	9,628 (99.1)	
exas	35,902 (62.7)	14,039 (24.5)	4,874 (8.5)	2,460 (4.3)	57,275 (100.0)	
Jtah	2,251 (77.0)	506 (17.3)	114 (3.9)	51 (1.7)	2,922 (100.0)	
/ermont	746 (62.5)	266 (22.3)	111 (9.3)	70 (5.9)	1,193 (99.8)	
/irginia	8,520 (54.6)	4,322 (27.7)	1,670 (10.7)	1,089 (7.0)	15,601 (100.0)	
Washington	9,911 (57.6)	4,219 (24.5)	1,713 (10.0)	1,363 (7.9)	17,206 (99.7)	
West Virginia	728 (61.5)	298 (25.2)	106 (9.0)	51 (4.3)	1,183 (100.0)	
Wyoming	20 (64.5)	9 (29.0)	100 (9.0)	JT (4.3) **	31 (100.0)	
Total	308,140 (58.2)	125,716 (23.8)	55,669 (10.5)	39,792 (7.5)	529,317 (98.1) <sup>+†</sup>	

TABLE 9. Number of reported abortions, by known number of previous induced abortions and reporting area of occurrence — selected reporting areas,\* United States, 2019

\* Data from 44 reporting areas; excludes eight reporting areas (California, District of Columbia, Illinois, Maryland, New Hampshire, New Mexico, New York State, and Wisconsin) that did not report, did not report by number of previous induced abortions, or did not meet reporting standards.

<sup>†</sup> Percentages for the individual component categories might not add to 100% because of rounding.

§ Percentage is calculated as the number of abortions reported by known number of previous induced abortions divided by the sum of abortions reported by known and unknown number of previous induced abortions. Values ≥99.95% are rounded to 100.0%.

<sup>¶</sup> Reporting to the central health agency is not required. Data are requested from hospitals and licensed ambulatory care facilities only.

\*\* Cells with a value in the range of 1-4 or cells that would allow for calculation of these small values have been suppressed.

<sup>++</sup> Percentage based on a total of 539,573 abortions reported among the areas that met reporting standards for the number of previous induced abortions.

States, 2019			Weeks o	f gestation				Total abortions reported by known gestational age
	≤6	7–9	10–13	14–15	16-17	18–20	≥21	<u> </u>
State/Area	No. (%) <sup>§</sup>	No. (%)	No. (%)	No. (%)	No. (%)	No. (%)	No. (%)	No. (% of all reported abortions) <sup>¶</sup>
Alabama**	1,280 (21.3)	2,807 (46.8)	1,257 (20.9)	317 (5.3)	163 (2.7)	133 (2.2)	46 (0.8)	6,003 (99.9)
Alaska	292 (23.0)	639 (50.4)	271 (21.4)	64 (5.0)			0 (—)	1,269 (99.9)
Arizona	3,863 (29.5)	5,985 (45.7)	2,079 (15.9)	496 (3.8)	261 (2.0)	245 (1.9)	168 (1.3)	13,097 (100.0)
Arkansas**	479 (16.2)	1,265 (42.7)	862 (29.1)	150 (5.1)	82 (2.8)	97 (3.3)	28 (0.9)	2,963 (100.0)
Colorado	3,639 (40.4)	3,666 (40.7)	1,062 (11.8)	198 (2.2)	150 (1.7)	110 (1.2)	173 (1.9)	8,998 (100.0)
Connecticut	4,046 (45.7)	3,155 (35.7)	947 (10.7)	263 (3.0)	175 (2.0)	164 (1.9)	95 (1.1)	8,845 (96.1)
Delaware	536 (26.3)	1,071 (52.5)	328 (16.1)	73 (3.6)	16 (0.8)	6 (0.3)	9 (0.4)	2,039 (99.9)
Florida	52,850 (73.5)	11,641 (16.2)	4,843 (6.7)	973 (1.4)	691 (1.0)	699 (1.0)	217 (0.3)	71,914 (100.0)
Georgia	16,086 (43.6)	13,864 (37.6)	4,396 (11.9)	927 (2.5)	653 (1.8)	752 (2.0)	217 (0.5)	36,907 (100.0)
Hawaii	678 (33.9)	861 (43.0)	268 (13.4)	80 (4.0)	43 (2.1)	49 (2.4)	229 (0.0)	2,001 (99.9)
Idaho	493 (32.9)	707 (47.1)	257 (17.1)	37 (2.5)	45 (2.1) 			1,500 (99.1)
Indiana	1,924 (25.2)	4,055 (53.1)	1,618 (21.2)	9 (0.1)	8 (0.1)	17 (0.2)	6 (0.1)	7,637 (100.0)
lowa	1,652 (46.3)	1,305 (36.6)	412 (11.6)	68 (1.9)	58 (1.6)	54 (1.5)	17 (0.5)	3,566 (100.0)
Kansas	2,761 (40.0)	2,722 (39.5)	921 (13.4)	195 (2.8)	121 (1.8)	137 (2.0)	37 (0.5)	6,894 (100.0)
Kentucky	1,302 (35.5)	1,493 (40.7)	550 (15.0)	116 (3.2)	65 (1.8)	109 (3.0)	29 (0.8)	3,664 (100.0)
Louisiana	2,815 (34.6)	3,567 (43.8)	1,274 (15.7)	273 (3.4)	173 (2.1)	38 (0.5)	29 (0.8) 0 (—)	8,140 (100.0)
Maine	595 (29.5)	996 (49.3)	317 (15.7)	48 (2.4)	33 (1.6)	31 (1.5)	0 (—) 0 (—)	
	9,016 (33.0)	11,496 (42.1)	4,055 (14.9)	1,110 (4.1)	667 (2.4)	584 (2.1)	353 (1.3)	2,020 (100.0) 27,281 (99.8)
Michigan Minnesota	, , ,		, , ,	379 (3.9)	194 (2.0)	216 (2.2)	187 (1.9)	9,799 (98.6)
	3,597 (36.7) 1,117 (35.0)	3,845 (39.2) 1,421 (44.5)	1,381 (14.1) 468 (14.7)	171 (5.4)	194 (2.0)	210 (2.2) ††	187 (1.9) ††	3,194 (100.0)
Mississippi Missouri	86 (5.8)	496 (33.7)	505 (34.3)	130 (8.8)	87 (5.9)	112 (7.6)	55 (3.7)	1,471 (100.0)
Montana							11 (0.7)	
	599 (38.2)	628 (40.1)	211 (13.5)	51 (3.3)	34 (2.2)	34 (2.2)	. ,	1,568 (100.0)
Nebraska	976 (47.2)	683 (33.0)	284 (13.7)	62 (3.0)	46 (2.2)	16 (0.8)	0 (—)	2,067 (100.0)
Nevada	3,214 (38.6)	3,510 (42.1)	1,078 (12.9)	250 (3.0)	142 (1.7)	89 (1.1)	52 (0.6)	8,335 (99.1)
New Jersey <sup>§§</sup>	8,513 (39.3)	7,499 (34.6)	2,923 (13.5)	961 (4.4)	638 (2.9)	613 (2.8)	514 (2.4)	21,661 (97.7)
New Mexico	1,487 (42.7)	957 (27.5)	381 (10.9)	80 (2.3)	73 (2.1)	101 (2.9)	406 (11.6)	3,485 (88.4)
New York City	22,364 (44.9)	17,579 (35.3)	5,579 (11.2)	1,335 (2.7)	897 (1.8)	934 (1.9)	1,096 (2.2)	49,784 (100.0)
North Carolina	9,598 (33.9)	12,098 (42.8)	4,432 (15.7)	982 (3.5)	672 (2.4)	484 (1.7)	15 (0.1)	28,281 (99.4)
North Dakota	435 (38.8)	447 (39.9)	180 (16.1)	42 (3.7)	17 (1.5)	0 ()	0 ()	1,121 (100.0)
Ohio	5,523 (27.5)	9,070 (45.1)	3,558 (17.7)	848 (4.2)	531 (2.6)	477 (2.4)	95 (0.5)	20,102 (100.0)
Oklahoma	2,177 (43.6)	1,835 (36.8)	710 (14.2)	125 (2.5)	64 (1.3)	64 (1.3)	16 (0.3)	4,991 (99.9)
Oregon	4,064 (47.2)	2,924 (33.9)	949 (11.0)	241 (2.8)	129 (1.5)	149 (1.7)	160 (1.9)	8,616 (99.2)
Rhode Island	929 (44.4)	705 (33.7)	270 (12.9)	90 (4.3)	52 (2.5)	32 (1.5)	13 (0.6)	2,091 (99.6)
South Carolina**	1,063 (20.8)	1,970 (38.6)	1,740 (34.1)	298 (5.8)	8 (0.2)	13 (0.3)	9 (0.2)	5,101 (100.0)
South Dakota	64 (15.6)	224 (54.8)			0 (—)		7 (1.7)	409 (98.8)
Tennessee	1,836 (18.9)	4,939 (50.9)	2,188 (22.5)	436 (4.5)	176 (1.8)	119 (1.2)	9 (0.1)	9,703 (99.8)
Texas**	22,356 (39.0)	22,721 (39.7)	8,232 (14.4)	1,870 (3.3)	957 (1.7)	838 (1.5)	301 (0.5)	57,275 (100.0)
Utah	1,018 (34.8)	1,185 (40.6)	478 (16.4)	92 (3.1)	51 (1.7)	67 (2.3)	31 (1.1)	2,922 (100.0)
Vermont	550 (46.0)	423 (35.4)	129 (10.8)	32 (2.7)	21 (1.8)	22 (1.8)	18 (1.5)	1,195 (100.0)
Virginia	7,917 (50.8)	5,215 (33.5)	1,938 (12.4)	121 (0.8)	131 (0.8)	170 (1.1)	90 (0.6)	15,582 (99.9)
Washington	7,046 (41.0)	6,768 (39.4)	2,061 (12.0)	420 (2.4)	265 (1.5)	273 (1.6)	363 (2.1)	17,196 (99.6)
West Virginia	325 (27.5)	536 (45.3)	235 (19.9)	58 (4.9)	18 (1.5)			1,183 (100.0)
Wyoming	18 (58.1)	12 (38.7)			0 (—)	0 (—)	0 (—)	31 (100.0)
Total	211,179 (42.9)	178,985 (36.4)	65,739 (13.4)	14,471 (2.9)	8,581 (1.7)	8,064 (1.6)	4,882 (1.0)	491,901 (99.6) <sup>¶¶</sup>

TABLE 10. Number of reported abortions, by known weeks of gestation\* and reporting area of occurrence — selected reporting areas,<sup>†</sup> United States, 2019

\* Gestational age based on clinician's estimate (Alaska, Arizona, Colorado, Connecticut, Delaware, Florida, Georgia, Hawaii, Idaho, Indiana, Iowa, Kansas, Kentucky, Louisiana, Maine, Michigan, Minnesota, Mississippi, Missouri, Montana, Nebraska, Nevada, New Jersey, New Mexico, New York City, North Carolina, North Dakota, Ohio, Oregon, Rhode Island, South Dakota, Tennessee, Vermont, Washington, West Virginia, and Wyoming); gestational age calculated from the last normal menstrual period (Oklahoma and Utah); clinician's estimate of gestation based on estimated date of conception (Virginia); probable postfertilization age (Alabama, Arkansas, South Carolina, and Texas).

<sup>+</sup> Data from 43 reporting areas; excludes nine reporting areas (California, District of Columbia, Illinois, Maryland, Massachusetts, New Hampshire, New York State, Pennsylvania, and Wisconsin) that did not report, did not report by gestational age, or did not meet reporting standards.

<sup>§</sup> Percentages for the individual component categories might not add to 100% because of rounding.

<sup>1</sup> Percentage is calculated as the number of abortions reported by known gestational age divided by the sum of abortions reported by known and unknown gestational age. Values ≥99.95% are rounded to 100.0%.

\*\* Two weeks were added to the probable postfertilization age to provide a corresponding measure to gestational age based on the clinician's estimate.

<sup>++</sup> Cells with a value in the range of 1–4 or cells that would allow for calculation of these small values have been suppressed.

§§ Reporting to the central health agency is not required. Data are requested from hospitals and licensed ambulatory care facilities only.

<sup>¶¶</sup> Percentage based on a total of 493,904 abortions reported among the areas that met reporting standards for gestational age.

	Year										% Change			
Weeks of gestation	2010	2011	2012	2013	2014	2015	2016	2017	2018	2019	2010 to 2014	2015 to 2019	2018 to 2019	2010 to 2019
≤13 weeks' gestation (%) <sup>†</sup>	91.9	91.5	91.4	91.6	91.0	91.0	91.0	91.1	91.5	92.0	-1.0	1.1	0.5	0.1
≤6	34.7	34.3	35.1	34.7	33.8	34.3	34.2	35.1	36.2	37.5	-2.6	9.3	3.6	8.1
7–9	40.1	40.1	39.4	39.9	40.0	40.0	40.3	40.4	40.0	39.9	-0.2	-0.3	-0.3	-0.5
10–13	17.0	17.1	16.9	17.0	17.2	16.7	16.4	15.7	15.2	14.6	1.2	-12.6	-3.9	-14.1
>13 weeks' gestation (%) <sup>†</sup>	8.1	8.5	8.6	8.4	9.0	9.0	9.0	8.9	8.5	8.0	11.1	-11.1	-5.9	-1.2
14–15	3.3	3.4	3.5	3.4	3.5	3.5	3.6	3.4	3.4	3.2	6.1	-8.6	-5.9	-3.0
16–17	1.8	1.9	1.9	1.9	2.2	2.1	2.1	2.2	2.1	1.9	22.2	-9.5	-9.5	5.6
18–20	1.8	1.9	1.9	1.8	1.9	2.0	2.0	2.0	1.9	1.8	5.6	-10.0	-5.3	0.0
≥21	1.2	1.4	1.3	1.3	1.3	1.3	1.3	1.3	1.2	1.1	8.3	-15.4	-8.3	-8.3
Total (no.) <sup>§</sup>	508,841	481,667	457,201	435,881	426,636	414,914	408,903	394,181	395,960	398,505	NA	NA	NA	NA

TABLE 11. Percentage of reported abortions, by known weeks of gestation and year — selected reporting areas,\* United States, 2010–2019

Abbreviation: NA = not applicable.

\* Data from 34 reporting areas; excludes 18 areas (California, Connecticut, Delaware, District of Columbia, Florida, Illinois, Maine, Maryland, Massachusetts, Mississippi, Nebraska, New Hampshire, New York State, Pennsylvania, Rhode Island, Vermont, Wisconsin, and Wyoming) that did not report, did not report by weeks of gestation, or did not meet reporting standards for ≥1 year.

<sup>†</sup> Percentages for the individual component categories might not add to 100% because of rounding.

<sup>§</sup> By year, the total number of abortions represents 74.6%–98.2% of all abortions reported to CDC among the areas that met reporting standards for gestational age during 2010–2019.

		Surgical <sup>†</sup>			Medical				
	Surgical, ≤13 weeks' gestation	Surgical, >13 weeks' gestation	Surgical, unknown gestational age	Medical, ≤9 weeks' gestation	Medical, >9 weeks' gestation	Medical, unknown gestational age	Intrauterine instillation <sup>§</sup>	Hysterectomy/ Hysterotomy	Total abortions reported by known method type
State/Area	No. (%) <sup>¶</sup>	No. (%)	No. (%)	No. (%)	No. (%)	No. (%)	No. (%)	No. (%)	No. (% of all reported abortions)**
Alabama <sup>++</sup>	3,257 (54.2)	653 (10.9)	§§	2,030 (33.8)	58 (1.0)	§§	0 (—)	0 (—)	6,004 (99.9)
Alaska	895 (70.5)	65 (5.1)	0 (—)	305 (24.0)	§§	§§	§§	0 (—)	1,269 (99.9)
Arizona	6,768 (51.7)	992 (7.6)	0 (—)	5,031 (38.4)	159 (1.2)	0 (—)	137 (1.0)	0 (—)	13,087 (99.9)
Arkansas <sup>††</sup>	1,369 (46.2)	356 (12.0)	0 (—)	829 (28.0)	408 (13.8)	0 (—)	0 (—)	0 (—)	2,962 (100.0)
Colorado	2,989 (35.9)	400 (4.8)	§§	4,819 (57.8)	120 (1.4)	0 (—)	§§	0 (—)	8,334 (92.6)
Connecticut	3,747 (41.0)	687 (7.5)	136 (1.5)	4,367 (47.8)	25 (0.3)	173 (1.9)	0 (—)	0 (—)	9,135 (99.3)
Delaware	722 (36.0)	101 (5.0)	§§	1,136 (56.6)	46 (2.3)	\$\$	0 (—)	0 (—)	2,007 (98.3)
District of Columbia <sup>¶¶</sup>	2,170 (47.7)	382 (8.4)	0 (—)	NA	NA	2,000 (43.9)	0 (—)	0 (—)	4,552 (100.0)
Florida	32,315 (47.1)	2,505 (3.7)	0 (—)	33,428 (48.7)	352 (0.5)	0 (—)	0 (—)	8 (0.0)	68,608 (95.4)
Georgia	15,801 (42.8)	2,555 (6.9)	0 (—)	18,240 (49.4)	309 (0.8)	0 (—)	0 (—)	0 (—)	36,905 (100.0)
Hawaii	1,030 (51.4)	194 (9.7)	§§	776 (38.8)	§§	0 (—)	0 (—)	0 (—)	2,002 (100.0)
Idaho	826 (54.7)	42 (2.8)	10 (0.7)	621 (41.1)	8 (0.5)	§§	§§	0 (—)	1,511 (99.9)
Indiana	4,241 (55.5)	36 (0.5)	0 (—)	3,297 (43.2)	62 (0.8)	0 (—)	0 (—)	0 (—)	7,636 (100.0)
lowa	948 (26.8)	190 (5.4)	0 (—)	2,364 (66.7)	40 (1.1)	0 (—)	0 (—)	0 (—)	3,542 (99.3)
Kansas	1,959 (28.4)	486 (7.1)	0 (—)	4,364 (63.3)	82 (1.2)	0 (—)	0 (—)	0 (—)	6,891 (100.0)
Kentucky	1,512 (41.3)	306 (8.4)	0 (—)	1,828 (49.9)	18 (0.5)	0 (—)	0 (—)	0 (—)	3,664 (100.0)
Maine	888 (44.0)	106 (5.3)	§§	960 (47.6)	63 (3.1)	§§	0 (—)	0 (—)	2,018 (99.9)
Massachusetts***	NA	NA	10,377 (56.4)	NÁ	NA	7,958 (43.2)	67 (0.4)	0 (—)	18,402 (99.0)
Michigan	12,984 (47.6)	2,649 (9.7)	42 (0.2)	11,213 (41.1)	386 (1.4)	10 (0.0)	0 (—)	0 (—)	27,284 (99.8)
Minnesota	5,187 (52.2)	958 (9.6)	54 (0.5)	3,589 (36.1)	61 (0.6)	87 (0.9)	§§	\$\$	9,940 (100.0)
Mississippi	725 (22.7)	186 (5.8)	0 (—)	2,228 (69.8)	55 (1.7)	0 (—)	0 (—)	0 (—)	3,194 (100.0)
Missouri	1,076 (73.5)	367 (25.1)	0 (—)	5 (0.3)	10 (0.7)	0 (—)	§§	§§	1,463 (99.5)
Montana	524 (33.4)	128 (8.2)	0 (—)	900 (57.4)	16 (1.0)	0 (—)	0 (—)	0 (—)	1,568 (100.0)
Nebraska	686 (33.2)	122 (5.9)	0()	1,245 (60.2)	13 (0.6)	§§	0()	§§	2,068 (100.0)
Nevada	4,599 (55.0)	527 (6.3)	38 (0.5)	3,113 (37.2)	51 (0.6)	37 (0.4)	§§	§§	8,367 (99.4)
New Jersey <sup>†††</sup>	12,938 (58.3)	2,692 (12.1)	481 (2.2)	5,896 (26.6)	134 (0.6)	35 (0.2)	0 (—)	0 (—)	22,176 (100.0)
New Mexico	1,394 (39.9)	301 (8.6)	58 (1.7)	1,332 (38.2)	338 (9.7)	65 (1.9)	§§	§§	3,490 (88.5)
New York	40,495 (52.9)	6,130 (8.0)	1,399 (1.8)	23,809 (31.1)	2,125 (2.8)	2,555 (3.3)	24 (0.0)	32 (0.0)	76,569 (97.4)
New York City	29,516 (59.4)	4,113 (8.3)	0 ()	15,505 (31.2)	525 (1.1)	0 (—)	9 (0.0)	32 (0.1)	49,700 (99.8)
New York State	10,979 (40.9)	2,017 (7.5)	1,399 (5.2)	8,304 (30.9)	1,600 (6.0)	2,555 (9.5)	15 (0.1)	0 (—)	26,869 (93.3)
North Carolina	12,295 (45.9)	1,992 (7.4)	32 (0.1)	12,209 (45.6)	190 (0.7)	36 (0.1)	0 ()	12 (0.0)	26,766 (94.1)
North Dakota	698 (62.3)	59 (5.3)		361 (32.2)	§§		0()	0 (—)	1,121 (100.0)
Ohio	10,350 (51.5)	1,937 (9.6)	§§	7,716 (38.4)	91 (0.5)	0()	0()	§§	20,097 (100.0)
Oklahoma	2,152 (43.8)	263 (5.4)	§§	2,460 (50.1)	33 (0.7)	§§	§§	0 (—)	4,914 (98.4)
		, ,					§§	§§	8,684 (100.0)
							55	§§	31,013 (100.0)
Oregon Pennsylvania <sup>§§§</sup>	3,494 (40.2) NA	646 (7.4) NA	21 (0.2) 17,159 (55.3)	4,337 (49.9) NA	133 (1.5) NA	51 (0.6) 13,845 (44.6)			

# TABLE 12. Number of reported abortions, by known method type and reporting area of occurrence — selected reporting areas,\* United States, 2019

See table footnotes on the next page.

		Surgical <sup>†</sup>			Medical				
	Surgical, ≤13 weeks' gestation	Surgical, >13 weeks' gestation	Surgical, unknown gestational age	Medical, ≤9 weeks' gestation	Medical, >9 weeks' gestation	Medical, unknown gestational age	Intrauterine instillation <sup>§</sup>	Hysterectomy/ Hysterotomy	Total abortions reported by known method type
State/Area	No. (%) <sup>¶</sup>	No. (%)	No. (%)	No. (%)	No. (%)	No. (%)	No. (%)	No. (%)	No. (% of all reported abortions)**
Rhode Island	1,010 (48.3)	179 (8.6)	7 (0.3)	884 (42.2)	12 (0.6)	§§	§§	0 (—)	2,093 (99.7)
South Carolina <sup>††</sup>	1,676 (32.9)	319 (6.3)	§§	2,334 (45.8)	766 (15.0)	0 (—)	5 (0.1)	§§	5,101 (100.0)
South Dakota	272 (65.7)	0 (—)	§§	124 (30.0)	13 (3.1)	§§	0 (—)	0 (—)	414 (100.0)
Tennessee	4,034 (41.5)	716 (7.4)	8 (0.1)	4,765 (49.0)	183 (1.9)	8 (0.1)	0 (—)	5 (0.1)	9,719 (100.0)
Texas <sup>††</sup>	30,824 (53.8)	3,906 (6.8)	0 (—)	22,234 (38.8)	305 (0.5)	0 (—)	§§	§§	57,272 (100.0)
Utah	1,455 (49.8)	229 (7.8)	0 (—)	1,223 (41.9)	11 (0.4)	0 (—)	§§	§§	2,921 (100.0)
Vermont	394 (33.1)	87 (7.3)	§§	683 (57.4)	25 (2.1)	0 (—)	§§	0 (—)	1,190 (99.6)
Virginia	9,252 (59.3)	500 (3.2)	15 (0.1)	5,744 (36.8)	74 (0.5)	\$\$	§§	0 (—)	15,589 (99.9)
Washington	7,491 (43.4)	1,317 (7.6)	30 (0.2)	8,320 (48.2)	56 (0.3)	36 (0.2)	0 (—)	0 (—)	17,250 (99.9)
West Virginia	617 (52.2)	77 (6.5)	0 (—)	454 (38.4)	35 (3.0)	0 (—)	0 (—)	0 (—)	1,183 (100.0)
Wisconsin***, <sup>¶¶¶</sup>	NA	NA	4,207 (66.0)	NA	NA	2,165 (34.0)	0 (—)	0 (—)	6,372 (100.0)
Wyoming	0 (—)	0 (—)	§§	30 (96.8)	§§	0 (—)	0 (—)	0 (—)	31 (100.0)
Total	277,789 (49.0)	40,699 (7.2)	* <del>***</del>	239,770 (42.3)	7,787 (1.4)		252 (0.0)	81 (0.0)	566,378 (98.5) <sup>§§§§</sup>

# TABLE 12. (*Continued*) Number of reported abortions, by known method type and reporting area of occurrence — selected reporting areas,\* United States, 2019

Abbreviation: NA = not available.

\* Data from 47 reporting areas; excludes five reporting areas (California, Illinois, Louisiana, Maryland, and New Hampshire) that did not report, did not report by method type, or did not meet reporting standards. Areas reporting by method type with unknown gestational age or gestational age reported was not compatible with categorizations presented in this table are included.

<sup>+</sup> Includes uterine aspiration (might also be called dilation and curettage, aspiration curettage, suction curettage, manual vacuum aspiration, menstrual extraction, sharp curettage) and dilation and evacuation procedures.

<sup>§</sup> Intrauterine instillations reported at ≤12 weeks' gestation were considered as unknown for method type.

<sup>¶</sup> Percentages for the individual component categories might not add to 100% because of rounding.

\*\* Percentage is calculated as the number of abortions reported by known method type divided by the sum of abortions reported by known and unknown method type. Values ≥99.95% are rounded to 100.0%.

<sup>++</sup> Two weeks were added to the probable postfertilization age to provide a corresponding measure to gestational age based on the clinician's estimate.

<sup>§§</sup> Cells with a value in the range of 1–4 or cells that would allow for calculation of these small values have been suppressed.

<sup>¶</sup> Numbers for medical abortions at  $\leq$ 9 weeks versus >9 weeks are not presented because gestational age reported was not compatible with these categorizations.

\*\*\*\* Numbers for surgical abortions at <13 weeks versus >13 weeks and for medical abortions at <9 weeks versus >9 weeks are not presented because gestational age data were not provided by method type.

ttt Reporting to the central health agency is not required. Data are requested from hospitals and licensed ambulatory care facilities only.

§§§§ Numbers for surgical abortions <13 weeks and >13 weeks and medical abortions <9 weeks versus >9 weeks are not presented as gestational age reported was not compatible with these categorizations.

191 Includes residents only. Wisconsin reports as surgical, unspecified and does not differentiate surgical abortions from hysterectomy/hysterotomy. All abortions were reported as surgical or chemically induced. For this report, all surgical abortions were classified as surgical and all chemical abortions as medical.

\*\*\*\* For the total only, surgical abortions reported without a gestational age were distributed among the surgical abortion categories according to the distribution of surgical abortions at known gestational age.

<sup>++++</sup> For the total only, medical abortions reported without a gestational age were distributed among the medical abortion categories according to the distribution of medical abortions at known gestational age.

<sup>\$555</sup> Percentage based on a total of 575,098 abortions reported among the areas that met reporting standards for method type.

	Weeks of gestation								
	≤6	7–9	10–13	14–15	16–17	18–20	≥21	Total	
Method type	No. (%)†	No. (%)	No. (%)	No. (%)	No. (%)	No. (%)	No. (%)	No. (%)	
Surgical <sup>§</sup>									
≤13 weeks' gestation	84,850 (41.3)	90,714 (52.2)	59,346 (93.2)	NA	NA	NA	NA	234,910 (49.2)	
>13 weeks' gestation	NA	NA	NA	13,965 (99.2)	8,199 (98.3)	7,686 (96.9)	4,094 (87.0)	33,944 (7.1)	
Medical <sup>¶</sup>									
≤9 weeks' gestation	120,333 (58.6)	82,966 (47.8)	NA	NA	NA	NA	NA	203,299 (42.6)	
>9 weeks' gestation	NA	NA	4,339 (6.8)	109 (0.8)	94 (1.1)	185 (2.3)	545 (11.6)	5,272 (1.1)	
Intrauterine instillation	**	**	1 (0.0)	2 (0.0)	48 (0.6)	58 (0.7)	60 (1.3)	169 (0.0)	
Hysterectomy/ Hysterotomy	19 (0.0)	28 (0.0)	5 (0.0)	4 (0.0)	3 (0.0)	6 (0.1)	7 (0.1)	72 (0.0)	
Total	205,202 (100.0)	173,708 (100.0)	63,691 (100.0)	14,080 (100.0)	8,344 (100.0)	7,935 (100.0)	4,706 (100.0)	477,666 (100.0)	

#### TABLE 13. Number of reported abortions, by known weeks of gestation and method type — selected reporting areas,\* United States, 2019

Abbreviation: NA = not applicable.

\* Data from 42 reporting areas; excludes 10 reporting areas (California, District of Columbia, Illinois, Louisiana, Maryland, Massachusetts, New Hampshire, New York State, Pennsylvania, and Wisconsin) that did not report, did not report by weeks of gestation, did not meet reporting standards, or did not have medical abortion as a specific category on their reporting form.

<sup>+</sup> For each gestational age category, percentages of all method types might not add to 100% because of rounding.

<sup>§</sup> Includes uterine aspiration (might also be called dilation and curettage, aspiration curettage, suction curettage, manual vacuum aspiration, menstrual extraction, sharp curettage) and dilation and evacuation procedures.

<sup>¶</sup> The administration of medication or medications to induce an abortion; at ≤9 weeks' gestation, typically involves the use of mifepristone and misoprostol, and at >9 weeks' gestation, typically involves the use of vaginal prostaglandins.

\*\* Intrauterine instillations reported at ≤12 weeks' gestation have not been included with known values.

# TABLE 14. Number of reported abortions, by known weeks of gestation, age group, and race/ethnicity — selected reporting areas, United States, 2019

			Wee	eks of gestation				
	≤6	7–9	10–13	14–15	16–17	18–20	≥21	Total
Characteristic	No. (%)	No. (%)	No. (%)	No. (%)	No. (%)	No. (%)	No. (%)	No. (%)
Age group (yrs)*,†								
<15	306 (27.2)	384 (34.1)	214 (19.0)	73 (6.5)	53 (4.7)	47 (4.2)	50 (4.4)	1,127 (100.0)
15–19	14,886 (35.7)	15,785 (37.9)	7,007 (16.8)	1,536 (3.7)	948 (2.3)	962 (2.3)	561 (1.3)	41,685 (100.0)
20–24	56,003 (41.3)	50,599 (37.3)	19,052 (14.1)	4,179 (3.1)	2,398 (1.8)	2,142 (1.6)	1,226 (0.9)	135,599 (100.0)
25–29	61,791 (43.3)	52,298 (36.7)	18,882 (13.2)	3,925 (2.8)	2,294 (1.6)	2,189 (1.5)	1,242 (0.9)	142,621 (100.0)
30–34	43,257 (45.1)	34,165 (35.6)	11,747 (12.3)	2,654 (2.8)	1,523 (1.6)	1,473 (1.5)	1,022 (1.1)	95,841 (100.0)
35–39	24,816 (46.1)	18,652 (34.7)	6,425 (11.9)	1,501 (2.8)	960 (1.8)	880 (1.6)	588 (1.1)	53,822 (100.0)
≥40	9,053 (49.4)	5,919 (32.3)	1,990 (10.9)	523 (2.9)	344 (1.9)	334 (1.8)	165 (0.9)	18,328 (100.0)
Total	210,112 (43.0)	177,802 (36.4)	65,317 (13.4)	14,391 (2.9)	8,520 (1.7)	8,027 (1.6)	4,854 (1.0)	489,023 (100.0)
Race/Ethnicity*,§								
Non-Hispanic								
White	51,748 (45.4)	40,580 (35.6)	14,205 (12.5)	2,978 (2.6)	1,741 (1.5)	1,767 (1.6)	963 (0.8)	113,982 (100.0)
Black	49,644 (38.1)	49,659 (38.1)	20,818 (16.0)	4,464 (3.4)	2,543 (2.0)	2,190 (1.7)	903 (0.7)	130,221 (100.0)
Other	11,606 (47.6)	8,047 (33.0)	2,861 (11.7)	697 (2.9)	409 (1.7)	477 (2.0)	279 (1.1)	24,376 (100.0)
Hispanic	35,358 (49.5)	23,471 (32.9)	8,211 (11.5)	1,897 (2.7)	1,020 (1.4)	962 (1.3)	499 (0.7)	71,418 (100.0)
Total	148,356 (43.6)	121,757 (35.8)	46,095 (13.6)	10,036 (3.0)	5,713 (1.7)	5,396 (1.6)	2,644 (0.8)	339,997 (100.0)

\* Percentages for the individual component categories might not add to 100% because of rounding.

<sup>+</sup> Data from 43 reporting areas; excludes nine reporting areas (California, District of Columbia, Illinois, Maryland, Massachusetts, New Hampshire, New York State, Pennsylvania, and Wisconsin) that did not report, did not report weeks of gestation by age, or did not meet reporting standards.

<sup>§</sup> Data from 29 reporting areas; excludes 23 reporting areas (California, Colorado, District of Columbia, Hawaii, Illinois, Iowa, Louisiana, Maine, Maryland, Massachusetts, Missouri, Nebraska, New Hampshire, New York City, New York State, North Dakota, Ohio, Oklahoma, Oregon, Pennsylvania, Rhode Island, Washington, and Wisconsin) that did not report, did not report weeks of gestation by race/ethnicity, or did not meet reporting standards.

#### Surveillance Summaries

	Ind	uced			CFR per 100,000 legal
Year	Legal <sup>§</sup>	Illegal <sup>¶</sup>	– Unknown**	Total	abortions
973–1977					2.09
973	25	19	3	47	
974	26	6	1	33	
975	29	4	1	34	
976	11	2	1	14	
977	17	4	0	21	
978–1982					0.78
978	9	7	0	16	
979	22	0	0	22	
980	9	1	2	12	
981	8	1	0	9	
982	11	1	0	12	
983–1987					0.66
983	11	1	0	12	
984	12	0	0	12	
985	11	1	1	13	
986	11	0	2	13	
987	7	2	0	9	
988–1992					0.74
988	16	0	0	16	
989	12	1	0	13	
990	9	0	0	9	
991	11	1	0	12	
992	10	0	0	10	
993–1997					0.52
993	6	1	2	9	0.52
994	10	2	0	12	
995	4	0	0	4	
996	9	0	0	9	
997	7	0	0	7	
	,	Ŭ	0	,	0.62
998-2002	2	<u>^</u>			0.63
998	9	0	0	9	
999	4	0	0	4	
000	11	0	0	11	
001	7	1	0	8	
2002	10	0	0	10	
2003–2007					0.60
.003	10	0	0	10	
004	7	1	0	8	
005	7	0	0	7	
006	7	0	0	7	
007	6	0	0	6	
008–2012					0.65
008	12	0	0	12	
009	8	0	0	8	
010	10	0	0	10	
011	2	0	0	2	
012	4	0	0	4	
013–2018					0.41
013	4	0	0	4	
014	6	0	0	6	
015	2	0	1	3	
016	6	1	1	8	
2017	2	0	0	2	
	-	~	~		

TABLE 15. Number of deaths and case-fatality rates\* for abortion-related deaths reported to CDC, by type of abortion — United States, 1973-2018<sup>†</sup>

**Abbreviation:** CFR = case-fatality rate.

\* Number of legal induced abortion-related deaths per 100,000 reported legal induced abortions. Because a substantial number of legal induced abortions occurred outside reporting areas that provided data to CDC, national CFRs (i.e., number of legal induced abortion-related deaths per 100,000 reported legal induced abortions in the United States) were calculated with denominator data from the Guttmacher Institute's national survey of abortion-providing facilities; for 2018, the CFR was calculated using denominator data for 2017, the most recent year for which data are available. Case-fatality rates were computed for consecutive 5-year periods during 1973–2012 and then for a consecutive 6-year period during 2013–2018 because rates based on <20 cases might be unstable.

<sup>§</sup> An abortion is defined as legal if it was performed by a licensed clinician within the limits of state law.

<sup>¶</sup> An abortion is defined as illegal if it was performed by any person other than a licensed clinician.

\*\* Unknown whether abortion was induced or spontaneous.

The *Morbidity and Mortality Weekly Report (MMWR)* Series is prepared by the Centers for Disease Control and Prevention (CDC) and is available free of charge in electronic format. To receive an electronic copy each week, visit *MMWR* at *https://www.cdc.gov/mmwr/index.html*.

Readers who have difficulty accessing this PDF file may access the HTML file at https://www.cdc.gov/mmwr/volumes/70/ss/ss7009a1.htm?s\_ cid=ss7009a1\_w. Address all inquiries about the *MMWR* Series to Editor-in-Chief, *MMWR* Series, Mailstop V25-5, CDC, 1600 Clifton Rd., N.E., Atlanta, GA 30329-4027 or to *mmwrq@cdc.gov.* 

All material in the MMWR Series is in the public domain and may be used and reprinted without permission; citation as to source, however, is appreciated.

MMWR and Morbidity and Mortality Weekly Report are service marks of the U.S. Department of Health and Human Services.

Use of trade names and commercial sources is for identification only and does not imply endorsement by the U.S. Department of Health and Human Services.

References to non-CDC sites on the Internet are provided as a service to *MMWR* readers and do not constitute or imply endorsement of these organizations or their programs by CDC or the U.S. Department of Health and Human Services. CDC is not responsible for the content of these sites. URL addresses listed in *MMWR* were current as of the date of publication.

ISSN: 1546-0738 (Print)



Surveillance Summaries / Vol. 71 / No. 10

Morbidity and Mortality Weekly Report November 25, 2022

# **Abortion Surveillance — United States, 2020**



**U.S. Department of Health and Human Services** Centers for Disease Control and Prevention

#### CONTENTS

Introduction	2
Methods	2
Results	4
Discussion	
Limitations	
Public Health Implications	
References	
	····· /

The *MMWR* series of publications is published by the Center for Surveillance, Epidemiology, and Laboratory Services, Centers for Disease Control and Prevention (CDC), U.S. Department of Health and Human Services, Atlanta, GA 30329-4027.

Suggested citation: [Author names; first three, then et al., if more than six.] [Title]. MMWR Surveill Summ 2022;71(No. SS-#):[inclusive page numbers].

Centers for Disease Control and Prevention

Rochelle P. Walensky, MD, MPH, Director

Debra Houry, MD, MPH, Acting Principal Deputy Director Daniel B. Jernigan, MD, MPH, Deputy Director for Public Health Science and Surveillance Rebecca Bunnell, PhD, MEd, Director, Office of Science Jennifer Layden, MD, PhD, Deputy Director, Office of Science

Leslie Dauphin, PhD, Director, Center for Surveillance, Epidemiology, and Laboratory Services

#### MMWR Editorial and Production Staff (Serials)

Charlotte K. Kent, PhD, MPH, Editor in Chief Christine G. Casey, MD, Editor Mary Dott, MD, MPH, Online Editor Terisa F. Rutledge, Managing Editor David C. Johnson, Lead Technical Writer-Editor and Project Editor

Matthew L. Boulton, MD, MPH

Carolyn Brooks, ScD, MA

Jay C. Butler, MD

Virginia A. Caine, MD

Jonathan E. Fielding, MD, MPH, MBA

Martha F. Boyd, *Lead Visual Information Specialist* Alexander J. Gottardy, Maureen A. Leahy, Julia C. Martinroe, Stephen R. Spriggs, Tong Yang, *Visual Information Specialists* Quang M. Doan, MBA, Phyllis H. King, Terraye M. Starr, Moua Yang, *Information Technology Specialists* 

#### **MMWR** Editorial Board

Timothy F. Jones, MD, *Chairman* David W. Fleming, MD William E. Halperin, MD, DrPH, MPH Jewel Mullen, MD, MPH, MPA Jeff Niederdeppe, PhD Celeste Philip, MD, MPH Ian Branam, MA, Acting Lead Health Communication Specialist Kiana Cohen, MPH, Symone Hairston, MPH, Leslie Hamlin, Lowery Johnson, Health Communication Specialists Dewin Jimenez Will Yang, MA, Visual Information Specialist

> Patricia Quinlisk, MD, MPH Patrick L. Remington, MD, MPH Carlos Roig, MS, MA William Schaffner, MD Morgan Bobb Swanson, BS

## Abortion Surveillance — United States, 2020

Katherine Kortsmit, PhD<sup>1</sup>; Antoinette T. Nguyen, MD<sup>1</sup>; Michele G. Mandel<sup>1</sup>; Elizabeth Clark, MD<sup>1</sup>; Lisa M. Hollier, MD<sup>1</sup>; Jessica Rodenhizer, MPH<sup>1</sup>; Maura K. Whiteman, PhD<sup>1</sup>

<sup>1</sup>Division of Reproductive Health, National Center for Chronic Disease Prevention and Health Promotion, CDC

#### **Abstract**

**Problem/Condition:** CDC conducts abortion surveillance to document the number and characteristics of women obtaining legal induced abortions and number of abortion-related deaths in the United States.

#### Period Covered: 2020.

**Description of System:** Each year, CDC requests abortion data from the central health agencies for the 50 states, the District of Columbia, and New York City. For 2020, a total of 49 reporting areas voluntarily provided aggregate abortion data to CDC. Of these, 48 reporting areas provided data each year during 2011–2020. Census and natality data were used to calculate abortion rates (number of abortions per 1,000 women aged 15–44 years) and ratios (number of abortions per 1,000 live births), respectively. Abortion-related deaths from 2019 were assessed as part of CDC's Pregnancy Mortality Surveillance System (PMSS).

**Results:** A total of 620,327 abortions for 2020 were reported to CDC from 49 reporting areas. Among 48 reporting areas with data each year during 2011–2020, in 2020, a total of 615,911 abortions were reported, the abortion rate was 11.2 abortions per 1,000 women aged 15–44 years, and the abortion ratio was 198 abortions per 1,000 live births. From 2019 to 2020, the total number of abortions decreased 2% (from 625,346 total abortions), the abortion rate decreased 2% (from 11.4 abortions per 1,000 women aged 15–44 years), and the abortion ratio increased 2% (from 195 abortions per 1,000 live births). From 2011 to 2020, the total number of reported abortions decreased 15% (from 727,554), the abortion rate decreased 18% (from 13.7 abortions per 1,000 women aged 15–44 years), and the abortion ratio decreased 9% (from 217 abortions per 1,000 live births).

In 2020, women in their 20s accounted for more than half of abortions (57.2%). Women aged 20–24 and 25–29 years accounted for the highest percentages of abortions (27.9% and 29.3%, respectively) and had the highest abortion rates (19.2 and 19.0 abortions per 1,000 women aged 20–24 and 25–29 years, respectively). By contrast, adolescents aged <15 years and women aged  $\geq$ 40 years accounted for the lowest percentages of abortions (0.2% and 3.7%, respectively) and had the lowest abortion rates (0.4 and 2.6 abortions per 1,000 women aged <15 and  $\geq$ 40 years, respectively). However, abortion ratios were highest among adolescents (aged  $\leq$ 19 years) and lowest among women aged 25–39 years.

Abortion rates decreased from 2011 to 2020 among all age groups. The decrease in abortion rate was highest among adolescents compared with any other age group. From 2019 to 2020, abortion rates decreased or did not change for all age groups. Abortion ratios decreased from 2011 to 2020 for all age groups, except adolescents aged 15–19 years and women aged 25–29 years for whom abortion ratios increased. The decrease in abortion ratio was highest among women aged  $\geq$ 40 years compared with any other age group. From 2019 to 2020, abortion ratios aged <15 and women aged  $\geq$ 35 years and increased for women aged 15–34 years.

In 2020, 80.9% of abortions were performed at  $\leq 9$  weeks' gestation, and nearly all (93.1%) were performed at  $\leq 13$  weeks' gestation. During 2011–2020, the percentage of abortions performed at >13 weeks' gestation remained consistently low ( $\leq 9.2\%$ ). In 2020, the highest percentage of abortions were performed by early medical abortion at  $\leq 9$  weeks' gestation (51.0%), followed by surgical abortion at  $\leq 13$  weeks' gestation (40.0%), surgical abortion at >13 weeks' gestation (6.7%), and medical abortion at >9 weeks' gestation (2.4%); all other methods were uncommon (<0.1%). Among those that were eligible ( $\leq 9$  weeks' gestation), 63.9% of abortions were early medical abortions. In 2019, the most recent year for which PMSS data were reviewed for pregnancy-related deaths, four women died as a result of complications from legal induced abortion.

**Interpretation:** Among the 48 areas that reported data continuously during 2011–2020, overall decreases were observed during 2011–2020 in the total number, rate, and ratio of reported abortions. From 2019 to 2020, decreases also were observed in the total number and rate of reported abortions; however, a 2% increase was observed in the total abortion ratio.

**Corresponding author:** Division of Reproductive Health, National Center for Chronic Disease Prevention and Health Promotion, CDC. E-mail: cdcinfo@cdc.gov.

**Public Health Action:** Abortion surveillance can be used to help evaluate programs aimed at promoting equitable access to patient-centered quality contraceptive services in the United States to reduce unintended pregnancies.

## Introduction

This report summarizes data on legal induced abortions for 2020 that were provided voluntarily to CDC by the central health agencies of 49 reporting areas (47 states, the District of Columbia, and New York City, excluding California, Maryland, and New Hampshire) and comparisons over time for the 48 reporting areas that reported each year during 2011-2020 (47 states and New York City). This report also summarizes abortion-related deaths reported voluntarily to CDC for 2019 as part of the Pregnancy Mortality Surveillance System (PMSS). Since 1969, CDC has conducted abortion surveillance to document the number and characteristics of women obtaining legal induced abortions in the United States. After nationwide legalization of abortion in 1973, the total number, rate (number of abortions per 1,000 women aged 15-44 years), and ratio (number of abortions per 1,000 live births) of reported abortions increased rapidly, reaching the highest levels in the 1980s, before decreasing at a slow yet steady pace (1,2). During 2006-2008, a break occurred in the previously sustained pattern of decrease (3,4), although this break was followed in subsequent years by even greater decreases (5,6). In 2017, the total number, rate, and ratio of reported abortions reached historic lows (5); however, from 2018 to 2019, 1%-3% increases were observed across all measures (7). Nonetheless, despite the overall decreases, abortion incidence and practices have varied over the years and continue to vary across subpopulations (8-12), highlighting the utility of continued surveillance.

## **Methods**

## **Description of the Surveillance System**

Each year, CDC requests aggregate data from the central health agencies of the 50 states, the District of Columbia, and New York City to document the number and characteristics of women obtaining legal induced abortions in the United States. Not all persons who obtain abortions identify as women; the term "women" has been maintained in this report to be consistent with the collection and reporting of denominator data used to calculate abortion rates and ratios. This report contains data voluntarily reported to CDC as of August 19, 2022. For the purpose of surveillance, legal induced abortion is defined as an intervention performed within the limits of state law by a licensed clinician (e.g., a physician, nurse-midwife, nurse practitioner, or physician assistant) intended to terminate a suspected or known intrauterine pregnancy and that does not result in a live birth. This definition excludes management of intrauterine fetal death, early pregnancy failure/loss, ectopic pregnancy, or retained products of conception.

All abortions in this report are considered to be legally induced unless stated otherwise.

In most states and jurisdictions, collection of abortion data are facilitated by a legal requirement for hospitals, facilities, or physicians to report abortions to a central health agency (13); however, reporting is not complete in all areas, including in certain areas with reporting requirements (14). Because the reporting of abortion data to CDC is voluntary, many reporting areas have developed their own data collection forms and might not collect or provide all the information requested by CDC. As a result, the level of detail reported by CDC might vary from year to year and by reporting area. To encourage uniform collection of data, CDC has collaborated with the National Association for Public Health Statistics and Information Systems (NAPHSIS) to develop reporting standards and provide technical guidance for vital statistics personnel who collect and summarize abortion data within the United States.

## Variables and Categorization of Data

Each year, CDC sends a suggested template to central health agencies in the United States for compilation of aggregate abortion data among women obtaining legal induced abortions. Aggregate abortion numbers, without individuallevel records, are requested for the following variables:

- Age group in years of women obtaining legal induced abortions (<15, 15–19 [age group and by individual year], 20–24, 25–29, 30–34, 35–39, or ≥40)
- Gestational age of pregnancy in completed weeks at the time of abortion (≤6, 7–20 by individual week, or ≥21)
- Race (Black, White, or other [including Asian, Pacific Islander, other races, and multiple races]), ethnicity (Hispanic or non-Hispanic), and race by ethnicity
- Method type (surgical abortion, intrauterine instillation, medical [nonsurgical] abortion, or hysterectomy/hysterotomy)
- Marital status (married [including currently married or separated] or unmarried [including never married, widowed, or divorced])
- Number of previous live births (zero, one, two, three, or four or more)
- Number of previous induced abortions (zero, one, two, or three or more)
- Residence (the state, jurisdiction, territory, or foreign country in which the women obtaining the abortion lived, or, if additional details are unavailable, in-reporting area versus out-of-reporting area)

In addition, the template provided by CDC requests that aggregate abortion numbers for certain variables be crosstabulated by a second variable. The cross-tabulations presented in this report include weeks of gestation separately by method type, by age group, and by race or ethnicity.

Beginning with 2014 data, instead of reporting the clinician's estimates of gestational age or estimates of gestational age based on last menstrual period, certain areas have reported "probable postfertilization age," "clinician's estimate of gestation based on date of conception," and "probable gestational age" to CDC. To ensure consistency between data reported as postfertilization age and the data collection practices for gestational age recommended by CDC's National Center for Health Statistics (*15*), 2 weeks were added to probable postfertilization age. This method was used to account for time after last menstrual period until ovulation in a standard 28-day cycle because fertilization occurs around the time of ovulation (*16*). No modifications were made to data reported as clinician's estimate of gestational age gestational age.

In this report, medical and surgical abortions are further categorized by gestational age when available in the categories reported to CDC. Early medical abortion is defined as the administration of medications (typically mifepristone followed by misoprostol) to induce an abortion at ≤9 completed weeks' gestation consistent with U.S. Food and Drug Administration (FDA) labeling for mifepristone that was implemented in 2016 (17). CDC collects information only on the estimated number of weeks (not days) of gestation and acknowledges the conventional use of completed weeks of gestation to describe pregnancy duration; therefore, CDC's category of  $\leq 9$  weeks' gestation includes abortions through 9 weeks and 6 days. Medications (typically serial prostaglandins, sometimes administered after mifepristone) also might be used to induce an abortion at >9 weeks' gestation. Surgical abortions, which include uterine aspiration (i.e., dilation and curettage, aspiration curettage, suction curettage, manual vacuum aspiration, menstrual extraction, or sharp curettage) and dilation and evacuation procedures, are categorized as having been performed at  $\leq 13$  weeks' gestation or at >13 weeks' gestation because of differences in surgical technique at these gestational ages (18). Finally, because intrauterine instillations are unlikely to be performed early in gestation (19), abortions reported to have been performed by intrauterine instillation at ≤12 weeks' gestation are excluded from calculation of the percentage of abortions by known method type and are grouped with unknown type.

### **Measures of Abortion**

Four measures of abortion are presented in this report: 1) the number of abortions in a given population, 2) the percentage of abortions by selected characteristics, 3) the abortion rate (number of abortions per 1,000 women within a given population), and 4) the abortion ratio (number of abortions per 1,000 live births within a given population). Abortion rates adjust for differences in population size. Abortion ratios measure the relative number of pregnancies in a population that end in abortion compared with live birth.

The U.S. Census Bureau estimates of the resident female population were used as the denominator for calculating abortion rates (20-29). Overall abortion rates were calculated from the population of women aged 15-44 years living in the reporting areas that provided continuously reported data. For adolescents aged <15 years, abortion rates were calculated using the number of adolescents aged 13-14 years as the denominator; for women aged  $\geq$ 40 years, abortion rates were calculated using the number of women aged 40-44 years as the denominator. For the calculation of abortion ratios, live birth data were obtained from CDC natality files and included births to women of all ages living in the reporting areas that provided abortion data (30,31). For calculation of the total abortion rates and total ratios only, women with unknown data on selected characteristics (e.g., age, race or ethnicity, and marital status) were distributed according to the distribution of abortions among those with known information on the characteristic. For calculation of totals only, abortions for women with an unknown gestational age of pregnancy but known method type were distributed according to the distribution of abortions among those with known information on method type by gestational age to the following categories: surgical, ≤13 weeks' gestation; surgical, >13 weeks' gestation; medical, ≤9 weeks' gestation; and medical, >9 weeks' gestation.

### **Data Presentation and Analysis**

This report provides aggregate and reporting area-specific abortion numbers, rates, and ratios for the 49 areas that reported to CDC for 2020, which excluded California, Maryland, and New Hampshire. In addition, this report describes characteristics of women who obtained abortions in 2020. The data in this report are presented by the reporting area in which the abortions were performed.

The completeness and quality of data received vary by year, by variable, and by reporting area; this report only describes the characteristics of women obtaining abortions in reporting areas that met CDC reporting standards (i.e., reported at least 20 abortions overall, provided data categorized in accordance with requested variables, and had <15% unknown values for a given characteristic). Cells with a numerical value in the range of 1–4 and cells that would allow for calculation of these values have been suppressed in this report to maintain confidentiality in tables presented by reporting area of occurrence.

The percentage change in abortion measures (number, rate, and ratio of reported abortions) from the most recent past year (2019 to 2020) and during the 10-year period of analysis (2011-2020) were calculated for the 48 areas that reported every year during 2011–2020. The percentage change was also calculated and reported for abortions by age group, weeks of gestation, and early medical abortions (≤9 completed weeks' gestation) for areas that met reporting standards for these variables every year during 2011–2020. As a result, aggregate measures for 2020 in percentage change analyses might differ from the point estimates reported for 2020. These data describe the percentage changes in abortion measures over time and abortions measures among groups for each characteristic. No statistical testing was performed. Comparisons do not imply statistical significance, and lack of comment regarding the difference between values does not imply that no statistically significant difference exists.

#### **Abortion Mortality**

CDC has reported data on abortion-related deaths periodically since information on abortion mortality first was included in the 1972 abortion surveillance report (7,32). An abortion-related death is defined as a death resulting from a direct complication of an abortion (legal or illegal), an indirect complication caused by a chain of events initiated by an abortion, or an aggravation of a pre-existing condition by the physiologic effects of abortion. An abortion is categorized as legal when it is performed by a licensed clinician within the limits of state law.

Since 1987, CDC has monitored abortion-related deaths through PMSS, which includes data from all 50 states, the District of Columbia, and New York City (33). Sources of data to identify abortion-related deaths have included state vital records; media reports, including computerized searches of full-text newspaper and other print media databases; and individual case reports by public health agencies, including maternal mortality review committees, health care providers and provider organizations, private citizens, and citizen groups. For each death that is possibly related to abortion, CDC requests clinical records and autopsy reports. Two medical epidemiologists independently review these reports to determine the cause of death and whether the death was abortion related. Discrepancies are discussed and resolved by consensus. Each death is categorized by abortion type as legal induced, illegal induced, spontaneous, or unknown type.

This report provides PMSS data on induced abortion-related deaths that occurred in 2019, the most recent year for which PMSS data are available. For 1998–2019, abortion surveillance data reported to CDC cannot be used alone to calculate

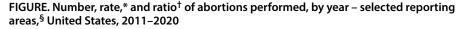
national case-fatality rates for legal induced abortions (number of legal induced abortion-related deaths per 100,000 reported legal induced abortions in the United States) because eight reporting areas did not report abortion data every year during this period (Alaska, 1998–2000; California, 1998–2019; the District of Columbia, 2016; Louisiana, 2005; Maryland, 2007-2019; New Hampshire, 1998-2019; Oklahoma, 1998-1999; and West Virginia, 2003–2004). Thus, denominator data for calculation of national legal induced abortion casefatality rates were obtained from a published report by the Guttmacher Institute that includes estimated total numbers of abortions in the United States from a national survey of abortion-providing facilities (6,34). The case-fatality rate was calculated using denominator data for 2019. Because rates determined on the basis of a numerator <20 are unstable (35), national case-fatality rates for legal induced abortion were calculated for consecutive 5-year periods during 1973-2012 and then for a consecutive 7-year period during 2013–2019.

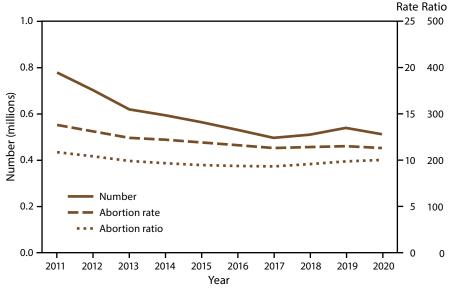
#### Results

# Total Abortions Reported to CDC by Occurrence

Among the 49 reporting areas that provided data for 2020, a total of 620,327 abortions were reported. Of these abortions, 615,911 (99.3%) were from 48 reporting areas that provided data every year during 2011–2020. In 2020, these continuously reporting areas had an abortion rate of 11.2 abortions per 1,000 women aged 15-44 years and an abortion ratio of 198 abortions per 1,000 live births (Table 1). From 2019 to 2020, the total number of reported abortions decreased 2% (from 625,346 total abortions), the abortion rate decreased 2% (from 11.4 abortions per 1,000 women aged 15-44 years), and the abortion ratio increased 2% (from 195 abortions per 1,000 live births). From 2011 to 2020, the total number of reported abortions decreased 15% (from 727,554), the abortion rate decreased 18% (from 13.7 abortions per 1,000 women aged 15-44 years), and the abortion ratio decreased 9% (from 217 abortions per 1,000 live births) (Figure).

In 2020, there was a considerable range by reporting area of occurrence in abortion rates (from 0.1 to 23.0 abortions per 1,000 women aged 15–44 years in Missouri and the District of Columbia) and abortion ratios (from two to 498 abortions per 1,000 live births in Missouri and the District of Columbia) (Table 2). The percentage of abortions obtained by out-of-area residents also varied among reporting areas (from 0.5% in Arizona to 70.7% in the District of Columbia).





\* Number of abortions per 1,000 women aged 15-44 years.

<sup>+</sup> Number of abortions per 1,000 live births.

<sup>§</sup> Data are for 48 reporting areas; excludes California, the District of Columbia, Maryland, and New Hampshire.

## Age Group, Race or Ethnicity, and Marital Status

Among the 48 areas that reported abortion numbers by women's age for 2020, women in their 20s accounted for more than half of abortions (57.2%) (Table 3). Women aged 20-24 and 25-29 years accounted for the highest percentages of abortions (27.9% and 29.3%, respectively) and had the highest abortion rates (19.2 and 19.0 abortions per 1,000 women aged 20-24 and 25-29 years, respectively). By contrast, adolescents aged <15 years and women aged  $\geq$ 40 years accounted for the lowest percentages of abortions (0.2% and 3.7%, respectively) and had the lowest abortion rates (0.4 and 2.6 abortions per 1,000 women aged <15 and ≥40 years, respectively). However, abortion ratios were highest among adolescents (859 and 363 abortions per 1,000 live births among those aged <15 years and 15-19 years, respectively) and lowest among women aged 25-39 years (205, 136, and 144 abortions per 1,000 live births among those aged 25–29, 30–34, and 35–39 years, respectively).

Among the 43 reporting areas that provided data each year by women's age for 2011–2020, this pattern across age groups was stable, with the highest percentages of abortions and the highest abortion rates occurring among women aged 20–29 years and the lowest percentages of abortions and lowest abortion rates occurring among adolescents aged <15 years and women aged  $\geq$ 40 years (Table 4). From 2011 to

2020, abortion rates decreased among all age groups, although the decreases for adolescents (56% and 48% for adolescents aged <15 and 15-19 years, respectively) were greater than the decreases for women aged  $\geq 20$  years. From 2019 to 2020, abortion rates decreased or did not change for all age groups. During 2011-2020, abortion ratios decreased for all age groups, except among adolescents aged 15-19 years and women aged 25-29 years for whom abortion ratios increased. The decrease in abortion ratio was highest among women aged  $\geq$ 40 years. From 2019 to 2020, abortion ratios decreased for adolescents aged <15 and women aged  $\geq$ 35 years and increased for women aged 15-34 years.

Among the 46 areas that reported age by individual year among adolescents for 2020, adolescents aged 18–19 years accounted for highest percentage (71.1%) of adolescent abortions and had the highest abortion rates (8.3 and 11.9 abortions per 1,000 adolescents aged 18 and 19 years, respectively) (Table 5).

Adolescents aged <15 years accounted for the lowest percentage of adolescent abortions (2.7%) and had the lowest abortion rate (0.4 abortions per 1,000 adolescents aged 13–14 years). The abortion ratio for adolescents was highest among adolescents aged <15 years (828 abortions per 1,000 live births) and was lowest among adolescents aged 17–19 years (343, 371, and 313 abortions per 1,000 live births among adolescents aged 17, 18, and 19 years, respectively).

Among the 30 areas that reported race by ethnicity data for 2020, non-Hispanic White women (White) and non-Hispanic Black women (Black) accounted for the highest percentages of all abortions (32.7% and 39.2%, respectively), and Hispanic women and non-Hispanic women in the other race category accounted for lower percentages (21.1% and 7.0%, respectively) (Table 6). White women had the lowest abortion rate (6.2 abortions per 1,000 women aged 15–44 years) and ratio (118 abortions per 1,000 live births), and Black women had the highest abortion rate (24.4 abortions per 1,000 women aged 15–44 years) and ratio (426 abortions per 1,000 live births).

Among the 40 areas that reported by marital status for 2020, 13.7% of women who obtained an abortion were married, and 86.3% were unmarried (Table 7). The abortion ratio was 46 abortions per 1,000 live births for married women and 412 abortions per 1,000 live births for unmarried women.

## Previous Live Births and Previous Induced Abortions

Among the 43 areas that reported the number of previous live births for 2020, 39.1%, 24.5%, 20.3%, 9.7%, and 6.4% of abortions reported were among women who had zero, one, two, three, or four or more previous live births, respectively (Table 8). Among the 42 areas that reported the number of previous induced abortions for 2020, 57.7%, 24.1%, 10.5%, and 7.8% of abortions reported were among women who had zero, one, two, or three or more previous induced abortions, respectively (Table 9).

## Weeks of Gestation and Method Type

Among the 41 areas that reported gestational age at the time of abortion for 2020, 80.9% of abortions were performed at  $\leq 9$  weeks' gestation, and nearly all (93.1%) were performed at  $\leq 13$  weeks' gestation (Table 10). Fewer abortions were performed at 14–20 weeks' gestation (5.8%) or at  $\geq 21$  weeks' gestation (0.9%). Among the 33 reporting areas that provided data every year on gestational age for 2011–2020, the percentage of abortions performed at  $\leq 13$  weeks' gestation changed from 91.3% to 92.5% (Table 11). However, within this gestational age range, a shift occurred toward earlier gestational ages, with the percentage of abortions performed at  $\leq 6$  weeks' gestation increasing 17% and the percentage of abortions performed at 7–9 weeks' and 10–13 weeks' gestation decreasing 2% and 21%, respectively.

Among the 46 areas that reported by method type for 2020 and included medical abortion on their reporting form, 51.0% were early medical abortions (a nonsurgical abortion at ≤9 weeks' gestation), 40.0% of abortions were surgical abortions at  $\leq 13$  weeks' gestation, 6.7% were surgical abortions at >13 weeks' gestation, and 2.4% were medical abortions at >9 weeks' gestation; other methods, including intrauterine instillation and hysterectomy/hysterotomy, were rare (<0.1%) (Table 12). During 2011–2020, a total of 37 reporting areas (excludes Alabama, California, the District of Columbia, Florida, Hawaii, Illinois, Louisiana, Maine, Maryland, New Hampshire, New Mexico, Tennessee, Vermont, Wisconsin, and Wyoming) provided continuous data and included medical abortion on their reporting form. Among these 37 areas, use of early medical abortion increased 22% from 2019 to 2020 (from 41.1% to 50.0% of abortions) and 154% from 2011 to 2020 (from 19.7% to 50.0% of abortions).

Among the 40 areas that reported abortions categorized by individual weeks of gestation and method type for 2020, surgical abortion accounted for the highest percentage of abortions at >10 weeks' gestation (Table 13). Surgical abortion accounted for 32.1% of abortions at  $\leq 6$  weeks' gestation, 41.2% of abortions at 7–9 weeks' gestation, 84.3% of abortions at 10–13 weeks' gestation, 96.2%–98.8% of abortions at 14–20 weeks' gestation, and 86.3% of abortions at  $\geq 21$  weeks' gestation. In contrast, medical abortion accounted for 67.9% of abortions at  $\leq 6$  weeks' gestation, 58.7% of abortions at 7–9 weeks' gestation, 15.7% of abortions at 10–13 weeks' gestation, 1.2%–2.9% of abortions at 14–20 weeks' gestation, and 11.8% of abortions at  $\geq 21$  weeks' gestation. For each gestational age category as applicable, abortions performed by intrauterine instillation or hysterectomy/hysterotomy were rare (<0.1%–1.7% of abortions).

## Weeks of Gestation by Age Group and Race or Ethnicity

In reporting areas that provided data that met CDC reporting standards, abortions that were categorized by weeks of gestation were further categorized by age and by race or ethnicity (Table 14). In every subgroup for these characteristics, the highest percentage of abortions occurred at ≤9 weeks' gestation. In 41 reporting areas, by age, 61.0% of adolescents aged <15 years and 75.5% of adolescents aged 15-19 years obtained an abortion at ≤9 weeks' gestation, compared with ≥80.6% among women aged ≥20 years. Conversely, 18.7% of adolescents aged <15 years and 9.1% of adolescents aged 15-19 years obtained an abortion after 13 weeks' gestation, compared with 6.3%-7.2% for women aged  $\ge 20$  years. In 28 reporting areas, by race or ethnicity, 80.1% of abortions obtained by Black women occurred at ≤9 weeks' gestation, compared with 81.5% of non-Hispanic women in the other race category, 82.0% of White women, and 83.9% of Hispanic women. Conversely, 5.4% of abortions obtained by Hispanic women occurred after 13 weeks' gestation, followed by 6.2% of White women, 6.3% of Black women, and 6.9% of non-Hispanic women in the other race category.

### **Abortion Mortality**

Using national PMSS data (33), CDC identified four abortion-related deaths for 2019, the most recent year for which data were reviewed for abortion-related deaths (Table 15). Investigation of these cases indicated all deaths were related to legal abortion.

The annual number of deaths related to legal induced abortion has fluctuated from year to year since 1973 (Table 15). The national case-fatality rate for legal induced abortion for 2013–2019 was 0.43 deaths related to legal induced abortions per 100,000 reported legal abortions. This case-fatality rate was lower than the rates for the previous 5-year periods.

## Discussion

For 2020, a total of 620,327 abortions were reported to CDC by 49 areas. Among the 48 continuously reporting areas, for 2020, the abortion rate was 11.2 abortions per 1,000 women aged 15–44 years, and the abortion ratio was 198 abortions per 1,000 live births. From 2019 to 2020, the number of abortions decreased 2%, the abortion rate decreased 2%, and the abortion ratio increased 2%. Although the rate of reported abortions declined overall from 2011 to 2020, after reaching a historic low in 2017, the overall abortion rate increased between 2018 and 2019, before declining again in 2020.

Using data from their national survey of abortion-providing facilities, the Guttmacher Institute estimated that approximately 21% of all pregnancies in the United States ended in induced abortion in 2020 (34). Multiple factors influence the incidence of abortion, including access to health care services and contraception (36–38); the availability of abortion providers and clinics (6,39,40); state regulations, such as mandatory waiting periods (41–43), parental involvement laws (44,45), and legal restrictions on abortion providers and clinics (46–52); and changes in the economy and the resulting impact on family planning decisions and contraceptive use (53).

Abortion measures in 2020 might have been affected by the COVID-19 pandemic. Factors include temporary changes that defined abortion as a nonessential service at the hospital, local, or jurisdiction level (54,55), clinic closures, and changes in practice (e.g., shift from surgical abortions to medical abortions, implementation, and uptake of telehealth) (56-60). In addition, there might have been changes in pregnancy rates because of reduced sexual activity (61,62).

Abortion measures also differ by demographic characteristics. Among areas that reported data continuously by age during 2011–2020, women in their 20s accounted for the highest percentages of abortions and had the highest abortion rates, whereas adolescents aged <15 years accounted for the lowest percentage of abortions and had the lowest abortion rate, and adolescents aged <15 years and 15–19 years had the highest abortion ratios. During 2011–2020, women aged ≥40 years accounted for a relatively small percentage of reported abortions ( $\leq$ 3.8%). However, the abortion ratio among women aged ≥40 years continues to be higher than among women aged 25–39 years.

The percentage change in adolescent abortions described in this report are important for monitoring changes in adolescent pregnancies in the United States. From 2011 to 2020, national birth data indicate that the birth rate for adolescents aged 15–19 years decreased 51% (*31*), and the data in this report indicate that the abortion rate for the same age group decreased 48%. These findings highlight that decreases in adolescent births in the United States have been accompanied by large decreases in adolescent abortions (*31*).

As in previous years, abortion rates and ratios differ across racial or ethnic groups. For example, in 2020, compared with White women, abortion rates and ratios were 3.9 and 3.6 times higher among Black women and 1.8 and 1.5 times higher among Hispanic women. Similar differences by race or ethnicity have been demonstrated in other U.S.-based studies (2,8-11,63). The factors leading to higher abortion rates among certain racial or ethnic minority groups are complex. In addition to disparities in rates of unintended pregnancies, structural factors, including unequal access to quality family planning services (66), can contribute to observed differences.

In 2020, approximately four out of five abortions occurred early in gestation ( $\leq$ 9 weeks), when the risks for complications are lowest (67-70). Over the past 10 years, this percentage increased from 74.3% in 2011 to 79.1% in 2020. Moreover, among areas that reported abortions at  $\leq 13$  weeks' gestation by individual week, the distribution of abortions by gestational age continued to shift toward earlier weeks of gestation, with the percentage of early abortions performed at  $\leq 6$  weeks' gestation increasing from 34.2% in 2011 to 39.9% in 2020. Previous research indicates that the distribution of abortions by gestational age differs by various sociodemographic characteristics (71-73). In this report, the percentage of adolescents aged ≤19 years who obtained abortions at >13 weeks' gestation was higher than the percentage among women aged  $\geq 20$  years. The gestational age when abortions are performed can be influenced by multiple factors, including jurisdiction abortion restrictions, accurate estimation of gestational age, income level, age, and presence of pregnancyrelated health conditions (41,63,70,72-77).

Changes in clinical practices have facilitated the trend of obtaining abortions earlier in pregnancy. Research conducted in the United States during the 1970s indicated that surgical abortion procedures performed at  $\leq 6$  weeks' gestation, compared with 7–12 weeks' gestation, were less likely to result in successful termination of the pregnancy (78). However, subsequent advances in technology (e.g., improved transvaginal ultrasonography and sensitivity of pregnancy tests) have allowed very early surgical abortions to be performed with completion rates exceeding 97% (79–82). Likewise, the development of early medical abortion regimens has allowed for abortions to be performed early in gestation, with completion rates for regimens that combine mifepristone and misoprostol reaching 96%–98% (82–85).

Trends for early medical abortions are reported to monitor any changes in clinical practice that might have occurred with the accumulation of evidence on the safety and effectiveness of medical abortion past 63 days of gestation (8 completed weeks' gestation) (86), changes in professional practice guidelines published in 2013 and 2014 (87,88), and the 2016 FDA extension of the gestational age limit for the use of mifepristone for early medical abortion from 63 days to 70 days (9 completed weeks' gestation) (89). Among abortions occurring at  $\leq$ 9 weeks' gestation in 2020, 63.9% of abortions were reported as early medical abortions. In 2020, the most common method among abortions reported overall was early medical abortion at  $\leq$ 9 weeks' gestation (51.0%). Among areas that reported by method type and included medical abortion on their reporting form, the percentage of all abortions performed by early medical abortion increased 154% from 2011 to 2020 and increased 22% from 2019 to 2020.

Because the annual number of deaths related to legal induced abortion is small and statistically unstable, case-fatality rates were calculated for consecutive 5-year periods during 1973–2012 and then for a consecutive 7-year period during 2013–2019. The national case-fatality rate for legal induced abortion was 0.43 per 100,000 abortions. Since the late 1970s, all rates for the preceding 5-year periods have been fewer than 1 death per 100,000 abortions, demonstrating the low risk for death associated with legal induced abortion.

## Limitations

The findings in this report are subject to at least four limitations. First, because reporting to CDC is voluntary and reporting requirements vary by the individual reporting areas (13,14), CDC is unable to report the total number of abortions performed in the United States. Of the 52 areas from which CDC requested data for 2020, California, Maryland, and New Hampshire did not submit abortion data. In 2020, the most recent year for which data are available through the Guttmacher Institute's national survey of abortion-providing facilities, abortions performed in these states accounted for approximately 20% of all abortions in the United States (34). CDC receives aggregated data from the central health agencies of reporting areas, which might result in different estimates than reported by the Guttmacher Institute. New Jersey did not have abortion reporting requirements to a centralized health agency during the period covered in this report (13), which potentially affects the representativeness of data provided to CDC. Certain reporting areas (the District of Columbia and Wyoming) have recently implemented new legislation that could improve reporting of abortion data. Nonetheless, even in reporting areas that legally require clinicians to submit a report for every abortion they perform, enforcement of this requirement varies.

Second, many states use abortion reporting forms that differ from the technical guidance that CDC developed in collaboration with NAPHSIS. Consequently, certain reporting areas do not collect all variables requested by CDC (e.g., age and race or ethnicity) or do not report the data in a manner consistent with this guidance (e.g., gestational age). Missing demographic information can reduce the extent to which the statistics in this report represent women who have had abortions. Only 30 reporting areas reported race or ethnicity data to CDC that met CDC's reporting standards. Certain areas that either do not report to CDC (e.g., California) or do not report race or ethnicity data (e.g., Illinois) have sufficiently large populations of racial or ethnic minority groups that the absence of data from these areas likely reduces the representativeness of CDC data for these variables. In addition, because of the variability in data collection for race or ethnicity among reporting areas, data for specific racial or ethnic groups beyond White, Black, and Hispanic are not requested or reported. In addition, certain areas collect gestational age data that are based on estimated date of conception or probable postfertilization age, which are not consistent with medical conventions for gestational age reporting. Without medical guidance on how to report these data, the validity and reliability of gestational age for these reporting areas is uncertain.

Third, abortion data are compiled and reported to CDC by the central health agency of the reporting area in which the abortion was performed rather than the reporting area in which the person lived. Thus, the available population (20-29) and birth data (30,31), which are organized by the states/jurisdictions in which women live, might differ from the population of women who undergo abortions in a given reporting area. This likely results in an overestimation of abortions for reporting areas in which a higher percentage of abortions are obtained by out-of-area residents and an underestimation of abortions for reporting areas where residents more frequently obtain abortions out of area. Limited abortion services, stringent regulatory requirements for obtaining an abortion, or geographic proximity to services in another state might influence where women obtain abortion services (90,91).

Finally, CDC reporting of sociodemographic characteristics of women obtaining abortions is limited to data collected on jurisdiction reporting forms. Therefore, the examination of additional demographic variables (e.g., income and education) is not possible.

## **Public Health Implications**

Ongoing surveillance of legal induced abortion is important for several reasons. First, abortion surveillance can be used to help evaluate programs aimed at promoting equitable access to patient-centered contraceptive care in the United States to reduce unintended pregnancies. Up to 42% of unintended pregnancies in the United States end in abortion (92), and use of effective contraception is a strategy to reduce unintended pregnancy (93). Efforts to improve contraceptive access have been associated with declines in the rate of abortions (36,38). Reported barriers to accessing contraception include cost, inadequate provider reimbursement and training, insufficient patient-centered counseling, lack of youth-friendly services, and low client awareness of available contraceptive methods (36-38,94-100). Reducing these barriers might help ensure equitable access to patient-centered contraceptive care and promote equitable reproductive health in the United States (101).

Second, routine abortion surveillance can be used to assess changes in clinical practice patterns over time. Information in this report on the number of abortions performed through different methods (e.g., medical or surgical) and at different gestational ages provides the denominator data that are necessary for analyses of the relative safety of abortion practices (102,103). Finally, information on the number of pregnancies ending in abortion is used in conjunction with data on births and fetal losses to estimate the number of pregnancies in the United States and determine rates for various outcomes of public health importance (12).

#### **Conflicts of Interest**

All authors have completed and submitted the International Committee of Medical Journal Editors form for disclosure of potential conflicts of interest. No potential conflicts of interest were disclosed.

#### References

- Gamble SB, Strauss LT, Parker WY, Cook DA, Zane SB, Hamdan S. Abortion surveillance—United States, 2005. MMWR Surveill Summ 2008;57(No. SS-13):1–32. PMID:19037196
- Jones RK, Kost K, Singh S, Henshaw SK, Finer LB. Trends in abortion in the United States. Clin Obstet Gynecol 2009;52:119–29. PMID:19407518
- Pazol K, Zane SB, Parker WY, Hall LR, Berg C, Cook DA. Abortion surveillance—United States, 2008. MMWR Surveill Summ 2011;60(No. SS-15):1–41. PMID:22108620
- Jones RK, Kooistra K. Abortion incidence and access to services in the United States, 2008. Perspect Sex Reprod Health 2011;43:41–50. PMID:21388504 https://doi.org/10.1363/4304111
- Kortsmit K, Jatlaoui TC, Mandel MG, et al. Abortion Surveillance— United States, 2018. MMWR Surveill Summ 2020;69(No. SS-7):1–29. PMID:33237897 https://doi.org/10.15585/mmwr.ss6907a1

- 6. Jones RK, Witwer E, Jerman J. Abortion incidence and service availability in the United States, 2017. New York, NY: Guttmacher Institute; 2019. https://www.guttmacher.org/report/ abortion-incidence-service-availability-us-2017
- 7. Kortsmit K, Mandel MG, Reeves JA, et al. Abortion Surveillance United States, 2019. MMWR Surveill Summ 2021;70(No. SS-9):1–29. PMID:34818321 https://doi.org/10.15585/mmwr.ss7009a1
- Henshaw SK, Silverman J. The characteristics and prior contraceptive use of U.S. abortion patients. Fam Plann Perspect 1988;20:158–68. PMID:3243346 https://doi.org/10.2307/2135791
- 9. Jones RK, Darroch JE, Henshaw SK. Patterns in the socioeconomic characteristics of women obtaining abortions in 2000-2001. Perspect Sex Reprod Health 2002;34:226–35. PMID:12392215 https://doi.org/10.2307/3097821
- Jones RK, Kavanaugh ML. Changes in abortion rates between 2000 and 2008 and lifetime incidence of abortion. Obstet Gynecol 2011;117:1358–66. PMID:21606746 https://doi.org/10.1097/ AOG.0b013e31821c405e
- Jones RK, Jerman J. Population group abortion rates and lifetime incidence of abortion: United States, 2008–2014. Am J Public Health 2017;107:1904–9. PMID:29048970
- Maddow-Zimet I, Kost K. Pregnancies, births and abortions in the United States, 1973–2017: national and state trends by age. New York, NY: Guttmacher Institute; 2021. https://www.guttmacher.org/report/ pregnancies-births-abortions-in-united-states-1973-2017
- 13. Guttmacher Institute. Abortion reporting requirements. New York, NY: Guttmacher Institute; 2022. https://www.guttmacher.org/state-policy/ explore/abortion-reporting-requirements
- 14. Saul R. Abortion reporting in the United States: an examination of the federal-state partnership. Fam Plann Perspect 1998;30:244–7. PMID:9782049 https://doi.org/10.2307/2991612
- 15. National Center for Health Statistics. Guide to completing the facility worksheets for the certificate of live birth and report of fetal death. Hyattsville, MD: US Department of Health and Human Services, CDC, National Center for Health Statistics; 2022. https://www.cdc.gov/nchs/ data/dvs/GuidetoCompleteFacilityWks.pdf
- Fritz MA, Speroff L. Clinical gynecologic endocrinology and infertility. Philadelphia, PA: Wolters Kluwer Health; 2012.
- 17. Mifeprex (mifepristone) [Package insert]. New York, NY: Danco Laboratories; 2016.
- Paul M, Lichtenberg ES, Borgatta L, Grimes DA, Stubblefield PG, Creinin MD. Management of unintended and abnormal pregnancy: comprehensive abortion care. Oxford, England: Blackwell Publishing Ltd.; 2009.
- Lichtman AS, Brenner P, Mishell DR Jr. Intrauterine administration of prostaglandin F2alpha as an outpatient procedure for termination of early pregnancy. Contraception 1974;9:403–8. PMID:4442283
- 20. CDC. Postcensal estimates of the resident population of the United States as of July 1, 2011, by year, state and county, age, bridged race, sex, and Hispanic origin (Vintage 2011). [File pcen\_v2011\_y11. sas7bdat]. Hyattsville, MD: US Department of Health and Human Services, CDC, National Center for Health Statistics; 2012. https:// www.cdc.gov/nchs/nvss/bridged\_race/data\_documentation. htm#vintage2011
- 21. CDC. Postcensal estimates of the resident population of the United States as of July 1, 2012, by year, state and county, age, bridged race, sex, and Hispanic origin (Vintage 2012). [File pcen\_v2012\_y12. sas7bdat]. Hyattsville, MD: US Department of Health and Human Services, CDC, National Center for Health Statistics; 2013. https:// www.cdc.gov/nchs/nvss/bridged\_race/data\_documentation. htm#vintage2012

- 22. CDC. Postcensal estimates of the resident population of the United States as of July 1, 2013, by year, state and county, age, bridged race, sex, and Hispanic origin (Vintage 2013). [File pcen\_v2013\_y13. sas7bdat]. Hyattsville, MD: US Department of Health and Human Services, CDC, National Center for Health Statistics; 2014. https://www.cdc.gov/nchs/nvss/bridged\_race/data\_documentation. htm#vintage2013
- 23. CDC. Postcensal estimates of the resident population of the United States as of July 1, 2014, by year, state and county, age, bridged race, sex, and Hispanic origin (Vintage 2014). [File pcen\_v2014\_y14. sas7bdat]. Hyattsville, MD: US Department of Health and Human Services, CDC, National Center for Health Statistics; 2015. https:// www.cdc.gov/nchs/nvss/bridged\_race/data\_documentation. htm#vintage2014
- 24. CDC. Postcensal estimates of the resident population of the United States as of July 1, 2015, by year, state and county, age, bridged race, sex, and Hispanic origin (Vintage 2015). [File pcen\_v2015\_y15. sas7bdat]. Hyattsville, MD: US Department of Health and Human Services, CDC, National Center for Health Statistics; 2016. https:// www.cdc.gov/nchs/nvss/bridged\_race/data\_documentation. htm#vintage2015
- 25. CDC. Postcensal estimates of the resident population of the United States as of July 1, 2016, by year, state and county, age, bridged race, sex, and Hispanic origin (Vintage 2016). [File pcen\_v2016\_y16. sas7bdat]. Hyattsville, MD: US Department of Health and Human Services, CDC, National Center for Health Statistics; 2017. https:// www.cdc.gov/nchs/nvss/bridged\_race/data\_documentation. htm#vintage2016
- 26. CDC. Postcensal estimates of the resident population of the United States as of July 1, 2017, by year, state and county, age, bridged race, sex, and Hispanic origin (Vintage 2017). [File pcen\_v2017\_y17. sas7bdat]. Hyattsville, MD: US Department of Health and Human Services, CDC, National Center for Health Statistics; 2018. https:// www.cdc.gov/nchs/nvss/bridged\_race/data\_documentation. htm#vintage2017
- 27. CDC. Postcensal estimates of the resident population of the United States as of July 1, 2018, by year, state and county, age, bridged race, sex, and Hispanic origin (Vintage 2018). [File pcen\_v2018\_y18. sas7bdat]. Hyattsville, MD: US Department of Health and Human Services, CDC, National Center for Health Statistics; 2019. https:// www.cdc.gov/nchs/nvss/bridged\_race/data\_documentation. htm#vintage2018
- 28. CDC. Postcensal estimates of the resident population of the United States as of July 1, 2019, by year, state and county, age, bridged race, sex, and Hispanic origin (Vintage 2019). [File pcen\_v2019\_y19. sas7bdat]. Hyattsville, MD: US Department of Health and Human Services, CDC, National Center for Health Statistics; 2020. https:// www.cdc.gov/nchs/nvss/bridged\_race/data\_documentation. htm#vintage2019
- 29. CDC. Postcensal estimates of the resident population of the United States as of July 1, 2020, by year, state and county, age, bridged race, sex, and Hispanic origin (Vintage 2020). [File pcen\_v2020\_y20. sas7bdat]. Hyattsville, MD: US Department of Health and Human Services, CDC, National Center for Health Statistics; 2021. https:// www.cdc.gov/nchs/nvss/bridged\_race/data\_documentation. htm#vintage2020
- CDC. Natality files. Hyattsville, MD: US Department of Health and Human Services, CDC, National Center for Health Statistics. https:// wonder.cdc.gov/Natality.html
- Osterman M, Hamilton B, Martin JA, Driscoll AK, Valenzuela CP. Births: Final Data for 2020. Natl Vital Stat Rep 2021;70:1–50. PMID:35157571
- 32. CDC. Abortion surveillance, 1972. Atlanta, GA: US Department of Health, Education, and Welfare, Public Health Service, CDC; 1974.

- 33. CDC. Pregnancy Mortality Surveillance System. Atlanta, GA: US Department of Health and Human Services, CDC; 2022. https://www. cdc.gov/reproductivehealth/maternal-mortality/pregnancy-mortalitysurveillance-system.htm
- 34. Jones RK, Philbin J, Kirstein M, Nash E, Lufkin K. Long-term decline in US abortions reverses, showing rising need for abortion as Supreme Court is poised to overturn Roe v. Wade. New York, NY: Guttmacher Institute; 2022. https://www.guttmacher.org/article/2022/06/ long-term-decline-us-abortions-reverses-showing-rising-need-abortionsupreme-court
- 35. Hoyert DL. Maternal mortality and related concepts. Vital Health Stat 3 2007;33:1–13. PMID:17460868
- 36. Peipert JF, Madden T, Allsworth JE, Secura GM. Preventing unintended pregnancies by providing no-cost contraception. Obstet Gynecol 2012;120:1291–7. PMID:23168752 https://doi.org/10.1097/ AOG.0b013e318273eb56
- Biggs MA, Rocca CH, Brindis CD, Hirsch H, Grossman D. Did increasing use of highly effective contraception contribute to declining abortions in Iowa? Contraception 2015;91:167–73. PMID:25465890
- Ricketts S, Klingler G, Schwalberg R. Game change in Colorado: widespread use of long-acting reversible contraceptives and rapid decline in births among young, low-income women. Perspect Sex Reprod Health 2014;46:125–32. PMID:24961366
- 39. Quast T, Gonzalez F, Ziemba R. Abortion facility closings and abortion rates in Texas. Inquiry 2017;54:54:46958017700944.
- Venator J, Fletcher J. Undue burden beyond Texas: an analysis of abortion clinic closures, births, and abortions in Wisconsin. J Policy Anal Manage 2021;40:774–813. https://doi.org/10.1002/pam.22263
- 41. Joyce TJ, Henshaw SK, Dennis A, Finer LB, Blanchard K. The impact of state mandatory counseling and waiting period laws on abortion: a literature review. New York, NY: Guttmacher Institute; 2009. https:// www.guttmacher.org/pubs/MandatoryCounseling.pdf
- 42. Sanders JN, Conway H, Jacobson J, Torres L, Turok DK. The longest wait: examining the impact of Utah's 72-hour waiting period for abortion. Womens Health Issues 2016;26:483–7. PMID:27502901 https://doi.org/10.1016/j.whi.2016.06.004
- 43. Ely G, Polmanteer RSR, Caron A. Access to abortion services in Tennessee: does distance traveled and geographic location influence return for a second appointment as required by the mandatory waiting period policy? Health Soc Work 2019;44:13–21. PMID:30561624 https://doi.org/10.1093/hsw/hly039
- 44. Dennis A, Henshaw SK, Joyce TJ, Finer LB, Blanchard K. The impact of laws requiring parental involvement for abortion: a literature review. New York, NY: Guttmacher Institute; 2009. https://www.guttmacher. org/pubs/ParentalInvolvementLaws.pdf
- 45. Ramesh S, Zimmerman L, Patel A. İmpact of parental notification on Illinois minors seeking abortion. J Adolesc Health 2016;58:290–4. PMID:26794433 https://doi.org/10.1016/j.jadohealth.2015.11.004
- 46. Grossman D, Baum S, Fuentes L, et al. Change in abortion services after implementation of a restrictive law in Texas. Contraception 2014;90:496–501. PMID:25128413
- 47. Grossman D, White K, Hopkins K, Potter JE. Change in distance to nearest facility and abortion in Texas, 2012 to 2014. JAMA 2017;317:437–9. PMID:28114666 https://doi.org/10.1001/ jama.2016.17026
- White K, Baum SE, Hopkins K, Potter JE, Grossman D. Change in second-trimester abortion after implementation of a restrictive state law. Obstet Gynecol 2019;133:771–9. PMID:30870293 https://doi. org/10.1097/AOG.00000000003183
- 49. Joyce T. The supply-side economics of abortion. N Engl J Med 2011;365:1466–9. PMID:22010912 https://doi.org/10.1056/ NEJMp1109889

- Jones RK, Ingerick M, Jerman J. Differences in abortion service delivery in hostile, middle-ground, and supportive states in 2014. Womens Health Issues 2018;28:212–8. PMID:29339010 https://doi. org/10.1016/j.whi.2017.12.003
- Raifman S, Sierra G, Grossman D, et al. Border-state abortions increased for Texas residents after House Bill 2. Contraception 2021;104:314–8. PMID:33762170 https://doi.org/10.1016/j.contraception.2021.03.017
- 52. Upadhyay UD, Weitz TA, Jones RK, Barar RE, Foster DG. Denial of abortion because of provider gestational age limits in the United States. Am J Public Health 2014;104:1687–94. PMID:23948000
- 53. Guttmacher Institute. A real-time look at the impact of the recession on women's family planning and pregnancy decisions. New York, NY: Guttmacher Institute; 2009. https://www.guttmacher.org/pubs/ RecessionFP.pdf
- Jones RK, Lindberg L, Witwer E. COVID-19 abortion bans and their implications for public health. Perspect Sex Reprod Health 2020;52:65– 8. PMID:32408393 https://doi.org/10.1363/psrh.12139
- 55. White K, Kumar B, Goyal V, Wallace R, Roberts SCM, Grossman D. Changes in abortion in Texas following an executive order ban during the coronavirus pandemic. JAMA 2021;325:691–3. PMID:33393997 https://doi.org/10.1001/jama.2020.24096
- 56. Kaller S, Muñoz MGI, Sharma S, et al. Abortion service availability during the COVID-19 pandemic: Results from a national census of abortion facilities in the U.S. Contracept X 2021;3:100067. PMID:34308330 https://doi.org/10.1016/j.conx.2021.100067
- Roberts SCM, Schroeder R, Joffe C. COVID-19 and independent abortion providers: findings from a rapid-response survey. Perspect Sex Reprod Health 2020;52:217–25. PMID:33289197 https://doi. org/10.1363/psrh.12163
- Tschann M, Ly ES, Hilliard S, Lange HLH. Changes to medication abortion clinical practices in response to the COVID-19 pandemic. Contraception 2021;104:77–81. PMID:33894247 https://doi. org/10.1016/j.contraception.2021.04.010
- Upadhyay UD, Schroeder R, Roberts SCM. Adoption of no-test and telehealth medication abortion care among independent abortion providers in response to COVID-19. Contracept X 2020;2:100049. PMID:33305255 https://doi.org/10.1016/j.conx.2020.100049
- 60. Chong E, Shochet T, Raymond E, et al. Expansion of a direct-to-patient telemedicine abortion service in the United States and experience during the COVID-19 pandemic. Contraception 2021;104:43–8. PMID:33781762 https://doi.org/10.1016/j.contraception.2021.03.019
- Masoudi M, Maasoumi R, Bragazzi NL. Effects of the COVID-19 pandemic on sexual functioning and activity: a systematic review and meta-analysis. BMC Public Health 2022;22:189. PMID:35086497
- 62. Luetke M, Hensel D, Herbenick D, Rosenberg M. Romantic relationship conflict due to the COVID-19 pandemic and changes in intimate and sexual behaviors in a nationally representative sample of American adults. J Sex Marital Ther 2020;46:747–62. PMID:32878584 https://doi.org /10.1080/0092623X.2020.1810185
- 63. Jones RK, Jerman J. Characteristics and circumstances of U.S. women who obtain very early and second-trimester abortions. PLoS One 2017;12:e0169969. PMID:28121999 https://doi.org/10.1371/journal. pone.0169969
- 64. Dehlendorf C, Rodriguez MI, Levy K, Borrero S, Steinauer J. Disparities in family planning. Am J Obstet Gynecol 2010;202:214–20. PMID:20207237 https://doi.org/10.1016/j.ajog.2009.08.022
- 65. Pazol K, Robbins CL, Black LI, et al. Receipt of selected preventive health services for women and men of reproductive age—United States, 2011–2013. MMWR Surveill Summ 2017;66(No. SS-20):1–31. PMID:29073129
- 66. Dehlendorf C, Harris LH, Weitz TA. Disparities in abortion rates: a public health approach. Am J Public Health 2013;103:1772–9. PMID:23948010

- 67. Buehler JW, Schulz KF, Grimes DA, Hogue CJ. The risk of serious complications from induced abortion: do personal characteristics make a difference? Am J Obstet Gynecol 1985;153:14–20. PMID:4036997
- Ferris LE, McMain-Klein M, Colodny N, Fellows GF, Lamont J. Factors associated with immediate abortion complications. CMAJ 1996;154:1677–85. PMID:8646655
- 69. Bartlett LA, Berg CJ, Shulman HB, et al. Risk factors for legal induced abortion-related mortality in the United States. Obstet Gynecol 2004;103:729–37. PMID:15051566 https://doi.org/10.1097/01. AOG.0000116260.81570.60
- 70. Lichtenberg ES, Paul M. Surgical abortion prior to 7 weeks of gestation. Contraception 2013;88:7–17. PMID:23574709 https://doi. org/10.1016/j.contraception.2013.02.008
- Foster DG, Kimport K. Who seeks abortions at or after 20 weeks? Perspect Sex Reprod Health 2013;45:210–8. PMID:24188634 https:// doi.org/10.1363/4521013
- 72. Jones RK, Finer LB. Who has second-trimester abortions in the United States? Contraception 2012;85:544–51. PMID:22176796 https://doi. org/10.1016/j.contraception.2011.10.012
- 73. Kiley JW, Yee LM, Niemi CM, Feinglass JM, Simon MA. Delays in request for pregnancy termination: comparison of patients in the first and second trimesters. Contraception 2010;81:446–51. PMID:20399953 https://doi.org/10.1016/j.contraception.2009.12.021
- 74. Drey EA, Foster DG, Jackson RA, Lee SJ, Cardenas LH, Darney PD. Risk factors associated with presenting for abortion in the second trimester. Obstet Gynecol 2006;107:128–35. PMID:16394050 https:// doi.org/10.1097/01.AOG.0000189095.32382.d0
- 75. Finer LB, Frohwirth LF, Dauphinee LA, Singh S, Moore AM. Timing of steps and reasons for delays in obtaining abortions in the United States. Contraception 2006;74:334–44. PMID:16982236
- 76. Goyal V, Wallace R, Dermish AI, et al. Factors associated with abortion at 12 or more weeks gestation after implementation of a restrictive Texas law. Contraception 2020;102:314–7. PMID:32592799 https://doi. org/10.1016/j.contraception.2020.06.007
- 77. Janiak E, Kawachi I, Goldberg A, Gottlieb B. Abortion barriers and perceptions of gestational age among women seeking abortion care in the latter half of the second trimester. Contraception 2014;89:322–7. PMID:24332434 https://doi.org/10.1016/j.contraception.2013.11.009
- 78. Kaunitz AM, Rovira EZ, Grimes DA, Schulz KF. Abortions that fail. Obstet Gynecol 1985;66:533–7. PMID:4047543
- Creinin MD, Edwards J. Early abortion: surgical and medical options. Curr Probl Obstet Gynecol Fertil 1997;20:1–32.
- Edwards J, Carson SA. New technologies permit safe abortion at less than six weeks' gestation and provide timely detection of ectopic gestation. Am J Obstet Gynecol 1997;176:1101–6. PMID:9166176 https://doi.org/10.1016/S0002-9378(97)70410-1
- Paul ME, Mitchell CM, Rogers AJ, Fox MC, Lackie EG. Early surgical abortion: efficacy and safety. Am J Obstet Gynecol 2002;187:407–11. PMID:12193934 https://doi.org/10.1067/mob.2002.123898
- Baldwin MK, Bednarek PH, Russo J. Safety and effectiveness of medication and aspiration abortion before or during the sixth week of pregnancy: A retrospective multicenter study. Contraception 2020;102:13-7. PMID:32298713 https://doi.org/10.1016/j. contraception.2020.04.004
- Kapp N, Baldwin MK, Rodriguez MI. Efficacy of medical abortion prior to 6 gestational weeks: a systematic review. Contraception 2018;97:90–9. PMID:28935220 https://doi.org/10.1016/j.contraception.2017.09.006
- Kapp N, Eckersberger E, Lavelanet A, Rodriguez MI. Medical abortion in the late first trimester: a systematic review. Contraception 2019;99:77–86. PMID:30444970 https://doi.org/10.1016/j.contraception.2018.11.002
- Nippita S, Paul M. Abortion. In: Hatcher R, Nelson A, Trussell J, et al., eds. Contraceptive Technology. 21st ed. New York, NY: Ayer Company Publishers, Inc.; 2018:779–827.

- Winikoff B, Dzuba IG, Chong E, et al. Extending outpatient medical abortion services through 70 days of gestational age. Obstet Gynecol 2012;120:1070–6. PMID:23090524
- National Abortion Federation. 2013 clinical policy guidelines. Washington, DC: National Abortion Federation; 2013. https://www.prochoice.org/ pubs\_research/publications/documents/2013NAFCPGsforweb.pdf
- Creinin M, Grossman DA. Medical management of first-trimester abortion. Contraception 2014;89:148–61. PMID:24795934 https:// doi.org/10.1016/j.contraception.2014.01.016
- Food and Drug Administration. Mifeprex (mifepristone) information. Silver Spring, MD: US Department of Health and Human Services, Food and Drug Administration; 2021. https://www.fda.gov/Drugs/ DrugSafety/ostmarketDrugSafetyInformationforPatientsandProviders/ ucm111323.htm
- Jerman J, Frohwirth L, Kavanaugh ML, Blades N. Barriers to abortion care and their consequences for patients traveling for services: qualitative findings from two states. Perspect Sex Reprod Health 2017;49:95–102. PMID:28394463
- 91. Smith MH, Muzyczka Z, Chakraborty P, et al. Abortion travel within the United States: an observational study of cross-state movement to obtain abortion care in 2017. Lancet Reg Health Am 2022;10.
- 92. Finer LB, Zolna MR. Declines in unintended pregnancy in the United States, 2008–2011. N Engl J Med 2016;374:843–52. PMID:26962904 https://doi.org/10.1056/NEJMsa1506575
- Trussell J, Wynn LL. Reducing unintended pregnancy in the United States. Contraception 2008;77:1–5. PMID:18082659 https://doi. org/10.1016/j.contraception.2007.09.001
- 94. Goyal V, Canfield C, Aiken ARA, Dermish A, Potter JE. Postabortion contraceptive use and continuation when long-acting reversible contraception is free. Obstet Gynecol 2017;129:655–62. PMID:28277358 https://doi.org/10.1097/AOG.000000000001926
- 95. Gyllenberg FK, Saloranta TH, But A, Gissler M, Heikinheimo O. Induced abortion in a population entitled to free-of-charge long-acting reversible contraception. Obstet Gynecol 2018;132:1453–60. PMID:30399102 https://doi.org/10.1097/AOG.000000000002966

- 96. Biggs MA, Taylor D, Upadhyay UD. Role of insurance coverage in contraceptive use after abortion. Obstet Gynecol 2017;130:1338–46. PMID:29112661 https://doi.org/10.1097/AOG.00000000002361
- 97. Boulet SL, D'Angelo DV, Morrow B, et al. Contraceptive use among nonpregnant and postpartum women at risk for unintended pregnancy, and female high school students, in the context of Zika preparedness— United States, 2011–2013 and 2015. MMWR Morb Mortal Wkly Rep 2016;65:780–7. PMID:27490117 https://doi.org/10.15585/ mmwr.mm6530e2
- Kumar N, Brown JD. Access barriers to long-acting reversible contraceptives for adolescents. J Adolesc Health 2016;59:248–53. PMID:27247239 https://doi.org/10.1016/j.jadohealth.2016.03.039
- Parks C, Peipert JF. Eliminating health disparities in unintended pregnancy with long-acting reversible contraception (LARC). Am J Obstet Gynecol 2016;214:681–8. PMID:26875950 https://doi. org/10.1016/j.ajog.2016.02.017
- 100. Klein DA, Berry-Bibee EN, Keglovitz Baker K, Malcolm NM, Rollison JM, Frederiksen BN. Providing quality family planning services to LGBTQIA individuals: a systematic review. Contraception 2018;97:378–91. PMID:29309754 https://doi.org/10.1016/j. contraception.2017.12.016
- 101. Holt K, Reed R, Crear-Perry J, Scott C, Wulf S, Dehlendorf C. Beyond same-day long-acting reversible contraceptive access: a person-centered framework for advancing high-quality, equitable contraceptive care. Am J Obstet Gynecol 2020;222:S878.e1–S.e6.
- 102. Zane S, Creanga AA, Berg CJ, et al. Abortion-Related Mortality in the United States: 1998-2010. Obstet Gynecol 2015;126:258–65. PMID:26241413 https://doi.org/10.1097/AOG.00000000000945
- CDC. Estimating the number of pregnant women in a geographic area;
   2022. Atlanta, GA: US Department of Health and Human Services, CDC; 2022.

	Selected reporting areas§	Continuously reporting areas <sup>¶</sup>					
Year	No.	No. (%)**	Rate	Ratio			
2011	730,322	727,554 (99.6)	13.7	217			
2012	699,202	696,587 (99.6)	13.1	208			
2013	664,435	661,874 (99.6)	12.4	198			
2014	652,639	649,849 (99.6)	12.1	192			
2015	638,169	636,902 (99.8)	11.8	188			
2016	623,471	623,471 (100.0)	11.6	186			
2017	612,719	609,095 (99.4)	11.2	185			
2018	619,591	614,820 (99.2)	11.3	189			
2019	629,898	625,346 (99.3)	11.4	195			
2020	620,327	615,911 (99.3)	11.2	198			

TABLE 1. Number, percentage, rate,\* and ratio<sup>†</sup> of reported abortions — selected reporting areas, United States, 2011–2020

\* Number of abortions per 1,000 women aged 15–44 years.

<sup>+</sup> Number of abortions per 1,000 live births.

<sup>§</sup> For each given year, excludes reporting areas that did not report that year's abortion numbers to CDC: California (2011–2020), the District of Columbia (2016), Maryland (2011–2020), and New Hampshire (2011–2020).

<sup>¶</sup> For all years, excludes reporting areas that did not report abortion numbers every year during the analysis period: California, the District of Columbia, Maryland, and New Hampshire.

\*\* Abortions from areas that reported every year during the analysis period as a percentage of all reported abortions for a given year.

#### Surveillance Summaries

	Abo	Abortions obtained by out-of-area residents		
Area	No.	Rate	Ratio	No. (%)
Alabama	5,713	6.0	99	875 (15.3)
Alaska	1,206	8.4	127	8 (0.7)
Arizona	13,273	9.3	172	72 (0.5)
Arkansas	3,154	5.4	89	390 (12.4)
Colorado	9,869	8.3	160	1,283 (13.0)
Connecticut	9,115	13.6	272	456 (5.0)
Delaware	2,281	12.5	219	272 (11.9)
District of Columbia	4,416	23.0	498	3,123 (70.7)
Florida	74,868	19.1	357	3,988 (5.3)
Georgia	37,533	17.1	306	6,411 (17.1)
Hawaii	1,809	7.0	115	32 (1.8)
Idaho	1,680	4.8	78	102 (6.1)
Illinois	46,243	18.7	347	9,686 (20.9)
Indiana	7,756	5.9	99	384 (5.0)
lowa	4,058	6.8	112	679 (16.7)
Kansas	7,526	13.4	219	3,901 (51.8)
Kentucky	4,104	4.8	79	617 (15.0)
Louisiana	7,473	8.1	130	1,240 (16.6)
Maine	2,064	8.8	179	115 (5.6)
Massachusetts	16,452	11.8	248	593 (3.6)
Michigan	29,669	15.8	248	1,620 (5.5)
				971 (9.4)
Minnesota	10,349	9.5	163	
Mississippi	3,559	6.1	100	360 (10.1)
Missouri	167	0.1	2	33 (19.8)
Montana	1,675	8.4	155	177 (10.6)
Nebraska	2,378	6.3	98	374 (15.7)
Nevada	8,633	14.1	257	471 (5.5)
New Jersey <sup>††</sup>	22,972	13.7	235	1,593 (6.9)
New Mexico	4,293	10.7	196	1,301 (30.3)
New York	63,142	16.5	302	3,670 (5.8) <sup>§§</sup>
New York City	37,523	20.9	388	3,195 (8.5)
New York State	25,619	12.6	227	2,469 (9.6)
North Carolina	30,004	14.4	257	5,117 (17.1)
North Dakota	1,174	7.9	117	338 (28.8)
Ohio	20,605	9.3	159	1,167 (5.7)
Oklahoma	3,797	4.9	80	598 (15.7)
Oregon	6,991	8.4	176	672 (9.6)
Pennsylvania	32,123	13.5	246	2,144 (6.7)
Rhode Island	2,611	12.6	258	424 (16.2)
South Carolina	5,468	5.5	98	278 (5.1)
South Dakota	125	0.8	11	19 (15.2)
Tennessee	11,243	8.4	143	
Texas	55,132	9.0	150	1,183 (2.1)
Utah	2,362	3.3	52	118 (5.0)
Vermont	1,227	10.7	239	213 (17.4)
Virginia	15,604	9.2	165	1,067 (6.8)
Washington	16,909	11.0	204	852 (5.0)
West Virginia	1,001	3.2	58	152 (15.2)
Wisconsin	6,430	5.9	106	94 (1.5)
Wyoming	91	0.8	15	22 (24.2)
Total	620,327	N/A	N/A	N/A

TABLE 2. Number, rate,\* and ratio<sup>†</sup> of reported abortions, by reporting area of occurrence and number of abortions obtained by out-of-area residents<sup>§</sup> — United States, 2020<sup>¶</sup>

**Abbreviation:** N/A = not applicable.

\* Number of abortions per 1,000 women aged 15-44 years.

<sup>†</sup> Number of abortions per 1,000 live births.

<sup>§</sup> Additional details on the reporting area in which abortions were provided, cross-tabulated by the area of residence, are available at https://www.cdc.gov/ reproductivehealth/data\_stats/Abortion.htm.

<sup>¶</sup> Data from 49 reporting areas; excludes three reporting areas (California, Maryland, and New Hampshire) that did not report.

\*\* The total abortions include those with known and unknown residence status.

<sup>††</sup> Reporting to the central health agency is not required. Data are requested from hospitals and licensed ambulatory care facilities only.

<sup>§§</sup> Residents of New York State who had abortions in New York City and residents of New York City who had abortions in New York State were excluded from the number and percentage of abortions obtained by out-of-area residents in New York.

<sup>¶</sup> Tennessee did not report data by residence; therefore, the percentage of abortions obtained in Tennessee by out-of-area residents cannot be calculated.

TABLE 3. Number of reported abortions, b	by known age group and reporting area of occurrence –	— selected reporting areas,* United States, 2020

				Age group (yrs)				Total abortions reported
	<15	15–19	20–24	25–29	30–34	35–39	≥40	by known age
Area	No. (%)†	No. (%)	No. (%)	No. (%)	No. (%)	No. (%)	No. (%)	No. (% of all reported abortions) <sup>§</sup>
Alabama	21 (0.4)	483 (8.5)	1,746 (30.6)	1,768 (31.0)	1,019 (17.9)	533 (9.3)	137 (2.4)	5,707 (99.9)
Alaska	7 (0.6)	121 (10.0)	361 (29.9)	319 (26.5)	238 (19.7)	121 (10.0)	39 (3.2)	1,206 (100.0)
Arizona	24 (0.2)	1,202 (9.1)	4,033 (30.4)	3,656 (27.5)	2,519 (19.0)	1,371 (10.3)	468 (3.5)	13,273 (100.0)
Arkansas	11 (0.3)	293 (9.3)	965 (30.6)	961 (30.5)	556 (17.7)	279 (8.9)	84 (2.7)	3,149 (99.8)
Colorado	28 (0.3)	929 (9.4)	2,897 (29.4)	2,812 (28.5)	1,890 (19.2)	953 (9.7)	357 (3.6)	9,866 (100.0)
Connecticut	15 (0.2)	770 (8.5)	2,575 (28.3)	2,556 (28.1)	1,849 (20.3)	1,017 (11.2)	325 (3.6)	9,107 (99.9)
Delaware	8 (0.4)	221 (9.7)	656 (28.8)	646 (28.3)	424 (18.6)	248 (10.9)	78 (3.4)	2,281 (100.0)
District of Columbia	11 (0.2)	407 (9.2)	1,273 (28.8)	1,366 (31.0)	819 (18.6)	407 (9.2)	130 (2.9)	4,413 (99.9)
Florida	124 (0.2)	5,157 (6.9)	20,017 (26.8)	21,866 (29.3)	15,876 (21.2)	8,613 (11.5)	3,087 (4.1)	74,740 (99.8)
Georgia	66 (0.2)	2,666 (7.1)	10,444 (27.8)	11,572 (30.8)	7,674 (20.4)	3,814 (10.2)	1,297 (3.5)	37,533 (100.0)
Hawaii	¶	157 (8.7)	501 (27.7)	499 (27.6)	334 (18.5)	218 (12.1)	_1	1,809 (100.0)
daho	9 (0.5)	195 (11.6)	546 (32.5)	423 (25.2)	279 (16.6)	174 (10.4)	54 (3.2)	1,680 (100.0)
Illinois	88 (0.2)	3,775 (8.2)	13,022 (28.3)	14,343 (31.2)	8,809 (19.1)	4,554 (9.9)	1,438 (3.1)	46,029 (99.5)
Indiana	16 (0.2)	699 (9.0)	2,367 (30.5)	2,232 (28.8)	1,417 (18.3)	771 (9.9)	254 (3.3)	7,756 (100.0)
owa	14 (0.3)	409 (10.1)	1,177 (29.0)	1,133 (27.9)	732 (18.0)	458 (11.3)	135 (3.3)	4,058 (100.0)
Kansas	20 (0.3)	694 (9.2)	2,355 (31.3)	2,154 (28.6)	1,288 (17.1)	761 (10.1)	254 (3.4)	7,526 (100.0)
Kentucky	13 (0.3)	353 (8.6)	1,192 (29.0)	1,229 (29.9)	779 (19.0)	399 (9.7)	139 (3.4)	4,104 (100.0)
Louisiana	22 (0.3)	634 (8.5)	2,098 (28.1)	2,257 (30.2)	1,446 (19.4)	762 (10.2)	253 (3.4)	7,472 (100.0)
Maine	7 (0.3)	164 (8.0)	553 (26.8)	584 (28.3)	419 (20.3)	267 (13.0)	67 (3.3)	2,061 (99.9)
Massachusetts	19 (0.1)	1,118 (6.8)	4,216 (25.7)	4,430 (27.0)	3,643 (22.2)	2,192 (13.4)	761 (4.6)	16,379 (99.6)
Michigan	74 (0.3)	2,360 (8.0)	8,492 (28.8)	9,275 (31.4)	5,810 (19.7)	2,625 (8.9)	881 (3.0)	29,517 (99.5)
Minnesota	28 (0.3)	857 (8.3)	2,766 (26.8)	2,938 (28.4)	2,142 (20.7)	1,186 (11.5)	419 (4.1)	10,336 (99.9)
Mississippi	12 (0.3)	296 (8.3)	1,077 (30.3)	1,145 (32.2)	636 (17.9)	315 (8.9)	78 (2.2)	3,559 (100.0)
Missouri	¶	8 (4.8)	36 (21.6)	40 (24.0)	39 (23.4)	35 (21.0)	_1	167 (100.0)
Montana	6 (0.4)	200 (11.9)	460 (27.5)	445 (26.6)	304 (18.1)	191 (11.4)	69 (4.1)	1,675 (100.0)
Nebraska	9 (0.4)	245 (10.3)	711 (29.9)	671 (28.2)	423 (17.8)	217 (9.1)	102 (4.3)	2,378 (100.0)
Nevada	22 (0.3)	795 (9.5)	2,243 (26.8)	2,308 (27.6)	1,709 (20.4)	955 (11.4)	331 (4.0)	8,363 (96.9)
New Jersey**	42 (0.2)	1,983 (8.6)	5,929 (25.8)	6,625 (28.8)	4,721 (20.6)	2,634 (11.5)	1,033 (4.5)	22,967 (100.0)
New Mexico	23 (0.6)	491 (11.9)	1,296 (31.5)	1,060 (25.8)	707 (17.2)	411 (10.0)	123 (3.0)	4,111 (95.8)
New York	126 (0.2)	5,338 (8.5)	16,336 (25.9)	17,895 (28.4)	13,126 (20.8)	7,396 (11.7)	2,745 (4.4)	62,962 (99.7)
New York City	58 (0.2)	2,931 (7.8)	9,339 (24.9)	10,729 (28.6)	8,114 (21.6)	4,562 (12.2)	1,790 (4.8)	37,523 (100.0)
New York State	68 (0.3)	2,407 (9.5)	6,997 (27.5)	7,166 (28.2)	5,012 (19.7)	2,834 (11.1)	955 (3.8)	25,439 (99.3)
North Carolina	56 (0.2)	2,201 (7.6)	8,204 (28.3)	8,818 (30.4)	5,832 (20.1)	2,950 (10.2)	906 (3.1)	28,967 (96.5)
North Dakota		109 (9.3)	352 (30.0)	336 (28.6)	225 (19.2)	109 (9.3)		1,174 (100.0)
Ohio	52 (0.3)	1,702 (8.3)	5,915 (28.7)	6,285 (30.5)	3,945 (19.1)	1,993 (9.7)	713 (3.5)	20,605 (100.0)
Oklahoma	21 (0.6)	373 (9.8)	1,208 (31.9)	1,061 (28.0)	687 (18.1)	318 (8.4)	121 (3.2)	3,789 (99.8)
Oregon	20 (0.3)	653 (9.3)	2,089 (29.9)	1,819 (26.0)	1,303 (18.6)	775 (11.1)	332 (4.7)	6,991 (100.0)
Pennsylvania	102 (0.3)	2,437 (7.6)	8,627 (26.9)	9,841 (30.6)	6,682 (20.8)	3,344 (10.4)	1,090 (3.4)	32,123 (100.0)
Rhode Island	¶	203 (7.8)	770 (29.5)	755 (28.9)	519 (19.9)	265 (10.2)	1	2,610 (100.0)
South Carolina	14 (0.3)	495 (9.1)	1,556 (28.5)	1,590 (29.1)	1,050 (19.2)	581 (10.6)	182 (3.3)	5,468 (100.0)
South Dakota	1	9 (7.2)	38 (30.4)	37 (29.6)	28 (22.4)	9 (7.2)	_1	125 (100.0)
Texas	107 (0.2)	4,611 (8.4)	16,276 (29.5)	15,793 (28.6)	10,486 (19.0)	5,900 (10.7)	1,959 (3.6)	55,132 (100.0)
Jtah	6 (0.3)	276 (11.7)	760 (32.2)	583 (24.7)	402 (17.1)	234 (9.9)	96 (4.1)	2,357 (99.8)
Vermont	6 (0.5)	94 (7.7)	330 (26.9)	329 (26.8)	255 (20.8)	157 (12.8)	56 (4.6)	1,227 (100.0)
Virginia	21 (0.1)	1,065 (6.8)	4,130 (26.5)	4,576 (29.3)	3,271 (21.0)	1,904 (12.2)	631 (4.0)	15,598 (100.0)
Washington	36 (0.2)	1,597 (9.5)	4,698 (27.8)	4,473 (26.5)	3,347 (19.8)	2,032 (12.0)	698 (4.1)	16,881 (99.8)
West Virginia		90 (9.0)	306 (30.6)	317 (31.7)	170 (17.0)	85 (8.5)		1,001 (100.0)
Wisconsin	14 (0.2)	627 (9.8)	1,908 (29.7)	1,864 (29.0)	1,196 (18.6)	617 (9.6)	204 (3.2)	6,430 (100.0)
Wyoming	0 (—)	7 (7.7)	22 (24.2)	24 (26.4)	21 (23.1)	10 (11.0)	7 (7.7)	91 (100.0)
Total	1,333 (0.2)	49,569 (8.2)	169,529 (27.9)	177,709 (29.3)	121,046 (19.9)	65,160 (10.7)	22,407 (3.7)	606,753 (99.6) <sup>††</sup>
Abortion rate <sup>§§</sup>	0.4	5.8	19.2	19.0	13.0	7.2	2.6	N/A
Abortion ratio <sup>¶¶</sup>	859	363	296	205	136	144	219	N/A

Abbreviation: N/A = not applicable.

\* Data from 48 reporting areas; excludes four reporting areas (California, Maryland, New Hampshire, and Tennessee) that did not report, did not report by age, or did not meet reporting standards. † Percentages for the individual component categories might not add to 100% because of rounding.

<sup>§</sup> Percentage is calculated as the number of abortions reported by known age divided by the sum of abortions reported by known and unknown age. Values ≥99.95% are rounded to 100.0%.
<sup>¶</sup> Cells with a numerical value in the range of 1–4 and cells that would allow for calculation of these small values have been suppressed.

\*\* Reporting to the central health agency is not required. Data are requested from hospitals and licensed ambulatory care facilities only.

<sup>++</sup> Percentage based on a total of 609,084 abortions reported among the areas that met reporting standards for age.

<sup>§§</sup> Number of abortions obtained by women in a given age group per 1,000 women in that same age group. Adolescents aged 13–14 years were used as the denominator for the group of adolescents aged <15 years, and women aged 40–44 years were used as the denominator for the group of women aged ≥40 years. For the total abortion rate only, abortions for women of unknown age were distributed according to the distribution of abortions among women of known age.</p>

<sup>11</sup> Number of abortions obtained by women in a given age group per 1,000 live births to women in that same age group. For the total abortion ratio only, abortions for women of unknown age were distributed according to the distribution of abortions among women of known age.

					,	Year					% Cł	nange
Age group (yrs)	2011	2012	2013	2014	2015	2016	2017	2018	2019	2020	2019 to 2020	2011 to 2020
Reported abo	ortions by	known age (9	%)									
<15	0.4	0.4	0.3	0.3	0.3	0.3	0.2	0.2	0.2	0.2	0.0	-50.0
15–19	13.5	12.2	11.4	10.4	9.8	9.4	9.1	8.8	8.7	8.3	-4.6	-38.5
20–24	32.9	32.7	32.7	32.1	31.1	30.0	29.3	28.5	27.8	28.1	1.1	-14.6
25–29	24.9	25.3	25.9	26.7	27.6	28.5	29.0	29.3	29.3	29.3	0.0	17.7
30–34	15.8	16.4	16.9	17.2	17.7	18.0	18.3	18.8	19.4	19.8	2.1	25.3
35–39	8.9	9.1	9.2	9.7	10.0	10.3	10.5	10.7	10.9	10.6	-2.8	19.1
≥40	3.6	3.8	3.6	3.6	3.6	3.6	3.6	3.6	3.7	3.6	-2.7	0.0
Abortion rate	2											
<15	0.9	0.8	0.6	0.5	0.5	0.4	0.4	0.4	0.4	0.4	0.0	-55.6
15–19	10.5	9.2	8.2	7.3	6.7	6.3	5.9	5.8	5.9	5.5	-6.8	-47.6
20–24	25.0	23.3	21.9	21.0	20.0	19.1	18.4	18.3	18.2	18.2	0.0	-27.2
25–29	19.5	18.9	18.2	18.2	18.0	17.8	17.4	17.7	17.9	17.9	0.0	-8.2
30–34	12.7	12.4	11.9	11.7	11.8	11.7	11.5	11.9	12.4	12.2	-1.6	-3.9
35–39	7.5	7.4	7.0	7.1	7.0	6.9	6.8	6.9	7.0	6.8	-2.9	-9.3
≥40	2.8	2.8	2.6	2.6	2.5	2.5	2.5	2.5	2.6	2.5	-3.8	-10.7
Abortion rati	0											
<15	846	801	791	744	706	743	799	878	875	816	-6.7	-3.5
15–19	328	306	302	294	293	299	306	323	338	346	2.4	5.5
20–24	286	273	264	258	253	252	252	259	264	278	5.3	-2.8
25–29	178	174	169	167	168	170	172	179	185	191	3.2	7.3
30–34	132	128	121	116	116	113	115	119	125	127	1.6	-3.8
35–39	164	157	147	144	140	136	134	135	138	135	-2.2	-17.7
≥40	274	269	244	240	228	219	211	207	214	206	-3.7	-24.8
Total no. <sup>¶,</sup> **	624,711	595,784	565,418	553,940	542,330	531,735	517,522	522,703	529,942	524,221	N/A	N/A

TABLE 4. Percentage, rate,\* and ratio<sup>†</sup> of reported abortions, by known age group and year — selected reporting areas,<sup>§</sup> United States, 2011–2020

**Abbreviation:** N/A = not applicable.

\* Number of abortions obtained by women in a given age group per 1,000 women in that same age group. Adolescents aged 13–14 years were used as the denominator for the group of adolescents aged <15 years, and women aged 40–44 years were used as the denominator for the group of women aged ≥40 years. Abortions for women of unknown age were distributed according to the distribution of abortions among women of known age.

<sup>+</sup> Number of abortions obtained by women in a given age group per 1,000 live births to women in that same age group. Abortions for women of unknown age were distributed according to the distribution of abortions among women of known age.

<sup>§</sup> Data from 43 reporting areas; excludes nine reporting areas (California, the District of Columbia, Florida, Maine, Maryland, New Hampshire, Tennessee, Vermont, and Wyoming) that did not report, did not report by age, or did not meet reporting standards for ≥1 year.

<sup>1</sup> By year, the total number of abortions represent 99.5%–99.7% of all abortions reported to CDC among the areas that met reporting standards for age during 2011–2020; reporting standards for age were applied to abortions for residents of Illinois only during 2011–2019.

\*\* The total number is different than previously reported because the total by known age is presented, and data for out-of-area residents were subsequently added for Wisconsin.

	Age (yrs)								
	<15	15	16	17	18	19			
Area	No. (%)†	No. (%)	No. (%)	No. (%)	No. (%)	No. (%)	Total no.		
Alabama	21 (4.2)	29 (5.8)	48 (9.5)	58 (11.5)	146 (29.0)	202 (40.1)	504		
Alaska	7 (5.5)	5 (3.9)	16 (12.5)	23 (18.0)	15 (11.7)	62 (48.4)	128		
Arizona	24 (2.0)	47 (3.8)	71 (5.8)	134 (10.9)	362 (29.5)	588 (48.0)	1,226		
Arkansas	11 (3.6)	15 (4.9)	21 (6.9)	41 (13.5)	81 (26.6)	135 (44.4)	304		
Colorado	28 (2.9)	49 (5.1)	78 (8.2)	137 (14.3)	270 (28.2)	395 (41.3)	957		
Delaware	§	§	§	§	§	§	§		
District of Columbia	11 (2.6)	15 (3.6)	52 (12.4)	81 (19.4)	102 (24.4)	157 (37.6)	418		
Florida	124 (2.3)	186 (3.5)	372 (7.0)	633 (12.0)	1,489 (28.2)	2,477 (46.9)	5,281		
Georgia	66 (2.4)	94 (3.4)	211 (7.7)	317 (11.6)	814 (29.8)	1,230 (45.0)	2,732		
Hawaii	§	§	§	§	§	§	§		
Idaho	9 (4.4)	7 (3.4)	20 (9.8)	17 (8.3)	66 (32.4)	85 (41.7)	204		
Indiana	16 (2.2)	39 (5.5)	60 (8.4)	82 (11.5)	199 (27.8)	319 (44.6)	715		
lowa	14 (3.3)	21 (5.0)	45 (10.6)	60 (14.2)	107 (25.3)	176 (41.6)	423		
Kansas	20 (2.8)	29 (4.1)	65 (9.1)	87 (12.2)	222 (31.1)	291 (40.8)	714		
Kentucky	13 (3.6)	23 (6.3)	41 (11.2)	49 (13.4)	91 (24.9)	149 (40.7)	366		
Louisiana	22 (3.4)	42 (6.4)	64 (9.8)	90 (13.7)	194 (29.6)	244 (37.2)	656		
Maine	7 (4.1)	6 (3.5)	25 (14.6)	34 (19.9)	47 (27.5)	52 (30.4)	171		
Massachusetts	19 (1.7)	46 (4.0)	88 (7.7)	150 (13.2)	296 (26.0)	538 (47.3)	1,137		
Michigan	74 (3.0)	104 (4.3)	198 (8.1)	348 (14.3)	696 (28.6)	1,014 (41.7)	2,434		
Minnesota	28 (3.2)	39 (4.4)	65 (7.3)	132 (14.9)	261 (29.5)	360 (40.7)	885		
Mississippi	12 (3.9)	18 (5.8)	25 (8.1)	36 (11.7)	87 (28.2)	130 (42.2)	308		
Missouri	§	§	§	§	§	§	§		
Montana	6 (2.9)	9 (4.4)	16 (7.8)	39 (18.9)	61 (29.6)	75 (36.4)	206		
Nebraska	9 (3.5)	16 (6.3)	18 (7.1)	30 (11.8)	86 (33.9)	95 (37.4)	254		
Nevada	22 (2.7)	39 (4.8)	66 (8.1)	108 (13.2)	253 (31.0)	329 (40.3)	817		
New Jersey <sup>¶</sup>	42 (2.1)	77 (3.8)	186 (9.2)	398 (19.7)	558 (27.6)	764 (37.7)	2,025		
New Mexico	23 (4.5)	30 (5.8)	42 (8.2)	100 (19.5)	125 (24.3)	194 (37.7)	514		
New York	126 (2.3)	248 (4.5)	459 (8.4)	914 (16.7)	1,515 (27.7)	2,202 (40.3)	5,464		
New York City	58 (1.9)	135 (4.5)	233 (7.8)	502 (16.8)	787 (26.3)	1,274 (42.6)	2,989		
New York State	68 (2.7)	113 (4.6)	226 (9.1)	412 (16.6)	728 (29.4)	928 (37.5)	2,475		
North Carolina	56 (2.5)	94 (4.2)	186 (8.2)	252 (11.2)	665 (29.5)	1,004 (44.5)	2,257		
North Dakota	§	§	§	§	§	§	§		
Ohio	52 (3.0)	100 (5.7)	133 (7.6)	236 (13.5)	524 (29.9)	709 (40.4)	1,754		
Oklahoma	21 (5.3)	9 (2.3)	32 (8.1)	40 (10.2)	118 (29.9)	174 (44.2)	394		
Oregon	20 (3.0)	32 (4.8)	53 (7.9)	78 (11.6)	210 (31.2)	280 (41.6)	673		
Pennsylvania	102 (4.0)	130 (5.1)	212 (8.3)	311 (12.2)	713 (28.1)	1,071 (42.2)	2,539		
Rhode Island	§	§	§	§	§	§	§		
South Carolina	14 (2.8)	16 (3.1)	42 (8.3)	118 (23.2)	130 (25.5)	189 (37.1)	509		
South Dakota	§	§	§	§	§	§	§		
Texas	107 (2.3)	179 (3.8)	388 (8.2)	603 (12.8)	1,339 (28.4)	2,102 (44.6)	4,718		
Utah	6 (2.1)	13 (4.6)	16 (5.7)	27 (9.6)	85 (30.1)	135 (47.9)	282		
Vermont	§	§	§	§	§	§	§		
Virginia	21 (1.9)	51 (4.7)	86 (7.9)	136 (12.5)	321 (29.6)	471 (43.4)	1,086		
Washington	36 (2.2)	77 (4.7)	130 (8.0)	238 (14.6)	465 (28.5)	687 (42.1)	1,633		
West Virginia	§	§	§	§	ś	§	§		
Wisconsin**	14 (2.2)	34 (5.4)	54 (8.6)	83 (13.2)	199 (31.6)	246 (39.0)	630		
Wyoming	§	§	§	§	§	§	§		
Total	1,230 (2.7)	1,997 (4.3)	3,765 (8.1)	6,354 (13.7)	13,198 (28.5)	19,699 (42.6)	46,243		
Abortion rate <sup>††</sup>	0.4	1.2	2.3	4.0	8.3	11.9	N/A		
Abortion ratio <sup>§§</sup>	828	517	404	343	371	313	N/A		
		•							

TABLE 5. Number of reported abortions among adolescents, by known age and reporting area of occurrence — selected reporting areas,\* United States, 2020

**Abbreviation:** N/A = not applicable.

\* Data from 46 reporting areas; excludes six reporting areas (California, Connecticut, Illinois, Maryland, New Hampshire, and Tennessee) that did not report, did not report age among adolescents by individual year, or did not meet reporting standards.

<sup>†</sup> Percentages for the individual component categories might not add to 100% because of rounding.

<sup>§</sup> Cells with a numerical value in the range of 1–4 and cells that would allow for calculation of these small values have been suppressed.

<sup>1</sup> Reporting to the central health agency is not required. Data are requested from hospitals and licensed ambulatory care facilities only.

\*\* Includes residents only.

<sup>++</sup> Number of abortions obtained by women in a given age group per 1,000 women in that same age group. Adolescents aged 13–14 years were used as the denominator for the group of adolescents aged <15 years. For the total abortion rate only, abortions for women of unknown age were distributed according to the distribution of abortions among women of known age.

<sup>\$§</sup> Number of abortions obtained by women in a given age group per 1,000 live births to women in that same age group. For the total abortion ratio only, abortions for women of unknown age were distributed according to the distribution of abortions among women of known age.

		Non-Hispanic			Total abortions reported by known	
	White	Black	Other <sup>†</sup>	Hispanic	race or ethnicity	
Area	No. (%) <sup>§</sup>	No. (%)	No. (%)	No. (%)	No. (% of all reported abortions) $^{\P}$	
Alabama	1,485 (26.0)	3,769 (66.1)	116 (2.0)	334 (5.9)	5,704 (99.8)	
Alaska	530 (47.2)	77 (6.9)	459 (40.9)	56 (5.0)	1,122 (93.0)	
Arizona	4,705 (36.4)	1,606 (12.4)	1,244 (9.6)	5,374 (41.6)	12,929 (97.4)	
Arkansas	1,145 (36.5)	1,704 (54.4)	103 (3.3)	182 (5.8)	3,134 (99.4)	
Connecticut	3,037 (33.8)	2,452 (27.3)	551 (6.1)	2,951 (32.8)	8,991 (98.6)	
Delaware	858 (37.6)	1,065 (46.7)	48 (2.1)	310 (13.6)	2,281 (100.0)	
District of Columbia	651 (16.2)	31 (0.8)	2,610 (64.9)	727 (18.1)	4,019 (91.0)	
Florida	20,706 (29.6)	26,213 (37.5)	2,684 (3.8)	20,299 (29.0)	69,902 (93.4)	
Georgia	6,888 (19.5)	23,534 (66.5)	1,689 (4.8)	3,256 (9.2)	35,367 (94.2)	
Idaho	1,107 (70.0)	38 (2.4)	67 (4.2)	369 (23.3)	1,581 (94.1)	
Indiana	3,603 (47.2)	2,648 (34.7)	557 (7.3)	832 (10.9)	7,640 (98.5)	
Kansas	3,889 (51.8)	1,913 (25.5)	613 (8.2)	1,097 (14.6)	7,512 (99.8)	
Kentucky	2,192 (53.7)	1,412 (34.6)	170 (4.2)	310 (7.6)	4,084 (99.5)	
Michigan	10,498 (36.9)	15,470 (54.4)	1,418 (5.0)	1,028 (3.6)	28,414 (95.8)	
Minnesota	4,646 (49.7)	2,853 (30.5)	1,229 (13.2)	616 (6.6)	9,344 (90.3)	
Mississippi	624 (17.6)	2,749 (77.3)	79 (2.2)	103 (2.9)	3,555 (99.9)	
Missouri	87 (56.1)	49 (31.6)	12 (7.7)	7 (4.5)	155 (92.8)	
Montana	1,381 (82.4)	28 (1.7)	165 (9.9)	101 (6.0)	1,675 (100.0)	
Nevada	2,766 (34.4)	1,753 (21.8)	1,000 (12.4)	2,529 (31.4)	8,048 (93.2)	
New Mexico	966 (25.6)	218 (5.8)	393 (10.4)	2,190 (58.1)	3,767 (87.7)	
North Carolina	7,871 (27.9)	14,738 (52.3)	2,049 (7.3)	3,548 (12.6)	28,206 (94.0)	
Oregon	4,143 (61.8)	395 (5.9)	738 (11.0)	1,430 (21.3)	6,706 (95.9)	
South Carolina	2,404 (44.0)	2,363 (43.2)	244 (4.5)	457 (8.4)	5,468 (100.0)	
South Dakota	80 (64.0)	**	**	6 (4.8)	125 (100.0)	
Texas <sup>††</sup>	14,473 (26.6)	16,393 (30.1)	3,450 (6.3)	20,152 (37.0)	54,468 (98.8)	
Utah	1,326 (56.4)	106 (4.5)	182 (7.7)	736 (31.3)	2,350 (99.5)	
Vermont	1,054 (87.7)	56 (4.7)	57 (4.7)	35 (2.9)	1,202 (98.0)	
Virginia	4,895 (33.9)	6,746 (46.7)	1,457 (10.1)	1,356 (9.4)	14,454 (92.6)	
West Virginia	836 (83.5)	143 (14.3)	17 (1.7)	5 (0.5)	1,001 (100.0)	
Wyoming	58 (68.2)	**	**	24 (28.2)	85 (93.4)	
Total	108,904 (32.7)	130,538 (39.2)	23,427 (7.0)	70,420 (21.1)	333,289 (95.5) <sup>§§</sup>	
Abortion rate <sup>¶¶</sup>	6.2	24.4	12.7	11.4	N/A	
Abortion ratio***	118	426	186	173	N/A	

TABLE 6. Number of reported abortions, by known race or ethnicity and reporting area of occurrence — selected reporting areas,\* United States, 2020

Abbreviation: N/A = not applicable.

\* Data from 30 reporting areas; excludes 22 reporting areas (California, Colorado, Hawaii, Illinois, Iowa, Louisiana, Maine, Maryland, Massachusetts, Nebraska, New Hampshire, New Jersey, New York City, New York State, North Dakota, Ohio, Oklahoma, Pennsylvania, Rhode Island, Tennessee, Washington, and Wisconsin) that did not report, did not report by race or ethnicity, or did not meet reporting standards.

<sup>+</sup> Including Asian (Indian, Chinese, Filipino, Japanese, Korean, Vietnamese, or other Asian), Pacific Islander (Native Hawaiian, Guamanian or Chamorro, Samoan, or other Pacific Islander), other races, and multiple races.

§ Percentages for the individual component categories might not add to 100% because of rounding.

<sup>¶</sup> Percentage is calculated as the number of abortions reported by known race or ethnicity divided by the sum of abortions reported by known and unknown race or ethnicity. Values ≥99.95% are rounded to 100.0%.

\*\* Cells with a numerical value in the range of 1–4 and cells that would allow for calculation of these small values have been suppressed.

<sup>++</sup> Reporting form contains only one question for race or ethnicity; therefore, abortions reported for women of White, Black, and other races (Asian and Native American) are not explicitly identified as non-Hispanic.

§§ Percentage based on a total of 348,975 abortions reported among the areas that met reporting standards for race and ethnicity.

<sup>11</sup> Number of abortions obtained by women in a given racial or ethnic group per 1,000 women aged 15–44 years in that same racial or ethnic group. For the total abortion rate only, abortions for women of unknown race or ethnicity were distributed according to the distribution of abortions among women of known race or ethnicity.

\*\*\* Number of abortions obtained by women in a given racial or ethnic group per 1,000 live births to women in that same racial or ethnic group. For the total abortion ratio only, abortions for women of unknown race or ethnicity were distributed according to the distribution of abortions among women of known race or ethnicity.

	Marit	Total abortions reported by		
-	Married	Unmarried	known marital status	
Area	No. (%)†	No. (%)	No. (% of all reported abortions) ${}^{\$}$	
Alabama	560 (9.8)	5,142 (90.2)	5,702 (99.8)	
Alaska	253 (22.0)	898 (78.0)	1,151 (95.4)	
Arizona	1,944 (14.6)	11,329 (85.4)	13,273 (100.0)	
Arkansas	322 (10.3)	2,805 (89.7)	3,127 (99.1)	
Colorado	1,645 (18.0)	7,469 (82.0)	9,114 (92.3)	
Delaware	289 (12.7)	1,992 (87.3)	2,281 (100.0)	
Florida	9,800 (15.2)	54,764 (84.8)	64,564 (86.2)	
Georgia	4,112 (11.6)	31,188 (88.4)	35,300 (94.1)	
daho	349 (21.7)	1,258 (78.3)	1,607 (95.7)	
Illinois	4,037 (9.1)	40,475 (90.9)	44,512 (96.3)	
ndiana	1,163 (15.0)	6,592 (85.0)	7,755 (100.0)	
owa	601 (14.8)	3,451 (85.2)	4,052 (99.9)	
Kansas	1,099 (14.7)	6,380 (85.3)	7,479 (99.4)	
Kentucky	523 (12.7)	3,581 (87.3)	4,104 (100.0)	
ouisiana	701 (9.5)	6,641 (90.5)	7,342 (98.2)	
Maine	296 (16.3)	1,524 (83.7)	1,820 (88.2)	
Michigan	2,957 (10.5)	25,198 (89.5)	28,155 (94.9)	
Vinnesota	1,586 (15.9)	8,371 (84.1)	9,957 (96.2)	
<i>Aississippi</i>	285 (8.1)	3,255 (91.9)	3,540 (99.5)	
Vissouri	63 (38.9)	99 (61.1)	162 (97.0)	
Nontana	269 (16.1)	1,405 (83.9)	1,674 (99.9)	
Nebraska	315 (13.5)	2,010 (86.5)	2,325 (97.8)	
New Jersey <sup>¶</sup>	2,910 (13.0)	19,523 (87.0)	22,433 (97.7)	
New Mexico	621 (15.3)	3,439 (84.7)	4,060 (94.6)	
New York City	5,661 (17.3)	27,126 (82.7)	32,787 (87.4)	
North Carolina	3,841 (13.9)	23,756 (86.1)	27,597 (92.0)	
North Dakota	183 (15.6)	991 (84.4)	1,174 (100.0)	
Dhio	2,658 (13.9)	16,466 (86.1)	19,124 (92.8)	
Oklahoma	699 (18.4)	3,090 (81.6)	3,789 (99.8)	
Dregon	1,298 (21.3)	4,804 (78.7)	6,102 (87.3)	
Pennsylvania	3,755 (11.7)	28,281 (88.3)	32,036 (99.7)	
Rhode Island	325 (12.7)	2,242 (87.3)	2,567 (98.3)	
South Carolina	724 (13.2)	4,743 (86.8)	5,467 (100.0)	
South Dakota	18 (14.4)	107 (85.6)	125 (100.0)	
Texas	8,776 (15.9)	46,346 (84.1)	55,122 (100.0)	
Jtah	505 (21.5)	1,840 (78.5)	2,345 (99.3)	
/ermont	242 (22.2)	846 (77.8)	1,088 (88.7)	
/irginia**				
5	1,800 (11.5)	13,804 (88.5)	15,604 (100.0)	
Vest Virginia Visconsin	160 (16.0) 702 (12.4)	840 (84.0) 5 578 (87.6)	1,000 (99.9) 6 270 (99.1)	
Fotal	792 (12.4) <b>68,137 (13.7)</b>	5,578 (87.6) <b>429,649 (86.3)</b>	6,370 (99.1) 497,786 (94.6) <sup>††</sup>	
Abortion ratio <sup>§§</sup>	46	412	4 <i>37,700</i> (94.8) N/A	

TABLE 7. Number of reported abortions, b	y known marital status and rej	porting area of occurrence — s	selected reporting areas,* United States, 2020

Abbreviation: N/A = not applicable.

\* Data from 40 reporting areas excludes 12 reporting areas (California, Connecticut, the District of Columbia, Hawaii, Maryland, Massachusetts, Nevada, New Hampshire, New York State, Tennessee, Washington, and Wyoming) that did not report, did not report by marital status, or did not meet reporting standards.

<sup>†</sup> Percentages for the individual component categories might not add to 100% because of rounding.

<sup>§</sup> Percentage is calculated as the number of abortions reported by known marital status divided by the sum of abortions reported by known and unknown marital status. Values ≥99.95% are rounded to 100.0%.

<sup>¶</sup> Reporting to the central health agency is not required. Data are requested from hospitals and licensed ambulatory care facilities only.

\*\* Recorded as patient married or not married to father.

<sup>++</sup> Percentage based on a total of 526,040 abortions reported among the areas that met reporting standards for marital status.

<sup>\$§</sup> Number of abortions obtained by marital status per 1,000 live births to women of the same marital status. For the total abortion ratio only, abortions for women of unknown marital status were distributed according to the distribution of abortions among women of known marital status.

		No	of previous live birt	hs		Total abortions reported by	
	0	1	2	3	≥4	known number of previous live birth	
Area	No. (%)†	No. (%)	No. (%)	No. (%)	No. (%)	No. (% of all reported abortions) $^{\$}$	
Alabama	1,854 (32.5)	1,601 (28.0)	1,263 (22.1)	619 (10.8)	376 (6.6)	5,713 (100.0)	
Alaska	559 (46.4)	241 (20.0)	194 (16.1)	133 (11.0)	79 (6.6)	1,206 (100.0)	
Arizona	5,752 (43.7)	2,760 (21.0)	2,403 (18.3)	1,278 (9.7)	962 (7.3)	13,155 (99.1)	
Arkansas	1,041 (33.0)	827 (26.2)	713 (22.6)	337 (10.7)	236 (7.5)	3,154 (100.0)	
Colorado	5,549 (56.4)	1,846 (18.8)	1,395 (14.2)	654 (6.7)	386 (3.9)	9,830 (99.6)	
Delaware	903 (39.6)	589 (25.8)	482 (21.1)	187 (8.2)	120 (5.3)	2,281 (100.0)	
Iorida	28,028 (37.4)	19,048 (25.4)	15,952 (21.3)	7,113 (9.5)	4,727 (6.3)	74,868 (100.0)	
Georgia	14,273 (38.0)	9,300 (24.8)	7,644 (20.4)	3,717 (9.9)	2,594 (6.9)	37,528 (100.0)	
Hawaii	980 (56.4)	286 (16.5)	264 (15.2)	126 (7.3)	81 (4.7)	1,737 (96.0)	
daho	851 (50.7)	330 (19.7)	278 (16.6)	138 (8.2)	81 (4.8)	1,678 (99.9)	
ndiana	2,890 (37.3)	1,947 (25.1)	1,622 (20.9)	809 (10.4)	487 (6.3)	7,755 (100.0)	
owa	1,721 (42.4)	848 (20.9)	755 (18.6)	429 (10.6)	302 (7.4)	4,055 (99.9)	
Kansas	3,005 (39.9)	1,762 (23.4)	1,475 (19.6)	797 (10.6)	487 (6.5)	7,526 (100.0)	
Kentucky	1,379 (33.6)	1,091 (26.6)	932 (22.7)	426 (10.4)	276 (6.7)	4,104 (100.0)	
ouisiana	2,227 (29.8)	2,025 (27.1)	1,739 (23.3)	908 (12.2)	574 (7.7)	7,473 (100.0)	
Maine	997 (48.3)	443 (21.5)	383 (18.6)	160 (7.8)	81 (3.9)	2,064 (100.0)	
Massachusetts	6,306 (43.3)	3,586 (24.6)	2,857 (19.6)	1,235 (8.5)	578 (4.0)	14,562 (88.5)	
Michigan <sup>¶</sup>	9,856 (33.2)	7,724 (26.0)	6,631 (22.4)	3,224 (10.9)	2,220 (7.5)	29,655 (100.0)	
Minnesota	3,986 (38.6)	2,435 (23.6)	2,080 (20.1)	1,067 (10.3)	764 (7.4)	10,332 (99.8)	
Mississippi	1,048 (29.4)	1,028 (28.9)	776 (21.8)	434 (12.2)	273 (7.7)	3,559 (100.0)	
Missouri	65 (38.9)	49 (29.3)	33 (19.8)	**	**	167 (100.0)	
Montana	823 (49.2)	330 (19.7)	298 (17.8)	134 (8.0)	89 (5.3)	1,674 (99.9)	
Nebraska	904 (38.0)	529 (22.3)	491 (20.7)	263 (11.1)	189 (8.0)	2,376 (99.9)	
Vevada	3,672 (42.8)	1,841 (21.5)	1,661 (19.4)	800 (9.3)	604 (7.0)	8,578 (99.4)	
New Jersey <sup>††</sup>	9,063 (39.5)	5,831 (25.4)	4,415 (19.2)	2,135 (9.3)	1,494 (6.5)	22,938 (99.9)	
New Mexico	1,607 (41.5)	851 (22.0)	714 (18.5)	378 (9.8)	319 (8.2)	3,869 (90.1)	
New York City	14,915 (43.5)	9,023 (26.3)	6,496 (18.9)	2,440 (7.1)	1,414 (4.1)	34,288 (91.4)	
North Carolina	9,207 (34.6)	6,330 (23.8)	5,445 (20.5)	2,918 (11.0)	2,712 (10.2)	26,612 (88.7)	
North Dakota	452 (38.5)	259 (22.1)	228 (19.4)	142 (12.1)	93 (7.9)	1,174 (100.0)	
Ohio <sup>§§</sup>	6,485 (33.4)	5,010 (25.8)	4,326 (22.3)	2,140 (11.0)	1,447 (7.5)	19,408 (94.2)	
Oklahoma	1,490 (39.3)	916 (24.2)	755 (19.9)	402 (10.6)	227 (6.0)	3,790 (99.8)	
Dregon	3,608 (51.8)	1,377 (19.8)	1,149 (16.5)	506 (7.3)	326 (4.7)	6,966 (99.6)	
Pennsylvania	11,674 (36.3)	8,349 (26.0)	6,726 (20.9)	3,306 (10.3)	2,068 (6.4)	32,123 (100.0)	
Rhode Island	1,196 (45.8)	640 (24.5)	479 (18.4)	205 (7.9)	90 (3.4)	2,610 (100.0)	
South Carolina	2,226 (40.7)	1,348 (24.7)	1,121 (20.5)	489 (8.9)	284 (5.2)	5,468 (100.0)	
South Dakota	44 (35.2)	31 (24.8)	24 (19.2)	15 (12.0)	11 (8.8)	125 (100.0)	
Texas	21,628 (39.2)	13,169 (23.9)	11,334 (20.6)	5,581 (10.1)	3,420 (6.2)	55,132 (100.0)	
Jtah	1,142 (48.4)	482 (20.4)	401 (17.0)	197 (8.3)	138 (5.8)	2,360 (99.9)	
/ermont	630 (51.3)	252 (20.5)	207 (16.9)	91 (7.4)	47 (3.8)	1,227 (100.0)	
/irginia	5,659 (36.3)	4,007 (25.7)	3,245 (20.8)	1,594 (10.2)	1,099 (7.0)	15,604 (100.0)	
Vashington	7,979 (47.3)	3,669 (21.7)	3,041 (18.0)	1,371 (8.1)	821 (4.9)	16,881 (99.8)	
West Virginia	317 (31.7)	282 (28.2)	239 (23.9)	111 (11.1)	52 (5.2)	1,001 (100.0)	
Nyoming	42 (46.7)	20 (22.2)	16 (17.8)	**	JZ (J.Z) **	90 (98.9)	
, ,					22 ( 12 ( 1)		
Total	198,033 (39.1)	124,312 (24.5)	102,682 (20.3)	49,026 (9.7)	32,643 (6.4)	506,696 (98.0) <sup>¶¶</sup>	

# TABLE 8. Number of reported abortions, by known number of previous live births and reporting area of occurrence — selected reporting areas,\* United States, 2020

\* Data from 43 reporting areas; excludes nine reporting areas (California, Connecticut, the District of Columbia, Illinois, Maryland, New Hampshire, New York State, Tennessee, and Wisconsin) that did not report, did not report by number of previous live births, or did not meet reporting standards.

<sup>†</sup> Percentages for the individual component categories might not add to 100% because of rounding.

§ Percentage is calculated as the number of abortions reported by known number of previous live births divided by the sum of abortions reported by known and unknown number of previous live births. Values ≥99.95% are rounded to 100.0%.

<sup>¶</sup> Recorded as the number of previous pregnancies carried to term.

\*\* Cells with a numerical value in the range of 1–4 and cells that would allow for calculation of these small values have been suppressed.

<sup>++</sup> Reporting to the central health agency is not required. Data are requested from hospitals and licensed ambulatory care facilities only.

<sup>§§</sup> Recorded as the number of living children.

<sup>¶¶</sup> Percentage based on a total of 517,261 abortions reported among the areas that met reporting standards for the number of previous live births.

		No. of previous	induced abortions		Total abortions reported by	
	0	1	2	≥3	known number of previous induced abortions	
Area	No. (%)†	No. (%)	No. (%)	No. (%)	No. (% of all reported abortions) <sup>§</sup>	
Alabama	3,721 (65.1)	1,300 (22.8)	465 (8.1)	227 (4.0)	5,713 (100.0)	
Alaska	788 (65.3)	277 (23.0)	83 (6.9)	58 (4.8)	1,206 (100.0)	
Arizona	8,557 (65.2)	3,108 (23.7)	1,013 (7.7)	442 (3.4)	13,120 (98.8)	
Arkansas	2,011 (63.8)	635 (20.1)	293 (9.3)	215 (6.8)	3,154 (100.0)	
Colorado	6,784 (68.8)	2,111 (21.4)	642 (6.5)	328 (3.3)	9,865 (100.0)	
Delaware	1,391 (61.0)	529 (23.2)	215 (9.4)	145 (6.4)	2,280 (100.0)	
Florida	41,715 (55.7)	18,992 (25.4)	8,142 (10.9)	6,019 (8.0)	74,868 (100.0)	
Georgia	23,266 (62.0)	8,693 (23.2)	3,522 (9.4)	2,047 (5.5)	37,528 (100.0)	
Hawaii	1,128 (64.9)	379 (21.8)	138 (7.9)	92 (5.3)	1,737 (96.0)	
Idaho	1,339 (79.7)	250 (14.9)	66 (3.9)	24 (1.4)	1,679 (99.9)	
Indiana	5,292 (68.2)	1,628 (21.0)	572 (7.4)	263 (3.4)	7,755 (100.0)	
lowa	2,771 (68.3)	798 (19.7)	298 (7.3)	188 (4.6)	4,055 (99.9)	
Kansas	5,265 (70.0)	1,473 (19.6)	507 (6.7)	281 (3.7)	7,526 (100.0)	
Kentucky	2,685 (65.4)	925 (22.5)	310 (7.6)	184 (4.5)	4,104 (100.0)	
Louisiana	4,589 (61.4)	1,900 (25.4)	640 (8.6)	344 (4.6)	7,473 (100.0)	
Maine	1,364 (66.2)	459 (22.3)	161 (7.8)	77 (3.7)	2,061 (99.9)	
Massachusetts	8,263 (52.1)	4,264 (26.9)	1,931 (12.2)	1,391 (8.8)	15,849 (96.3)	
Michigan	15,291 (51.6)	7,421 (25.0)	3,975 (13.4)	2,969 (10.0)	29,656 (100.0)	
Vinnesota	5,988 (58.0)	2,485 (24.0)	1,056 (10.2)	804 (7.8)	10,333 (99.8)	
Nississippi	2,388 (67.1)	806 (22.6)	269 (7.6)	96 (2.7)	3,559 (100.0)	
Missouri	127 (77.4)	23 (14.0)	9 (5.5)	5 (3.0)	164 (98.2)	
Nontana	722 (43.1)	631 (37.7)	218 (13.0)	104 (6.2)	1,675 (100.0)	
Vebraska	1,630 (68.5)	496 (20.9)	148 (6.2)	104 (4.4)	2,378 (100.0)	
Vevada	5,070 (59.2)	1,939 (22.7)	898 (10.5)	650 (7.6)	8,557 (99.1)	
New Jersey <sup>¶</sup>	12,844 (55.9)	4,995 (21.7)	2,572 (11.2)	2,559 (11.1)	22,970 (100.0)	
New York City	12,826 (38.2)	8,133 (24.2)	5,757 (17.1)	6,897 (20.5)	33,613 (89.6)	
North Carolina	15,089 (56.8)	6,900 (26.0)	2,912 (11.0)	1,651 (6.2)	26,552 (88.5)	
North Dakota	778 (66.3)	255 (21.7)	93 (7.9)	48 (4.1)	1,174 (100.0)	
Ohio	11,085 (57.7)	4,757 (24.8)	2,056 (10.7)	1,304 (6.8)	19,202 (93.2)	
Oklahoma	2,631 (69.5)	784 (20.7)	2,050 (10.7) 247 (6.5)	126 (3.3)	3,788 (99.8)	
Dregon	4,408 (63.3)	1,535 (22.1)	598 (8.6)	418 (6.0)	6,959 (99.5)	
Pennsylvania	16,900 (52.6)	7,839 (24.4)	3,917 (12.2)	3,467 (10.8)	32,123 (100.0)	
Rhode Island	1,513 (58.0)	640 (24.5)	278 (10.7)	178 (6.8)	2,609 (99.9)	
South Carolina	3,629 (66.4)	1,143 (20.9)	446 (8.2)	250 (4.6)	5,468 (100.0)	
South Dakota	82 (65.6)	28 (22.4)	10 (8.0)	5 (4.0)	125 (100.0)	
exas	34,757 (63.0)	13,278 (24.1)	4,669 (8.5)	2,428 (4.4)	55,132 (100.0)	
Jtah	1,742 (74.3)	477 (20.3)	4,009 (8.3) 101 (4.3)	2,428 (4.4) 25 (1.1)	2,345 (99.3)	
				. ,		
/ermont	817 (66.6)	267 (21.8)	91 (7.4) 1 776 (11.4)	52 (4.2)	1,227 (100.0)	
/irginia Nachington	8,087 (51.8)	4,585 (29.4)	1,776 (11.4)	1,156 (7.4)	15,604 (100.0)	
Washington	10,056 (59.5)	3,910 (23.1)	1,612 (9.5)	1,322 (7.8)	16,900 (99.9) 1,001 (100.0)	
West Virginia	636 (63.5)	232 (23.2)	77 (7.7)	56 (5.6)	1,001 (100.0)	
Wyoming	65 (71.4)	21 (23.1)	5 (5.5)	0 (0.0)	91 (100.0)	
Total	290,090 (57.7)	121,301 (24.1)	52,788 (10.5)	38,999 (7.8)	503,178 (98.1)**	

TABLE 9. Number of reported abortions, by known number of previous induced abortions and reporting area of occurrence — selected reporting areas,\* United States, 2020

\* Data from 42 reporting areas; excludes 10 reporting areas (California, Connecticut, the District of Columbia, Illinois, Maryland, New Hampshire, New Mexico, New York State, Tennessee, and Wisconsin) that did not report, did not report by number of previous induced abortions, or did not meet reporting standards. † Percentages for the individual component categories might not add to 100% because of rounding.

<sup>§</sup> Percentage is calculated as the number of abortions reported by known number of previous induced abortions divided by the sum of abortions reported by known

and unknown number of previous induced abortions. Values ≥99.95% are rounded to 100.0%. ¶ Reporting to the central health agency is not required. Data are requested from hospitals and licensed ambulatory care facilities only.

\*\* Percentage based on a total of 512,968 abortions reported among the areas that met reporting standards for the number of previous induced abortions.

			Weeks	ofgestation				Total abortions reported by known
	≤6	7–9	10–13	14–15	16–17	18–20	≥21	gestational age
Area	No. (%) <sup>§</sup>	No. (%)	No. (%)	No. (%)	No. (%)	No. (%)	No. (%)	No. (% of all reported abortions) <sup>¶</sup>
Alabama**	1,333 (23.4)	2,746 (48.2)	1,072 (18.8)	234 (4.1)	144 (2.5)	130 (2.3)	37 (0.6)	5,696 (99.7)
Alaska	308 (25.5)	614 (50.9)	198 (16.4)	56 (4.6)	30 (2.5)	0 (—)	0 (—)	1,206 (100.0)
Arizona	3,799 (28.6)	6,252 (47.1)	2,060 (15.5)	524 (3.9)	211 (1.6)	258 (1.9)	169 (1.3)	13,273 (100.0)
Arkansas**	429 (13.6)	1,471 (46.6)	915 (29.0)	138 (4.4)	90 (2.9)	85 (2.7)	26 (0.8)	3,154 (100.0)
Colorado	4,671 (47.3)	3,495 (35.4)	970 (9.8)	195 (2.0)	147 (1.5)	130 (1.3)	261 (2.6)	9,869 (100.0)
Delaware	628 (27.6)	1,209 (53.2)	337 (14.8)	79 (3.5)	9 (0.4)			2,272 (99.6)
Florida	55,834 (74.6)	11,686 (15.6)	4,768 (6.4)	1,005 (1.3)	652 (0.9)	704 (0.9)	219 (0.3)	74,868 (100.0)
Georgia	17,478 (46.6)	14,184 (37.8)	3,877 (10.3)	833 (2.2)	483 (1.3)	526 (1.4)	152 (0.4)	37,533 (100.0)
Hawaii	717 (39.6)	719 (39.7)	215 (11.9)	50 (2.8)	42 (2.3)	36 (2.0)	30 (1.7)	1,809 (100.0)
Idaho	512 (30.6)	814 (48.6)	271 (16.2)	53 (3.2)	16 (1.0)			1,675 (99.7)
Indiana	2,061 (26.6)	4,244 (54.7)	1,382 (17.8)	14 (0.2)	10 (0.1)	19 (0.2)	26 (0.3)	7,756 (100.0)
lowa	2,001 (49.3)	1,407 (34.7)	442 (10.9)	79 (1.9)	67 (1.7)	51 (1.3)	11 (0.3)	4,058 (100.0)
Kansas	3,120 (41.5)	2,748 (36.5)	1,092 (14.5)	238 (3.2)	135 (1.8)	152 (2.0)	40 (0.5)	7,525 (100.0)
Kentucky	1,320 (32.2)	1,773 (43.2)	590 (14.4)	147 (3.6)	104 (2.5)	135 (3.3)	35 (0.9)	4,104 (100.0)
Louisiana	2,351 (31.5)	3,185 (42.6)	1,389 (18.6)	316 (4.2)	179 (2.4)	52 (0.7)	0 (—)	7,472 (100.0)
Maine	746 (36.2)	955 (46.3)	267 (12.9)	43 (2.1)	27 (1.3)	25 (1.2)	0 (—)	2,063 (100.0)
Michigan	11,427 (38.7)	11,775 (39.8)	3,891 (13.2)	956 (3.2)	643 (2.2)	524 (1.8)	349 (1.2)	29,565 (99.6)
Minnesota	4,202 (41.4)	3,813 (37.5)	1,213 (11.9)	347 (3.4)	201 (2.0)	186 (1.8)	200 (2.0)	10,162 (98.2)
Mississippi	1,181 (33.2)	1,716 (48.2)	485 (13.6)	160 (4.5)	14 (0.4)			3,559 (100.0)
Missouri	6 (3.6)	30 (18.0)		22 (13.2)		24 (14.4)	39 (23.4)	167 (100.0)
Montana	717 (43.0)	658 (39.4)	201 (12.0)	39 (2.3)	29 (1.7)	`		1,669 (99.6)
Nebraska	963 (40.5)	914 (38.4)	330 (13.9)	86 (3.6)	43 (1.8)	30 (1.3)	12 (0.5)	2,378 (100.0)
Nevada	3,426 (40.0)	3,405 (39.7)	1,119 (13.1)	239 (2.8)	150 (1.7)	138 (1.6)	97 (1.1)	8,574 (99.3)
New Jersey <sup>§§</sup>	9,704 (43.2)	7,927 (35.3)	2,567 (11.4)	840 (3.7)	550 (2.4)	461 (2.1)	424 (1.9)	22,473 (97.8)
New Mexico	1,467 (40.0)	1,081 (29.5)	419 (11.4)	103 (2.8)	90 (2.5)	132 (3.6)	372 (10.2)	3,664 (85.3)
New York City	16,732 (44.6)	13,281 (35.4)	4,256 (11.3)	1,003 (2.7)	652 (1.7)	825 (2.2)	773 (2.1)	37,522 (100.0)
North Carolina	11,310 (38.2)	12,314 (41.6)	4,118 (13.9)	870 (2.9)	503 (1.7)	473 (1.6)	48 (0.2)	29,636 (98.8)
North Dakota	448 (38.2)	483 (41.1)	183 (15.6)	47 (4.0)	11 (0.9)			1,174 (100.0)
Ohio	5,695 (27.6)	9,396 (45.6)	3,405 (16.5)	891 (4.3)	562 (2.7)	543 (2.6)	113 (0.5)	20,605 (100.0)
Oklahoma	1,768 (46.9)	1,362 (36.1)	484 (12.8)	69 (1.8)	28 (0.7)	48 (1.3)	14 (0.4)	3,773 (99.4)
Oregon	3,286 (47.0)	2,436 (34.9)	761 (10.9)	181 (2.6)	120 (0.7)	95 (1.4)	110 (1.6)	6,989 (100.0)
Rhode Island	983 (37.7)	1,065 (40.9)	373 (14.3)	66 (2.5)	55 (2.1)	48 (1.8)	16 (0.6)	2,606 (99.8)
South Carolina**	1,210 (22.1)	2,003 (36.6)	1,936 (35.4)	294 (5.4)			12 (0.2)	5,468 (100.0)
South Dakota	17 (13.7)	55 (44.4)	49 (39.5)				12 (0.2) 	124 (99.2)
Texas**	22,093 (40.1)	21,849 (39.6)	7,205 (13.1)	1,902 (3.4)	1,016 (1.8)	784 (1.4)	283 (0.5)	55,132 (100.0)
Utah	857 (36.3)	864 (36.6)	430 (18.2)	83 (3.5)	48 (2.0)	51 (2.2)	203 (0.3) 29 (1.2)	2,362 (100.0)
Vermont	590 (48.1)	455 (37.1)	430 (18.2) 97 (7.9)	37 (3.0)	48 (2.0)	18 (1.5)	16 (1.2)	1,226 (99.9)
Virginia	8,578 (55.0)	4,883 (31.3)	1,695 (10.9)	101 (0.6)	99 (0.6)	139 (0.9)	108 (0.7)	15,603 (100.0)
Washington				433 (2.6)	247 (1.5)	279 (0.9)	346 (2.1)	
5	7,291 (43.2)	6,457 (38.3)	1,818 (10.8)			2/9(1./) ††		16,871 (99.8) 1 001 (100 0)
West Virginia	286 (28.6)	440 (44.0)	195 (19.5) ††	57 (5.7) ††	15 (1.5)			1,001 (100.0)
Wyoming	49 (54.4)	38 (42.2)			. ,	0 (—)	0 (—)	90 (98.9)
Total	211,594 (45.3)	166,202 (35.6)	57,108 (12.2)	12,830 (2.7)	7,456 (1.6)	7,154 (1.5)	4,382 (0.9)	466,726 (99.6) <sup>¶¶</sup>

TABLE 10. Number of reported abortions, by known weeks of gestation\* and reporting area of occurrence — selected reporting areas,<sup>†</sup> United States, 2020

\* Gestational age based on clinician's estimate (Alaska, Arizona, Colorado, Delaware, Florida, Georgia, Hawaii, Idaho, Indiana, Iowa, Kansas, Kentucky, Louisiana, Maine, Michigan, Minnesota, Mississippi, Missouri, Montana, Nebraska, Nevada, New Jersey, New Mexico, New York City, North Carolina, North Dakota, Ohio, Oregon, Rhode Island, South Dakota, Vermont, Washington, West Virginia, and Wyoming); gestational age calculated from the last normal menstrual period (Oklahoma and Utah); clinician's estimate of gestation based on estimated date of conception (Virginia); and probable postfertilization age (Alabama, Arkansas, South Carolina, and Texas).
† Data from 41 reporting areas; excludes 11 reporting areas (California, Connecticut, the District of Columbia, Illinois, Maryland, Massachusetts, New Hampshire, New

York State, Pennsylvania, Tennessee, and Wisconsin) that did not report, did not report by gestational age, or did not meet reporting standards.

<sup>§</sup> Percentages for the individual component categories might not add to 100% because of rounding.

<sup>¶</sup> Percentage is calculated as the number of abortions reported by known gestational age divided by the sum of abortions reported by known and unknown gestational age. Values ≥99.95% are rounded to 100.0%.

\*\* Two weeks were added to the probable postfertilization age to provide a corresponding measure to gestational age based on the clinician's estimate.

<sup>++</sup> Cells with a numerical value in the range of 1–4 and cells that would allow for calculation of these small values have been suppressed.

§§ Reporting to the central health agency is not required. Data are requested from hospitals and licensed ambulatory care facilities only.

<sup>¶</sup> Percentage based on a total of 468,686 abortions reported among the areas that met reporting standards for gestational age.

Weeks of		Year									% Change	
gestation	2011	2012	2013	2014	2015	2016	2017	2018	2019	2020	2019 to 2020	2011 to 2020
≤13 weeks' gestation (%) <sup>†</sup>	91.3	91.2	91.4	90.8	90.9	90.9	91.1	91.5	92.0	92.5	0.5	1.3
≤6	34.2	34.9	34.6	33.8	34.4	34.6	35.5	36.8	38.0	39.9	5.0	16.7
7–9	40.1	39.5	39.9	39.9	39.9	40.1	40.1	39.7	39.6	39.2	-1.0	-2.2
10–13	17.0	16.9	16.9	17.1	16.5	16.2	15.5	15.0	14.4	13.4	-6.9	-21.2
>13 weeks' gestation (%) <sup>†</sup>	8.7	8.8	8.6	9.2	9.1	9.1	8.9	8.5	8.0	7.5	-6.3	-13.8
14–15	3.4	3.5	3.4	3.6	3.5	3.5	3.4	3.3	3.2	3.0	-6.3	-11.8
16–17	1.9	1.9	2.0	2.3	2.2	2.2	2.2	2.0	1.9	1.8	-5.3	-5.3
18–20	1.9	2.0	1.9	2.0	2.1	2.1	2.0	1.9	1.8	1.7	-5.6	-10.5
≥21	1.4	1.4	1.4	1.4	1.4	1.3	1.3	1.2	1.2	1.1	-8.3	-21.4
Total no.§	465,754	441,667	421,900	414,437	403,641	397,773	383,417	385,163	388,802	377,664	N/A	N/A

TABLE 11. Percentage of reported abortions, by known weeks of gestation and year — selected reporting areas,\* United States, 2011–2020

**Abbreviation:** N/A = not applicable.

\* Data from 33 reporting areas; excludes 19 areas (California, Connecticut, Delaware, the District of Columbia, Florida, Illinois, Maine, Maryland, Massachusetts, Mississippi, Nebraska, New Hampshire, New York State, Pennsylvania, Rhode Island, Tennessee, Vermont, Wisconsin, and Wyoming) that did not report, did not report by weeks of gestation, or did not meet reporting standards for ≥1 year.

<sup>†</sup> Percentages for the individual component categories might not add to 100% because of rounding.

<sup>5</sup> By year, the total number of abortions represent 72.8%–94.4% of all abortions reported to CDC among the areas that met reporting standards for gestational age during 2011–2020.

		Surgical <sup>†</sup>			Medical				
	Surgical, ≤13 weeks' gestation	Surgical, >13 weeks' gestation	Surgical, unknown gestational age	Medical, ≤9 weeks' gestation	Medical, >9 weeks' gestation	Medical, unknown gestational age	Intrauterine instillation <sup>§</sup>	Hysterectomy/ _hysterotomy_	Total abortions reported by known method type
Area	No. (%) <sup>¶</sup>	No. (%)	No. (%)	No. (%)	No. (%)	No. (%)	No. (%)	No. (%)	No. (% of all reported abortions)**
Alabama <sup>++</sup>	2,641 (46.3)	541 (9.5)	8 (0.1)	2,411 (42.3)	94 (1.6)	9 (0.2)	0 (—)	0 (—)	5,704 (99.8)
Alaska	669 (55.5)	85 (7.1)	§§	433 (35.9)	17 (1.4)	0 (—)	0 (—)	§§	1,205 (99.9)
Arizona	5,506 (41.5)	933 (7.0)	0 (—)	6,329 (47.7)	343 (2.6)	0 (—)	154 (1.2)	0 (—)	13,265 (99.9)
Arkansas <sup>††</sup>	1,091 (34.6)	338 (10.7)	0 (—)	1,236 (39.2)	489 (15.5)	0 (—)	0 (—)	0 (—)	3,154 (100.0)
Colorado	2,320 (25.2)	390 (4.2)	0 (—)	6,217 (67.6)	263 (2.9)	0 (—)	0 (—)	0 (—)	9,190 (93.1)
Connecticut <sup>¶¶</sup>	N/A	N/A	3,157 (34.7)	N/A	N/A	5,942 (65.3)	\$\$	§§	9,100 (99.8)
Delaware	672 (29.7)	94 (4.2)	§§	1,385 (61.3)	100 (4.4)	7 (0.3)	§§	0 (—)	2,260 (99.1)
District of Columbia***	1,737 (39.3)	321 (7.3)	0 (—)	N/A	N/A	2,358 (53.4)	0 (—)	0 (—)	4,416 (100.0)
Florida	27,408 (38.2)	2,489 (3.5)	0 (—)	41,395 (57.7)	436 (0.6)	0 (—)	0 (—)	6 (0.0)	71,734 (95.8)
Georgia	12,673 (33.8)	1,984 (5.3)	0 (—)	22,174 (59.1)	702 (1.9)	0 (—)	0 (—)	0 (—)	37,533 (100.0)
Hawaii	767 (42.4)	158 (8.7)	0 (—)	875 (48.4)	9 (0.5)	0 (—)	0 (—)	0 (—)	1,809 (100.0)
Idaho	708 (42.2)	75 (4.5)	\$\$	841 (50.1)	47 (2.8)	§§	§§	0 (—)	1,677 (99.8)
Indiana	3,439 (44.3)	58 (0.7)	0 (—)	4,165 (53.7)	94 (1.2)	0 (—)	0 (—)	0 (—)	7,756 (100.0)
lowa	634 (15.6)	201 (5.0)	0 (—)	3,071 (75.7)	151 (3.7)	0 (—)	0 (—)	0 (—)	4,057 (100.0)
Kansas	1,918 (25.5)	561 (7.5)	§§	4,749 (63.1)	297 (3.9)	§§	0 (—)	0 (—)	7,526 (100.0)
Kentucky	1,598 (38.9)	419 (10.2)	0 (—)	2,080 (50.7)	7 (0.2)	0 (—)	0 (—)	0 (—)	4,104 (100.0)
Maine	527 (25.5)	92 (4.5)	\$\$	1,343 (65.1)	101 (4.9)	§§	0 (—)	0 (—)	2,064 (100.0)
Massachusetts <sup>+++</sup>	N/A	N/A	8,669 (52.7)	N/A	N/A	7,773 (47.3)	\$\$	§§	16,443 (99.9)
Michigan	11,771 (39.8)	2,377 (8.0)	54 (0.2)	14,444 (48.9)	844 (2.9)	45 (0.2)	§§	§§	29,539 (99.6)
Minnesota	3,688 (35.7)	913 (8.8)	50 (0.5)	5,221 (50.5)	335 (3.2)	135 (1.3)	0 (—)	0 (—)	10,342 (99.9)
Mississippi	388 (10.9)	170 (4.8)	§§	2,788 (78.3)	212 (6.0)	0 (—)	0 (—)	§§	3,559 (100.0)
Missouri	99	70 (43.5)	0 (—)	0 (—)	22 (13.7)	0 (—)	§§	§§	161 (96.4)
Montana	488 (29.1)	91 (5.4)	§§	1,037 (61.9)	51 (3.0)	6 (0.4)	0 (—)	§§	1,675 (100.0)
Nebraska	527 (22.2)	167 (7.0)	0 (—)	1,602 (67.4)	81 (3.4)	0 (—)	0 (—)	0 (—)	2,377 (100.0)
Nevada	3,357 (40.0)	617 (7.4)	27 (0.3)	4,133 (49.3)	219 (2.6)	27 (0.3)	§§	§§	8,383 (97.1)
New Jersey <sup>§§§</sup>	11,156 (48.6)	2,238 (9.7)	340 (1.5)	8,783 (38.2)	296 (1.3)	159 (0.7)	0 (—)	0 (—)	22,972 (100.0)
New Mexico	1,171 (31.4)	364 (9.8)	117 (3.1)	1,579 (42.3)	351 (9.4)	149 (4.0)	0 (—)	0 (—)	3,731 (86.9)
New York	30,161 (49.0)	4,948 (8.0)	1,234 (2.0)	20,588 (33.4)	2,229 (3.6)	2,287 (3.7)	72 (0.1)	34 (0.1)	61,553 (97.5)
New York City	20,957 (55.9)	3,094 (8.2)	§§	12,850 (34.2)	558 (1.5)	§§	25 (0.1)	34 (0.1)	37,519 (100.0)
New York State	9,204 (38.3)	1,854 (7.7)	§§	7,738 (32.2)	1,671 (7.0)	§§	47 (0.2)	0 (—)	24,034 (93.8)
North Carolina	9,731 (33.8)	1,818 (6.3)	62 (0.2)	16,395 (56.9)	735 (2.6)	72 (0.2)	\$\$	55	28,822 (96.1)
North Dakota	372 (31.7)	58 (4.9)	\$\$	740 (63.0)	§§	0 (—)	0 (—)	0 (—)	1,174 (100.0)

#### TABLE 12. Number of reported abortions, by known method type and reporting area of occurrence — selected reporting areas,\* United States, 2020

See table footnotes on the next page.

		Surgical <sup>†</sup>			Medical				
	Surgical, ≤13 weeks' gestation	Surgical, >13 weeks' gestation	Surgical, unknown gestational age	Medical, ≤9 weeks' gestation	Medical, >9 weeks' gestation	Medical, unknown gestational age	Intrauterine instillation <sup>§</sup>	Hysterectomy/ hysterotomy	Total abortions reported by known method type
Area	No. (%) <sup>¶</sup>	No. (%)	No. (%)	No. (%)	No. (%)	No. (%)	No. (%)	No. (%)	No. (% of all reported abortions)**
Ohio	8,659 (42.0)	2,090 (10.1)	§§	9,711 (47.1)	140 (0.7)	0 (—)	0 (—)	§§	20,602 (100.0)
Oklahoma	1,087 (29.3)	154 (4.2)	5 (0.1)	2,287 (61.7)	156 (4.2)	19 (0.5)	0 (—)	0 (—)	3,708 (97.7)
Oregon	2,407 (34.6)	447 (6.4)	§§	3,911 (56.1)	197 (2.8)	§§	0 (—)	§§	6,966 (99.6)
Pennsylvania <sup>¶¶</sup>	N/A	N/A	15,757 (49.1)	N/A	N/A	16,349 (50.9)	§§	§§	32,115 (100.0)
Rhode Island	1,084 (41.6)	182 (7.0)	§§	1,252 (48.0)	84 (3.2)	§§	§§	0 (—)	2,608 (99.9)
South Carolina <sup>††</sup>	1,463 (26.8)	311 (5.7)	0 (—)	2,546 (46.6)	1,142 (20.9)	0 (—)	§§	§§	5,467 (100.0)
South Dakota	75 (60.5)	§§	0 (—)	41 (33.1)	7 (5.6)	§§	0 (—)	0 (—)	124 (99.2)
Texas <sup>††</sup>	22,331 (40.5)	3,932 (7.1)	§§	28,359 (51.4)	507 (0.9)	0 (—)	0 (—)	§§	55,130 (100.0)
Utah	1,252 (53.0)	202 (8.6)	0 (—)	878 (37.2)	30 (1.3)	0 (—)	0 (—)	0 (—)	2,362 (100.0)
Vermont	223 (18.2)	77 (6.3)	§§	890 (72.6)	35 (2.9)	§§	0 (—)	0 (—)	1,226 (99.9)
Virginia	7,673 (49.3)	441 (2.8)	§§	7,315 (47.0)	147 (0.9)	§§	0 (—)	0 (—)	15,577 (99.8)
Washington	6,305 (37.4)	1,288 (7.6)	12 (0.1)	9,023 (53.5)	219 (1.3)	25 (0.1)	0 (—)	0 (—)	16,872 (99.8)
West Virginia	421 (42.1)	66 (6.6)	0 (—)	445 (44.5)	69 (6.9)	0 (—)	0 (—)	0 (—)	1,001 (100.0)
Wisconsin <sup>¶¶,¶¶¶</sup>	N/A	N/A	3,837 (60.6)	N/A	N/A	2,499 (39.4)	0 (—)	0 (—)	6,336 (100.0)
Wyoming	§§	0 (—)	0 (—)	86 (96.6)	§§	0 (—)	0 (—)	0 (—)	89 (97.8)
Total	218,734 (40.0)	36,531 (6.7)	****	278,947 (51.0)	12,943 (2.4)	_++++	241 (0.0)	72 (0.0)	547,468 (98.6) <sup>§§§§</sup>

# TABLE 12. (*Continued*) Number of reported abortions, by known method type and reporting area of occurrence — selected reporting areas,\* United States, 2020

Abbreviation: N/A = not applicable.

\* Data from 46 reporting areas; excludes six reporting areas (California, Illinois, Louisiana, Maryland, New Hampshire, and Tennessee) that did not report, did not report by method type, or did not meet reporting standards. Areas reporting by method type with unknown gestational age or gestational age reported was not compatible with categorizations presented in this table are not included.

<sup>†</sup> Includes uterine aspiration (might also be called dilation and curettage, aspiration curettage, suction curettage, manual vacuum aspiration, menstrual extraction, sharp curettage) and dilation and evacuation procedures.

§ Intrauterine instillations reported at ≤12 weeks' gestation were considered as unknown for method type.

<sup>¶</sup> Percentages for the individual component categories might not add to 100% because of rounding.

\*\* Percentage is calculated as the number of abortions reported by known method type divided by the sum of abortions reported by known and unknown method type. Values ≥99.95% are rounded to 100.0%.

<sup>††</sup> Two weeks were added to the probable postfertilization age to provide a corresponding measure to gestational age based on the clinician's estimate.

<sup>§§</sup> Cells with a numerical value in the range of 1–4 and cells that would allow for calculation of these small values have been suppressed.

In Numbers for surgical abortions <13 weeks and >13 weeks and medical abortions <9 weeks versus >9 weeks are not presented as gestational age reported was not compatible with these categorizations.

\*\*\* Gestational age based on clinician's estimate. Numbers for medical abortions at ≤9 weeks versus >9 weeks are not presented because gestational age reported was not compatible with these categorizations.

<sup>+++</sup> Numbers for surgical abortions at <13 weeks versus >13 weeks and for medical abortions at <9 weeks versus >9 weeks are not presented because gestational age data were not provided by method type.

<sup>\$55</sup> Reporting to the central health agency is not required. Data are requested from hospitals and licensed ambulatory care facilities only.

111 Includes residents only. Wisconsin reports as surgical, unspecified and does not differentiate surgical abortions from hysterectomy/hysterotomy. All abortions were reported as surgical or chemically induced. For this report, all surgical abortions were classified as surgical and all chemical abortions as medical.

\*\*\*\* For the total only, surgical abortions reported without a gestational age were distributed among the surgical abortion categories according to the distribution of surgical abortions at known gestational age.

\*\*\*\*\* For the total only, medical abortions reported without a gestational age were distributed among the medical abortion categories according to the distribution of medical abortions at known gestational age.

<sup>§§§§</sup> Percentage based on a total of 555,274 abortions reported among the areas that met reporting standards for method type.

	≤6	7–9	10–13	14–15	16–17	18–20	≥21	Total
Method type	No. (%)†	No. (%)	No. (%)	No. (%)	No. (%)	No. (%)	No. (%)	No. (%)
Surgical <sup>§</sup>								
≤13 weeks' gestation	66,200 (32.1)	66,659 (41.2)	46,364 (84.3)	N/A	N/A	N/A	N/A	179,223 (39.5)
>13 weeks' gestation	N/A	N/A	N/A	12,282 (98.8)	7,068 (97.7)	6,724 (96.2)	3,511 (86.3)	29,585 (6.5)
Medical <sup>¶</sup>								
≤9 weeks' gestation	140,098 (67.9)	94,922 (58.7)	N/A	N/A	N/A	N/A	N/A	235,020 (51.8)
>9 weeks' gestation	N/A	N/A	8,645 (15.7)	150 (1.2)	116 (1.6)	200 (2.9)	482 (11.8)	9,593 (2.1)
Intrauterine instillation	*	÷**	5 (0.0)	1 (0.0)	50 (0.7)	63 (0.9)	70 (1.7)	189 (0.0)
Hysterectomy/Hysterotomy	17 (0.0)	26 (0.0)	9 (0.0)	1 (0.0)	1 (0.0)	5 (0.1)	7 (0.2)	66 (0.0)
Total	206,315 (100.0)	161,607 (100.0)	55,023 (100.0)	12,434 (100.0)	7,235 (100.0)	6,992 (100.0)	4,070 (100.0)	453,676 (100.0)

#### TABLE 13. Number of reported abortions, by known weeks of gestation and method type — selected reporting areas,\* United States, 2020

**Abbreviation:** N/A = not applicable.

\* Data from 40 reporting areas; excludes 12 reporting areas (California, Connecticut, the District of Columbia, Illinois, Louisiana, Maryland, Massachusetts, New Hampshire, New York State, Pennsylvania, Tennessee, and Wisconsin) that did not report, did not report by weeks of gestation, did not meet reporting standards, or did not have medical abortion as a specific category on their reporting form.

<sup>†</sup> For each gestational age category, percentages of all method types might not add to 100% because of rounding.

<sup>5</sup> Includes uterine aspiration (might also be called dilation and curettage, aspiration curettage, suction curettage, manual vacuum aspiration, menstrual extraction, sharp curettage) and dilation and evacuation procedures.

<sup>¶</sup> The administration of medication or medications to induce an abortion; at ≤9 weeks' gestation, typically involves the use of mifepristone and misoprostol and at >9 weeks' gestation, typically involves the use of vaginal prostaglandins.

\*\* Intrauterine instillations reported at ≤12 weeks' gestation have not been included with known values.

# TABLE 14. Number of reported abortions, by known weeks of gestation, age group, and race or ethnicity — selected reporting areas, United States, 2020

			Weeks	of gestation				
	≤6	7–9	10–13	14–15	16–17	18–20	≥21	Total
Characteristic	No. (%)	No. (%)	No. (%)	No. (%)	No. (%)	No. (%)	No. (%)	No. (%)
Age group (yrs)*,†								
<15	259 (25.6)	358 (35.4)	205 (20.3)	68 (6.7)	40 (4.0)	46 (4.5)	35 (3.5)	1,011 (100.0)
15–19	14,336 (37.9)	14,230 (37.6)	5,837 (15.4)	1,346 (3.6)	810 (2.1)	803 (2.1)	507 (1.3)	37,869 (100.0)
20–24	57,008 (43.7)	48,095 (36.9)	16,649 (12.8)	3,601 (2.8)	2,087 (1.6)	1,916 (1.5)	1,090 (0.8)	130,446 (100.0)
25–29	62,751 (46.3)	48,366 (35.7)	16,062 (11.8)	3,497 (2.6)	2,072 (1.5)	1,846 (1.4)	1,064 (0.8)	135,658 (100.0)
30–34	43,986 (47.5)	32,087 (34.6)	10,599 (11.4)	2,434 (2.6)	1,319 (1.4)	1,350 (1.5)	921 (1.0)	92,696 (100.0)
35–39	23,761 (47.5)	16,931 (33.9)	5,696 (11.4)	1,362 (2.7)	807 (1.6)	859 (1.7)	562 (1.1)	49,978 (100.0)
≥40	8,846 (50.7)	5,505 (31.6)	1,823 (10.5)	481 (2.8)	294 (1.7)	303 (1.7)	182 (1.0)	17,434 (100.0)
Total	210,947 (45.4)	165,572 (35.6)	56,871 (12.2)	12,789 (2.7)	7,429 (1.6)	7,123 (1.5)	4,361 (0.9)	465,092 (100.0)
Race or ethnicity*,§								
Non-Hispanic								
White	49,617 (47.3)	36,387 (34.7)	12,313 (11.7)	2,692 (2.6)	1,481 (1.4)	1,520 (1.4)	867 (0.8)	104,877 (100.0)
Black	55,749 (43.6)	46,628 (36.5)	17,308 (13.5)	3,608 (2.8)	1,972 (1.5)	1,809 (1.4)	714 (0.6)	127,788 (100.0)
Other	9,564 (47.4)	6,876 (34.1)	2,325 (11.5)	555 (2.8)	331 (1.6)	286 (1.4)	219 (1.1)	20,156 (100.0)
Hispanic	34,236 (51.6)	21,446 (32.3)	7,059 (10.6)	1,514 (2.3)	878 (1.3)	816 (1.2)	425 (0.6)	66,374 (100.0)
Total	149,166 (46.7)	111,337 (34.9)	39,005 (12.2)	8,369 (2.6)	4,662 (1.5)	4,431 (1.4)	2,225 (0.7)	319,195 (100.0)

\* Percentages for the individual component categories might not add to 100% because of rounding.

<sup>+</sup> Data from 41 reporting areas; excludes 11 reporting areas (California, Connecticut, the District of Columbia, Illinois, Maryland, Massachusetts, New Hampshire, New York State, Pennsylvania, Tennessee, and Wisconsin) that did not report, did not report weeks of gestation by age, or did not meet reporting standards.

<sup>§</sup> Data from 28 reporting areas; excludes 24 reporting areas (California, Colorado, Connecticut, the District of Columbia, Hawaii, Illinois, Iowa, Louisiana, Maine, Maryland, Massachusetts, Nebraska, New Hampshire, New Jersey, New York City, New York State, North Dakota, Ohio, Oklahoma, Pennsylvania, Rhode Island, Tennessee, Washington, and Wisconsin) that did not report, did not report weeks of gestation by race or ethnicity, or did not meet reporting standards.

#### Surveillance Summaries

		Туре о	fabortion		
	Ind	luced			
Year	Legal <sup>§</sup>	lllegal¶	Unknown**	Total	CFR per 100,000 legal abortions
1973–1977					2.09
1973	25	19	3	47	
1974	26	6	1	33	
1975	29	4	1	34	
1976	11	2	1	14	
1977	17	4	0	21	
1978–1982					0.78
1978	9	7	0	16	
1979	22	0	0	22	
1980	9	1	2	12	
1981	8	1	0	9	
1982	11	1	0	12	
1983–1987					0.66
1983	11	1	0	12	
1984	12	0	0	12	
1985	11	1	1	13	
1986	11	0	2	13	
1987	7	2	0	9	
1988–1992					0.74
1988	16	0	0	16	
1989	12	1	0	13	
1990	9	0	0	9	
1991	11	1	0	12	
1992	10	0	0	10	
1993–1997					0.52
1993	6	1	2	9	
1994	10	2	0	12	
1995	4	0	0	4	
1996	9	0	0	9	
1997	7	0	0	7	
1998-2002					0.63
1998	9	0	0	9	
1999	4	0	0	4	
2000	11	0	0	11	
2001	7	1	0	8	
2002	10	0	0	10	
2003-2007					0.60
2003	10	0	0	10	
2004	7	1	0	8	
2005	7	0	0	7	
2006	7	0	0	7	
2007	6	0	0	6	
2008-2012					0.65
2008	12	0	0	12	
2009	8	0	0	8	
2010	10	0	0	10	
2011	2	0	0	2	
2012	4	0	0	4	
2013-2019					0.43
2013	4	0	0	4	
2014	6	0	0	6	
2015	2	0	1	3	
2016	6	1	1	8	
2017	3	0	0	3	
2018	2	0	0	2	
2019	4	0	0	4	

#### TABLE 15. Number of deaths and case-fatality rates\* for abortion-related deaths reported to CDC, by type of abortion — United States, 1973-2019

Abbreviation: CFR = case-fatality rate.

\* Number of legal induced abortion-related deaths per 100,000 reported legal induced abortions. Because a substantial number of legal induced abortions occurred outside reporting areas \*Number of legal induced abortion-related deaths per 100,000 reported legal induced abortions. Because a substantial number of legal induced abortions occurred outside reporting areas that provided data to CDC, national CFRs (i.e., number of legal induced abortion-related deaths per 100,000 reported legal induced abortions in the United States) were calculated with denominator data from the Guttmacher Institute's national survey of abortion-providing facilities. Case-fatality rates were computed for consecutive 5-year period during 2013–2019 because rates based on <20 cases might be unstable.</p>
<sup>†</sup> Certain numbers might differ from those in reports published previously because additional information has been supplied to CDC subsequent to publication.
<sup>§</sup> An abortion is defined as legal if it was performed by an person other than a licensed clinician.
<sup>¶</sup> Unknown whether a bartion was induced or construction.

\*\* Unknown whether abortion was induced or spontaneous.

The *Morbidity and Mortality Weekly Report (MMWR)* Series is prepared by the Centers for Disease Control and Prevention (CDC) and is available free of charge in electronic format. To receive an electronic copy each week, visit *MMWR* at *https://www.cdc.gov/mmwr/index.html*.

Readers who have difficulty accessing this PDF file may access the HTML file at https://www.cdc.gov/mmwr/volumes/71/ss/ss7110a1.htm?s\_ cid=ss7110a1\_w. Address all inquiries about the *MMWR* Series to Editor-in-Chief, *MMWR* Series, Mailstop V25-5, CDC, 1600 Clifton Rd., N.E., Atlanta, GA 30329-4027 or to *mmwrq@cdc.gov.* 

All material in the MMWR Series is in the public domain and may be used and reprinted without permission; citation as to source, however, is appreciated.

MMWR and Morbidity and Mortality Weekly Report are service marks of the U.S. Department of Health and Human Services.

Use of trade names and commercial sources is for identification only and does not imply endorsement by the U.S. Department of Health and Human Services.

References to non-CDC sites on the Internet are provided as a service to *MMWR* readers and do not constitute or imply endorsement of these organizations or their programs by CDC or the U.S. Department of Health and Human Services. CDC is not responsible for the content of these sites. URL addresses listed in *MMWR* were current as of the date of publication.

ISSN: 1546-0738 (Print)

Florida Data from the Centers for Disease Control and Prevention Morbidity and Mortality Weekly Report Tables

	2020		
Abortions by Area of Occurrence <sup>1</sup>	Number	Rate*	Ratio**
Abortions reported by area of			
occurrence	74,868	19.1	357
	Number	Percent	
Abortions obtained by out-of-area			
residents	3,988	5.3	

2019				
Number	Rate*	Ratio**		
71,914	18.5	327		
Number	Percent			
2,256	3.1			

	2020		
Age Group <sup>2</sup>	Number	Percent	
<15	124	0.2	
15–19	5,157	6.9	
20–24	20,017	26.8	
25–29	21,866	29.3	
30–34	15,876	21.2	
35–39	8,613	11.5	
≥40	3,087	4.1	
Total abortions reported by known			
age	74,740		

2019		
Number	Percent	
118	0.2	
5,231	7.3	
18,889	26.5	
20,741	29.1	
15,051	21.1	
8,425	11.8	
2,907	4.1	
71,362		

	2020		
Weeks of Gestation <sup>3</sup>	Number	Percent	
≤6	55,834	74.6	
7–9	11,686	15.6	
10–13	4,768	6.4	
14–15	1,005	1.3	
16–17	652	0.9	
18–20	704	0.9	
≥21	219	0.3	
Total abortions reported by known			
gestational age	74,868		

2019		
Number	Percent	
52,850	73.5	
11,641	16.2	
4,843	6.7	
973	1.4	
691	1.0	
699	1.0	
217	0.3	
71,914		

	202	2020	
Abortions by Method Type <sup>4</sup>	Number	Percent	
Surgical*			
≤13 weeks' gestation	27,408	38.2	
>13 weeks' gestation	2,489	3.5	
unknown gestational age	0	(—)	
Medical			
≤9 weeks' gestation	41,395	57.7	
>9 weeks' gestation	436	0.6	
unknown gestational age	0	(—)	
Intrauterine instillation	0	(—)	
Hysterectomy/Hysterotomy	6	0.0	
Total abortions reported by known			
method type	71,734		

2019			
Number	Percent		
32,315	47.1		
2,505	3.7		
0	(—)		
33,428	48.7		
352	0.5		
0	(—)		
0	(—)		
8	0.0		
68,608			

Sources: Centers for Disease Control and Prevention Morbidity and Mortality Weekly Report (MMWR), November 25, 2022, Surveillance Summaries / Vol. 71 / No 10, Abortion Surveillance -- United States, 2020; Centers for Disease Control and Prevention MMWR, November 26, 2021, Surveillance Summaries / Vol. 70 / No 9, Abortion Surveillance -- United States, 2019

#### <sup>1</sup> MMWR Table 2

\*Number of abortions per 1,000 women aged 15-44 years.

\*\*Number of abortions per 1,000 live births.

The total abortions include those with known and unknown residence status.

Additional details on the reporting area in which abortions were provided, cross-tabulated by the area of residence, are available at https://www.cdc.gov/reproductivehealth/data\_stats/Abortion.htm.

#### <sup>2</sup> MMWR Table 3

Percentages for the individual component categories might not add to 100% because of rounding.

#### <sup>3</sup> MMWR Table 10

Percentages for the individual component categories might not add to 100% because of rounding.

2020 — Gestational age based on clinician's estimate (Alaska, Arizona, Colorado, Delaware, Florida, Georgia, Hawaii, Idaho, Indiana, Iowa, Kansas, Kentucky, Louisiana, Maine, Michigan, Minnesota, Missisippi, Missouri, Montana, Nebraska, Nevada, New Jersey, New Mexico, New York City, North Carolina, North Dakota, Ohio, Oregon, Rhode Island, South Dakota, Vermont, Washington, West Virginia, and Wyoming); gestational age calculated from the last normal menstrual period (Oklahoma and Utah); clinician's estimate of gestation based on estimated date of conception (Virginia); and probable postfertilization age (Alabama, Arkansas, South Carolina, and Texas).

2019 -- Gestational age based on clinician's estimate (Alaska, Arizona, Colorado, Connecticut, Delaware, Florida, Georgia, Hawaii, Idaho, Indiana, Iowa, Kansas, Kentucky, Louisiana, Maine, Michigan, Minnesota, Mississippi, Missouri, Montana, Nebraska, Nevada, New Jersey, New Mexico, New York City, North Carolina, North Dakota, Ohio, Oregon, Rhode Island, South Dakota, Tennessee, Vermont, Washington, West Virginia, and Wyoming); gestational age calculated from the last normal mentrual period (Oklahoma and Utah); clinician's estimate of gestation based on estimated date of conception (Virginia); probable postfertilization age (Alabama, Arkansas, South Carolina, and Texas).

#### <sup>4</sup> MMWR Table 12

\*Includes uterine aspiration (might also be called dilation and curettage, aspiration curettage, suction curettage, manual vacuum aspiration, menstrual extraction, sharp curettage) and dilation and evacuation procedures.

Percentages for the individual component categories might not add to 100% because of rounding.

Florida Abortions by Area of Residence	2020	2019
Alabama	1,170	309
Florida	70,880	69,658
Georgia	1,452	1,202
Louisiana	268	
Mississippi	408	
New York (City and State)	72	
Texas	95	
Out-of-area (exact residence unknown)	145	225
Total by location of service*	74,868	71,914
Outside of Florida	3,988	2,256
Alabama and Georgia	2,622	1,511
Percent that live in Alabama and Georgia	65.7%	67.0%

"--" Reporting area did not report, or data not reportable by CDC.

\* Totals may not add, since 1) Not all states reported data, 2) Data not reportable by CDC, 3) Data for some states not reported by area of residence. The states that meet one or more of these conditions are: CA, MD, NH, and TN in 2020 and CA, MD, and NH in 2019.

Source: CDC, Abortions Distributed by Area of Residence and Area of Clinical Service, https://www.cdc.gov/reproductivehealth/data\_stats/abortion.htm;

https://www.cdc.gov/reproductivehealth/data\_stats/excel/Abortions-Distributed-by-Area-2011-2020.xlsx

Florida Abortion Statistics				
Year	Total	Growth	Out-of-State	Growth
2017	69,102	-	2,771	-
2018	70,239	2%	2,654	-4%
2019	71,914	2%	2,256	-15%
2020	74,868	4%	3,988	77%
2021	79,817	7%	4,873	22%
2022	82,581	3%	6,726	38%

Prepared for the FIEC by the Office of Economic & Demographic Research, October 13, 2023. source: https://ahca.myflorida.com/health-care-policyand-oversight/bureau-of-central-services/frequently-requested-data

2022 - Year to Date Total Cases =57067

County Name	Total
Alachua	604
Baker	51
Вау	304
Bradford	51
Brevard	921
Broward	7562
Calhoun	*
Charlotte	202
Citrus	135
Clay	332
Collier	502
Columbia	118
Dade	11072
Desoto	61
Dixie	25
Duval	3134
Escambia	525
Flagler	175
Franklin	*
Gadsden	81
Gilchrist	*
Glades	*
Gulf	*
Hamilton	31
Hardee	28
Hendry	92
Hernando	277
Highlands	100
Hillsborough	4782

10/4/2022 4:48:36 PM

Page 1 of 3

2022 - Year to Date Total Cases = 57067

County Name	Total
Holmes	*
Indian River	218
Jackson	47
Jefferson	*
Lafayette	*
Lake	474
Lee	1363
Leon	887
Levy	49
Liberty	*
Madison	29
Manatee	641
Marion	592
Martin	196
Monroe	75
Nassau	94
Okaloosa	324
Okeechobee	68
Orange	3695
Osceola	836
Palm Beach	3694
Pasco	902
Pinellas	2283
Polk	1444
Putnam	109
St Johns	291
St Lucie	696
Santa Rosa	136
Sarasota	561

10/4/2022 4:48:36 PM

Page 2 of 3

2022 - Year to Date Total Cases =57067

County Name	Total
Seminole	778
Sumter	59
Suwannee	51
Taylor	27
Union	*
Volusia	817
Wakulla	43
Walton	76
Washington	*
Out of State	4201

2023 - Year to Date Total Cases = 58230

County Name	Total
Alachua	567
Baker	41
Вау	269
Bradford	35
Brevard	839
Broward	7395
Calhoun	*
Charlotte	212
Citrus	134
Clay	341
Collier	549
Columbia	102
Dade	11835
Desoto	49
Dixie	31
Duval	2918
Escambia	354
Flagler	125
Franklin	*
Gadsden	79
Gilchrist	*
Glades	*
Gulf	*
Hamilton	32
Hardee	39
Hendry	99
Hernando	258
Highlands	115
Hillsborough	4849

10/1/2023 9:16:10 AM

Page 1 of 3

2023 - Year to Date Total Cases = 58230

County Name	Total
Holmes	*
Indian River	228
Jackson	35
Jefferson	*
Lafayette	*
Lake	484
Lee	1425
Leon	818
Levy	58
Liberty	*
Madison	25
Manatee	630
Marion	574
Martin	224
Monroe	52
Nassau	93
Okaloosa	245
Okeechobee	60
Orange	3825
Osceola	829
Palm Beach	3537
Pasco	842
Pinellas	2336
Polk	1656
Putnam	102
St Johns	247
St Lucie	675
Santa Rosa	108
Sarasota	597

10/1/2023 9:16:10 AM

Page 2 of 3

2023 - Year to Date Total Cases = 58230

County Name	Total
Seminole	811
Sumter	64
Suwannee	48
Taylor	23
Union	*
Volusia	856
Wakulla	41
Walton	67
Washington	*
Out of State	5216

#### Texas' 2021 Ban on Abortion in Early Pregnancy and Changes in Live Births

Texas' Senate Bill 8 (SB8) became law on September 1, 2021, banning abortions as early as 5 weeks after the start of one's last menstrual period. In the first month after SB8 went into effect, the total number of facility-based abortions provided

#### +

#### Supplemental content

to pregnant Texas residents in Texas or 1 of the 6 adjacent states decreased by 38% (2171

fewer abortions).<sup>1</sup> Many have speculated that as abortion becomes more difficult to access, people will be forced to carry pregnancies to term, thereby increasing births. However, no studies, to our knowledge, have examined fertility changes related to recent abortion restrictions. This study evaluated changes in the number of births in Texas associated with Texas' SB8 policy.

**Methods** | We used publicly available monthly counts of live births in all 50 states plus the District of Columbia for 2016 through 2022 from National Center for Health Statistics birth certificate data.<sup>2,3</sup> The Johns Hopkins University Bloomberg School of Public Health institutional review board deemed this study exempt from ethical review.

We used a comparative interrupted time series with an augmented synthetic control approach to estimate differences between observed birth counts and counterfactual predictions of expected birth counts in Texas without SB8.<sup>4</sup> This approach used a weighted combination of states to create a synthetic "Texas" based on prepolicy (January 2016-March 2022) outcome and covariate trends. The covariates included the percentage of monthly births to birthing people who were non-US-born Hispanic, non-Hispanic Black, aged 35 years or older, college educated, and using Medicaid. We also used state fixed effects to account for unobserved state-specific factors. We treated births in April 2022 as the first birth cohort exposed to the policy change because they (if full term) were at most 7 to 10 weeks' gestation when SB8 went into effect on September 1, 2021. To evaluate whether our Texas results could be explained by a factor other than SB8 that was influencing fertility more broadly, we conducted 50 separate placebo tests in which we considered all states (and the District of Columbia) other than Texas as the "treated" state. We also confirmed that none of the states most heavily weighted in our synthetic control enacted new abortion restrictions during the relevant exposure period. We determined statistical significance by whether the 95% CI of the difference between the observed and predicted number of monthly births included 0; 95% CIs were estimated with a conformal inference procedure.<sup>5</sup> All analyses were performed in R version 4.3.0 with the AugSynth package.<sup>4</sup>

**Results** | We estimated that the SB8 policy was associated with 9799 additional births in Texas between April and December 2022 (observed births, 297 088; expected births based on counterfactual estimate, 287 289). We detected increases in monthly birth counts above expectation of 1.7% to 5.1%, although April, May, and July differences were not significant (**Table; Figure**). The largest difference occurred in December 2022, with 1674 (95% CI, 671.7-2675.2) births occurring above the predicted 32 913. Placebo test results indicate this pattern was only evident in Texas.

**Discussion** | This study found a greater than expected number of births in Texas in the months after a restrictive abortion law went into effect. Although there was an increase in abortions provided to Texans out of state<sup>1</sup> and requests for medication abortion pills obtained outside the formal health care system,<sup>6</sup> results suggest not everyone who might have received an abortion in the absence of SB8 was able to obtain one.

Limitations include the use of aggregate provisional birth count data from 2022 that lack information on birthing people's characteristics.<sup>2</sup> Additionally, results cannot be generalized because the analysis was restricted to 1 state.

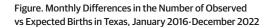
Since the Supreme Court's 2022 *Dobbs v Jackson Women's Health Organization* decision, Texas has prohibited nearly all abortions, as have most neighboring states that provided key abortion access during the initial months of SB8. It is therefore crucial to continue closely monitoring any increases in the number of births that result from abortion restrictions because this may signal a curtailing of reproductive autonomy.

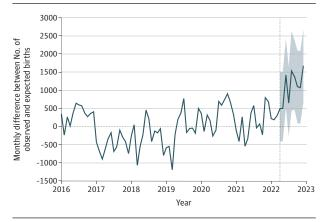
Suzanne O. Bell, PhD Elizabeth A. Stuart, PhD Alison Gemmill, PhD

Table. Estimated Difference in Observed vs Expected Births in Texas in Months Affected by Senate Bill 8ª						
Month	Observed births	Expected births	Difference (95% CI)	% Increase (95% CI)		
April	29757	29263.0	494.0 (-412.4 to 1495.7)	1.7 (-1.4 to 5.3)		
May	30 387	29887.2	499.8 (-406.5 to 1501.5)	1.7 (-1.4 to 5.2)		
June	32 127	30 707.0	1420.0 (513.7 to 2421.7)	4.6 (1.6 to 8.2)		
July	33 494	32 849.8	644.2 (-262.2 to 1645.9)	2.0 (-0.8 to 5.2)		
August	36 539	35 005.9	1533.1 (436.0 to 2630.3)	4.4 (1.2 to 7.8)		
September	33 799	32 433.3	1365.7 (459.3 to 2367.4)	4.2 (1.4 to 7.5)		
October	33 018	31 919.2	1098.8 (97.1 to 2100.6)	3.4 (0.3 to 6.8)		
November	33 381	32 311.4	1069.6 (67.9 to 2071.4)	3.3 (0.2 to 6.6)		
December	34 586	32 912.5	1673.5 (671.7 to 2675.2)	5.1 (2.0 to 8.4)		

<sup>a</sup> Observed birth data are for 2022 from the National Center for Health Statistics. Expected birth counts and corresponding statistics were calculated using a comparative interrupted time series with an augmented synthetic control approach.

jama.com





Horizontal line at 0 indicates no difference between the observed and expected number of monthly births; dotted vertical line is March 2022, corresponding to the last birth cohort not exposed to Texas' Senate Bill 8 that was used to generate the exposure period counterfactual; shading indicates the 95% Cl in the policy exposure period. Observed birth data were from the National Center for Health Statistics. Expected birth counts and corresponding statistics were calculated using a comparative interrupted time series with an augmented synthetic control approach.

Author Affiliations: Department of Population, Family and Reproductive Health, Johns Hopkins Bloomberg School of Public Health, Baltimore, Maryland (Bell, Gemmill); Department of Mental Health, Johns Hopkins Bloomberg School of Public Health, Baltimore, Maryland (Stuart).

#### Accepted for Publication: June 14, 2023.

Published Online: June 29, 2023. doi:10.1001/jama.2023.12034

**Corresponding Author:** Alison Gemmill, PhD, Department of Population, Family and Reproductive Health, Bloomberg School of Public Health, Johns Hopkins University, 615 N Wolfe St, Baltimore, MD 21205 (agemmill@jhu.edu).

Author Contributions: Drs Bell and Gemmill had full access to all of the data in the study and take responsibility for the integrity of the data and the accuracy of the data analysis.

Concept and design: Bell, Gemmill. Acquisition, analysis, or interpretation of data: All authors. Drafting of the manuscript: Bell, Gemmill. Statistical analysis: All authors. Obtained funding: Gemmill. Administrative, technical, or material support: Gemmill. Supervision: Gemmill.

**Conflict of Interest Disclosures:** Dr Gemmill reported receiving consulting fees from the Population Reference Bureau outside the submitted work. No other disclosures were reported.

**Funder/Sponsor:** This study was supported by the Hopkins Population Center (grant P2CHD042854) from the National Institute of Child Health and Human Development (NICHD).

**Role of the Funder/Sponsor:** NICHD had no role in the design and conduct of the study; collection, management, analysis, and interpretation of the data; preparation, review, or approval of the manuscript; and decision to submit the manuscript for publication.

#### Data Sharing Statement: See the Supplement.

1. White K, Sierra G, Lerma K, et al. Association of Texas' 2021 ban on abortion in early pregnancy with the number of facility-based abortions in Texas and surrounding states. *JAMA*. 2022;328(20):2048-2055. doi:10.1001/jama.2022. 20423

2. National Center for Health Statistics. State and national provisional counts: monthly and 12 month-ending number of live births, deaths and infant deaths: United States. Centers for Disease Control and Prevention. Updated April 12, 2023. Accessed April 28, 2023. https://www.cdc.gov/nchs/nvss/vsrr/ provisional-tables.htm 3. Centers for Disease Control and Prevention. About Natality, 2016-2021 expanded. Accessed April 28, 2023. https://wonder.cdc.gov/natality-expanded-current.html

 Ben-Michael E, Feller A, Rothstein J. The augmented synthetic control method. J Am Stat Assoc. 2021;116(536):1789-1803. doi:10.1080/01621459. 2021.1929245

5. Chernozhukov V, Wüthrich K, Zhu Y. An exact and robust conformal inference method for counterfactual and synthetic controls. *JAm Stat Assoc*. 2021;116(536):1849-1864. doi:10.1080/01621459.2021.1920957

**6**. Aiken ARA, Starling JE, Scott JG, Gomperts R. Association of Texas Senate Bill 8 with requests for self-managed medication abortion. *JAMA Netw Open*. 2022;5(2):e221122. doi:10.1001/jamanetworkopen.2022.1122

#### **COMMENT & RESPONSE**

#### Increasing All-Cause Mortality in US Children and Adolescents

To the Editor As public health researchers, we applaud the recent Viewpoint<sup>1</sup> that called attention to recent increases in child mortality. However, we believe that this Viewpoint did not acknowledge a child population that has been markedly underserved and generally understudied–rural children.

Rural children in the US have experienced marked disparities in mortality for years. In 1999, mortality among rural children (estimated 77.6 deaths per 100 000 residents) exceeded the parallel rate among urban children (estimated 66.4 deaths per 100 000 residents) by 17%.<sup>2</sup> By 2017, death rates had dropped among rural children in the US to 62.6 per 100 000 and among urban children in the US to 50.2 per 100 000, but the rural disparity increased to 25%.<sup>2</sup>

As we strive to meet the national *Healthy People 2030* goal of reducing US child mortality to 18.4 deaths per 100 000,<sup>3</sup> we must examine patterns among rural children to ascertain preventable causes of death and points of intervention. In 2016, motor vehicle crashes were the leading cause of death among children; the rate of such deaths was significantly higher for rural children than for suburban or urban children in the US.<sup>4</sup> Other conditions associated with higher death rates among rural children were drowning and fire and/or burns. All 3 of these conditions are influenced by parental actions, and all require rapid medical interventions that are less likely to be available in rural counties.

The Viewpoint's<sup>1</sup> focus on firearms and mental health issues, while reflecting current concerns, neglects the actual causes of death. Attention to policy factors that can influence child well-being, such as lack of uniformity in state laws governing the use of child restraints, might be more feasible and more effective. In addition, lack of clinicians and health care facilities in rural communities can have effects beyond direct health care. Research suggests that parents obtaining care from a pediatrician are more likely to remember seat belt guidance than those visiting family medicine physicians,<sup>5</sup> but most rural counties lack a pediatrician. Developing more pediatric rotations and residencies in rural areas could help address this gap and foster better anticipatory guidance for parents regarding rural risk exposures more generally.

Bringing about change and improving outcomes for rural children cannot happen unless we pay attention to these children and their unique circumstances. Without ongoing

# FERTILITY EFFECTS OF ABORTION AND BIRTH CONTROL PILL ACCESS FOR MINORS\*

#### **MELANIE GULDI**

This article empirically assesses whether age-restricted access to abortion and the birth control pill influence minors' fertility in the United States. There is not a strong consensus in previous literature regarding the relationship between laws restricting minors' access to abortion and minors' birthrates. This is the first study to recognize that state laws in place prior to the 1973 Roe v. Wade decision enabled minors to legally consent to surgical treatment—including abortion—in some states but not in others, and to construct abortion access variables reflecting this. In this article, age-specific policy variables measure either a minor's legal ability to obtain an abortion or to obtain the birth control pill without parental involvement. I find fairly strong evidence that young women's birthrates dropped as a result of abortion access as well as evidence that birth control pill access led to a drop in birthrates among whites.

Previous studies examining the impact of abortion legalization on birthrates have not recognized that at the time of abortion legalization, minors' access to abortion was limited by parental involvement laws in some U.S. states; and these studies have not considered the impact of a minor's access to the birth control pill (Levine 2004; Levine et al. 1999). Although the finding of a negative relationship between abortion legalization and birthrates is robust across studies, these results suffer from potential omitted variables bias because they do not account for minors' access to birth control pills (the Pill). More recently, authors have considered abortion legalization and legal access to the Pill in the same analysis. However, abortion access is measured by whether abortion is legal for adults in the state when a woman is a particular age (usually 18 or 21), and not by whether a minor had legal access to abortion (Ananat and Hungerman 2007; Bailey 2006; and Goldin and Katz 2002). Although these authors have found a negative relationship between early legal access to the Pill and births, the impact that minors' access to oral contraceptives had on birthrates during this period has not been studied extensively, and the contemporaneous impact of minors' legal access to abortion has not been examined. Unlike previous research, this study constructs policy variables to measure minors' legal access to abortion during the late 1960s and early 1970s and examines the impact that minors' access to abortion and the Pill have on birthrates

Laws changing minors' access to abortion or the Pill alter the costs of preventing or terminating pregnancies. These cost changes have theoretically ambiguous impacts on birthrates.<sup>1</sup> Consequently, to determine the size and direction of the change in birthrates attributable to changes in minor access, data must be examined empirically.

Demography, Volume 45-Number 4, November 2008: 817-827

<sup>\*</sup>Melanie Guldi, Department of Economics, Mount Holyoke College, 50 College Street, South Hadley, MA 01075; e-mail: mguldi@mtholyoke.edu. I owe thanks to the editors of Demography and two anonymous referees as well as Martha Bailey, Elizabeth Cascio, Hilary Hoynes, Lisa Jepsen, Douglas L. Miller, Marianne Page, and Ann Stevens for insightful feedback on earlier drafts of this article. I am also grateful for the helpful comments from participants of the 2005 Western Economic Association International Conference, UC–Davis Brown Bag Seminar, and Sacramento State Brown Bag Seminar. Any remaining errors are my own.

<sup>1.</sup> An existing body of literature develops the economic theory of fertility and provides more technical detail (see, e.g., Akerlof, Yellen, and Katz 1996; Ananat et al. 2006; Becker 1960, 1981; Becker and Lewis 1973; Heckman and Willis 1975; Kane and Staiger 1996; Levine 2004; Levine and Staiger 2002; and Willis 1999). When the cost of the Pill and of abortion change simultaneously, the predicted impact on the birthrate is theoretically ambiguous and depends on (a) the cost of abortion relative to the cost of giving birth; (b) the cost of the Pill relative to its expected decrease in the probability of pregnancy; (c) the distribution of these costs across the population.

It is important to understand how large the behavioral response to the policy is because changes may affect minors' own outcomes as well as outcomes of the next generation. Recent work has shown that women's short- and long-term fertility as well as career and labor force outcomes are influenced by access to abortion and/or the Pill (Ananat, Gruber, and Levine 2007; Ananat and Hungerman 2007; Bailey 2006; and Goldin and Katz 2002). Additionally, children's outcomes—such as educational attainment, welfare use, criminal activity, and child fatal injury rates—have been associated with access to abortion and/or the Pill (Ananat et al. 2006; Charles and Stephens 2006; Donohue and Levitt 2001; Gruber, Levine, and Staiger 1999; Lott and Whitley 2007; Pantano 2007; Sen 2007). Some authors have argued that the impact on the next generation operates via a change in cohort size, while others have argued that the impact is due to a selection mechanism (Ananat et al. 2006; Lott and Whitley 2007). Still others have questioned the magnitude of the effect on the next generation (Foote and Goetz 2005; Joyce 2004). Regardless, it is important to understand how much fertility policies influence birthrates. This article explores the relative impacts of minors' access to abortion and the Pill on birthrates.

Previous work has found that abortion legalization decreased the teen birthrate by 2%-13% (Angrist and Evans 1999; Levine et al. 1999; Sklar and Berkov 1974). Other state-level research shows that laws restricting minors' access to abortion (beginning in the mid-1970s) had little effect on the birthrate (Bitler and Zavodny 2001; Blank, George, and London 1996; Cartoof and Klerman 1986; Joyce and Kaestner 1996; Joyce, Kaestner, and Colman 2006; Kane and Staiger 1996; Levine 2003; Rogers et al. 1991). However, these authors generally failed to account for access to contraception, and no author has examined the relationship between the birthrate and parental involvement laws that governed minors' access to abortion in the United States during the late 1960s and the 1970s.

This article explores the relationship among *minors* 'access to abortion, *minors* 'access to the Pill, and the birthrate. The impact of state law changes on the birthrates of women ages 15–21 is analyzed using a model that controls for age, state, year, and unrestricted state-year fixed effects. I find that for whites, providing minors with abortion access and/or access to the Pill leads to a reduction in birthrates. These effects are strongest among unmarried first-time mothers.

#### STATE LAWS REGULATING MINORS' ACCESS TO THE PILL AND TO ABORTION

The cost of pregnancy prevention was drastically reduced when the U.S. Food and Drug Administration (FDA) approved the nearly 100%-effective birth control pill (the Pill) in 1960. Almost immediately, married women began using it to control their fertility. However, unmarried women and minors were not afforded the same access as married women. The age at which a minor could obtain contraception without the consent of her parent(s) varied by state during the late 1960s and early 1970s. For some states during this period, the age of consent was simply the age of majority; for others, it was governed by a mature minor doctrine or an explicit medical consent law for minors.<sup>2</sup> Table 1 shows the number of states where minors of a particular age had legal access to the Pill without parental involvement for each year examined in this article.<sup>3</sup>

Even with the availability of the Pill, the cost of terminating unplanned pregnancies remained high until legislative and judicial action gave *adult* women legal access to

<sup>2.</sup> Bailey (2006) and Goldin and Katz (2002) discussed the legal environment related to the Pill more extensively.

<sup>3.</sup> The age at which a minor could have obtained the Pill without parental involvement is, in some states, the same age at which a minor could obtain other less-effective forms of contraception without parental involvement. In this article, *access to the Pill* can be thought of as access to contraception. Therefore, the interpretation of any results in this article could be construed more broadly as access to contraception rather than simply the birth control pill.

	Access Measure				Access Measure				
Year	Age	Pill	Abortion	Both	Year	Age	Pill	Abortion	Both
1968	15	3	0	0	1972	15	14	3	0
1968	16	3	0	0	1972	16	16	3	0
1968	17	3	0	0	1972	17	16	4	1
1968	18	7	0	0	1972	18	32	7	5
1968	19	8	0	0	1972	19	35	7	6
1968	20	9	0	0	1972	20	37	7	6
1968	21	51	0	0	1972	21	51	7	7
1969	15	4	0	0	1973	15	17	14	8
1969	16	4	0	0	1973	16	20	14	9
1969	17	4	0	0	1973	17	20	15	10
1969	18	9	0	0	1973	18	43	42	38
1969	19	10	0	0	1973	19	46	44	42
1969	20	11	0	0	1973	20	46	44	42
1969	21	51	0	0	1973	21	51	51	51
1970	15	6	1	0	1974	15	17	17	8
1970	16	7	1	0	1974	16	20	18	10
1970	17	7	1	0	1974	17	20	19	11
1970	18	13	1	0	1974	18	49	48	47
1970	19	14	1	0	1974	19	51	50	50
1970	20	17	1	1	1974	20	51	50	50
1970	21	51	2	2	1974	21	51	51	51
1971	15	6	2	0	1975	15	21	22	12
1971	16	7	2	0	1975	16	24	23	14
1971	17	7	3	0	1975	17	24	24	15
1971	18	13	5	0	1975	18	50	49	49
1971	19	15	5	2	1975	19	51	51	51
1971	20	17	5	2	1975	20	51	51	51
1971	21	51	5	5	1975	21	51	51	51

Table 1. Number of States With Minor Access, by Age of Minor and Year Giving Birth

(continued)

abortions beginning in the late 1960s.<sup>4</sup> In 1973, the landmark *Roe v. Wade* court decision legalized abortion for adult women, although not necessarily minors, in all states. Prior to *Roe v. Wade*, some states had reformed laws to allow for abortion under a number of circumstances, such as rape, incest, severe defect of the fetus, or when the health or life of the woman was in danger (Alan Guttmacher Institute 2003). Nine of these states incorporated

<sup>4.</sup> Prior authors (e.g., Bitler and Zavodny 2002; Levine et al. 1999; Merz, Jackson, and Klerman 1995; U.S. DHEW 1974) discussed the timing of legalized abortion in detail. In this article, I assume the following timing: California in 1969; Alaska, Hawaii, New York, and Washington in 1970; New Jersey and Vermont in 1972; and all other states in 1973.

		Access Measure					1	Access Measur	re
Year	Age	Pill	Abortion	Both	Year	Age	Pill	Abortion	Both
1976	15	26	26	17	1977	19	51	51	51
1976	16	28	27	19	1977	20	51	51	51
1976	17	28	28	20	1977	21	51	51	51
1976	18	50	50	49	1978	15	27	35	19
1976	19	51	51	51	1978	16	29	35	21
1976	20	51	51	51	1978	17	29	36	22
1976	21	51	51	51	1978	18	50	50	49
1977	15	27	35	20	1978	19	51	51	51
1977	16	29	35	22	1978	20	51	51	51
1977	17	29	36	23	1978	21	51	51	51
1977	18	50	50	49					

(Table 1, continued)

*Notes:* Number of states that would have allowed a minor mother giving birth at age a access to the Pill at the time of pregnancy or to abortion within the first three months of pregnancy. Minors acquire access when state laws enable them to obtain an abortion or the Pill without parental involvement. Across data sources, there is sometimes disagreement with regard to laws governing minor access. When this is the case, I use the age that is most consistent across sources. This necessarily results in some mismatch relative to other articles using similar policy variables. If no specific access age is given in the data source or if the minimum falls below age 14, I code the age as 14 because this is the youngest age in the data I use.

Sources: Alan Guttmacher Institute (2003, 1978); Council of State Governments (1972, 1973); Merz et al. (1995); Paul and Pilpel (1979); Paul, Pilpel, and Wechsler (1974, 1976); and Pilpel and Wechsler (1969, 1971); U.S. DHEW (1974).

a parental involvement feature into their reformed statutes. Even after *Roe v. Wade*, some states continued to enforce the parental involvement component of the existing abortion laws, at least for some period. For example, South Carolina passed a parental consent law in January 1970. Although this law was ruled unconstitutional in July 1973, a new parental consent law was passed in 1974 (Merz et al. 1995; U.S. DHEW 1974). Also, some states passed parental involvement laws very shortly after *Roe v. Wade*. For example, South Dakota had a parental consent law for abortions beginning March 1973 (Merz et al. 1995). However, the majority of states did not have explicit parental involvement laws during the early 1970s, and such legislation did not become widespread until the 1980s (Greenberger and Connor 1991; Haas-Wilson 1996; Levine 2004; Merz et al. 1995).

The absence of parental involvement laws did not necessarily mean that minors had legal access to abortion. Abortion is considered a surgical procedure. Consequently, without an explicit parental involvement law, the legal ability of a minor to consent to medical treatment governed whether a minor had legal access to abortion. For some states, the laws that determined a minor's access to abortion and oral contraceptives were the same. In other states, minors of a certain age had access to the Pill but not to abortion (e.g., California and South Carolina) or vice versa (e.g., Nebraska and Washington).

States that enacted parental consent laws during the 1970s sometimes did not include a health exception. This meant that even if a young woman's life were at risk, parental consent would still be required to obtain an abortion. In July 1976, the U.S. Supreme Court ruled this to be unconstitutional in the case of *Planned Parenthood of Central Missouri* v. Danforth. Consequently, state parental consent laws without health exceptions were invalidated and presumably unenforceable after this ruling. After this ruling, minors in a subset of states gained legal access to abortion. In contrast, state parental-consent laws with a health exception but without a judicial-bypass feature could have been enforced until the U.S. Supreme Court decision for *Bellotti v. Baird* in July 1979 (Paul and Pilpel 1979). Table 1 shows the number of states where minors could legally consent to having an abortion, taking the Pill, or doing both without parental involvement by age for each year from 1968 to 1978.

#### **EMPIRICAL MODEL**

Vital statistics data (U.S. DHHS 1968–1979), U.S. census data (1970–1980), and state-level policy variables described in Table 1 are combined into one data set. The dependent variable is the natural log of the birthrate. The birthrate is constructed by dividing the number of births by population (in thousands) for each age, race, and state group constructed. The empirical model employs a difference-of-difference-of-difference (DoDoD) estimator (Gruber 1994; Meyer 1995), which measures the impact of access to abortion and oral contraceptives on the birthrates of young women. Regressions are of the following form:

$$Ln(Birthrate)_{sat} = \beta_1 + \beta_2 Pill_{sat} + \beta_3 Abortion_{sat} + \beta_4 \delta_s + \beta_5 \tau_t + \beta_6 A_a + \beta_7 \delta_s X \tau_t + \varepsilon_{sat},$$
(1)

where s is state of residence, a represents age of mother at birth, and t is the year when the mother gives birth. The dependent variable is the natural log of the number of births per thousand women in an age (see Eq. (2)):

$$Ln(Birthrate)_{sat} = Ln(Number of Births_{sat} / (Population_{sat} / 1,000).$$
(2)

Access is measured with two variables— $Pill_{sat}$  and  $Abortion_{sat}$ —and is determined by laws in place during the year in which a minor would have become pregnant (year t-1) instead of the year when she would have given birth (year t) to take account of the difference in timing between law change and birth outcome.  $Pill_{sat}$  is an indicator equal to 1 if a minor age a in state s in year t was old enough in the previous year to obtain birth control pills without her parent's consent. *Abortion<sub>sat</sub>* is an indicator equal to 1 if a minor of age ain state s and year t was old enough to obtain an abortion without parental consent in year t-1.5 Summary statistics are provided in Table 2.

The differences by race in minors' responses to changes in access to either the Pill or abortion (Angrist and Evans 1999; Henshaw and Kost 1992; Levine et al. 1999; Reddy, Fleming, and Swain 2002; and Zavodny 2004) suggest that it is important to examine the impact of these policies by race rather than by averaging the effect over a less-stratified group. Therefore, I perform the analysis separately by race. Age, state, and year fixed effects, as well as state-year fixed effects (a full set of indicator variables for state and year, fully interacted, that create coefficient vector  $\beta_7$ ), are included in all regressions to control for factors that may be correlated with the policy as well as the birthrate. The baseline specification compares different-aged individuals within states using age, state, year, and state-year fixed effects. The data are analyzed using ordinary least-squares (OLS) regression, weighted by the population of the state-year-age cell. Estimated heteroskedastic, robust standard errors take into account clustering<sup>6</sup> at the state level because errors may be serially correlated within state (Bertrand, Duflo, and Mullainathan 2004).

#### RESULTS

Results are presented in Table 3 separately for whites and nonwhites. Each column represents a separate regression. All regressions control for age, state, and year fixed effects, as

<sup>5.</sup> Alternatives to the timing used in these definitions of the policy variables are discussed later in the article.

<sup>6.</sup> These standard errors are computed using the cluster command in Stata version 9.2.

Table 2. Sun	nmary Statistics				
	Observations	Mean	SD	Minimum	Maximum
Pill	8,568	0.480	0.500	0	1
Abortion	8,568	0.373	0.484	0	1
Age	8,568	18	2	15	21
Year	8,568	1973.5	3.5	1968	1979
Whites					
Birthrate	4,283	70.23	49.11	1.49	332.40
Ln(Birthrate)	4,284	3.89	0.99	-0.69	5.81
Population	4,284	33,154	34,876	652	192,621
Nonwhites					
Birthrate	4,194	127.19	64.86	4.20	602.57
Ln(Birthrate)	4,284	4.57	0.99	-0.69	6.40
Population	4,284	5,806	6,609	9	34,069

#### Table 2. Summary Statistics

*Notes:* Each observation is at the state-year-age cell. *Birthrate* is the number of births per 1,000 women in the state-year-age cell, computed separately by race. When the birthrate = 0,  $\ln(Birthrate)$  is replaced with  $\ln(1 / 2)$ . Pill = 1 if minor age *a* in state *s* in year *t* had access to the birth control pill without parental involvement in year t - 1. Abortion = 1 if minor age *a* in state *s* in year *t* had access to an abortion without parental involvement in year t - 1.

Source: As described in the text of the article, data on births come from the 1968–1979 Vital Statistics Natality Detail Files, and population estimates come from the U.S. Census Bureau. Policy Variables come from sources listed in the notes to Table 1.

well as state-year fixed effects.<sup>7</sup> Among whites, a minor's access to abortion and the Pill are associated with a drop in birthrates, whereas the evidence is much weaker for nonwhites. The findings are fairly robust across different specifications for abortion access, but less so for access to oral contraceptives.

The baseline results are reported in column 1 of Table 3. Access to the Pill (*Pill<sub>sat</sub>*) is associated with a 8.5% drop in whites' birthrates, which is consistent with previous work showing that access to oral contraceptives increases age at first birth (Ananat and Hungerman 2007; Bailey 2006). Abortion access (*Abortion<sub>sat</sub>*) is associated with a 10% drop in whites' birthrates.<sup>8</sup> This is in contrast to the near zero effect found by other authors examining 1980s state laws restricting minors' access to abortion (Bitler and Zavodny 2001; Blank et al. 1996; Cartoof and Klerman 1986; Joyce and Kaestner 1996; Joyce et al. 2006; Kane and Staiger 1996; Levine 2003; Rogers et al. 1991). The estimates in column 1 indicate that access to oral contraceptives and abortion have similar negative effects on whites' birthrates. In the baseline specification, no statistically significant relationship is found for nonwhites.

#### Birth Order, Nonmarital Births, and Marital Births

During the period considered, minors who were married or who were already mothers were usually emancipated, meaning that they would have had access to the Pill and/or abortion prior to many of the law changes discussed earlier in this article. Consequently, changes in laws governing minors' access would be expected to have little or no effect on the fertility decisions of minors who were already mothers or who were married when they became pregnant. This could attenuate the estimated relationship between births and access

<sup>7.</sup> Including state annual crime rate, unemployment rate, and state income per capita rather than state-year fixed effects yields results that are similar to those in the baseline specification.

<sup>8.</sup> The magnitude and significance of the Pill and abortion estimates do not change appreciably when they are estimated in separate regressions, rather than in the same regression.

Table 3. OLS Regression	Coefficients P	OLS Regression Coefficients Predicting the Birthrate, by Access to the Pill, Access to Abortion, and Type of Birth	rate, by Access	s to the Pill, Acces	s to Abortion, a	nd Type of Birth		
			Births	Births Data Used to Compute Dependent Variable	pute Dependent V	<i>'</i> ariable		
	All Births (1)	Nonmarital Births (2)	First Births (3)	Nonmarital First Births (4)	Second+ Births (5)	All Births Monthly (6)	All Births (7)	All Births in Levels (8)
Whites								
Access to the Pill	-0.085* (0.041)	-0.052 (0.038)	$-0.090^{\dagger}$ (0.045)	$-0.083^{*}$ (0.038)	-0.036 (0.059)	0.019 (0.032)	-0.020 (0.045)	-7.599* (3.243)
Access to abortion	$-0.100^{\dagger}$ (0.054)	$-0.172^{**}$ (0.049)	-0.098 (0.063)	-0.164** (0.029)	-0.080 (0.053)	-0.155** (0.032)	-0.137** (0.037)	$-14.412^{**}$ (3.654)
Nonwhites								
Access to the Pill	0.009 (0.051)	0.016 (0.036)	-0.005 (0.062)	-0.048 (0.057)	0.088 (0.066)	0.051 (0.037)	0.051 (0.077)	-5.971 (3.846)
Access to abortion	-0.030 (0.058)	$-0.080^{*}$ (0.034)	-0.012 (0.077)	-0.001 (0.070)	0.006 (0.068)	-0.052 (0.034)	$-0.104^{\dagger}$ (0.054)	$-12.834^{**}$ (3.293)
Different Between Races?		:	:	:	;	;		1
Access to the Pill	Yes	Yes	No	No	Yes	No	No No	No
Access to abortion	No	Yes	No	Yes	No	Yes	No	No
Age, State, Year Fixed Effects	х	х	х	х	х	x	x	x
State × Year Unrestricted Fixed Effects	Effects x	х	х	х	х	х	х	x
Month Fixed Effects						х		
Weighted by Population?	Yes	Yes	Yes	Yes	Yes	Yes	No	Yes
Number of Observations	4,284	4,284	4,284	4,284	4,284	47,124	4,284	4,284
Notes: Robust standard errors taking account of clustering at the stare level are shown in parentheses. Regressions are weighted by population for each state-year-age cell. Each column in each panel represents a different regression. When birthrate = 0, In(Birthrate) is replaced with In(1 / 2) except in column 8, where it is zero. Access to the Pill = 1 if minor age a in state <i>s</i> in year <i>t</i> had access to the birth control pill without parental involvement in year <i>t</i> – 1. Access to abortion = 1 if minor age <i>a</i> in state <i>s</i> in year <i>t</i> had access to the birth control pill without parental involvement in year <i>t</i> – 1. Access to abortion = 1 if minor age <i>a</i> in state <i>s</i> in year <i>t</i> had access to the birth control pill without parental involvement in year <i>t</i> – 1.	cing account of clu 1. When birthrate 1. parental involve	Istering at the state level = 0, $\ln(Birthrate)$ is replement in year $t - 1$ . Acce	l are shown in pare laced with ln(1 / 2 ss to abortion = 1	entheses. Regressions au ) except in column 8, 1 if minor age <i>a</i> in state	re weighted by popu where it is zero. Acce s in year t had acces	lation for each state-y ss to the Pill = 1 if mi s to abortion without	ear-age cell. Each co inor age a in state s i parental involvemen	lumn in each 1 year <i>t</i> had t in year

Fertility Effects of Access to Abortion and the Birth Control Pill

t-1. Because of space constraints, the coefficient estimates for the other variables are not reported.

 $^{\dagger}p < .10; *p < .05; **p < .01$ 

This content downloaded from 207.126.22.254 on Thu, 05 Oct 2023 16:00:03 +00:00 All use subject to https://about.jstor.org/terms in the current analysis. To address this issue, I first perform the analysis using only births to unmarried women to construct birthrates. Although marital status cannot be accurately measured in the vital statistics data for all states over the period, using proxies for marital status—such as fathers' characteristics reported (or not reported) on the birth certificate in conjunction with marital status information<sup>9</sup>—I construct birthrates of unmarried mothers. These results (column 2, Table 3) show that abortion access is associated with a larger decrease in the nonmarital birthrate (17.2% for whites: 8% for nonwhites) relative to the baseline, which is expected if the original results were attenuated by including marital births in the analysis. Access to oral contraceptives is not measured with statistical significance. Next, I examine first births (column 3, Table 3). There is weak evidence that access to the Pill decreases first birthrates for whites. However, no other conclusions can be drawn. This leads to the next specification. If the group of women most likely to have been affected by any law changes is unmarried women having first births, then the estimate for each policy variable should be least attenuated for this group. When only nonmarital first-time births are used to construct birthrates, estimates show that access to the Pill and access to abortion each have a significant negative relationship with whites' birthrates (column 4, Table 3). All estimates based on second or higher-order births are statistically insignificant (column 5. Table 3). A test of the null hypothesis that there are no differences by race indicates that when differences do exist, both access to abortion and access to the Pill have a larger (more negative) relationship with birthrates for whites than nonwhites. Taken together, these results indicate that abortion access has a slightly larger impact on birthrates than access to oral contraceptives: whites responded to laws governing minors' access to the Pill, whereas conclusions cannot be drawn for nonwhites. Finally, adjusting for birth order and/or marital status increases the magnitude of the abortion estimates.

#### **Robustness Checks**

The results from the baseline specification are compared with regressions performed on monthly data, regressions in which the dependent variable is measured in levels rather than logs, and regressions performed without weighting by population. Tightening the time period between observed policy change and observed birth, using monthly data, reduces measurement error attributable to (1) the different timing of taking oral contraceptives versus abortion technology (the Pill must be taken prior to pregnancy, whereas abortion occurs after pregnancy); and (2) the inability to observe the mother's exact birthday in the vital statistics data. Monthly policy variables are defined as whether a woman age a had access in month m-6 (abortion) or in month m-9 (the Pill). The specification also includes month fixed effects. Estimates obtained from monthly data are reported in column 6 (Table 3). The estimates for abortion access are slightly higher than those found in the baseline regression, which supports a measurement error explanation. The estimate for oral contraceptives is not statistically significant, which is a finding that I discuss in more detail later within this article. Columns 7 and 8 (Table 3) report results from unweighted regressions and regressions in which birthrate is measured in levels rather than in logs. From these three robustness checks, the finding that abortion access is associated with a decrease in birthrates is supported. However, these robustness checks reveal that the estimated relationship between access to the Pill and birthrates is more tenuous.

#### DISCUSSION

Using robust DoDoD methods, the results presented in this article offer evidence that birthrates fall with increases in minors' access to abortion, and that this drop is larger for whites than nonwhites. Among whites, access to oral contraceptives is also negatively related to birthrates. These results indicate that granting minors access to these means of reproductive

<sup>9.</sup> I am grateful for an anonymous referee who suggested this approach.

control has an impact on birthrates above and beyond any impact that changes in adult access laws have. The magnitude of the coefficient estimates is meaningful from a policy perspective. For example, they indicate that minors' access to abortion leads to an additional 8%–15% drop in birthrates in addition to any changes resulting from legalized abortion.

The coefficient estimates for access to oral contraceptives are generally smaller in magnitude than those for abortion access. One reason that the estimated relationship between access to the Pill and birthrates is smaller in general is that oral contraceptive technology is inherently different from abortion technology. To avert a birth, abortion requires a one-time action, whereas taking the Pill requires continual action. In addition, the impact of access to oral contraceptives on birthrates may be muted by the Pill's failure rate, which is different across age and race categories (Ranjit et al. 2001). Because of technological differences, gaining access to the Pill may produce a fuzzier break in the birthrate trend than gaining access to abortion. These two features of oral contraceptive technology may work together to attenuate any observed relationship between access to the Pill and birthrates.

#### CONCLUSION

This article contributes to the existing literature on the Pill and abortion by empirically analyzing the relative impact of access to each on birthrates of young women. U.S. state law changes during the late 1960s and 1970s, which altered the age at which a minor could legally gain access to abortion and/or to the Pill, are used to construct new policy variables that measure abortion and oral contraceptive access differently by single year of age. When performing policy analysis, ignoring other factors that may be correlated with the policy change (such as state-specific trends) could bias estimates. To mitigate this potential source of bias, unrestricted, state-year fixed effects are incorporated into the model. Overall, the results show that laws that increased minors' access to abortion in the 1960s and 1970s had a larger impact on minors' birthrates than laws that increased oral contraceptive access. The changes in minors' abortion and oral contraceptive access brought about by the changes in state and national laws in the late 1960s and early 1970s altered the costs that young women faced when making fertility decisions. Taken together, results presented in this article indicate that abortion access has a slightly larger estimated impact on birthrates than oral contraceptive access; that the magnitude of these results are meaningful; and that the group most affected by these changes are unmarried women experiencing a first birth. Although historical, the results in this article can inform contemporary debate on minors' access to reproductive control.

#### REFERENCES

- Akerlof, G.A., J.L. Yellen, and M.L. Katz. 1996. "An Analysis of Out-of-Wedlock Childbearing in the United States." *Quarterly Journal of Economics* 111:277–317.
- Alan Guttmacher Institute. 1978. "Family Planning, Contraception, Voluntary Sterilization, and Abortion: An Analysis of Laws and Policies in the United States, Each State and Jurisdiction (as of October 1, 1976 with 1978 addenda)." A report of the Office for Family Planning, Bureau of Community Health Services, Health Services Administration, U.S. Department of Health, Education, and Welfare, Washington, DC.

-----. 2003. The Guttmacher Report on Public Policy 6(1).

- Ananat, E.O., J. Gruber, and P.B. Levine. 2007. "Abortion Legalization and Life-Cycle Fertility." Journal of Human Resources 42:375–97.
- Ananat, E.O., J. Gruber, P.B. Levine, and D. Staiger. 2006. "Abortion and Selection." NBER Working Paper #12150. National Bureau of Economic Research, Cambridge, MA.
- Ananat, E.O. and D. Hungerman. 2007. "The Power of the Pill for the Next Generation." NBER Working Paper #13402. National Bureau of Economic Research, Cambridge, MA.
- Angrist, J.D. and W.N. Evans. 1999. "Schooling and Labor Market Consequences of the 1970 State Abortion Reforms." *Research in Labor Economics* 18:75–113.

All use subject to https://about.jstor.org/terms

- Bailey, M.J. 2006. "More Power to the Pill: The Impact of Contraceptive Freedom on Women's Life Cycle Labor Supply." *Quarterly Journal of Economics* 121:289–320.
- Becker, G.S. 1960. "An Economic Analysis of Fertility." Pp. 209–40 in *Demographic and Economic Change in Developed Countries*, edited by A.J. Coale. Princeton, NJ: Princeton University Press.
   ——. 1981. A Treatise on the Family. Cambridge, MA: Harvard University Press.
- Becker, G.S. and H.G. Lewis. 1973. "On the Interaction Between the Quantity and Quality of Children." Journal of Political Economy 81(Suppl.):14-64.
- Bertrand, M., E. Duflo, and S. Mullainathan. 2004. "How Much Should We Trust Differences-in-Differences Estimates?" *Quarterly Journal of Economics* 119:249–75.
- Bitler, M. and M. Zavodny. 2001. "The Effect of Abortion Restrictions on the Timing of Abortions." Journal of Health Economics 20:1011–32.
- ------. 2002. "Did Abortion Legalization Reduce the Number of Unwanted Children? Evidence From Adoptions." *Perspectives on Sexual and Reproductive Health* 34(1):25-33.
- Blank, R.M., C.C. George, and R.A. London. 1996. "State Abortion Rates: The Impact of Policies, Providers, Politics, Demographics and Economic Environment." *Journal of Health Economics* 15:513–53.
- Cartoof, V.G. and L.V. Klerman. 1986. "Parental Consent for Abortion: Impact of the Massachusetts Law." American Journal of Public Health 76:397–400.
- Charles, K.K. and M. Stephens, Jr. 2006. "Abortion Legalization and Substance Use." *Journal of Law and Economics* 49:481–505.
- Council of State Governments. 1972. Age of Majority. Lexington, KY: Iron Works Pike.
- ------. 1973. Age of Majority (Updated). Lexington, KY: Iron Works Pike.
- Donohue III, J.J. and S.D. Levitt. 2001. "The Impact of Legalized Abortion on Crime." *Quarterly Journal of Economics* 116:379–420.
- Foote, C.L. and C.F. Goetz. 2005. "Testing Economic Hypotheses With State-Level Data: A Comment on Donohue and Levitt (2001)." Federal Reserve Bank of Boston Working Paper #05-15.
- Goldin, C. and L.F. Katz. 2002. "The Power of the Pill: Oral Contraceptives and Women's Career and Marriage Decisions." Journal of Political Economy 110:730–70.
- Greenberger, M.D. and K. Connor. 1991. "Parental Notice and Consent for Abortion: Out of Step With Family Law Principles and Policies." *Family Planning Perspectives* 23:31–35.
- Gruber, J. 1994. "The Incidence of Mandated Maternity Benefits." American Economic Review 84:622-41.
- Gruber, J., P.B. Levine, and D. Staiger. 1999. "Abortion Legalization and Child Living Circumstances: Who is the Marginal Child?" *Quarterly Journal of Economics* 114:263–92.
- Hass-Wilson, D. 1996. "The Impact of State Abortion Restrictions on Minors' Demand for Abortions." Journal of Human Resources 31:140–58.
- Heckman J.J. and R.J. Willis. 1975. "Estimation of a Stochastic Dynamic Model of Reproduction: An Econometric Approach." Pp. 99–138 in *Household Production and Consumption 1975*, edited by N. Terleckyj. New York: Columbia University Press.
- Henshaw, S.K. and K. Kost. 1992. "Parental Involvement in Minors' Abortion Decisions." Family Planning Perspectives 24:196–207, 213.
- Joyce, T. 2004. "Did Legalized Abortion Lower Crime?" Journal of Human Resources 39(1):1-28.
- Joyce, T. and R. Kaestner. 1996. "State Reproductive Policies and Adolescent Pregnancy Resolution: The Case of Parental Involvement Laws." *Journal of Health Economics* 15:579–607.
- Joyce, T., R. Kaestner, and S. Colman. 2006. "Changes in Abortions and Births and the Texas Parental Notification Law." New England Journal of Medicine 354:1031–38.
- Kane, T.J. and D. Staiger. 1996. "Teen Motherhood and Abortion Access." Quarterly Journal of Economics 111:467–506.
- Levine, P.B. 2003. "Parental Involvement Laws and Fertility Behavior." Journal of Health Economics 22(5):861-78.
  - ——. 2004. Sex and Consequences: Abortion, Public Policy, and the Economics of Fertility. Princeton, NJ: Princeton University Press.

- Levine, P.B. and D. Staiger. 2002. "Abortion as Insurance." NBER Working Paper #8813. National Bureau of Economic Research, Cambridge, MA.
- Levine, P.B., D. Staiger, T.J. Kane, and D.J. Zimmerman. 1999. "Roe v. Wade and American Fertility." American Journal of Public Health 89:199–203.
- Lott, J.R. and J. Whitley. 2007. "Abortion and Crime: Unwanted Children and Out-of-Wedlock Births." *Economic Inquiry* 45:304–24.
- Merz, J.F., C.A. Jackson, and J.A. Klerman. 1995. "A Review of Abortion Policy: Legality, Medicaid Funding, and Parental Involvement, 1967–1994." Women's Rights Law Reporter 17(1):1–61.
- Meyer, B.D. 1995. "Natural and Quasi-Experiments in Economics." Journal of Business and Economic Statistics 13:151–61.
- Pantano, J. 2007. "Unwanted Fertility, Contraceptive Technology and Crime: Exploiting a Natural Experiment in Access to The Pill." CCPR Working Paper #028-07. California Center for Population Research, University of California, Los Angeles.
- Paul, E.W. and H.F. Pilpel. 1979. "Teenagers Pregnancy: The Law in 1979." Family Planning Perspectives 11:297–302.
- Paul, E.W., H.F. Pilpel, and N.F. Wechsler. 1974. "Pregnancy, Teenagers and the Law, 1974." Family Planning Perspectives 6:142–47.
  - -----. 1976. "Pregnancy, Teenagers and the Law, 1976." Family Planning Perspectives 8:16-21.
- Pilpel, H.F. and N.F. Wechsler. 1969. "Birth Control, Teenagers and the Law." Family Planning Perspectives 1:29–36.
- ——. 1971. "Birth Control, Teenagers and the Law: A New Look, 1971." Family Planning Perspectives 3:337–45.
- Ranjit, N., A. Bankole, J.E. Darroch, and S. Singh. 2001. "Contraceptive Failure in the First Two Years of Use: Differences Across Socioeconomic Subgroups." *Family Planning Perspectives* 33:19–27.
- Reddy, D.M., R. Fleming, and C. Swain. 2002. "Effect of Mandatory Parental Notification on Adolescent Girls' Use of Sexual Health Care Services." *Journal of the American Medical Association* 288:710–14.
- Rogers, J.L., R.F. Boruch, G.B. Stoms, and D. DeMoya. 1991. "Impact of the Minnesota Parental Notification Law on Abortion and Birth." *American Journal of Public Health* 81:294–98.
- Sen, B. 2007. "State Abortion Restrictions and Child Fatal-Injury: An Exploratory Study." Southern Economic Journal 73:553–74.
- Sklar, J. and B. Berkov. 1974. "Abortion, Illegitimacy, and the American Birth Rate." *Science* 185:909–15.
- U.S. Department of Census. Intercensal Estimates of the Resident Population of States 1970 to 1980. Available online at http://www.censu1980/e7080sta.txt.
- U.S. Department of Census. 1970–1979 Population Estimates by Age, Sex, and Race, PE-19. Available online at http://www.census.gov/popest/archives/pre-1980/PE-19.csv.
- U.S. Department of Health and Economic Welfare (DHEW) Center for Family Planning Program Development (Planned Parenthood-World Population). 1974. Family Planning, Contraception, and Voluntary Sterilization: An Analysis of Laws and Policies in the United States, Each State and Jurisdiction (as of September 1971)." U.S. DHEW Publication No. 74-16001, Rockville, MD.
- U.S. Department of Health and Human Services (DHHS), National Center for Health Statistics. Natality Detail File, 1968–1979: [United States] [Computer file]. Hyattsville, MD: U.S. Department of Health and Human Services, National Center for Health Statistics [producer], 1969–1980. Ann Arbor, MI: Inter-university Consortium for Political and Social Research [distributor], 2002–2003.
- Willis, R.J. 1999. "A Theory of Out-of-Wedlock Childbearing." Journal of Political Economy 107(6, part 2):S33–S64.
- Zavodny, M. 2004. "Fertility and Parental Consent for Minors to Receive Contraceptives." American Journal of Public Health 94:1347–51.

# Roe v Wade and American Fertility

ABSTRACT

*Objectives.* This article examines the effect of abortion legalization on fertility rates in the United States.

*Methods*. Fertility rates were compared over time between states that varied in the timing of abortion legalization.

*Results*. States legalizing abortion experienced a 4% decline in fertility relative to states where the legal status of abortion was unchanged. The relative reductions in births to teens, women more than 35 years of age, non-White women, and unmarried women were considerably larger. If women did not travel between states to obtain an abortion, the estimated impact of abortion legalization on birth rates would be about 11%.

*Conclusions*. A complete recriminalization of abortion nationwide could result in 440 000 additional births per year. A reversal of the *Roe v Wade* decision leaving abortion legal in some states would substantially limit this impact because of the extent of travel between states. (*Am J Public Health*. 1999;89:199–203) Phillip B. Levine, PhD, Douglas Staiger, PhD, Thomas J. Kane, PhD, and David J. Zimmerman, PhD

January 1998 marked the 25th anniversary of the Supreme Court decision in Roe v Wade (410 US 113) that legalized abortion nationwide. Since that decision, abortion policy has remained one of the most contentious of issues in American politics; as recently as 1992, the Supreme Court came within 1 vote of reversing the Roe decision (Planned Parenthood of Southeastern Pennsylvania v Casey, 505 US 833).<sup>1</sup> Although positions are largely developed on philosophical and moral grounds, the empirical magnitude of the effect of legal access to abortion is both important and rarely studied. Our purpose in this article is to estimate the effects of abortion legalization on fertility rates in the United States.

Surprisingly, little research has looked directly at the impact of Roe v Wade on births. The work that has been done has focused on the experience in those states that legalized abortion prior to Roe.<sup>2-7</sup> However, the experience of these states may result in a misleading impression of the impact of Roe for several reasons. First, since abortion was already effectively legalized in a handful of states, the effect of Roe may have been less pronounced than the effect of initial legalization because many women were already traveling across state lines to receive abortions.<sup>8,9</sup> Second, women in states where abortion was not legalized until the 1973 court decision may have been less likely to make use of abortion services, even if they were available, than women in states that chose to legalize abortion earlier. Third, many of the evaluations of legalization simply compared birth rates before and after legalization, thereby conflating the effect of abortion legalization with ongoing declines in fertility around that time that may have been attributable to changes in the availability of contraception, shifts in social attitudes, improved labor market opportunities for women, and the like.

In this study, we applied quasi-experimental methods to estimate the effects of initial abortion legalization in a handful of states and the later Roe v Wade decision that legalized abortion nationwide. We used variation in the timing of abortion liberalization across states to create (pseudo) control and treatment groups and compare birth data between groups. Our findings indicate that states that legalized abortion prior to the 1973 Roe v Wade Supreme Court ruling experienced a 4% decline in fertility rates relative to other states. Following the Roe decision, fertility rates in these other states fell by a similar magnitude relative to fertility rates in states that had legalized abortion earlier. The relative reductions in births to teens, women more than 35 years of age, non-White women, and unmarried women were considerably larger. In addition, we found that travel between states to obtain an abortion was significant. Estimates obtained from comparisons between early repeal states and distant states (where travel to obtain an abortion was least likely) indicate that abortion legalization reduced births by 11%. These findings imply that a nationwide prohibition of abortion would have a considerably larger impact on

Phillip B. Levine is with the Department of Economics, Wellesley College, Wellesley, Mass. Douglas Staiger and Thomas J. Kane are with the Kennedy School of Government, Harvard University, Cambridge, Mass. David J. Zimmerman is with the Department of Economics, Williams College, Williamstown, Mass. This research was completed while Phillip B. Levine and Douglas Staiger were on leave at the National Bureau of Economic Research, Thomas J. Kane was on leave at the Brookings Institution, and David J. Zimmerman was on leave at the University of Wisconsin's Institute for Research on Poverty.

Requests for reprints should be sent to Phillip B. Levine, PhD, Department of Economics, Wellesley College, Wellesley, MA 02181 (e-mail: plevine@wellesley.edu).

This paper was accepted August 5, 1998.

births than would a repeal of *Roe v Wade* in which abortion remained legal in a handful of states.

### Data and Methods

We used the legislative history of abortion legalization across states (summarized in Levine et al.<sup>10</sup>) to identify the effects of policy changes on fertility rates. Before 1967, abortion was illegal nationwide except when necessary to save the life of the mother. Between 1967 and 1970, 12 states implemented modest reforms legalizing abortions under special circumstances such as rape or incest. Abortion was fully legalized in 4 states (New York, Washington, Alaska, and Hawaii) in 1970 and became widely available in California at about that time after a 1969 state supreme court ruling.<sup>1,9</sup> Following the 1973 US Supreme Court decision in Roe v Wade, abortion became legal in all states.

This legislative history enabled us to categorize states by abortion legality in different years and provided the means to estimate the nationwide impact of legalization. We used a quasi-experimental design and analyzed 3 different quasi-experiments. First, the effects of changes in state abortion laws prior to Roe were identified through comparison of fertility rates in these states before and after these changes with fertility rates in states where the legal status of abortion was unaltered before 1973. Second, in 1973 the effect of Roe v Wade was identified through comparison of fertility rates after 1973 in states that had not previously legalized abortion with fertility rates in states that had legalized earlier. In our empirical specifications, we also estimated whether this effect took place immediately or gradually.

The results of these analyses may understate the impact of abortion legalization if, prior to the Roe decision, birth rates fell in all states as women traveled to early legalization states to have an abortion. Therefore, we considered a third quasi-experiment comparing fertility rates in states that legalized abortion before 1973 with rates in other states that varied by their distance to a legalization state. Since women could travel to a state where abortion was legal (and were more likely to do so if they were closer), such comparisons allowed us to address the extent to which fertility rates in the control group states also declined. Among states that had not legalized abortion before 1973, we calculated whether the state was within 250 miles of, within 250 to 750 miles of, or more than 750 miles from a repeal state. These distances were chosen to roughly divide control group states into

thirds, but one could interpret them according to the length of time it might take to drive to a repeal state (a half day or less, 1 day or less, or more than 1 day).

Within this quasi-experimental framework, we used regression analysis to estimate the differences in log fertility rates (the number of births observed per 1000 women of childbearing age) between groups of states following liberalization and whether these differences dissipated after abortion was legalized in all states in 1973. These regressions controlled for factors that could influence fertility, including demographic characteristics, the socioeconomic environment, state-specific indicator variables (to control for time-invariant differences in birth rates across states), year indicator variables (to control for national trends in birth rates), and interaction terms between state-specific indicators and a linear time trend (to control for differences in linear trends in birth rates across states). We also estimated comparable models for subgroups of women differing in terms of age, race, and marital status. Regressions were weighted by state population and involved more than 800 observations.

Most of the birth data for this analysis were obtained from Vital Statistics of the United States.<sup>11</sup> Fertility rates for each group were calculated via population estimates obtained from the US Bureau of the Census. We also used the 1980 census to estimate fertility rates by marital status. Using vital statistics data for this purpose was not possible, because administrative birth records in California and New York did not include marital status at that time. From the census data, we identified a "nonmarital" birth as one in which the child was born before the mother's first marriage. In comparison with the available data from Vital Statistics of the United States, these census estimates tend to understate the number of nonmarital births, particularly later in the sample period. Although they represent the best available data, some caution should be used in interpreting the results.

#### Results

#### Nationwide Patterns

Figure 1 displays the difference in fertility rates between repeal states and states with no law change. The pattern shows that differences were roughly constant through 1970. A sharp drop of about 6% observed in 1971 remained through 1973, indicating that fertility rates fell in repeal states relative to states with no law change during this period. Through 1974/75, the difference narrowed, and beginning in 1976 there were few differences between the states. The relative decline in fertility rates in repeal states occurred in exactly the years in which abortion was legal only in repeal states. The partial rebound in 1974/75 may indicate that abortion access in states affected by *Roe v Wade* increased less quickly following this decision relative to the rapid introduction of abortion services in repeal states in 1970. (A corresponding figure for reform states vs states with no legal changes showed no obvious difference in fertility rates over time and for purposes of brevity is not displayed here.)

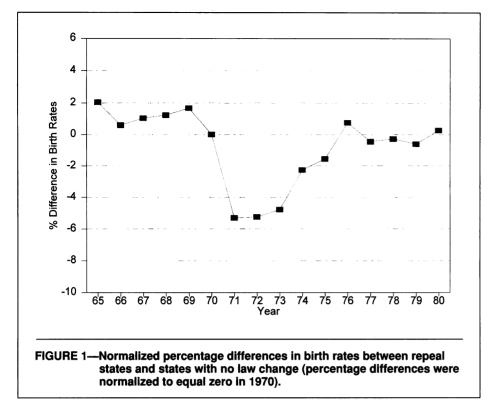
Regression results are reported in Table 1, where the dependent variable is the log fertility rate. The coefficients shown are for a series of dummy variables indicating whether the state was a repeal or reform state during the years of abortion liberalization before *Roe* (e.g., 1971–1973 in repeal states), in one of the years immediately following *Roe* (1974/75), or in a later year (1976–1980). The omitted category is that comprising states with no law change prior to *Roe*; thus, all estimates are relative to these states.

The results reported in Table 1 indicate that abortion legalization had an effect on fertility rates among all women. Overall, births in repeal states fell by 4% relative to states with no law change between 1971 and 1973. No statistically significant difference in births between the 2 sets of states was observed in 1974/75 or from 1976 to 1980. In addition, these results provide no evidence that modest abortion reforms reduced birth rates, since the estimated differences between fertility rates in reform states and states with no law change were small in magnitude and imply that, if anything, modest reforms were associated with increased birth rates.

Table 1 also reports estimates from similar models for fertility among women in different population subgroups. Results indicate that abortion legalization reduced the relative fertility rates of teens and women 35 years of age and older by 12% and 8%, respectively, but only by 2% for women between 20 and 34 years of age. Estimates show that births to non-White women in repeal states (vs states with no law change) fell by 12% just following repeal, more than 3 times the effect on White women's fertility. Nonmarital births fell by almost twice the rate of marital births (5.5% [significant at the 10% level] vs 3.1%) in repeal states between 1971 and 1973 relative to states with no law change. All of these differences disappeared in the years following Roe v Wade.

#### Geographic Patterns

If women traveled to repeal states, the relative decline in fertility in repeal states



would understate the true effect of abortion legalization. To examine this hypothesis, we estimated models (see Table 2) analogous to those reported in Table 1, except that separate regressions were used, each including repeal states and one subgroup of nonrepeal states (including reform states) varying in their distance to a repeal state. Coefficient estimates represent the difference in birth rates between repeal states and nearby (less than 250 miles from a repeal state), middledistance (between 250 and 750 miles), and distant (greater than 750 miles) nonrepeal states in the 3 time periods considered here. If travel occurred, then the relative decline in births in repeal states should be greater when compared with distant nonrepeal states than when compared with those less distant.

The results indicate that travel between states to obtain abortions was important. Births in repeal states fell by almost 11% relative to births in nonrepeal states more than 750 miles away but only by 4.5% relative to births in states less than 250 miles away and those in states between 250 and 750 miles away. Although not reported here, similar evidence was obtained indicating that travel was roughly equally common across all age groups, including teens. Assuming that no travel took place from distant states, these estimates for all births indicate that abortion legalization in New York, California, and a Roe v Wade

few other states in 1970 reduced the fertility rate in these states by almost 11%. The *Roe* v*Wade* decision had a similar effect on births in this group of distant states in the years following 1973.

These estimates can also be used to examine the extent to which birth rates fell between 1971 and 1973 in nonrepeal states as the result of travel to repeal states to obtain an abortion. To do so, we again assumed that women in states more than 750 miles away from repeal states did not travel to obtain abortions. Then the difference between the estimated reduction in birth rates in repeal states relative to that in states less than 250 miles away and states more than 750 miles away (6.32%) represents the extent to which births fell in the closest nonrepeal states owing to travel. A similar exercise for nonrepeal states between 250 and 750 miles away indicated that birth rates fell in those states by 6.25%. Taking a weighted average of all women by their distance from a repeal state, these estimates imply that travel to obtain an abortion led to a 4.5% decline in births to women in all nonrepeal states following legalization of abortion in repeal states.

Another interesting pattern in the results reported in Table 2 involves the rate at which the difference in fertility rates converged between early legalization states and states legalizing in 1973. In the set of states closest to early legalization states, there was no statistically significant difference in fertility rates as of the 1974/75 period. In the set of states farthest from early legalization states, a smaller but still statistically significant difference in fertility rates was observed during the 1974/75 period before convergence was observed by the 1976 to 1980 period. This pattern is consistent with slower growth in abortion access in these states. As reported in Table 3, states farther from repeal states still

				Coefficient ( $ imes$ 10	0) (SE)			
	All Women of		Age, y		Ra	ace	Marital S	Status
Type of State	Childbearing Age	15–19	20–34	35–44	White	Non-White	Nonmarried	Married
Repeal								
1971-1973	-4.13 (0.81)	-12.08 (1.18)	-2.05 (0.79)	-7.86 (1.38)	-3.38 (0.90)	-11.63 (1.53)	-5.49 (3.12)	-3.05 (1.12)
1974/75	-0.14 (1.16)	-9.40 (1.68)	2.23 (1.13)	-1.64 (2.00)	-0.06 (1.30)	-3.16 (2.15)	4.90 (4.55)	-0.80 (1.71)
1976-1980	2.31 (1.60)	-4.25 (2.33)	3.74 (1.56)	3.65 (2.76)	2.49 (1.78)	4.91 (3.03)	8.23 (6.17)	2.59 (2.32)
Reform								
Enactment-1973	1.59 (0.51)	1.39 (0.72)	1.50 (0.50)	0.28 (0.88)	2.60 (0.57)	-2.21 (0.98)	-0.75 (1.85)	1.85 (0.70)
1974/75	1.59 (0.85)	1.33 (1.20)	1.44 (0.82)	1.56 (1.51)	1.82 (0.96)	1.93 (1.54)	1.24 (3.11)	0.95 (1.17)
1976-1980	0.14 (0.85)	0.06 (1.21)	0.66 (0.82)	3.95 (1.52)	-1.02 (0.96)	0.50 (1.57)	1.95 (3.09)	-1.09 (1.16

Note. Dependent variables in these models were the natural logarithms of birth rates; thus, all coefficients can be interpreted as percentage changes. All specifications included the following control variables: share of women aged 15 to 19, 20 to 24, and 25 to 34 among women of childbearing age; share of state population that was non-White; per capita income; crime rate; insured unemployment rate; state and year fixed effects; and state-specific trends. Coefficients for repeal and reform state variables were estimated relative to states with no legislative change in abortion policies.

TABLE 1—Effect of Abortion Legislation on Birth Rates

		Coefficient ( $\times$ 100) (SE)	
Year of Repeal	Distance Less Than 250 Miles	Distance Between 250 and 750 Miles	Distance Greate Than 750 Miles
1971–1973	-4.45 (0.82)	-4.52 (1.04)	-10.77 (1.34)
1974/75	–1.70 (1.20)	-0.63 (1.44)	-5.50 (1.72)
1976-1980	-0.59 (1.64)	2.05 (1.94)	-0.60 (2.22)

TABLE 2—Effect of Abortion Legislation on Birth Rates, by Year and Distance From Repeal State

Note. Dependent variables in these models were the natural logarithms of birth rates; thus, all coefficients can be interpreted as percentage changes. All specifications included the following control variables: share of women aged 15 to 19, 20 to 24, and 25 to 34 among women of childbearing age; share of state population that was non-White; per capita income; crime rate; insured unemployment rate; state and year fixed effects; and state-specific trends. Coefficients for repeal state variables were estimated relative to nonrepeal states, including those that instituted modest abortion reforms.

had lower abortion rates in 1976, along with a lower percentage of women in counties with abortion providers and a much larger fraction of women living more than 50 miles from the nearest abortion provider.

#### Discussion

What do these results reveal about the potential effects on birth rates if *Roe v Wade* were ever to be overturned? The answer depends on the uniformity of the ban on abortions across states. If *Roe* were supplanted by a constitutional amendment outlawing abortion nationwide, we might expect an 11% rise in fertility rates based on the experience of the early 1970s. Applying this estimate to the current level of births (roughly 4 million per year), we estimate that a complete recriminalization of abortion would result in perhaps as many as 440 000 additional births per year.

On the other hand, the effect might be considerably smaller if a future Supreme

Court decision returned to states the authority to determine the legality of abortion. The increase in births would then depend on the number of states in which abortion remained legal and their geographic distribution (currently, 13 states have laws on the books to recriminalize abortion if Roe v Wade is overturned<sup>12</sup>). If the 5 repeal states were to maintain the legality of abortion, then our findings indicate that birth rates might still increase by perhaps 4.5% in the remaining states that recriminalize abortion. This would result in an increase in births on the order of 135000 per year (4.5% of the roughly 3 million births in those states that recriminalize). If more states were to keep abortion legal, the effect on births probably would be smaller since interstate travel to obtain abortions would increase.

While our results provide a useful frame of reference, they have important limitations. Changes since 1973 in contraceptive technology, employment opportunities for women, social attitudes, and other factors have altered the environment in which fertility decisions are made. Moreover, a complete evaluation of the impact of overturning *Roe v Wade* would require consideration of other social, health, and demographic effects. Nevertheless, our results suggest that if *Roe* v *Wade* were overturned today, one of the effects would be a substantial rise in American fertility.  $\Box$ 

#### Contributors

All authors conceived and designed the study and contributed to the construction of the data set. Drs Levine and Staiger analyzed the data and wrote the paper. Drs Kane and Zimmerman edited the final manuscript. All authors are guarantors of the integrity of the research.

#### Acknowledgments

Financial support was provided by the National Bureau of Economic Research, the Brookings Institution, the University of Wisconsin Institute for Research on Poverty, and Wellesley College.

We thank Jonathan Gruber for comments and Eileen Aguila, David Autor, and Tara Gustafson for outstanding research assistance.

#### References

- Garrow DJ. Liberty and Sexuality: The Right to Privacy and the Making of Roe v Wade. New York, NY: Macmillan Publishing Co; 1994.
- Bauman KE, Anderson AE, Freeman JL, Koch GG. Legal abortions, subsidized family planning services, and the US birth dearth. Soc Biol. 1977;24:183–191.
- Joyce TJ, Mocan NH. The impact of legalized abortion on adolescent childbearing in New York City. *Am J Public Health*. 1990;80:273–278.
- Kramer MJ. Legal abortion among New York City residents: an analysis according to socioeconomic and demographic characteristics. *Fam Plann Perspect*. 1975;7:128–137.
- 5. Quick JD. Liberalized abortion in Oregon: effects on fertility, prematurity, fetal death, and infant death. *Am J Public Health*. 1978;68: 1003–1008.

	Repeal States	Nonrepeal States		
		Less Than 250 Miles From a Repeal State	Between 250 and 750 Miles From a Repeal State	More Than 750 Miles From a Repeal State
Abortions per 1000 women aged 15–44 years, 1976	37.3	25.5	19.1	17.8
Women aged 15–44 years in 1976 living in counties with an abortion provider, %	96.8	77.0	52.1	55.9
Nomen aged 15–44 years in 1976 living in counties more than 50 miles from nearest county with an abortion provider, %	0.2	2.2	8.8	20.6

Note. Abortion rates by state of residence and data on counties with an abortion provider were provided by the Alan Guttmacher Institute. For each county, miles to nearest county with an abortion provider were calculated as straight-line distance between county population centroids. Population estimates for 1976, by county, were obtained from the National Cancer Institute.

- Sklar J, Berkov B. Abortion, illegitimacy and the American birth rate. *Science*. 1974;13:909–915.
- Tietze C. Two years' experience with a liberal abortion law: its impact on fertility trends in New York City. *Fam Plann Perspect*. 1973;5:36–41.
- 8. Pakter J, O'Hare D, Nelson F, Svigir M. Two years' experience in New York City with the

liberalized abortion law—progress and problems. *Am J Public Health*. 1973;63:524–535.

- 9. Potts M, Diggory P, Peel J. *Abortion*. New York, NY: Cambridge University Press; 1977.
- Levine PB, Staiger D, Kane TJ, Zimmerman DJ. Roe v. Wade and American Fertility. Cambridge, Mass: National Bureau of Economic

Research; 1996. Working paper 5615.

- US Bureau of the Census. Vital Statistics of the United States. Washington, DC: Bureau of the Census; 1965–1980.
- 12. An Analysis of Pre-1973 State Laws on Abortion. New York, NY: Alan Guttmacher Institute; 1989.



# The American Public Health Association Publications Board Invites Proposals for Book Projects

APHA's Publications Board invites APHA members to submit proposals for publication as books. The Board is looking for manuscripts that speak to public health topics, especially to those not previously or not adequately addressed. We need your most innovative work, your dedication, and your enthusiasm to create the best possible public health book program that APHA can offer.

If you are intersted in making a submission or if you have a topic in mind, feel free to discuss it with the chair of the Publications Board, Dr. Eugene Feingold, or with the APHA Director of Publications Services Ellen Meyer. To reach either or to receive guidelines on making a formal submission, contact the Association Office at (202) 789-5693 or fax (202) 789-5661.

Please send preliminary inquiries or formal proposals to: Ellen Meyer, Director of Publications Services, American Public Health Association, 1015 15th St. NW, Washington, DC 20005.



#### This article has been cited by:

- 1. José-Ignacio Antón, Zuleika Ferre, Patricia Triunfo. 2018. The impact of the legalisation of abortion on birth outcomes in Uruguay. *Health Economics* 27:7, 1103-1119. [Crossref]
- Lincoln H. Groves, Sarah Hamersma, Leonard M. Lopoo. 2018. Pregnancy Medicaid Expansions and Fertility: Differentiating Between the Intensive and Extensive Margins. *Population Research and Policy Review* 37:3, 461-484. [Crossref]
- 3. Damian Clarke. 2018. CHILDREN AND THEIR PARENTS: A REVIEW OF FERTILITY AND CAUSALITY. *Journal of Economic Surveys* **32**:2, 518-540. [Crossref]
- 4. Hanan Nazier, Racha Ramadan. 2018. Ever married women's participation in labor market in Egypt: constraints and opportunities. *Middle East Development Journal* 10:1, 119-151. [Crossref]
- 5. Caitlin Knowles Myers. 2017. The Power of Abortion Policy: Reexamining the Effects of Young Women's Access to Reproductive Control. *Journal of Political Economy* **125**:6, 2178-2224. [Crossref]
- 6. Shoshana Grossbard, Victoria Vernon. 2017. Common Law Marriage and Teen Births. *Journal of Family and Economic Issues* 38:1, 129-145. [Crossref]
- 7. J. David Hacker. 2016. Ready, Willing, and Able? Impediments to the Onset of Marital Fertility Decline in the United States. *Demography* **53**:6, 1657-1692. [Crossref]
- 8. Melanie Guldi. 2016. Title IX and the education of teen mothers. Economics of Education Review 55, 103-116. [Crossref]
- 9. Eirin Mølland. 2016. Benefits from delay? The effect of abortion availability on young women and their children. *Labour Economics* 43, 6-28. [Crossref]
- 10. Herdis Steingrimsdottir. 2016. Reproductive rights and the career plans of U.S. college freshmen. *Labour Economics* 43, 29-41. [Crossref]
- 11. José-Ignacio Antón, Zuleika Ferre, Patricia Triunfo. 2016. Evolution of adolescent fertility after decriminalization of abortion in Montevideo, Uruguay. *International Journal of Gynecology & Obstetrics* 134:S1, S24-S27. [Crossref]
- 12. Edith Y. Gutiérrez Vázquez, Emilio A. Parrado. 2016. Abortion Legalization and Childbearing in Mexico. *Studies in Family Planning* 47:2, 113-128. [Crossref]
- 13. D.E. Bloom, D.L. Luca. The Global Demography of Aging 3-56. [Crossref]
- 14. Robert Bifulco, Leonard M. Lopoo, Sun Jung Oh. 2015. School Desegregation and Teenage Fertility. *Educational Evaluation and Policy Analysis* 37:4, 591-611. [Crossref]
- 15. Melissa S. Kearney, Phillip B. Levine. 2015. Investigating recent trends in the U.S. teen birth rate. *Journal of Health Economics* 41, 15-29. [Crossref]
- 16. Brendan O'Flaherty, Rajiv Sethi. Urban Crime 1519-1621. [Crossref]
- 17. Marshall H. Medoff. 2014. Unintended Pregnancy and State Abortion Policy: Rational Choice or Random Behavior?. *Journal of Policy Practice* 13:4, 258-275. [Crossref]
- 18. Abel François, Raul Magni-Berton, Laurent Weill. 2014. Abortion and crime: Cross-country evidence from Europe. *International Review of Law and Economics* 40, 24-35. [Crossref]
- Joanna N. Lahey. 2014. The Effect of Anti-Abortion Legislation on Nineteenth Century Fertility. *Demography* 51:3, 939-948. [Crossref]
- 20. Joanna N. Lahey. 2014. Birthing a Nation: The Effect of Fertility Control Access on the Nineteenth-Century Demographic Transition. *The Journal of Economic History* 74:02, 482-508. [Crossref]
- 21. Tal Gross, Jeanne Lafortune, Corinne Low. 2014. What Happens the Morning After? The Costs and Benefits of Expanding Access to Emergency Contraception. *Journal of Policy Analysis and Management* 33:1, 70-93. [Crossref]
- 22. T. Joyce. Abortion 1-12. [Crossref]
- 23. SERKAN OZBEKLIK. 2014. THE EFFECT OF ABORTION LEGALIZATION ON CHILDBEARING BY UNWED TEENAGERS IN FUTURE COHORTS. *Economic Inquiry* **52**:1, 100-115. [Crossref]
- 24. Amanda Marie Muncy. Abortion and Crime 1-3. [Crossref]
- 25. Martha J. Bailey, Melanie Guldi, Brad J. Hershbein. 2013. RECENT EVIDENCE ON THE BROAD BENEFITS OF REPRODUCTIVE HEALTH POLICY. *Journal of Policy Analysis and Management* **32**:4, 888-896. [Crossref]

- 26. Ted Joyce. 2013. IF ONLY POLICY ANALYSIS WERE SO EASY. Journal of Policy Analysis and Management 32:4, 897-898. [Crossref]
- 27. Ted Joyce, Ruoding Tan, Yuxiu Zhang. 2013. Abortion before & after Roe. *Journal of Health Economics* **32**:5, 804-815. [Crossref]
- 28. C. Cornwell, S. Cunningham. 2013. The Long-run Effect of Abortion on Sexually Transmitted Infections. *American Law and Economics Review* 15:1, 381-407. [Crossref]
- 29. Leonard M. Lopoo, Kerri M. Raissian. 2012. Natalist Policies in the United States. Journal of Policy Analysis and Management 31:4, 905-946. [Crossref]
- 30. Bisakha Sen, Martha Slay Wingate, Russell Kirby. 2012. The relationship between state abortion-restrictions and homicide deaths among children under 5 years of age: A longitudinal study. *Social Science & Medicine* **75**:1, 156-164. [Crossref]
- Elizabeth Oltmans Ananat, Daniel M. Hungerman. 2012. The Power of the Pill for the Next Generation: Oral Contraception's Effects on Fertility, Abortion, and Maternal and Child Characteristics. *Review of Economics and Statistics* 94:1, 37-51. [Crossref]
- 32. Silvie Colman, Ted Joyce. 2011. Regulating abortion: Impact on patients and providers in Texas. *Journal of Policy* Analysis and Management 30:4, 775-797. [Crossref]
- 33. Madeline Zavodny, Marianne P. Bitler. 2010. The effect of Medicaid eligibility expansions on fertility. Social Science & Medicine 71:5, 918-924. [Crossref]
- 34. Todd D. Kendall, Robert Tamura. 2010. Unmarried Fertility, Crime, and Social Stigma. *The Journal of Law and Economics* 53:1, 185-221. [Crossref]
- 35. Leonid V. Azarnert. 2009. ABORTION AND HUMAN CAPITAL ACCUMULATION: A CONTRIBUTION TO THE UNDERSTANDING OF THE GENDER GAP IN EDUCATION. *Scottish Journal of Political Economy* 56:5, 559-579. [Crossref]
- 36. David E. Bloom, David Canning, Günther Fink, Jocelyn E. Finlay. 2009. Fertility, female labor force participation, and the demographic dividend. *Journal of Economic Growth* 14:2, 79-101. [Crossref]
- 37. Rebecca M Blank, Kerwin Kofi Charles, James M Sallee. 2009. A Cautionary Tale About the Use of Administrative Data: Evidence from Age of Marriage Laws. *American Economic Journal: Applied Economics* 1:2, 128-149. [Crossref]
- 38. Elizabeth Oltmans Ananat, Jonathan Gruber, Phillip B Levine, Douglas Staiger. 2009. Abortion and Selection. *Review* of *Economics and Statistics* **91**:1, 124-136. [Crossref]
- Melissa S Kearney, Phillip B Levine. 2009. Subsidized Contraception, Fertility, and Sexual Behavior. *Review of Economics and Statistics* 91:1, 137-151. [Crossref]
- 40. Mitchell B. Chamlin, Andrew J. Myer, Beth A. Sanders, John K. Cochran. 2008. Abortion as Crime Control. *Criminal Justice Policy Review* 19:2, 135-152. [Crossref]
- 41. Pierre-André Chiappori, Sonia Oreffice. 2008. Birth Control and Female Empowerment: An Equilibrium Analysis. *Journal of Political Economy* **116**:1, 113-140. [Crossref]
- 42. Sonia Oreffice. 2007. Did the legalization of abortion increase women's household bargaining power? Evidence from labor supply. *Review of Economics of the Household* 5:2, 181-207. [Crossref]
- 43. Steven D. Levitt, Thomas J. Miles. 2006. Economic Contributions to the Understanding of Crime. *Annual Review of Law and Social Science* 2:1, 147-164. [Crossref]
- 44. Carter Hay, Michelle M. Evans. 2006. Has Roe v. Wade Reduced U.S. Crime Rates?. *Journal of Research in Crime and Delinquency* 43:1, 36-66. [Crossref]
- 45. Silvia Pezzini. 2005. The Effect of Women's Rights on Women's Welfare: Evidence from a Natural Experiment\*. The Economic Journal 115:502, C208-C227. [Crossref]
- 46. David E. Kalist. 2004. Abortion and female labor force participation: Evidence prior to Roe v. Wade. *Journal of Labor Research* 25:3, 503-514. [Crossref]
- 47. Phillip B. Levine, Douglas Staiger. 2004. Abortion Policy and Fertility Outcomes: The Eastern European Experience. *The Journal of Law and Economics* **47**:1, 223-243. [Crossref]
- 48. Steven D Levitt. 2004. Understanding Why Crime Fell in the 1990s: Four Factors that Explain the Decline and Six that Do Not. *Journal of Economic Perspectives* 18:1, 163-190. [Crossref]

- 49. Jonathan Klick, Thomas Stratmann. 2003. The Effect of Abortion Legalization on Sexual Behavior: Evidence from Sexually Transmitted Diseases. *The Journal of Legal Studies* **32**:2, 407-433. [Crossref]
- 50. Yair Listokin. 2003. Does More Crime Mean More Prisoners? An Instrumental Variables Approach. *The Journal of Law and Economics* 46:1, 181-206. [Crossref]
- 51. Marianne Bitler, Madeline Zavodny. 2002. Child Abuse and Abortion Availability. *American Economic Review* 92:2, 363-367. [Crossref]
- 52. J.A. Klerman. Infanticide and Induced Abortion 7419-7422. [Crossref]

# **BRIEF REPORT: IL ABORTION STATS**

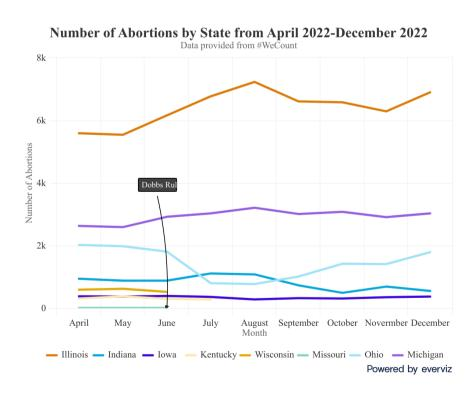
Madeline Quasebarth, MA, MHS mquasebarth@bsd.uchicago.edu Lee Hasselbacher, JD lhasselbacher@bsd.uchicago.edu

## Illinois Abortion Update, May 2023

Providers in Illinois are averaging a monthly increase of 1,140 abortions in a post-Dobbs environment. Illinois is currently the state experiencing the second highest increase in abortion care. This number will likely heighten, as Florida and North Carolina, increase abortion restrictions. Currently, Florida has a 15 week ban and while legal until 20 weeks in North Carolina, new laws are currently being litigated which could reduce access.

As the legal status of abortion in neighboring states continue to change, more people will travel to Illinois for care. For example, Indiana, where abortion is currently legal but has had short term bans, has seen a 50% reduction in people seeking abortion in Indiana. Most likely people from Indiana seeking abortion care are travelling to neighboring states like Illinois to now receive care.

As demonstrated in the graph to the right, Illinois has been experiencing a steady increase in number of abortions after the Dobbs ruling in June 2022. In states like Ohio, which the policy around the legality and accessibly of abortion has been tumultuous, the number of abortions provided was just reaching pre-Dobbs numbers in December 2022. Similarly, Indiana has seen a steady decrease of number of abortions provided in state, which may be contributed to both the required waiting period and the changing state policies around abortion legality.





# **BRIEF REPORT: IL ABORTION STATS**

Madeline Quasebarth, MA, MHS mquasebarth@bsd.uchicago.edu Lee Hasselbacher, JD lhasselbacher@bsd.uchicago.edu

# **Midwest, Young People, and Abortion Access**

The landscape remains heavily regulated for those under the age of 18 seeking abortion care in the Midwest. While Illinois repealed required parental notification in 2021, Michigan, Ohio, Indiana, Iowa all require either parental consent or notification for minors seeking abortion care within their state. This leaves young people in a particularly vulnerable position in the Midwest, as they can only travel to Minnesota or Illinois - or go through the judicial bypass process - to access abortion care without parental notification.



# Post-Dobbs: Planned Parenthood Sees 700% Increase in Abortion Patients Traveling to Illinois From Outside the Bi-State Region for Care

Contact: Julie Lynn, media@ppslr.org

For Immediate Release: June 23, 2023 (Updated: June 23, 2023, 6 a.m.)

**ST. LOUIS** — In the 11 months after Roe v. Wade was overturned, Reproductive Health Services of Planned Parenthood of the St. Louis Region's health center in Fairview Heights, Illinois, saw a 35 percent increase in total abortion patients. More than 40 percent of abortion patients — a 700 percent increase — traveled to Illinois from outside of the bi-state region of Missouri and Illinois. Among the many harms created by abortion bans, patients are experiencing delays in care due to increased hurdles like travel, child care, taking time off work, resources, and limited provider availability. These delays are causing patients to seek care later than they'd like; patients seeking care later in pregnancy have increased 32 percent at the Southern Illinois health center.

Planned Parenthood anticipated the increased demand due to the Dobbs decision when it opened the <u>Regional Logistics Center (RLC)</u>, a first-of-its-kind patient navigation center and partnership with Hope Clinic, which opened in January 2022. Through the RLC, Planned Parenthood has provided nearly \$850,000 in travel and lodging assistance for patients coming to the Fairview Heights health center and Hope Clinic, an independent provider. More than 90 percent of funds were disbursed after the Dobbs ruling. Additionally, nearly three million dollars in assistance from abortion funds nationwide have been used to navigate more than 7,000 patients seeking care in Southern Illinois, as well as to help cover the costs of the procedure.

# Statement from Yamelsie Rodriguez, president and CEO of Reproductive Health Services of Planned Parenthood of the St. Louis Region:

"We've been helping Missourians access abortion in Southern Illinois since long before Roe was overturned. And since Dobbs, we have expanded our capacity, resources, and footprint to help patients from all over the country, but mostly from the South, who are fleeing their home states in search of health care. Our years of navigating cruel and medically unnecessary abortion restrictions in Missouri prepared us for this national public health crisis. We will not back down from this fight; we'll continue to do all we can to serve our patients who are bearing the brunt of this dark moment.

"I've never been more proud to work with a team that centers patient access with every decision; while we work to ensure people can get care today, we're also planning for a future where everyone has the bodily autonomy they deserve. The Roe framework was a model that started with compromises against some bodies and ended in bans against all of our bodies. This anniversary is another reminder that we must learn and do better. We must commit to building a future with abortion equity front and center. This means not just securing rights or access on paper, but ensuring meaningful access for all people."

The vast majority of patients coming from outside the bi-state region are coming from the South, where abortion is uniformly banned or restricted; the Fairview Heights health center is a critical access point for much of the South. This health center is the closest or most accessible provider for many places in Southern states that have banned abortion; while there may be closer providers in other states, due to restrictions and increased wait times, Southern Illinois providers may be a patient's best option.

Data points, adaptations, and innovations from the past 11 months:

 Procedural abortion increased by 57 percent while abortions 14 weeks or later increased by 32 percent

- Medication abortion increased by 21 percent, making up 56 percent of all abortion appointments
- Patients are traveling to Illinois from 29 states (including Missouri), making up 85 percent of all abortion patients
- Vasectomy appointments increased by 97 percent
- Announced the first Planned Parenthood mobile abortion clinic
- Expanded hours to six days a week and 10 hours a day

In order to meet the increased patient demand, Planned Parenthood advocated strongly for Illinois legislation to expand the pool of abortion providers to include advanced practice clinicians (such as nurse practitioners and physician assistants). Thanks to Senator Celina Villanueva's and Representative Kelly Cassidy's leadership, House Bill 4664 passed the General Assembly and was quickly signed into law by Governor J.B. Pritzker. One month after the bill became law, Planned Parenthood celebrated the first procedural abortion provided by an APC in Illinois.

Planned Parenthood continues to work with advocates and providers with a patient-centered approach, grounded in their experience of providing abortions in a hostile state, to build abortion access that is available for everyone who needs it no matter their identity, insurance status, or zip code.

# ###

Reproductive Health Services of Planned Parenthood of the St. Louis Region provides options counseling, pregnancy testing, abortion care, and other reproductive services for thousands of people in Illinois and across the region each year. Our highly-trained physicians and medical staff provide expert care in a supportive setting, no matter what. Patients can make an appointment online at <u>plannedparenthood.org/health-center</u>, or by phone at 618-277-6668. Tab 6

# **Media Sources**

#### Republicans look to end Florida's abortion-haven legacy

Florida's proposal signals that the battle over reproductive rights will continue long after the Supreme Court's decision.

#### By AREK SARKISSIAN

#### 03/12/2023 07:00 AM EDT

TALLAHASSEE, Fla. — Thousands of people have traveled to Florida from as far away as Texas to end their pregnancies since the Supreme Court dismantled *Roe v. Wade* in June — and Republicans want to put a stop to it.

Florida Republicans, who hold supermajorities in the Legislature, proposed a ban last week on abortions after six weeks of pregnancy — or two weeks after someone misses their period — and with Gov. Ron DeSantis' support, passage is almost guaranteed.

Abortion providers and Democrats are reeling over the proposed ban and what it means for people in Florida and those who travel to the Sunshine State specifically to get abortions. In the wake of the Supreme Court's decision, roughly 4,000 people traveled to Florida for the procedure, including from Texas and Alabama, where abortion is outlawed at any stage of pregnancy with some narrow exceptions when a patient's life is in danger.

"We're talking about thousands of people whose care will be delayed or new travel plans have to be made," Florida Rep. Anna Eskamani, a Democrat who previously worked at Planned Parenthood, said. "It shows this is truly a bill to be cruel just to be cruel."

Florida last year banned people from getting abortions after 15 weeks of pregnancy, with no exceptions for victims of rape or incest. But that law is still much less restrictive than other states across the South.

Florida's proposal signals that the battle over reproductive rights will continue long after the high court's decision and will be a major factor in the 2024 election cycle, especially as DeSantis eyes a likely presidential bid. DeSantis' support for the bill shows he's eager to continue courting the right wing of the GOP, regardless of how further restricting abortion will be received during a general election.

But Florida's legislation also highlights how a network of providers in the state, who created an infrastructure to help patients from Georgia, Mississippi and elsewhere get abortions in the state, will need to change tactics if the six-week ban is approved.

Monthly reports obtained from the Florida Agency for Health Care Administration show that 6,708 people came from outside the state to get an abortion last year, a more than 37 percent increase compared to 2021. The sharpest increase in visitors began after the Supreme Court ruling was handed down. There were 3,917 out-of-state abortions last year between June 1 and Dec. 31, a more than 140-percent increase compared to the same time period in 2021.

More than 82,000 people total received abortions in 2022.

Clara Trullenque, a spokesperson for Planned Parenthood of South, East and North Florida, said caseloads at clinics along the state's northern border quadrupled after the high court ruling.

"Our health centers in Tallahassee and Jacksonville receive more patients from other states where abortion access is even more restricted than it is in Florida," Trullenque said in an email. "We are continuing to hire additional staff, extend hours and make every accommodation we can to ensure we can serve all of our patients."

Amber Gavin, a vice president for A Woman's Choice, an abortion clinic in Jacksonville, Fla., said a patchwork of national funding organizations, regional abortion support groups and local clinics emerged to help manage the skyrocketing number of patients.

"We're working really closely with local and national abortion funds to make sure people who reach out to us can get care they need and that we get the care we need," Gavin said. "There's specialized funding to make sure they are able to get the funds to get their care."

A Woman's Choice's clinic also provides information to patients from outside Florida who are looking to the Sunshine State for help. Its website states: "Need Help? We help with feeds, travel, and more. We provide abortion care from everywhere. In fact, your abortion could be fully covered if your State has banned or Severely Restricted Abortion Care, including: AL, AK, GA, KY, LA, MS, MO, OK, TN, and WV."

Another complication is Florida's 24-hour wait period law. A state circuit court ruling threw out a lawsuit challenging a requirement that people wait a day between an initial clinic visit and receiving an abortion. Gavin said that rule requires most out-of-state patients to make a two-day trip to Florida, and the subsequent costs of airfare, lodging, and child care quickly pile up.

"It's already a barrier to have to come here," Gavin said. "We're talking about folks who are having to take off one to two days at work, the cost of travel and lodging."

Data provided by AHCA, the state health agency, shows that most people who came to the state for an abortion over the past few years hailed from Alabama and Georgia but the number of clinics in North Florida has since dropped. In May of last year, AHCA shut down the only clinic in Pensacola after at least three patients suffered complications that were investigated for malpractice. With the Pensacola clinic closed, people were forced to seek access in already overwhelmed offices in Tallahassee and Jacksonville.

"They've just been coming from all over," Gavin said.

The June Supreme Court ruling that led to the explosion of out-of-state visitors prompted regional support and logistics organizations, such as the Atlanta-based ARC Southeast, to reallocate the dollars it receives from much larger abortion fundraising groups to switch from covering doctor's bills to paying for travel and lodging.

ARC Southeast Healthline Manager Elsie Vazquez said before the *Roe* ruling, only a small fraction of the money her group received went to those logistical costs. Now, at least half of that money goes toward those ancillary costs, which she called "practical support."

"Due to the bans in many of the [southeast] states, hundreds of folks are having to travel long distances to get care," Vazquez said. "And it's one of the biggest barriers they face apart from paying for their abortion."

## Tab 7

# EDR Supporting Materials

#### Criminal Justice System October 19, 2023

Under current law, there are four felonies related to abortion that exist under Chapter 390. Section 390.0111, F.S., includes a Level 1, 3<sup>rd</sup> degree felony for "any person who willfully performs, or actively participates in, a termination of pregnancy in violation of the requirements of" how pregnancies should be terminated, including when it is permitted to terminate a pregnancy after the gestational age of 15 weeks, and when a partial-birth abortion or experimentation on a fetus are permitted. A Level 4, 2<sup>nd</sup> degree felony is also included for "any person who performs, or actively participates in, a termination of pregnancy in violation of this section or s. 390.01112 which results in the death of the woman." Additionally, it includes a Level 1, 3<sup>rd</sup> degree felony for a person who violates the requirements that an infant "born alive during or immediately after an attempted abortion" be treated like "any other child born alive in the course of natural birth." Section 390.01112, F.S., states that "no termination of pregnancy shall be performed on any human being if the physician determines that, in reasonable medical judgment, the fetus has achieved viability," with exceptions. Section 390.01114, F.S., includes a Level 1, 3<sup>rd</sup> degree felony for "a pregnancy of a minor without obtaining the required consent" from a parent or legal guardian.

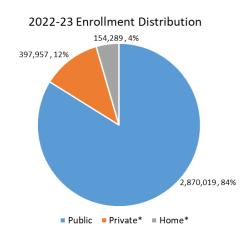
Given the historical data available from the Florida Department of Corrections, there have been no commitments to prison for any of the felonies described above—either before or after the enactment of the 2022 legislative change to 15 weeks (ch. 2022-69, L.O.F.). It should be noted that the 15-week language just went into effect last year, and given the time it would take from arrest to adjudication, it is likely that few, if any, current or future offenders would have moved through the criminal justice system at this point.

### Education Services – October 19, 2023

Florida resident births directly influence the state's future preschool and school age populations. The initial effects of policies that impact birth rates may be seen in the school system beginning three to four years following. The first educational setting that could experience differences would be Florida's Exceptional Student Education programs, including public schools and the Family Empowerment Scholarship Program for Students with Unique Abilities. In 2022-23, these two programs for three and four year olds with additional needs for learning support served roughly 15% of this age group. The next program preschoolers can participate in is Florida's universal Voluntary Prekindergarten Program (VPK), which serves 65.7% of four year olds.

The full-effect of policies that influence birth rates and their interactions with Florida's schools would begin five to six years following, once students reach the age of compulsory education. Florida's school choice landscape would result in the effects of the policies being felt across public, private, and home education settings beginning in Kindergarten. Once students are eligible for Kindergarten, impacts are cumulative – stretching across 13 grades from Kindergarten to 12<sup>th</sup> grade. After 18 years of policy change, all 15 years of education across three settings (public, private, and home), two key scholarship programs (Family Empowerment Scholarship and Florida Tax Credit Scholarship programs) and five major funding programs (Florida Education Finance Program, VPK within the General Appropriations Act, Florida Tax Credit Scholarship Program, Hope Scholarship Program, and Sales Tax Credit Scholarship Program) would ultimately feel the full effect of policies influencing birth rates.

In 2023-24, the typical VPK cost is \$2,839 per student. As of July 2023, the 2023-24 statewide funds per unweighted PreK-12 FTE was \$8,667.66, with average scholarship amounts ranging from \$7,800 for a private school scholarship to \$10,900 for a unique abilities scholarship. Further, costs across the public school setting and scholarship programs depends on the grade, level of needs, and residence of each student.



\*Private and Home education settings include FES and FTC scholarship students

#### FY2022-23 through FY2028-29 Unweighted FTE and Scholarship Forecast

	FY2022-23	FY2023-24	FY2024-25	FY2025-26	FY2026-27	FY2027-28	FY2028-29
	SE*	Forecast	Forecast	Forecast	Forecast	Forecast	Forecast
	4/14/2023	8/7/2023	8/7/2023	8/7/2023	8/7/2023	8/7/2023	8/7/2023
	- 3 -	- 4 -	- 5 -	- 6 -	- 7 -	- 8 -	- 9 -
Total PreK-12 FEFP FTE (Excl. Scholarships)	2,832,245.68	2,867,519.67	2,871,839.55	2,872,278.24	2,861,645.30	2,862,122.51	2,865,228.89
Family Empowerment Scholarship (FES)	155,183	219,790	274,265	324,878	364,761	402,109	437,073
FES-Education Opportunity (EO)	87,402	126,433	156,128	181, 194	195,326	206,443	214,744
FES-Unique Ability (UA)	67,781	<i>93,3</i> 57	118,137	143,684	169,435	195,666	222,329
Florida Tax Credit Scholarship (FTC)	94,518	134,891	114,576	101,721	100,377	99,111	97,840

\* 2022-23 SE = recalibrated survey 3 (February 2023) data excluding scholarship FTE, with adjustments to reflect scholarship payment data

#### Health and Human Services – October 19, 2023

Florida offers a wide range of social services to support residents with medical, food, and cash assistance. While there are programs that are purely federally funded, many programs use a mix of state and federal funding. The Medicaid Program provides medical assistance to individuals and families to cover or assist in the cost of services that are medically necessary. The Temporary Cash Assistance program provides financial assistance to pregnant women in their third trimester and families with dependent children to assist in the payment of rent, utilities and other household expenses. As many of these programs serve children as well as new or expecting mothers, any changes in Florida resident births affect the number of people potentially eligible for these various social services for both the birthed and the birthing.

For children in Florida needing medical assistance, the state offers Medicaid and Kidcare (Title XXI Children's Health Program—CHIP). Children from birth until their first birthday are eligible for Medicaid if their household income is below 200 percent of the federal poverty level. After their first birthday, the household income threshold against FPL drops to 133 percent to remain Medicaid eligible up until their nineteenth birthday (there are special programs for those 19 and 20 years old based on a fixed income dollar amount). If their household income is above 133 percent but below 300 percent of FPL, they are eligible for Medikids Title XXI. If their income is above 300 percent, they are eligible for Medikids Full Pay. Eligibility for both Medikids programs covers the child until his or her fifth birthday. From ages 5 to 18 years old, under the same FPL thresholds, the child is eligible for Florida Healthy Kids Title XXI or Full Pay. If a child is income eligible and has special healthcare needs that require extensive preventive and ongoing care, he or she is eligible for the Children's Medical Services health plan (CMS).

Florida Medicaid and CHIP Income Requirements (Children)									
Medicaid									
Children Under Age 1	200% FPL								
Children ages 1 through 18	133% FPL								
Parents, Caretakers, Children ages 19-20	Fixed dollar amount								
Children's Health Insurance Program (CHIP)									
Medikids (Ages 1-4)									
Title XXI	133% up to 300%								
Full Pay	300%								
Florida Healthy Kids (Ages 5-18)									
Title XXI	133% up to 300%								
Full Pay	300%								
CMS	133% up to 300%								

With coverage beginning as early as birth, the effects of any changes to the birth rate can be cumulative and varying. Medicaid covers almost half the births (45.47% CY 2021) in the state. They maintain that coverage until first birthday when their eligibility is reassessed. Many remain on Medicaid, move to a CHIP program, or are able to find health insurance elsewhere. As of August 2023, 47.4 percent (2,490,633) the 5.3 million Medicaid enrollees were under the age of 18 with ages from 0 to five years making up approximately 33 percent of the total under 18. CHIP covers a further 138,293 children under the age of 18 with Medikids covering 12,281, Healthy Kids covering 118,281 and CMS covering 7,731. The federal Public Health Emergency significantly affected enrollment. The tables below show current enrollment as of August 2023 and December 2019, the month before the PHE retroactively went into effect (the PHE began in March 2020 but continuous enrollment was retroactive to January 1, 2020).

	Florida Medicaid Enrollment by Age Group and Date										
	8/31/202	3		)							
Group	Enrolled	% of Total	Enrolled		% of Total						
Ages 0-5	827,024	15.7%		769,120	19.9%						
Ages 6 -10	661,289	12.6%		543,814	14.1%						
Ages 11-18	1,002,320	19.1%		770,549	19.9%						
Total 0-18	2,490,633	47.4%		2,083,483	53.9%						
Total	5,254,460	100.0%		3,868,723	100.0%						

Floric	Florida Children's Health Insurance Program (CHIP) Enrollment by Age Group and Date										
	ΜΚ ΧΧΙ	MK Full Pay	ΗΚ ΧΧΙ	HK Full pay	CMS						
			9/30/2023								
Ages 1-5	9,014	3,267	-	-	574						
Ages 6 -10	-	-	28,709	8,540	2,458						
Ages 11-18	-			13,418	4,699						
			12/31/2019								
Ages 1-5	31,830	8,847	-	-	1,196						
Ages 6 -10	-	-	63,334	6,939	4,102						
Ages 11-18	-	-	129,784	9,614	8,227						

While Children under the age of 18 make up almost half the Medicaid enrollees, they account for approximately a quarter of the total Medicaid expenditure. In SFY 2021-22, children were 49.06 percent of enrollees and 24.5 percent of expenditures. The 2023 Rate Year (October 2022 – September 2023) statewide average MMA capitation rate for a child between the age of one month and eleven months without a serious mental illness (SMI) was \$274.25 per month (\$3,291.00 per year). For a similar child between a year and 13 years old, that rate was \$134.86 per month (\$1,618.32 per year). There are circumstances were the expenditure on a child is higher than these statewide averages. Children on the CMS plan typically have higher per person per month expenditures, but they account for a small portion of the total of children on Medicaid.

As mentioned above, Medicaid covers a significant number of births in Florida (see table below). With this many births being covered, there is also pre- and postnatal public assistance for the mothers. Medical assistance for pregnant women is also available through Medicaid through various programs. A pregnant woman who is eligible for regular Medicaid (income below 185 percent FPL) for at least one month, including a retroactive month, is eligible to receive Medicaid through her pregnancy and until the end of the 12th month after the birth (postpartum period). The family planning waiver program covers family planning services to eligible women, ages 14 through 55. Services are provided up to 24 months. Eligibility is limited to women with family incomes at or below 191 percent of the FPL who have lost or are losing Florida Medicaid State Plan eligibility and are not otherwise eligible for Medicaid,

Children's Health Insurance Program, or health insurance coverage that provides family planning services.

Recipients losing SOBRA (pregnancy Medicaid) eligibility will have passive enrollment during the first 12 months of losing Medicaid. Non-SOBRA women will have to actively apply for the first year of benefits at their local county health department. All women enrolled in the family planning waiver will have active re-determination of eligibility through their local county health department after 12 months of family planning waiver eligibility. In order to receive the second year of benefits, recipients must reapply at their local county health department.

As of August 2023, there were 333,510 individuals receiving Medicaid or the Family Planning waiver to assist with the pregnancies. Of the total, 150,546 receive Pregnant Women Medicaid and 182,964 utilize the Family Planning Waiver.

	Florida Births Covered by Medicaid, Percent of Total births										
CY	Medicaid	Total	Rate								
2017	109,225	223,579	48.85%								
2018	106,695	221,508	48.17%								
2019	102,636	220,010	46.65%								
2020	98,018	209,645	46.75%								
2021	98,297	216,189	45.47%								

	Pregnant Women and Family Planning Enrollment by Program and Date										
	SOBRA PREGNANT WOMEN UP TO 100% FPL	SOBRA PREGNANT WOMEN OVER 100% OF FPL UP TO 185% OF FPL	Family Planning Waiver	Total							
8/31/2023	114,432	36,043	182,964	333,439							
% of Total	34.32%	10.81%	54.87%	100.00%							
12/31/2019	67,810	19,124	69,250	156,184							
% of Total	43.42%	12.24%	44.34%	100.00%							

The Temporary Assistance for Needy Families – Temporary Cash Assistance program provides cash assistance to families with children under the age of 18 or under age 19 if full time secondary (high school) school students. The program helps families become self-supporting while allowing children to remain in their own homes. Pregnant women may also receive TCA, either in the third trimester of pregnancy if unable to work, or in the 9th month of pregnancy. Eligibility for the TCA programs is similar to Medicaid eligibility with a few other technical requirements. Gross income must be less than 185% of the Federal Poverty level and countable income cannot be higher than the payment standard for the family size. Individuals get a \$90 deduction from their gross earned income. Some people must participate in work activities unless they meet an exemption. Regional Workforce Boards provide work activities and services needed to get or keep a job. Individuals who receive Temporary Cash Assistance (TCA) are eligible for Medicaid. Individuals who are eligible for TCA, but choose not to receive it, may still

be eligible for Medicaid. Florida law creates four categories of families who may be eligible for TANF cash assistance. While many of the basic eligibility requirements apply to all of these categories, there are some distinctions between the categories in terms of requirements and restrictions:

Child-Only Families: These families include situations where the child is living with a relative or situations where a custodial parent is not eligible to be included in the eligibility group.

Relative Caregiver Program: A specialized program for child-only families where the child has been adjudicated dependent due to abuse or neglect and has been placed with a grandparent or other relative by the court. These relatives are eligible for a payment that is higher than the typical child-only payment, but less than the payment for licensed foster care

Single-Family Parents with Children: Parents with children can receive cash assistance for the parent and the children.

Two-Parent Families with Children: Are eligible on the same basis as single-parent families except the work requirement for two-parent families includes a higher number of hours of participation per week (35 hours or 55 hours if childcare is subsidized) than required for single-parent families (30 hours).

In FY 2022-23, these four programs assisted 67,224 individuals (in FY 2019-20 that number was 61,260). Both the Child-Only Families and Relative Caregiver programs have experienced steady declines in terms of cases and persons served. The other two programs have seen increases over the last few fiscal years that are mostly driven by increased activity among non-citizens seeking assistance.

TANF Temporary Cash Assistance by Program and Date										
Programs	FY 2022-23	FY 2019-20								
Child Only Cases	13,840	19,191								
Relative Caregiver	9,495	16,461								
Single-Family Parents with Children	21,613	22,884								
Unemployed Two-Parent Families with Children Parent	22,276	2,723								
Total	67,224	61,260								

Looking at the age groups served by the TCA programs, ages six and over represent the majority of those receiving assistance (approximately 70 percent). Children from birth to 5 years old make up a smaller proportion of TCA recipients, but are usually also receiving other forms of public assistance as well. While these individuals are treated separately from Medicaid, they are included in the total caseload counts reported each month.

	TANF Temporary Cash Assistance by Age and Date										
	9/30/2023	12/31/20	19								
	Eligible	%total	Eligible	%total							
Age 0 to 5	12,795	29%	16,014	32%							
Age 6 to 12	18,755	42%	21,137	42%							
Age 13 to 17	13,209	30%	12,989	26%							
Total	44,759	100%	50,140	100%							

#### Revenue Impact from Out-of-State Abortions Occurring in Florida October 19, 2023

In the post-Roe landscape, where many states have enacted stricter regulations on abortion, many people seeking an abortion are traveling across state lines to get the medical care they want. In 2020, approximately 9% of all abortions were obtained by individuals traveling across state lines.<sup>1</sup> This percentage has increased dramatically. For example, Illinois, where abortion laws are not restrictive, reported a 54% increase in abortions in 2022.<sup>2</sup> In 2023, in the first six months of the year, Illinois saw nearly a 70% increase in abortions when compared to 2020.<sup>3</sup> This documented increase in abortion travel has been witnessed in several states, including Colorado, Kansas, and New Mexico.

Geographically, the most restrictive region in the United States is the Southeast. A 2022 study of the estimated travel time to the nearest abortion clinic found Texas, Louisiana, Mississippi, Alabama, and Arkansas to have the longest travel times to the nearest abortion clinic that did post-6 week abortions.<sup>4</sup> For example, the study estimated that the nearest abortion clinic to a Louisiana resident was a 9.61 hour drive.<sup>5</sup> With its 15-week threshold, Florida should be a prime destination for abortion travel since it is located within the Southeast region.

In 2022, Florida reported 82,581 abortions.<sup>6</sup> Of those 82,851 abortions, 6,726 were related to out-ofstate individuals.<sup>7</sup> When compared to 2021, total abortions increased by 3%, but out-of-state abortions increased by 38%. While this signals that more individuals are traveling to Florida for abortions, the total level of out-of-state abortions remains low. In comparison, Florida's total visitors in 2022 reached approximately 137.6 million.<sup>8</sup>

For 2023, only nine months of data are currently available. To project the 2023 annual number, the growth rate between 2023Q1-Q3 and 2022Q1-Q3 was used to grow the 2022Q4 level, producing an estimate for 2023Q4. This estimate was then added to the data for the current year. The results indicate a small increase in total abortions (2% percent growth) and a significant increase in out-of-state abortions (24% percent growth). Charts and graphs of Florida's abortion data can be found below.

<sup>&</sup>lt;sup>1</sup> <u>https://www.guttmacher.org/article/2022/07/even-roe-was-overturned-nearly-one-10-people-obtaining-abortion-traveled-across</u>

<sup>&</sup>lt;sup>2</sup> <u>https://www.wbez.org/stories/illinois-sees-spike-in-abortions-since-roe-v-wade-overturned/c34edc98-9efa-42bb-acc1-5ac460015948</u>

<sup>&</sup>lt;sup>3</sup> <u>https://www.npr.org/2023/10/11/1202456541/billboards-supporting-women-seeking-abortions-are-popping-up-along-i-55-heading</u>

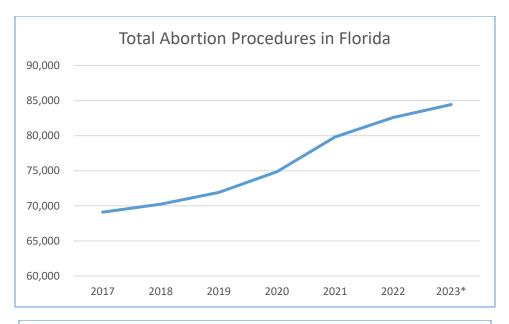
<sup>&</sup>lt;sup>4</sup> Rader, Benjamin, "Estimated Travel Time and Spatial Access to Abortion Facilities in the US Before and After the *Dobbs v Jackson Women's Health* Decision" Published: November 1, 2022. Journal of American Medical Association.

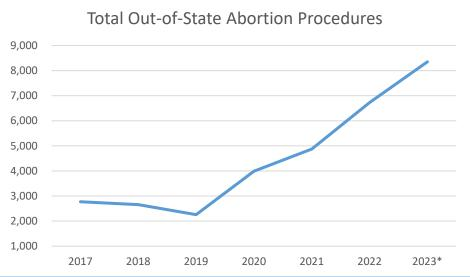
<sup>&</sup>lt;sup>5</sup> Ibid.

<sup>&</sup>lt;sup>6</sup> <u>https://ahca.myflorida.com/health-care-policy-and-oversight/bureau-of-central-services/frequently-requested-data</u>

<sup>7</sup> Ibid

<sup>&</sup>lt;sup>8</sup> <u>https://www.visitflorida.org/resources/research/research-fag/</u>





Florida Abortion Statistics										
Year	Total	Growth								
2017	69,102	-	2,771	-						
2018	70,239	2%	2,654	-4%						
2019	71,914	2%	2,256	-15%						
2020	74,868	4%	3,988	77%						
2021	79,817	7%	4,873	22%						
2022	82,581	3%	6,726	38%						
2023*	84,263	2%	8,351	24%						
* 2023 Data is a forecast based-on the first 9 months of data and an estimate of Q4 data.										

# Tab 8

# **Materials from the Sponsor**

#### "Amendment to Limit Government Interference with Abortion (23-07)."

### **Floridians Protecting Freedom's Submission to the Financial Impact Estimating Conference (FIEC)**

October 18, 2023

The Amendment to Limit Government Interference with Abortion would increase access to abortion care in Florida. Currently the state has a 15-week ban in effect which is being challenged in court. Any day now, the Florida Supreme Court will rule on the constitutionality of the 15-week ban. If the Supreme Court upholds the 15-week ban, a 6-week ban will go into effect 30 days later. In order to assist the FIEC in assessing fiscal impacts, the Sponsor (Floridians Protecting Freedom) is submitting the below materials estimating a net increase in revenues/decrease in costs to state and local governments, and discussing the overall impact to the state budget, resulting from the proposed initiative.

**Procedural Background**: On Sept. 8, 2023, Florida's Legislative Office of Economic and Demographic Research received notification from the Secretary of State that our petition initiative had triggered the need for a Financial Estimating Conference (FIEC).

#### **Ballot Language**

Ballot Title: Amendment to Limit Government Interference with Abortion

**Ballot Summary**: No law shall prohibit, penalize, delay, or restrict abortion before viability or when necessary to protect the patient's health, as determined by the patient's healthcare provider. This amendment does not change the Legislature's constitutional authority to require notification to a parent or guardian before a minor has an abortion.

**Full Text of the Proposed Amendment**: Limiting government interference with abortion.— Except as provided in Article X, Section 22, no law shall prohibit, penalize, delay, or restrict abortion before viability or when necessary to protect the patient's health, as determined by the patient's healthcare provider.

#### **Current Context of Abortion in Florida**

Abortion has been constitutionally protected in Florida under Florida's state constitution for decades. In 1980, the people of Florida amended the state Constitution to add an explicit right of privacy. The Florida Supreme Court has repeatedly held that this fundamental right of privacy encompasses an individual's right to make the profoundly personal decision of whether to terminate a pregnancy before viability. Despite Florida's Constitutional protections and decades of Florida Supreme Court caselaw, the Florida Legislature in 2022 passed HB 5, criminalizing abortions after 15 weeks. This law is currently being challenged in the courts, oral argument has been held, and we expect a Florida Supreme Court ruling any day.

Despite the legal challenge, the 15-week ban has been in effect since July 1, 2022, forcing pregnant people in Florida to remain pregnant against their will and suffer risks to their health or flee their home state to access the essential abortion care they need.<sup>1</sup>

In 2023, the legislature passed a 6-week abortion ban,<sup>2</sup> which is a near-total abortion ban. The 6week ban is not currently in effect. It will go into effect if the Florida Supreme Court upholds the 15-week ban.

#### Supreme Court Case

Any day now, the Florida Supreme Court will render a decision on the challenge to the 15-week ban. The outcome of that decision will trigger whether a 6-week ban goes into effect within 30 days of the decision.<sup>3</sup>

<sup>&</sup>lt;sup>1</sup> Cohen, E., Hassan, C., Musa, A. (May 2, 2023). Florida's new abortion law bans the procedure after 15 weeks of pregnancy. CNN. <u>https://www.cnn.com/2023/05/02/health/florida-abortion-term-pregnancy/index.html</u>; Bella, T. (February 7, 2023). State of the Union: Abortion in Florida. The Washington Post. <u>https://www.washingtonpost.com/politics/2023/02/07/state-of-union-abortion-florida-anabely-lopes</u>.

<sup>&</sup>lt;sup>2</sup> Senate Bill 300 (2023).

<sup>&</sup>lt;sup>3</sup> According to Senate Bill 300 (2023), the 6-week ban "shall take effect 30 days after any one of the following occurs": the Florida Supreme Court holds that the Florida Constitution's right to privacy does not include a right to abortion; the Florida Supreme Court, through a decision in the *Planned Parenthood v. State* case, allows the 15-week abortion to remain in effect, including a decision approving, in whole or part, the decision under review or a decision discharging jurisdiction; the Florida Constitution is amended to clarify that the right to privacy does not include a right to abortion; or the Florida Supreme Court decides, in any case, to recede in whole or in part from previous cases determining that there is a state constitutional right to abortion.

In effect, the six-week ban will be a near total abortion ban as it bans abortion six weeks after the first day of the person's last menstrual period, which is approximately two weeks after a missed period in people with regular menstrual periods of average length. Many people will not even know they are pregnant in this short timeframe. For those who realize they are pregnant, they will likely be unable to satisfy the state requirement that they have two in-person OB/GYN appointments, separated by 24 hours, within this short time frame.

#### What the Amendment Will Do

The Amendment to Limit Government Interference with Abortion will prevent laws that prohibit, penalize, delay, or restrict abortion access before viability or when necessary to protect patient health, as determined by the patient's healthcare provider, consistent with protections that existed under *Roe v. Wade* and decades of Florida jurisprudence. This will ensure that pregnant patients are able to make the best decisions for themselves and their families, without government interference in their personal medical decisions.

For this reason, it is helpful to compare states with 6-week near total abortion bans to states with greater access to abortion. Additionally, it is useful to look at state and local economic vitality pre- and post-Roe to understand the economic impact of abortion restrictions. Research on abortion-access states as compared to abortion-restricted states is informative.<sup>4</sup>

## <u>Positive Impacts to State and Local Economies of Ballot Initiative Passage (and Harms to</u> <u>State/Local Economies Under Legislatively Adopted Abortion Bans in Absence of Ballot</u> <u>Initiative Passage)</u>

The ballot initiative will ensure that pregnant people are able to determine for themselves, based on their own personal circumstances and beliefs, whether and when to have a child, and will

<sup>4</sup> Institute for Women's Policy Research (IWPR). Costs of Reproductive Health Restrictions. <u>https://iwpr.org/costs-of-reproductive-health-restrictions/?location=fl</u>; Joint Economic Committee Democrats. (September 29, 2022). States that Most Restrict Access to Abortion Have Worse Economic Conditions for Families. <u>https://www.jec.senate.gov/public/index.cfm/democrats/issue-briefs?id=119E736A-0B77-499D-B4CE-A64C6565F366</u>; Economic Policy Institute (EPI). (January 18, 2023). Economics of Abortion Bans <u>https://www.epi.org/publication/economics-of-abortion-bans/;</u> Hoffman, L., et al. (August 25, 2022). State Abortion Bans Will Harm Women and Families' Economic Security Across the U.S. Center for American Progress. <u>https://www.americanprogress.org/article/state-abortion-bans-will-harm-women-and-families-economic-security-across-the-us/;</u> Institute for Women's Policy Research (IWPR). (2020). Abortion Access in the United States. <u>https://iwpr.org/wp-content/uploads/2020/07/B379\_Abortion-Access\_rfinal.pdf</u>.

ensure that such decisions are made by the pregnant people themselves and not by politicians. The initiative will ensure that patients are able to avail themselves of the safest and best-practice medical care and that doctors are able to provide their patients with the best medical care based on the patient's medical history and individualized circumstances.

The amendment will lead to economic growth and positively impact state and local economies because it will allow pregnant people to be able to make the best decisions for them and their families. When women and all people who can become pregnant are able to make their own decisions, based on their own individualized circumstances and their personal assessment of whether they are ready, willing and/or able to love, care for, provide for and financially support a growing family, state and local economies thrive.<sup>5</sup> These impacts are seen in many ways, including but not limited to, increased education and workforce participation and thus increased revenues, lower costs to the state due to individual financial independence, increased revenue due to attracting businesses and employees to the state; increased revenue due to attracting students and employees to our institutions of higher education; positive impacts on state and local budgets due to freeing up resources that would otherwise need to be spent on enforcement of abortion bans (state and local resources spent on surveillance, arrests, prosecution, increased litigation costs.

Conversely, when pregnant people are forced to carry pregnancies to term against their will when they are not ready, willing, and/or able to love, care for, provide for and support a child, there will be a host of unintended consequences that negatively impact state and local budgets, as well as the financial independence of women and all those who can become pregnant, and their families. This will result in increased costs to the state and decreases in revenues as women are forced to leave the workforce and families are forced to depend more on state benefits.<sup>6</sup>

<sup>&</sup>lt;sup>5</sup> Hoffman, et. al., *supra* at n. 4.

<sup>&</sup>lt;sup>6</sup> Id.

#### **State and Local Impacts**

#### Public Safety

The initiative will reduce state and local spending on public safety. Currently, Florida law provides that "any person who willfully performs, or actively participates in, a termination of pregnancy [after 15 weeks from the first day of the last menstrual period], commits a felony of the third degree." As discussed above, a six-week ban will take effect if the Florida Supreme Court upholds the 15-week ban. A felony conviction is punishable by up to five years in prison at a cost to the state of approximately \$25,000 per year of incarceration.

If the initiative passes, there will be a cost savings to state and local governments as resources and expenditures will not be allocated toward surveilling, arresting, prosecuting, and incarcerating medical providers for providing safe abortion healthcare. Additionally, resources can be reallocated to other public safety priorities, making our communities safer.

Because the felony provisions of the 6-week and 15-week bans will not be enforceable if the initiative passes, it is likely that fewer people will be caught up in the criminal legal system resulting from providing abortion care. Additionally, research has suggested a direct correlation between abortion access and decreases in crime, which would have a positive impact on state and local budgets.<sup>7</sup>

#### Poverty

States with greater abortion access have greater opportunity for women, children, and families to economically thrive. Conversely, states with the most restricted access have less favorable economic conditions for families. Data show that in states with more restrictive abortion laws women have lower median earnings and child poverty rates are higher.<sup>8</sup> Lower median earnings mean that women and families are less able to cover basic necessities like food and childcare, and more likely to need access to state- or local-funded support. A 2022 report found that Florida

<sup>&</sup>lt;sup>7</sup> Donohue III, J. J., & Levitt, S. D. (2001). "The Impact of Legalized Abortion on Crime." <u>https://pricetheory.uchicago.edu/levitt/Papers/DonohueLevittTheImpactOfLegalized2001.pdf</u>

<sup>&</sup>lt;sup>8</sup> Joint Economic Committee Democrats, *supra* at n. 4.

had the third-highest rate in the nation of children living in households struggling to meet basic needs.<sup>9</sup>

Abortion access lowers the chances of child poverty. A 1997 study found "that the so-called marginal child who was not born due to abortion access—and who would have been born absent abortion legalization—would have been 40 percent more likely than the average U.S. child at the time to live in poverty."<sup>10</sup> In Florida, 32% of women of reproductive age have incomes below 200% of the federal poverty line.<sup>11</sup>

States with greater access to abortion lead to greater economic self-sufficiency and earnings capacity for pregnant people and their families.

In states with greater abortion access, those at or near the poverty line will have increased educational and employment opportunities available to them, and thus less need to rely on state and local benefits to cover basic necessities. Restrictive abortion laws push those at or near the poverty line further into poverty and debt. States with more restrictive abortion laws may see greater eviction rates, more reliance on government benefits, increased healthcare costs, increased state expenditures on the state foster care system and abuse and neglect enforcement actions.<sup>12</sup>

There are over 20,000 children in Florida's foster care system.<sup>13</sup> Without this initiative, it is likely Florida will see an increase in its foster care system and an increase in child poverty generally. This will have impacts on the state budget, state and local expenditures, and state social services.

<sup>&</sup>lt;sup>9</sup> Lauren Peace, "Childhood Poverty in Florida Is Far Worse Than Federal Data Show, Report Says," Tampa Bay Times (April 19, 2022), <u>https://www.tampabay.com/news/hillsborough/2022/04/19/childhood-poverty-in-florida-is-far-worse-than-federal-data-show-report-says/</u>.

<sup>&</sup>lt;sup>10</sup> Hoffman, et. al., *supra* at n. 4.

<sup>&</sup>lt;sup>11</sup> Guttmacher Institute. "State Policy Information: Florida - Demographic Information," <u>https://states.guttmacher.org/policies/florida/demographic-info</u>.

 <sup>&</sup>lt;sup>12</sup> Caitlin Knowles Myers & Morgan Welch, "What Can Economic Research Tell Us About the Effect of Abortion Access on Women's Lives?" Brookings Institute (November 30, 2021), <u>https://www.brookings.edu/articles/what-can-economic-research-tell-us-about-the-effect-of-abortion-access-on-womens-lives/</u>.
 <sup>13</sup> Child Welfare Outcomes Data. Florida. U.S. Office of Administration for Children and Families, Children's

<sup>&</sup>lt;sup>13</sup> Child Welfare Outcomes Data. Florida. U.S. Office of Administration for Children and Families, Children's Bureau <u>https://cwoutcomes.acf.hhs.gov/cwodatasite/pdf/florida.html</u>

#### Education

Access to abortion also increases the attainment of higher education for women, increasing their earning potential and disposable income and reducing their risk of poverty. One study found that access to abortion "increased the probability of their entering college by 41 percent and completing college by 71 percent. These positive effects were particularly pronounced for Black women experiencing early pregnancies: Access to abortion increased their probability of entering college by up to 200 percent."<sup>14</sup>

"Access to abortion increased women's probability of graduating college by 72%. The effect was even larger for Black women, whose chances of completing college increased 2- to 3-fold.<sup>15</sup>

Abortion-access states are also more likely to attract women of reproductive age to their universities, colleges, and employment opportunities, resulting in a more educated workforce with higher earnings potential and potential impact on state revenues. Conversely, without this initiative, Florida may see a brain drain as reproductive age women may choose not to live in abortion-ban states.

#### Healthcare Costs and Health Outcomes

Access to abortion care under the initiative will likely decrease state healthcare costs and improve health outcomes due to pregnancy-related complications and maternal morbidity and mortality rates.<sup>16</sup> Florida is the most expensive state for emergency room visits.<sup>17</sup> Particularly for Florida's uninsured population, Medicaid recipients, as well as state employees, these healthcare and hospital costs may negatively impact state budgets.

Abortion bans force people to continue pregnancies even when there are significant health concerns that would make abortion care the safer option. Researchers have found that a total abortion ban could increase the number of maternal deaths by 24 percent, with the greatest

<sup>&</sup>lt;sup>14</sup> Hoffman, et. al., *supra* at n. 4.

<sup>&</sup>lt;sup>15</sup> Joint Economic Committee Democrats, *supra* at n. 4.

<sup>&</sup>lt;sup>16</sup> The Commonwealth Fund, "New Report: Pregnancy and Delivery Complications Cost the United States Billions," <u>https://www.commonwealthfund.org/press-release/2021/new-report-pregnancy-and-delivery-complications-cost-united-states-billions</u>.

<sup>&</sup>lt;sup>17</sup> Jessica Learish, 'Emergency Room Visit Cost: The Most Expensive States,' CBS News (December 4, 2020), https://www.cbsnews.com/pictures/emergency-room-visit-cost-most-expensive-states/52/.

impact on Black women, at 39 percent.<sup>18</sup> A 2021 study found that abortion legalization reduced maternal mortality among Black women by 30-40%.<sup>19</sup>

#### Impact on State Revenues as Businesses and Employees Relocate

State and local economies in abortion-ban states may lose business revenue, as some employers may decide to relocate to abortion-access states in order to attract and retain top talent. Additionally, talented employees may relocate out of state or decide to not move into abortion-ban states. Recruitment and retention of top talent in employment and institutions of higher education may be most impacted among women of reproductive age.<sup>20</sup>

According to a survey of 2,020 U.S. adults in 2022, over half of women between 18-44 years and 45% of college-educated male and female workers <u>would not consider a job</u> in a state that banned abortion.<sup>21</sup>

A March 2022 poll conducted by the research firm Morning Consult found that 52% of employed adults prefer to live in a state where abortion is legal, compared with 24% who preferred to live in a state where abortion is illegal. Among students 18 and older, the gap was wider: 78% preferred to live in a state with legal abortion.<sup>22</sup>

As an example, after Indiana Gov. Eric Holcomb signed the state's near-total abortion ban into law in August 2022, the pharmaceutical company Eli Lilly—one of Indiana's largest employers—issued a statement saying that it "will be forced to plan for more employment growth out of [its] home state."<sup>23</sup>

<sup>&</sup>lt;sup>18</sup> Hoffman, et. al., *supra* at n. 4.

<sup>&</sup>lt;sup>19</sup> Myers & Welch, *supra* at n. 12.

<sup>&</sup>lt;sup>20</sup> Liz Hampton & Sabrina Valle, 'How Texas Abortion Ban Hurts Big Oil's Effort to Transform Its Workforce,' Reuters (September 23, 2022), <u>https://www.reuters.com/business/energy/how-texas-abortion-ban-hurts-big-oils-effort-transform-its-workforce-2022-09-23/</u> (accompanying chart available at <u>https://www.reuters.com/graphics/USA-ABORTION/zjvqkrdrmvx/chart.png</u>).
<sup>21</sup> Id.

<sup>&</sup>lt;sup>22</sup> Josh Nathan-Kazis, "Abortion Bans Hit Company Offices and Jobs," Barron's, July 18, 2022, <u>https://www.barrons.com/articles/abortion-bans-company-offices-jobs-51657913227</u>.

<sup>&</sup>lt;sup>23</sup> "Eli Lilly Says Some Staff Want to Leave Indiana Because of Abortion Ban," Reuters (November 6, 2022), https://www.reuters.com/world/us/eli-lilly-says-some-staff-want-leave-indiana-because-abortion-ban-ft-2022-11-06/; Ian Fisher, "Eli Lilly Says Indiana Abortion Law Forces Hiring Out of State," Bloomberg (August 6, 2022), https://www.bloomberg.com/news/articles/2022-08-06/eli-lilly-says-indiana-abortion-law-forces-hiring-out-of-state.

### Initiative May Increase Enrollment and Retention at State Universities and Attract Women of Reproductive Age to Move to/Stay in Florida

States with greater access to abortion may see higher student enrollment. Nearly three-quarters of currently enrolled college students (72%) report that the reproductive health laws in the state where their college is located are at least somewhat important to their decision to stay enrolled.

Among those who say reproductive health services are an important consideration in their college enrollment decisions, more than eight in 10 currently enrolled students (81%) and unenrolled students (85%) say they would prefer to attend a university in a state with greater access to reproductive health services, while fewer than two in 10 would prefer to attend college in a more restrictive state.<sup>24</sup>

The initiative limiting government interference with abortion is likely to attract young people to move to/continue residing in Florida, as well as employers and businesses, especially since Florida will be the only abortion-access state in the Southeast.

#### Potential Demographic Shift in Abortion-Ban States

With the state-by-state approach to access since the Dobbs decision,<sup>25</sup> we can expect to see demographic shifts over time related to abortion-access versus abortion-restricted states. What will be the long-term economic impacts to abortion-restricted states if women and girls of reproductive age (roughly between the ages of 14-46) who have the means to relocate out of state choose to relocate to abortion-access states? What will be the long-term demographic implications to abortion-restricted states if women and girls of reproductive age do not move into those states? With Florida's increasing aging population, this demographic of reproductive-age women is even more important to retain and attract.<sup>26</sup>

<sup>&</sup>lt;sup>24</sup> Stephanie Marken & Zach Hrynowski, "Reproductive Health Laws a Factor in College Decisions," Gallup (April 20, 2023), <u>https://news.gallup.com/poll/474365/reproductive-health-laws-factor-college-decisions.aspx</u>.

<sup>&</sup>lt;sup>25</sup> Guttmacher Institute, "Abortion Statistics: Florida," <u>https://states.guttmacher.org/policies/florida/abortion-statistics</u>.

<sup>&</sup>lt;sup>26</sup> Florida Office of Economic and Demographic Research, "Population Demographics: Data from Census Day 2021," <u>http://edr.state.fl.us/Content/population-demographics/data/Pop\_Census\_Day-2021.pdf</u>.

#### **Compiled Research**

Below we have compiled several additional articles and research discussing the harms to state and local economies under abortion bans, as well as the harms to women and families from abortion bans that in turn negatively impact state budgets.

For ease of reference, we included various excerpts in italics from the articles and research as well (internal citations omitted from excerpts and can be found in the inked source material):

Florida State Specific Economic Impacts: Positive Impact on Florida's State Economy Estimated \$6 Billion Per Year

• Florida: The Costs of Reproductive Restrictions to States<sup>27</sup>

According to research by the Institute for Women's Policy Research in 2021, prior to the 15week ban and 6-week ban being passed by the legislature, it was estimated that in Florida, "abortion bans and other restrictive reproductive health care policies could cost the state \$6.6 billion per year."<sup>28</sup> Presumably these costs to the state would increase upon enactment of the near total abortion ban passed by the legislature in 2023 and the state resources associated with enforcement of the criminal penalties attached.

Positive Economic Effects of Abortion Access on a Numerous Economic Indicators, Including Labor Force Participation, Educational Attainment, Earnings, and Child Poverty

 <u>State Abortion Bans Will Harm Women and Families' Economic Security Across the</u> <u>U.S. - Center for American Progress</u><sup>29</sup> (discussing how abortion bans lead pregnant people "to fall even further through the cracks—with downstream effects on their children, communities, and local and state economies.")

<sup>&</sup>lt;sup>27</sup> Institute for Women's Policy Research, "Costs of Reproductive Restrictions: State Fact Sheets - Florida," Institute for Women's Policy Research (September 2021), <u>https://iwpr.org/wp-content/uploads/2021/09/Costs-of-Repro-Restrictions\_State-Fact-Sheets\_Florida.pdf</u>. *See also*, Robyn Watson Ellerbe, Nina Besser Doorley, Afet Dundar, Institute for Women's Policy Research, "Status of Women in Florida: Reproductive Rights" (March 2023), <u>https://iwpr.org/wp-content/uploads/2023/03/Status-of-Women-in-Florida-Reproductive-Rights-FINAL.pdf;</u> Institute for Women's Policy Research, "Florida," <u>https://iwpr.org/project\_states/florida/</u>; Institute for Women's Policy Research, "Florida," <u>https://iwpr.org/project\_states/florida/</u>; Institute for Women's Policy Research, "Costs of Reproductive Health Restrictions: Research Summary" (May 2021), <u>https://iwpr.org/wp-content/uploads/2021/05/Costs-of-Reproductive-Health-Restrictions Research-Summary.pdf</u>.

<sup>&</sup>lt;sup>29</sup> Hoffman, et. al., *supra* at n. 4.

"Abortion legalization under Roe was integral to women's advancement in the United States. During a recent Senate Banking Committee hearing, Secretary of the Treasury Janet Yellen stated that "Roe v. Wade and access to reproductive health care, including abortion, helped lead to increased labor force participation. It enabled many women to finish school. That increased their earning potential. It allowed women to plan and balance their families and careers."

"Research confirms the positive effects of abortion legalization on a range of economic indicators, including labor force participation, educational attainment, earnings, and child poverty—with particularly notable gains for Black women. Moreover, when women are denied access to abortion, it can negatively affect their economic security and that of their families, and state and local economies can suffer significant financial losses."

One study found that access to abortion for women facing early, undesired pregnancies increased the probability of their entering college by 41 percent and completing college by 71 percent. These positive effects were particularly pronounced for Black women experiencing early pregnancies: Access to abortion increased their probability of entering college by up to 200 percent."

"Given that many women are their families' sole or primary breadwinner, and that abortion legalization also lowered the chances of a child living in poverty. One 1997 study found that the so-called marginal child who was not born due to abortion access—and who would have been born absent abortion legalization—would have been 40 percent more likely than the average U.S. child at the time to live in poverty."

"Additional studies have found that laws restricting access to abortion widened the gender pay gap for women of childbearing age by pushing them out of the labor force and into lower-paying jobs. In fact, one study found that abortion restrictions led to a drop of between 5 percent and 6.5 percent in average monthly salaries of women of childbearing age compared with the rest of the population." "The Institute for Women's Policy Research found in 2021 that restrictive abortion laws cost state and local economies \$105 billion annually by reducing labor force participation and earnings levels while also increasing time off and turnover among women ages 15 to 44 years old. The reasons behind these costs are clear: When women lack access to necessary benefits and support to balance work and family—such as paid family and medical leave and workplace flexibility—and face increased caregiving responsibilities, they are forced to cut back on work hours or leave the workforce entirely. Such costs will only worsen in a post-Roe world as abortion is banned in many more states."

"State and local economies in states with abortion bans will also stand to lose even more money in a post-Roe world, as some employers will relocate to states with abortion protections to attract and retain top talent and fulfill their public pledges of diversity and inclusion. For example, after Indiana Gov. Eric Holcomb (R) signed the state's near-total abortion ban into law in August 2022, the pharmaceutical company Eli Lilly—one of Indiana's largest employers—issued a statement saying that it "will be forced to plan for more employment growth out of [its] home state."

"Because, among other things, abortion bans force people to continue pregnancies even when there are significant health concerns that would make abortion care the safer option, there will likely be increases in maternal mortality due to people pursuing unsafe abortion care or experiencing fatal pregnancy-related complications. Researchers have found that a total abortion ban could increase the number of maternal deaths by 24 percent, with the greatest impact on Black women, at 39 percent."

"State abortion bans are unequivocally harmful to women and families' economic security as well as state and local economies."

#### Increase in Economic Independence, Consumer Spending, and State Revenues and Budget

Increasing abortion access directly impacts women's earning capacity, economic independence, educational attainment, and employment opportunities. These in turn greatly impacts overall economic growth in the state, increases revenues to state and local governments, and impacts the state budget.<sup>30</sup>

• <u>Brief of Amici Curiae</u><sup>31</sup> - Amicus Brief by Economists in *Dobbs* 

"Studies also demonstrate that for women experiencing unintended pregnancies, access to abortion has increased the probability that they attend college and enter professional occupations.

"For instance, one such study showed that young women who utilized legal abortion to delay an unplanned start to motherhood by just one year realized an 11% increase in hourly wages later in their careers. Another found that, for young women who experienced an unintended pregnancy, access to abortion increased the probability they finished college by nearly 20 percentage points, and the probability that they entered a professional occupation by nearly 40 percentage points. Again, these effects tended to be greater among Black women.

One study showed that legalization in repeal states reduced the number of children who lived in single parent households, who lived in poverty, and who received social services. Another found that abortion legalization reduced cases of child neglect and abuse. Yet other studies have explored long-run downstream effects as the children of the Roe era grew into adulthood. One such study showed that as these children became adults, they had higher rates of college graduation, lower rates of single parenthood, and lower rates of welfare receipt."

"While the past 50 years have seen remarkable social and economic progress for women in the United States, significant hurdles remain—particularly for working mothers. Studies show that up to the point of parenthood, men's and women's earnings evolve similarly. But

<sup>&</sup>lt;sup>30</sup> Joint Economic Committee Democrats, *supra* at n. 4.

<sup>&</sup>lt;sup>31</sup> Brief of Economists as Amici Curiae in Support of Respondents, Supreme Court of the United States (September 2021), <u>https://www.supremecourt.gov/DocketPDF/19/19-1392/193084/20210920175559884\_19-1392bsacEconomists.pdf</u>.

as parents, their earnings diverge sharply: mothers experience an immediate and persistent one-third drop in expected earnings while fathers' earnings remain largely unaffected."

Although women experience unintended pregnancies and seek abortions at varying stages of life, one common thread is that many of these women already face difficult financial circumstances. Approximately 49% of women who seek abortions are poor, 75% are low income, 59% already have children, and 55% report a recent disruptive life event such as the death of a close friend or family member, job loss, the termination of a relationship with a partner, or overdue rent or mortgage obligations.

Given these circumstances, questions abound as to what happens to women who cannot obtain an abortion they wanted to have. The Turnaway Study is a longitudinal study that focuses on financial outcomes for women in this situation.

...the average woman in the turnaway group experienced a 78% increase in past-due debt and an 81% increase in public records related to bankruptcies, evictions, and court judgments. The financial effects of being denied an abortion are thus as large or larger than those of being evicted, losing health insurance, being hospitalized, or being exposed to flooding due to a hurricane....

Turnaway Study's conclusions are clear: being denied an abortion has significant deleterious financial consequences."

• <u>The Economics of Abortion Bans</u><sup>32</sup> - Economic Policy Institute

"Abortion access is an economic issue because access to, and inversely, denial of, abortion services directly impacts labor market experiences and economic outcomes."

"A 2014 study found that about half of all abortion patients had a family income at or below the federal poverty level (Jones and Jerman 2017)."

<sup>&</sup>lt;sup>32</sup> EPI, *supra* at n. 4.

"Abortion access is crucial for policymakers to consider because of its impact on racial and economic disparities, in addition to the limitations on reproductive health and freedom (Robbins and Goodman 2022)."

"Research on the economic benefits of abortion access has also found especially important effects for Black women, including increased schooling, employment, educational attainment, wages, labor force participation, and career outcomes and earnings (Angrist and Evans 1996; Kalist 2004; Abboud 2019; Jones 2021)."

"Further, abortion is an economic issue because of the intersections between the economy and other key systems and institutions that people seeking abortions encounter, including the medical and health care system, government social services and insurance programs, and the incarceration and criminal justice system. These systems—economic, health, social safety net, prison—and the flaws and inequities embedded in each overlap and interact with each other."

"The full effect, and the full loss, of eliminating millions of peoples' ability to make their own choices in the economy and of altering their paths and potential will be immeasurable."

• <u>Abortion Access Is Key to Economic Freedom<sup>33</sup></u> - Joint Economic Committee Democrats

"Many states put unnecessary restrictions on women seeking abortions, restrictions that have no basis in medical science and imperil women's health and well-being. These unnecessary restrictions cost local economies \$105 billion per year. If these unnecessary restrictions were eliminated, U.S. GDP would be almost 0.5% higher."

**"Educational attainment**. Access to abortion increased women's probability of graduating college by 72%. The effect was even larger for Black women, whose chances of completing college increased 2- to 3-fold.

<sup>&</sup>lt;sup>33</sup>Joint Economic Committee Democrats, *supra* at n. 4.

*Earnings*. Being able to delay motherhood by one year due to access to legal abortion increased women's wages by 11% on average.

*Labor force participation.* Access to abortion increased women's workforce participation, "increasing the probability of a woman working 40 weeks or more per year by almost 2 percentage points (from 29 percent)."

#### Additional Resources

In addition to the research referenced above and, in the footnotes, please also see the following:

- What can economic research tell us about the effect of abortion access on women's lives? | Brookings
- The Devastating Economic Impacts of an Abortion Ban | The New Yorker
- <u>Research on abortion care Introduction to the Turnaway Study</u>

From:	Baker, Amy
To:	<u>Aldridge, Vince; Khan, Azhar; Gelin, Brea</u>
Cc:	Hasbrouck, Matthew; OSullivan, Owen; Mock, Scott
Subject:	FW: Amendment to Limit Government Interference with Abortion (23-07) - Additional Information
Date:	Tuesday, October 31, 2023 8:22:32 AM
Attachments:	2016CJICFinalActions-SB 1718.pdf 2023DOCPerDiemandBedCosts.pdf
	<u>Fiscal Analysis and Economic Impact Statement - Staff Analysis SB 7065 - 2022.pdf</u>

Please see attached and below...

From: Kara Gross <KGross@aclufl.org>
Sent: Monday, October 30, 2023 2:34 PM
To: Baker, Amy <BAKER.AMY@leg.state.fl.us>
Cc: Pamela Burch Fort <tcglobby@aol.com>; Michelle Morton <MMorton@aclufl.org>
Subject: FW: Amendment to Limit Government Interference with Abortion (23-07) - Additional Information

Good afternoon, Amy -

We very much appreciated the FIEC public workshop discussion and our opportunity to present.

There were a few items that were raised during the discussion that we thought would be helpful if we provided additional materials on. Please see the below additional information and the attached documents.

#### Direct Costs - Criminal Justice

With regard to direct costs negatively impacting the state budget, it may be helpful to the FIEC to look at the state's estimated costs associated with the 2016 bill, SB 1718 (1/29/2016 conference date), which would have banned abortions in Florida. The state estimated a positive significant (+sig) increase in criminal justice costs to the state estimated at an "Increase of more than 25 prison beds" for each of the five years reviewed. For ease of reference, I'm also attaching the document outlining the costs per inmate that I referenced at the hearing, with costs for 2024-2025 at \$30,106 per inmate and capital costs per bed at \$93,188.

Additionally, there was a discussion with regard to pre-Roe criminalization, and I wanted to be sure that the FIEC was aware of Shirley Weever's prosecution for having an abortion in Florida pre-Roe: <u>https://www.washingtonpost.com/outlook/2022/06/27/1970-woman-went-jail-an-abortion-now-it-could-happen-</u>

again/https://www.nytimes.com/1971/12/04/archives/shes-fighting-conviction-for-abortingher-child.html. Shirley Wheeler's story is featured in <u>Slate's Slow Burn podcast</u>. As stated in the Washington Post article linked above, her "arrest, prosecution, conviction and sentencing over 50 years ago in a state with a restrictive <u>abortion</u> law is an important story to remember now that millions of women across America are again facing similar barriers." Florida was the first state in the US to convict a woman of manslaughter for having an abortion.

See also this report that contains an in-depth analysis of expected criminalization in abortion-

restricted states. <u>https://www.nacdl.org/getattachment/ce0899a0-3588-42d0-b351-23b9790f3bb8/abortion-in-america-how-legislative-overreach-is-turning-reproductive-rights-into-criminal-wrongs.pdf</u> (concluding that "the nation stands at the precipice of an extraordinary new wave of criminalization" with states prepared to arrest and prosecute abortion providers, people who have abortions, their family members, and all those who assist them).

#### Direct Costs - Foster Care System

Other direct costs associated with the increase in entry to Florida's foster care system may be estimated. For a discussion of predicted increases in children entering the foster care system in abortion restriction-states post *Dobbs*, see <u>https://www.cwdatasolutions.com/post/forecasting-the-impact-of-abortion-law-changes-on-state-foster-care-systems;</u> https://www.vox.com/future-perfect/2023/7/9/23786276/foster-care-adoption-system-poverty-neglect-dobbs-abortion (data scientist predicting that the *Dobbs* verdict could mean an 8 to 11 percent increase, or an additional 3,600 to 4,400 children, in the Texas foster care system by 2040, relative to the baseline forecast). In case useful, I've attached a fiscal analysis from 2022 that may be helpful that outlines foster care direct costs per placement and other direct costs.

Looking forward to the Nov. 1<sup>st</sup>, 9am, Principals' Workshop.

Best regards, Kara

Kara Gross | Legislative Director & Senior Policy Counsel American Civil Liberties Union of Florida Direct 786.363.4436 | kgross@aclufl.org | www.aclufl.org Pronouns: she, her, hers

Summary	of Final Actions 2016 Criminal Justice	Impact C	onference Bills	+ mod. Ind + insig. Ind Ur	crease of more than 25 prison beds crease greater than 10 and less than 25 b crease of 10 or fewer beds rquantifiable positive bed impact Impact on beds	eds - mod. Dec - insig. Dec	crease of greater crease of 10 or fe	han 25 prison be r than 10 beds a ewer beds ative bed impact	nd less than 25 b	peds	+ indet. n	•
Conf. Date	Subject	Bill heard in CJIC	Last Action of bill heard	Identical bill	Last Action of identical bill	Sponsor H/S	FY 16-17	FY 17-18	CJIC Impact FY 18-19		FY 20-21	Passed?
10/28/2015	Pub Rec/Low-THC Cannabis Patient Registry/DOH: Exempts from public records requirements personal identifying information of patients & physicians held by DOH in low-THC cannabis patient registry or former compassionate use registry; exempts information related to ordering & dispensing low-THC cannabis; authorizes specified persons & entities access to exempt information; requires that information released from registry remain confidential; provides penalty; provides for future legislative review & repeal; provides statement of public necessity. Effective Date: on the same date that HB 63, or similar legislation establishing an electronic system to record a physician's orders for, and a patient's use of, low-THC cannabis takes effect	HB 65	12/15/2015 House - Withdrawn prior to introduction -HJ 12			Steube	+ insig.	+ insig.	+ insig.	+ insig.	+ insig.	NO
10/28/2015	Controlled Substances: Schedules Mitragynine & 7- Hydroxymitragynine, constituents of Kratom, in schedule of controlled substances provides an exception from scheduling for any drug product approved by USDA which contains Mitragynine or 7-Hydroxymitragynine; reenacts related provisions. <i>Effective</i> Date: October 1, 2016	HB 73	3/11/2016 House - Died in Judiciary Committee			Jacobs	no impact	no impact	no impact	no impact	no impact	NO
10/28/2015	Electronic Monitoring Devices: Prohibits person from removing, destroying, altering, tampering with, damaging, or circumventing operation of electronic monitoring device being worn or used pursuant to court order or order by Commission on Olfender Review; prohibits request or solicitation of person to perform such act; provides criminal penalties; specifies that DOC may electronically monitor offender sentenced to community control when court has imposed electronic monitoring as condition of community control. Effective Date: October 1, 2016	HB 75	3/9/2016 - Chapter No. 2016-15			Torres	+ insig.	+ insig.	+ insig.	+ insig.	+ insig.	NO <sup>1</sup>
10/28/2015	Controlled Substances; Authorizing a defendant to move to depart from the mandatory minimum term of imprisonment of 3 years and from the mandatory line for a drug trafficking violation involving a specified quantity of a specified controlled substance; authorizing the state attorney to file an objection to the motion; authorizing the sentencing court to grant the motion if the court finds that the defendant has demonstrated by a preponderance of the evidence that specified criteria are met, etc. <i>Effective Date:</i> 7/1/2016	SB 84	3/11/2016 Senate - Died in Appropriations Subcommittee on Criminal and Civil Justice	HB 327*	3/11/2016 House - Died in Criminal Justice Subcommittee	Joyner, <b>Powell</b>	- indet.	- indet.	- indet.	- indet.	- indet.	NO
10/28/2015	Offenses Involving Electronic Benefits Transfer Cards: Specifies acts that constitute trafficking in food assistance benefits cards that are subject to criminal penalties; prohibits specified acts relating to sales or offers of sale of electronic benefits transfer cards. Effective Date: October 1, 2016	HB 105	2/2/2016 - Laid on Table, refer to CS/SB 218			Smith (J)	+ insig.	+ insig.	+ insig.	+ insig.	+ insig.	NO <sup>2</sup>
10/28/2015	Persons Subject to Final Deportation Orders: Prohibits presence within state of persons subject to final deportation orders unless such orders have been stayed pending judicial review. Effective Date: October 1, 2016	SB 118	3/11/2016 Senate - Died in Judiciary	HB 9	3/11/2016 House - Died in Judiciary Committee	Hutson, Trujillo	no impact	no impact	no impact	no impact	no impact	NO <sup>3</sup>
10/28/2015	Self-Defense Protection Act: Designates act "Self-Defense Protection Act"; extends exception to certain mandatory minimum sentences if use or threatened use of force was justifiable under specified provisions to cases other than those involving aggravated assault; revises required written findings. <i>Effective Date: upon becoming a law</i>	HB 135	2/2/2016 House - Laid on Table, refer to CS/SB 228 -HJ 351			Combee	- indet.	- indet.	- indet.	- indet.	- indet.	NO⁴
10/28/2015	Trade Secrets: Includes financial information in provisions prohibiting theft, embezzlement, or unlawful copying of trade secrets; provides penalties; reenacts provisions. <i>Effective Date:</i> <i>October 1</i> , 2016	CS/SB 180	2/25/2016 - Chapter No. 2016-5	CS/HB 55	1/26/2016 House - Laid on Table, refer to CS/SB 180 -HJ 281	Richter, Pilon	+ insig.	+ insig.	+ insig.	+ insig.	+ insig.	YES
10/28/2015	Offenses Committed on Real Estate Agents; Providing for reclassification of specified offenses committed on real estate brokers, broker associates, or sales associates, etc. Effective Date: 10/1/2016	SB 214	3/11/2016 Senate - Died in Appropriations Subcommittee on Criminal and Civil Justice	HB 47	3/11/2016 House - Died on Calendar	Detert, Passidomo	+ insig.	+ insig.	+ insig.	+ insig.	+ insig.	NO
10/28/2015	Offenses Involving Electronic Benefits Transfer Cards; Specifying acts that constitute trafficking in food assistance benefits cards and are subject to criminal penalties; providing criminal penalties, etc. Effective Date: 10/1/2016	CS/SB 218	4/6/2016 - Chapter No. 2016-185			Hutson	+ insig.	+ insig.	+ insig.	+ insig.	+ insig.	YES

KEY: + sig. + mod. + insig.

Summary	of Final Actions 2016 Criminal Justice	Impact Co	onference Bills	+ mod. Ir + insig. Ir U	ncrease of more than 25 prison beds ncrease greater than 10 and less than 25 b ncrease of 10 or fewer beds nquantifiable positive bed impact o Impact on beds	eds - mod. Dec - insig. Dec	crease of more th crease of greater crease of 10 or fe quantifiable nega	than 10 beds ar	ds nd less than 25 b	peds	+ indet. n	ю
		Bill heard		Identical bill	Last Action of identical bill				CJIC Impact			
Conf. Date 10/28/2015	Subject Mandatory Minimum Sentences; Deleting aggravated assault from the list of convictions which carry a minimum term of imprisonment if during the commission of the offense the convicted person possessed a firearm or destructive device; deleting aggravated assault from the list of convictions which carry a minimum term of imprisonment if during the commission of the offense the convicted person possessed a semiautomatic firearm and its high-capacity detachable box magazine or a machine gun, etc. Effective Date: 7/1/2016	in CJIC CS/SB 228	Last Action of bill heard 2/25/2016 - Chapter No. 2016-7			Sponsor H/S Bean	FY 16-17	FY 17-18	FY 18-19	FY 19-20	FY 20-21	Passed? YES
10/28/2015	Terroristic Threats: Provides that person commits crime of terroristic threats if he or she communicates, directly or indirectly, threat to do specified acts; requires person convicted to, in addition to other restitution ordered, pay restitution in an amount equal to cost of evacuation. Effective Date: October 1, 2016	HB 257	3/7/2016 House - Laid on Table, refer to CS/CS/SB 436 -HJ 869			Smith (J)	+ insig.	+ insig.	+ insig.	+ insig.	+ insig.	NO⁵
10/28/2015	Criminal Prosecution of Juveniles: Authorizes additional circumstances for discretionary direct filing of charges against certain juveniles; requires state attorney to consider specified criteria in determining whether to recommend to court that child be transferred for criminal prosecution as adult; requires state attorney to file written explanation if he or she decides to file information against child; authorizes child to request, in writing, certain hearing; requires court to retain jurisdiction of child if child or his or her counsel does not meet certain evidentiary burden of proof. Effective Date: July 1, 2016	SB 282	3/11/2016 Senate - Died in Criminal Justice	HB 239	10/19/2015 House - Withdrawn prior to introduction -HJ 24	Smith (C), Narain	- indet.	- indet.	- indet.	- indet.	- indet.	NO
10/28/2015	Installation of Tracking Devices or Tracking Applications; Revising an exception to a prohibition on the installation of tracking devices or applications to specify that the exception does not apply to the installation of such devices or applications when done through intentionally deceptive means or when done knowingly in the commission of a crime, etc. Effective Date: 7/1/2016	SB 298	3/4/2016 Senate - Laid on Table, refer to CS/HB 151 -SJ 710	HB 151	3/11/2016 Senate - Died on Calendar	Evers, Cortes (B)	no impact	no impact	no impact	no impact	no impact	NO <sup>5</sup>
10/28/2015	Weapons and Firearms; Providing for construction of statutes that implicate the right to bear arms or engage in self-defense; specifying that a law enforcement officer may arrest a person for the unlicensed carrying of a concealed weapon only upon probable cause that such a violation is being committed; providing that a person licensed to carry a concealed firearm or weapon may also openly carry such firearm or weapon; providing that a person or entity who infringes on specified rights of an individual may be subject to liability under specified provisions, etc. Effective Date: Upon becoming a law	CS/SB 300	3/11/2016 Senate - Died in Judiciary	CS/HB 163	3/11/2016 Senate - Died in Criminal Justice	Gaetz (D), Gaetz (M)	- indet.	- indet.	- indet.	- indet.	- indet.	NO <sup>6</sup>
10/28/2015	Crimes Evidencing Prejudice: Provides for enhancement of penalties for offense if commission of offense evidences prejudice based on victim's employment as officer of the court, correctional officer, or as first responder; provides for reporting concerning such offenses. Effective Date: October 1, 2016	HB 309	3/11/2016 House - Died in Justice Appropriations Subcommittee			Porter	+ indet.	+ indet.	+ indet.	+ indet.	+ indet.	NO <sup>7</sup>
10/28/2015	Sentencing in Capital Felonies; Requiring that an advisory sentence of death be made by a unanimous recommendation of the jury after a defendant's conviction or adjudication of guilt for a capital felony or capital drug trafficking felony; requiring the court to instruct the jury that, in order for the jury to recommend to the court that the death penalty be imposed, the jury must find that sufficient aggravating circumstances exist which outweigh the mitigating circumstances found to exist, etc. <i>Effective Date:</i> 7/1/2016	SB 330	3/11/2016 Senate - Died in Criminal Justice	HB 157	3/11/2016 House - Died in Criminal Justice Subcommittee	Altman, Rodriguez (J)	no impact	no impact	no impact	no impact	no impact	NO <sup>8</sup>
10/28/2015	Use or Threatened Use of Defensive Force: Provides legislative findings & intent; provides for retroactive application; specifies that once prima facie claim of self-defense immunity has been raised, burden of proof shall be on party seeking to overcome immunity from criminal prosecution; entitles criminal defendants who successfully claim such immunity to award of specified costs, attorney fees, & related expenses; specifies procedure for reimbursement requests; requires reimbursements to be paid from operating trust fund of state attorney who prosecuted defendant; limits amount of award. Effective Date: upon becoming a law	CS/SB 344	3/11/2016 House - Died in Judiciary Committee	HB 169	1/12/2016 House - Introduced -HJ 19	Bradley, Baxley	- indet.	- indet.	- indet.	- indet.	- indet.	NO <sup>9</sup>

KEY:	Increase of more than 25 prison beds	- sig.	Decrease o
+ sig.	Increase greater than 10 and less than 25 beds	- mod.	Decrease o
+ mod.	Increase of 10 or fewer beds	- insig.	Decrease o
+ insig.	Unquantifiable positive bed impact	- indet	Unquantifia
impact	No Impact on beds		

ise of more than 25 prison beds ise of greater than 10 beds and less than 25 beds ise of 10 or fewer beds infiable negative bed impact

+ indet. no

				Identical bill	Last Action of identical bill		CJIC Impact					
Conf. Date 10/28/2015	Subject Transmission of Pornography: Revises terminology; provides that each act of sending or delivering child pornography is separate offense; reenacts provisions. Effective Date: October 1, 2016	IN CJIC	Last Action of bill heard 3/11/2016 House - Died in Judiciary Committee			Sponsor H/S Kerner	FY 16-17 + indet.	FY 17-18 + indet.	FY 18-19 + indet.	FY 19-20 + indet.	FY 20-21 + indet.	Passed?
10/28/2015	Violation of an Injunction for Protection; Providing enhanced criminal penalties for a third or subsequent violation of an injunction for protection against specified acts of violence or a foreign protection order issued under specified provisions, etc. Effective Date: 10/1/2016	SB 380	4/6/2016 - Chapter No. 2016-187	HB 101	3/8/2016 House - Laid on Table, refer to CS/SB 380 -HJ 925	Abruzzo, Rodriguez (J)	+ indet.	YES <sup>11</sup>				
10/28/2015	Landlords and Tenants; Providing criminal penalties for specified prohibited practices by a landlord relating to maintenance of the premises, retailatory conduct, and other protections, etc. <i>Effective</i> <i>Date:</i> 10/1/2016	SB 474	3/11/2016 Senate - Died in Criminal Justice	HB 53	3/11/2016 House - Died in Criminal Justice Subcommittee	Braynon, Campbell	+ insig.	NO				
10/28/2015	Slungshot: Deletes provisions prohibiting manufacture or sale of instrument or weapon usually known as slungshot; revises definition of term "concealed weapon" to delete inclusion of slungshot; deletes provision prohibiting dealer in arms from selling or transferring slungshot to minor. <i>Effective Date: upon becoming</i> a law	SB 612	3/3/2016 Senate - Laid on Table, refer to HB 4009 -SJ 623	HB 4009	3/24/2016 - Chapter No. 2016-106	Hays, Combee	- insig.	YES				
10/28/2015	Death Penalty: Deletes provisions providing for death penalty for capital felonies; deletes associated provisions, including provisions relating to representation in death penalty cases, capital collateral representation, jurors in capital cases, prohibiting imposition of death sentence on defendant with mental retardation, determination of whether to impose sentence of death or life imprisonment for capital felony or capital drug trafficking felony, issuance of warrant of execution, stay of execution of death sentence, proceedings when person under sentence of death appears to be insane, proceedings when person under sentence of death sentence, proceedings when person under sentence of death appears to be pregnant, grounds for death warrant, execution of death sentence, prohibition against reduction of death sentence as result of determination that method of execution is unconstitutional, sentencing orders in capital cases, regulation of execution, transfer to state prison for safekeeping before death warrant issued, return of warrant of execution issued by Governor, sentence of death unexecuted for unjustifiable reasons, & return of warrant of execution issued by Supreme Court. <i>Effective Date:</i> <i>July</i> 1, 2016	HB 4015	3/11/2016 House - Died in Criminal Justice Subcommittee			Rehwinkel Vasilinda	no impact	NO <sup>12</sup>				
1/5/2016	Reentry into State by Certain Persons: Prohibits entry to, or presence within, the state of persons denied admission, excluded, deported, or removed unless U.S. Attorney General consents to admission or federal law does not require advance consent. Effective Date: October 1, 2016	CS/HB 9	3/11/2016 House - Died in Judiciary Committee			Trujillo, Santiago	no impact	NO <sup>13</sup>				
1/5/2016	Electronic Monitoring Devices: Prohibits person from removing, destroying, altering, tampering with, damaging, or circumventing operation of electronic monitoring device being worn or used pursuant to court order or order by Commission on Offender Review; prohibits request or solicitation of person to perform such act; provides criminal penalties; specifies that DOC may electronically monitor offender sentenced to community control when court has imposed electronic monitoring as condition of community control. Effective Date: October 1, 2016	CS/HB 75	3/9/2016 - Chapter No. 2016-15			Torres, Plakon, Watson (C)	+ insig.	YES				
1/5/2016	Public Assistance Fraud: Specifies acts that constitute trafficking in food assistance benefits; prohibits specified acts relating to possession & sale of electronic benefit transfer cards for food assistance benefits issued to other persons; removes reference to s. 414.39(2), F.S., relating to unauthorized use, possession, forgery, or alteration of certain food assistance program & Medicaid identification, from offense severity ranking chart; reenacts provisions. Effective Date: October 1, 2016	CS/HB 105	2/2/2016 House - Laid on Table, refer to CS/SB 218 -HJ 340			Smith (J), Baxley, Harrell, Pilon, Van Zant	+ insig.	+ insig.	+ insig.	+ insig.	+ insig.	NO

Summary of Final Actions 2016 Criminal Justice Impact Conference Bills				KEY:       + sig.       Increase of more than 25 prison beds       - sig.       Decrease of more than 25 prison beds         + mod.       Increase greater than 10 and less than 25 beds       - mod.       Decrease of greater than 10 beds and less than 25 beds         + insig.       Increase of 10 or fewer beds       - insig.       Decrease of 10 or fewer beds       + indet.         Unquantifiable positive bed impact       - indet       Unquantifiable negative bed impact       no         impact       No Impact on beds       - indet       Unquantifiable negative bed impact       no								0
Conf. Date	Subject	Bill heard in CJIC	Last Action of bill heard	Identical bill	Last Action of identical bill	Sponsor H/S	FY 16-17	FY 17-18	CJIC Impact FY 18-19	FY 19-20	FY 20-21	Passed?
1/5/2016	Juvenile Justice: Revises circumstances when state attorney may file information when child of certain age range commits or attempts to commit specified crimes; removes requirement that state attorney file information; prohibits transfer of child based on child's competency; requires DJJ to collect specified data; provides specified sanctions to which juvenile may be sentenced; prohibits sentence from exceeding maximum adult term; revises criteria in determining whether to impose juvenile or adult sanctions; requires adult court to enter order including specific findings of fact & reasons for its decision; requires court to consider reports; revises how child may be sanctioned; removes requirement to impose adult sanctions; requires court to explain basis for imposing adult sanctions; revises when juvenile sanctions may be imposed. <i>Effective Date: July 1, 2016</i>	CS/HB 129	3/11/2016 House - Died in Justice Appropriations Subcommittee			Edwards, Campbell, Lee Jr. (L), Narain, Rouson	- indet.	- indet.	- indet.	- indet.	- indet.	NO
1/5/2016	Mandatory Minimum Sentences: Removes aggravated assault from lists of convictions that carry minimum term of imprisonment in certain circumstances; removes provision prohibiting court from imposing mandatory minimum sentence for conviction for aggravated assault if court makes specified written findings; reenacts provisions. Effective Date: July 1, 2016	CS/HB 135	2/2/2016 House - Laid on Table, refer to CS/SB 228 -HJ 351			Combee, Edwards, Baxley, Costello, Drak e, Rouson, Van Zant	- indet.	- indet.	- indet.	- indet.	- indet.	NO
1/5/2016	Offenses by Illegal Immigrants; Requiring specified offenses to be reclassified if committed by an illegal immigrant; specifying the reclassification of these offenses and enhancement of the level of the ranking for purposes of sentencing, etc. <i>Effective Date</i> : 7/1/2016	SB 150	3/11/2016 Senate - Died in Criminal Justice			Hutson	+ indet.	+ indet.	+ indet.	+ indet.	+ indet.	NO
1/5/2016	Terroristic Threats: Provides that person commits crime of terroristic threats if he or she threatens to commit crime of violence; provides criminal penalties; requires payment of restitution. Effective Date: July 1, 2016	CS/HB 257	3/7/2016 House - Laid on Table, refer to CS/CS/SB 436 -HJ 869			Smith (J), Baxley, Peters, Pilon, Spano, Van Zant	+ insig.	+ insig.	+ insig.	+ insig.	+ insig.	YES <sup>14</sup>
1/5/2016	Juvenile Justice; Revising the circumstances under which a state attorney may file an information when a child of a certain age range commits or attempts to commit specified crimes; revising the crimes and the age of a child who is subject to the jurisdiction of a circuit court; requiring the adult court to render an order including specific findings of fact and the reasons for its decision; removing a provision that requires a court to impose adult sanctions under certain circumstances, etc. <i>Effective Date: 7/12/2016</i>	SB 314	3/11/2016 House - Died in Messages			Diaz de la Portilla	- indet.	- indet.	- indet.	- indet.	- indet.	NO
1/5/2016	Pornography: Revises definitions; revises terminology to provide for separate offenses of computer pornography under certain circumstances; reenacts provisions. <i>Effective Date: October 1</i> , 2016	CS/HB 365	3/11/2016 House - Died in Judiciary Committee			Kerner, Watson (C)	+ indet.	+ indet.	+ indet.	+ indet.	+ indet.	NO
1/5/2016	Controlled Substances: Provides minimum mandatory term of imprisonment for specified violations committed in dwelling; creates offense of trafficking in synthetic drugs; provides specified offenses involving 250 grams or more of specified controlled substances; provides specified minimum terms of imprisonment & fines based on quantity involved in offense; adds specified trafficking provisions to offense severity ranking chart of Criminal Punishment Code; reenacts provisions. <i>Effective Date: October 1</i> , 2016	CS/HB 385	3/11/2016 House - Died in Justice Appropriations Subcommittee			Porter, Baxley, Burgess, Van Zant	+ sig.	+ sig.	+ sig.	+ sig.	+ sig.	NO
1/5/2016	Human Trafficking: Includes human trafficking as predicate offense for felony murder; prohibits permanently branding, or directing permanent branding, of victim of human trafficking; provides that licensed massage therapist may not receive new or renewal license if applicant is convicted of certain prostitution offenses in conjunction with massage establishment; provides that license if specified persons connected with it are convicted of certain prostitution offenses in conjunction with massage establishment; provides that minors may not be charged with specified prostitution offenses; requires person convicted of specified racketeering offenses to register as sexual predator or sexual offender; reenacts provisions. <i>Effective Date: October 1,</i> 2016 First degree murder when an unlawful killing is committed by a	CS/HB 545	3/9/2016 - Chapter No. 2016-24			Spano, Diaz (M), Hill, Van Zant	+ insig.	+ insig.	+ insig.	+ insig.	+ insig.	NO <sup>15</sup>

Summary	of Final Actions 2016 Criminal Justice	Impact Co	onference Bills	+ mõd. In + insig. In U	crease of more than 25 prison beds crease greater than 10 and less than 25 b crease of 10 or fewer beds nquantifiable positive bed impact o Impact on beds	eds - mod. Dec - insig. Dec	crease of greate crease of 10 or f	han 25 prison be r than 10 beds a ewer beds ative bed impact	nd less than 25	beds	+ indet.	no
		Bill heard					Γ		CJIC Impact	ł		
Conf. Date	Subject	in CJIC	Last Action of bill heard	Identical bill	Last Action of identical bill	Sponsor H/S	FY 16-17	FY 17-18	FY 18-19	FY 19-20	FY 20-21	Passed?
	Person can only be convicted of branding a victim of human											
	trafficking if it is for the purpose of committing or facilitating an						- insig.	- insig.	- insig.	- insig.	- insig.	
	offense of human trafficking Reclassification to increased degree of felony if person causes											
	great bodily harm, permanent disability, or permanent						+ insig.	+ insig.	+ insig.	+ insig.	+ insig.	
	disfigurement						·				·	
	Increasing the current 1st degree misdemeanor to an unranked, 3rd degree felony for a second or subsequent violation of renting space to be used for lewdness, assignation, or prostitution						+ insig.	+ insig.	+ insig.	+ insig.	+ insig.	
	Reclassifying the 2nd degree misdemeanor offense as an											
	unranked, 3rd degree felony if the place, structure, building, or conveyance that is owned, established, maintained, or operated						+ insig.	+ insig.	+ insig.	+ insig.	+ insig.	
	for prostitution is a massage establishment						Ū.	Ū		Ū	0	
	Increasing the age to 18 years of age or older for someone to be											
	charged with the offense of offering to commit, or to commit, or to						- insig.	- insig.	- insig.	- insig.	- insig.	
	engage in, prostitution, lewdness, or assignation											
	Adds racketeeringto the qualifying offenses for sexual offender and sexual predator if the court has made written findings that the											
	racketeering activity involved at least one sexual offense included						+ insig.	+ insig.	+ insig.	+ insig.	+ insig.	
	in the definition of sexual predator or sexual offender or the						_	_	-	_		
	offense involved sexual intent or motive											
1/5/2016	Mental Health Services in the Criminal Justice System: Expands eligibility for military veterans & servicemembers for certain programs; authorizes creation of mental health court programs; authorizes county court to order conditional release of defendant for outpatient care & treatment; requires Forensic Hospital Diversion Pilot Program in specified judicial circuits; provides for courts to order certain defendants on probation or community control to postadjudicatory mental health court programs; expands eligibility requirements for certain pretrial intervention programs; provides eligibility of misdemeanor defendants for misdemeanor pretrial mental health court programs; authorizes pretrial mental health court programs for certain juvenile offenders. Effective Date: July 1, 2016	CS/SB 604	3/8/2016 Senate - Laid on Table, refer to CS/CS/CS/HB 439 -SJ 834	CS/HB 439	3/28/2016 - Chapter No. 2016-127	Diaz de la Portilla , McBurney, Kerner	- indet.	- indet.	- indet.	- indet.	- indet.	YES
1/5/2016	Cannabis: Removes cannabis from schedule of controlled substances; conforms provisions. Effective Date: July 1, 2016	SB 616	3/11/2016 Senate - Died in Regulated Industries	HB 4021	3/11/2016 House - Died in Criminal Justice Subcommittee	<i>Bullard</i> , Rehwinkel Vasilinda, Berman	-188	-376	-445	-475	-485	NO
1/5/2016	Controlled Substances; Requiring a mandatory minimum term of imprisonment for specified violations committed in a dwelling; creating the offense of trafficking in synthetic drugs; providing specified offenses involving 250 grams or more of specified controlled substances; requiring specified mandatory minimum terms of imprisonment and fines based on the quantity involved in the offense, etc. Effective Date: 10/1/2016	SB 640	3/11/2016 Senate - Died in Criminal Justice			Grimsley	+ sig.	+ sig.	+ sig.	+ sig.	+ sig.	NO
1/5/2016	Reimbursement of Assessments: Prohibits agent or attorney representing claimant from directly or indirectly requesting, receiving, or obtaining reimbursement from claimant for assessments charged to agent or attorney by U.S. Department of Veterans Affairs; provides penalties. <i>Effective Date: July 1</i> , 2016	HB 821	4/14/2016 - Chapter No. 2016-228			Rooney	+ insig.	+ insig.	+ insig.	+ insig.	+ insig.	YES <sup>16</sup>
1/5/2016	Fraudulent Activities Associated with Payment Systems: Revises felony classification for unlawful conveyance of fuel; reduces number of counterfeit credit cards that person can be in possession of to qualify as unlawful; ranks offenses. <i>Effective</i> <i>Date: October 1, 2016</i>	SB 912	4/1/2016 - Chapter No. 2016-173	HB 761*	3/7/2016 House - Laid on Table, refer to CS/CS/CS/SB 912 -HJ 869	Flores , Young, Diaz (M)	+ insig.	+ insig.	+ insig.	+ insig.	+ insig.	YES <sup>17</sup>

Summary	of Final Actions 2016 Criminal Justice	Impact Co	onference Bills	+ insig. Ir	ncrease of more than 25 prison beds ncrease greater than 10 and less than 25 b ncrease of 10 or fewer beds Inquantifiable positive bed impact lo Impact on beds	- insig. Dec	crease of greate crease of 10 or f	han 25 prison be r than 10 beds a ewer beds ative bed impact	nd less than 25 b	peds	+ indet. r	10
		Bill heard		Identical bill	Last Action of identical bill				CJIC Impact			
Conf. Date	Subject	in CJIC	Last Action of bill heard			Sponsor H/S	FY 16-17	FY 17-18	FY 18-19	FY 19-20	FY 20-21	Passed?
1/5/2016	Child Pornography: Repeals existing provisions relating to sexual performance by child; prohibits person from using child in sexual performance; prohibits person from promoting sexual performance by child; prohibits person from possessing with intent to promote child pornography; prohibits person from knowingly possessing, controlling, or intentionally viewing child pornography; requires certain conditions of supervision be imposed on certain offenders; prohibits certain offenders from being placed on administrative probation; provides that each act of transmitting child pornography is separate offense; conforms provisions; reenacts provisions. <i>Effective Date: October 1, 2016</i>	HB 7055	3/11/2016 House - Died in Judiciary Committee			Spano	+ indet.	+ indet.	+ indet.	+ indet.	+ indet.	NO
1/29/2016	Mental or Physical Disabilities; Citing this act as "Carl's Law"; deleting enhanced penalties for crimes evidencing prejudice based on mental or physical disability; deleting the definition of the term "mental or physical disability"; defining the term "mental or physical disability"; creating enhanced penalties for crimes evidencing prejudice based on mental or physical disability, etc. <i>Effective</i> <i>Date:</i> 10/1/2016	SB 356	3/4/2016 Senate - Laid on Table, refer to HB 387 -SJ 657	HB 387	3/24/2016 - Chapter No. 2016-81	Hutson , <b>Stevenson</b>	no impact	no impact	no impact	no impact	no impact	YES
1/29/2016	Law Enforcement Officer Body Cameras; Requiring a law enforcement agency that authorizes its law enforcement officers to wear body cameras to establish policies and procedures addressing the proper use, maintenance, and storage of body cameras and the data recorded by body cameras; requiring such policies and procedures to include specified information; requiring that data recorded by body cameras be retained in accordance with specified requirements, etc. Effective Date: Upon becoming a law	SB 418	3/4/2016 Senate - Laid on Table, refer to HB 93 -SJ 665	HB 93	3/24/2016 - Chapter No. 2016-76	Smith, <b>Jones (S)</b>	- insig.	- insig.	- insig.	- insig.	- insig.	YES
1/29/2016	Viatical Settlements: Revises provisions concerning viatical settlement providers; adds act that warrants imposition of administrative penalties against viatical settlement provider licensees; specifies procedures, authorized acts, & prohibited acts related to execution of viatical settlement contracts; provides criminal penalties for violation of such prohibitions; specifies authorized & prohibited acts by insurers related to viatical settlement providers; provides that certain agreements & transactions relating to stranger-originated life insurance practices are void & unenforceable. <i>Effective Date: July 1, 2016</i>	CS/HB 445	3/11/2016 House - Died on Calendar			Stark, Roberson	+ insig.	+ insig.	+ insig.	+ insig.	+ insig.	NO
1/29/2016	Sexual Predators; Providing criminal penalties for convicted sexual predators who use or operate a drone to view or record an image of a minor under certain circumstances, etc. Effective Date: 10/1/2016	SB 510	3/11/2016 Senate - Died in Criminal Justice	HB 1301*	3/11/2016 House - Died in Judiciary Committee	Hukill, Metz	+ insig.	+ insig.	+ insig.	+ insig.	+ insig.	NO <sup>18</sup>
1/29/2016	Crimes Evidencing Prejudice; Providing for the enhancement of penalties for an offense if the commission of the offense evidences prejudice based on the victim's employment as an officer of the court, a correctional officer, or as a first responder; providing for reporting concerning such offenses, etc. <i>Effective Date:</i> 10/1/2016	SB 652	3/11/2016 Senate - Died in Criminal Justice			Dean	+ indet.	+ indet.	+ indet.	+ indet.	+ indet.	NO
1/29/2016	Theft; Increasing the minimum monetary value that must be attributed to certain property for the theft of such property to reach the threshold for prosecution as a felony of the third degree or a misdemeanor of the first degree, under specified circumstances; authorizing a state attorney to establish a retail theft diversion program for the purpose of diverting offenders from criminal prosecution if the offender meets certain criteria, etc. <i>Effective</i> <i>Date:</i> 7/1/2016	SB 714	3/11/2016 Senate - Died in Criminal Justice	HB 1145*	3/11/2016 House - Died in Criminal Justice Subcommittee	Joyner, Stafford	-sig.	-sig.	-sig.	-sig.	-sig.	NO
1/29/2016	Corrections: Revises method of appointment for Secretary of Corrections; creates Florida Corrections Commission; revises definition of 'victim injury' by removing prohibition on assessing certain victim injury sentence points for sexual misconduct by an employee of DOC or private correctional facility; expands DOC's security review committee functions; revises provisions relating to use of force; revises reporting requirements; requires DOC to measure recidivism; revises provisions relating to trust funds; prohibits purchase of weight-training equipment; requires DOC to consider needs of inmates over 50 years of age; allows inmate & others to hire & pay for an independent medical evaluation; specifies purpose for outside evaluations; expands eligibility for conditional medical release. Effective Date: July 1, 2016	НВ 755	3/11/2016 House - Died in Criminal Justice Subcommittee			Bracy	-sig.	-sig.	-sig.	-sig.	-sig.	NO

1/29/2016

				+ sig. + mod. + insig. impact	Increase of more than 25 prison beds Increase greater than 10 and less than 25 b Increase of 10 or fewer beds Unquantifiable positive bed impact No Impact on beds	eds - mod. Der - insig. Der	crease of more the crease of greate crease of greate crease of 10 or frequentifiable negation of the crease of the	r than 10 beds a ewer beds	nd less than 25 l	beds	+ indet. n	10
		Bill heard				1	T		CJIC Impact	t		
Conf. Date	Subject	in CJIC	Last Action of bill heard	Identical bill	Last Action of identical bill	Sponsor H/S	FY 16-17	FY 17-18	FY 18-19	FY 19-20	FY 20-21	Passed
	Include victim injury points in calculating sentencing score.						+ insig.	+ insig.	+ insig.	+ insig.	+ insig.	
	Educational Attainment Gain Time						-126	-66	-66	-66	-66	
	Employees of private providers employees to 3rd degree felony for neglect.						+ insig.	+ insig.	+ insig.	+ insig.	+ insig.	
	Expands conditional release to include elderly and infirm inmates. Human Trafficking; Providing that a licensed massage						-sig.	-sig.	-sig.	-sig.	-sig.	
1/29/2016	establishment may not receive a new or renewal license if specified persons connected with it are convicted of renting space to be used for lewdness, assignation, or prostitution; eliminating coercion as an element of certain human trafficking offenses; providing that minors may not be charged with specified prostitution offenses; requiring a person convicted of specified racketeering offenses to register as a sexual predator or sexual offender under certain circumstances, etc. <i>Effective Date:</i> 10/1/2016	CS/SB 784	2/24/2016 Senate - Laid on Table, refer to CS/CS/HB 545 -SJ 487	CS/CS/HB 545*	3/9/2016 - Chapter No. 2016-24	Florøs, <b>Spano</b>	+ insig.	+ insig.	+ insig.	+ insig.	+ insig.	YES
	Unlawful killing commited committed by person engaged in human trafficking classified as frist degree murder.						+ insig.	+ insig.	+ insig.	+ insig.	+ insig.	
	Conviction of branding a victim of human trafficking limited to purpose of commiting an offense of human trafficking.	1					- insig.	- insig.	- insig.	- insig.	- insig.	
	Reclassifies degree of felony for causing great bodily harm during human trafficking.						+ insig.	+ insig.	+ insig.	+ insig.	+ insig.	
	Repeat offense for renting space to be used lewdness or prostitution becomes 3rd degree felony.						+ insig.	+ insig.	+ insig.	+ insig.	+ insig.	
	Repeat offense prostitution at licensed message establishment.						+ insig.	+ insig.	+ insig.	+ insig.	+ insig.	
	limits prostitution charges to persons above age of 18.						- insig.	- insig.	- insig.	- insig.	- insig.	
	Adds racketeering to qualifying offenses for sexual predator or sexual offender.						+ insig.	+ insig.	+ insig.	+ insig.	+ insig.	
1/29/2016	Advertisement of Vehicle and Vessel Purchasing: Requires motor vehicle dealer or secondary metals recycler who advertises purchase of vehicles or vessels to display license or registration number on sign or advertisement; prohibits unlicensed motor vehicle dealer or unregistered secondary metals recycler from dispatching wrecker or tow truck in response to advertisement for purchase of vehicle or vessel; provides for impoundment of wrecker or tow truck; provides fines & penalties. Effective Date: July 1, 2016	HB 1091	3/11/2016 House - Died in Justice Appropriations Subcommittee			Cortes	+ insig.	+ insig.	+ insig.	+ insig.	+ insig.	NO <sup>19</sup>
1/29/2016	Criminal Offenders: Authorizes sheriffs to assess fees for registering & reregistering specified types of offenders subject to registration requirements; specifies maximum fees; provides requirements for use of fees; provides for relocation of registrants; creates designation of "serious sexual felony offender"; provides additional mandatory term of imprisonment for specified offenses committed by such offenders; requires persons convicted of specified prostitution-related offense to register as sexual offenders; prohibits failure to pay required fees; provides additional conditions to sex offender probation & community control for certain offenders; acting that such conditions do not need to be pronounced orally at time of sentencing; provides that such conditions may be applied to other relevant offenders; requires supervision by DOC officers who have specified training & limited caseloads. Effective Date: October 1, 2016 Ten year mandatory prison sentence for certain offenses.	HB 1179	3/11/2016 House - Died in Justice Appropriations Subcommittee			Raulerson, Spano	+sig.	+sig.	+sig. 3	+sig.	+sig. 17	NO <sup>20</sup>
	Increased penalties for forcing or coercing another to become a						+ insig.	+ insig.	+ insig.	+ insig.	+ insig.	
	prostitute.						+ insig.	+ insig.	+ 1151g.	+ insig.	+ 1151g.	ļ
	Expands pool of those required to register as sex offender to those convicted of forcing or coercing another to become prostitute.						+ indet.	+ indet.	+ indet.	+ indet.	+ indet.	

KEY: + sig.

Increase of more than 25 prison beds

- sig.

Decrease of more than 25 prison beds

prostitute.					+ insig.					
Expands pool of those required to register as sex offender to those convicted of forcing or coercing another to become prostitute.					+ indet.					
Controlled Substances; Scheduling Mitragynine and 7- Hydroxymitragynine, constituents of Kratom, in a schedule of controlled substances; providing an exception from scheduling for any drug product approved by the United States Food and Drug Administration which contains Mitragynine or 7- Hydroxymitragynine, etc. Effective Date: 10/1/2016	SB 1182	3/11/2016 Senate - Died in Appropriations Subcommittee on Criminal and Civil Justice		Latvala (J)	no impact	no impact	no impact	no impact	no impact	NO <sup>21</sup>

Summary	of Final Actions 2016 Criminal Justice	Impact C	onference Bills	+ mõd. In + insig. In U	crease of more than 25 prison beds crease greater than 10 and less than 25 be crease of 10 or fewer beds nquantifiable positive bed impact o Impact on beds	eds - mod. Der - insig. Der	crease of more th crease of greater crease of 10 or fo quantifiable nega	r than 10 beds a ewer beds	nd less than 25 l	peds	+ indet. r	10
		Bill heard		Identical bill	Last Action of identical bill				CJIC Impact			
Conf. Date 1/29/2016	Subject Violations of Apportionment Standards: Provides that legislator who offers, or participates in creation of, apportionment plan in violation of constitutional standards for establishing congressional or legislative district boundaries may be subject to penalties; specifies methods for aggrieved party to file complaint; provides criminal penalties for legislator who in bad faith or with malice	IN CJIC	Last Action of bill heard 3/11/2016 House - Died in Government Operations Subcommittee			Sponsor H/S	FY 16-17 no impact	FY 17-18 no impact	FY 18-19 no impact	FY 19-20 no impact	FY 20-21	Passed?
1/29/2016	offers, or participates in creation of, apportionment plan in violation of standards. Effective Date: July 1, 2016 Reemployment Assistance Fraud; Citing this act as the "Department of Economic Opportunity Cybercrime Prevention Act"; authorizing the Department of Economic Opportunity to 4 employ law enforcement officers to investigate violations of ch. 443, F.S.; providing for disqualification from eligibility for reemployment benefits for a specified period of time determined by the number of incidents of false or fraudulent representation and date of repayment of certain overpayments, etc. Effective Date: Upon becoming a law	SB 1216	3/11/2016 Senate - Died in Appropriations	HB 1017	3/11/2016 Senate - Died in Commerce and Tourism	Stargel, La Rosa	+ insig.	+ insig.	+ insig.	+ insig.	+ insig.	NO
1/29/2016	Sentencing; Authorizing persons convicted of a specified trafficking violation to receive a sentence that departs from the mandatory minimum under certain circumstances; specifying who may move for such a departure, etc. Effective Date: 7/1/2016	SB 1224	3/11/2016 Senate - Died in Criminal Justice	HB 797	3/11/2016 House - Died in Criminal Justice Subcommittee	Garcia , Edwards	- indet.	- indet.	- indet.	- indet.	- indet.	NO
1/29/2016	Alternative Sanctioning; Authorizing the chief judge of each judicial circuit, in consultation with specified entities, to establish an alternative sanctioning program; authorizing an offender who allegedly committed a technical violation of supervision to waive participation in or elect to participate in the program, admit to the violation, agree to comply with the recommended sanction, and agree to waive certain rights; authorizing the court to impose the recommended sanction or direct the Department of Corrections to submit a violation report, affidavit, and warrant to the court; specifying that an offender's participation in an alternative sanctioning program is voluntary, etc. <i>Effective Date: 7/1/2016</i>	SB 1256	3/4/2016 Senate - Laid on Table, refer to CS/HB 1149 -SJ 707	CS/HB 1149	3/24/2016 - Chapter No. 2016-100	Brandes , <b>Spano</b>	- indet.	- indet.	- indet.	- indet.	- indet.	YES
1/29/2016	Offenses Involving Minors and Vulnerable Persons; increasing the maximum age at which a victim or witness may be allowed to testify via closed circuit television rather than in a courtroom in certain circumstances; including human trafficking as an underlying felony offense to support a felony murder conviction; providing increased criminal penalties for human trafficking offenses if the victim suffers great bodily harm, permanent disability, or permanent disfigurement, etc. <i>Effective Date: 7/1/2016</i> Adds human trafficking to first, second, and third degree murder	SB 1294	4/6/2016 - Chapter No. 2016-199	HB 1367*	3/11/2016 House - Died in Criminal Justice Subcommittee	Grimsley, Nunez	+ insig.	+ insig.	+ insig.	+ insig.	+ insig.	YES <sup>23</sup>
	for unlawful killing. 1st degree felony created for human trafficking offense causing						+ insig.	+ insig.	+ insig.	+ insig.	+ insig.	<b> </b>
	great bodily harm. Limits conviction for branding victim to purposes of committing	ļ					+ insig.	+ insig.	+ insig.	+ insig.	+ insig.	<b> </b>
1/29/2016	Abuse of a Parent; Defining the terms "child" and "parent" for purposes of the crimes of abuse of a parent, aggravated abuse of a parent, exploitation of a parent's assets, and emotional abuse of a parent; authorizing alternative sentencing under certain circumstances; requiring the reporting of the abuse of a parent or exploitation of a parent's assets to the central abuse hotline of the Department of Children and Families, etc. <i>Effective Date:</i> 10/1/2016	SB 1296	3/11/2016 Senate - Died in Children, Families, and Elder Affairs	HB 1137	3/11/2016 House - Died in Criminal Justice Subcommittee	Thompson , <b>Torres</b>	- insig. + insig.	- insig. + insig.	- insig. + insig.	- insig. + insig.	- insig. + insig.	NO
1/29/2016	Agriculture; Providing sole authority to regulate the burning of agricultural crops on certain lands to the Department of Agriculture and Consumer Services; preempting regulatory authority over commercial feed and feedstuff to the department; providing penalties for certain handling of plant pests without a special permit from the Division of Plant Industry within the department, etc. Effective Date: 7/1/2016	CS/SB 1310	3/4/2016 Senate - Laid on Table, refer to CS/CS/HB 749 -SJ 665	CS/HB 749	3/24/2016 - Chapter No. 2016-88	Hutson , <b>Raburn</b>	+ insig.	+ insig.	+ insig.	+ insig.	+ insig.	YES

Summary of Final Actions 2016 Criminal Justice		al Actions 2016 Criminal Justice Impact Conference Bills		KEY: + sig. + mod. + insig. impact	<ul> <li>sig. Decrease of more than 25 prison beds</li> <li>beds - mod. Decrease of greater than 10 beds and less than 25 beds</li> <li>insig. Decrease of 10 or fewer beds</li> <li>indet Unquantifiable negative bed impact</li> </ul>							
		Bill heard		Identical bill	Last Action of identical bill		1		CJIC Impact			
Conf. Date	Subject	in CJIC	Last Action of bill heard	Identical bill	Last Action of Identical bill	Sponsor H/S	FY 16-17	FY 17-18	FY 18-19	FY 19-20	FY 20-21	Passed?
1/29/2016	<b>Crustaceans</b> ; Specifying that for violations related to stone crab traps which involve fewer than 100 traps, each untagged trap may be charged as a separate count; specifying that for violations related to undersized spiny lobsters in which fewer than 100 lobsters are involved, each undersized lobster may be charged as a separate count, etc. <i>Effective Date: 10/1/2016</i>	SB 1470	4/8/2016 - Chapter No. 2016-208	HB 1227	3/7/2016 House - Laid on Table, refer to CS/SB 1470 -HJ 888	Latvala (J), Raschein	+ indet.	+ indet.	+ indet.	+ indet.	+ indet.	YES <sup>24</sup>
1/29/2016	Firearm Violence; Increasing criminal penalties for violations involving possession of a firearm or ammunition when a person is subject to a specified injunction; providing for temporary custody of firearms by a law enforcement officer at the scene of a domestic violence incident; providing for return of firearms after a specified period, etc. <i>Effective Date: 7/1/2016</i>	SB 1476	3/11/2016 Senate - Died in Criminal Justice	HB 1167	3/11/2016 House - Died in Criminal Justice Subcommittee	Sobel, Berman	+mod.	+mod.	+mod.	+mod.	+mod.	NO
1/29/2016	Illicit Drugs; Revising the circumstances under which the Division of Alcoholic Beverages and Tobacco of the Department of Business and Professional Regulation may revoke or suspend a person's license; requiring the division to suspend the license of an establishment licensed under the Beverage Law under certain circumstances, etc. <i>Effective Date:</i> 7/1/2016	SB 1528	3/3/2016 Senate - Laid on Table, refer to CS/CS/HB 1347 -SJ 598	HB 1347	3/24/2016 - Chapter No. 2016-105	Simpson, Ingram	+ indet.	+ indet.	+ indet.	+ indet.	+ indet.	YES
1/29/2016	Sexual Offenders; Revising the criteria for a felony offense for which an offender is designated as a sexual predator; revising the criteria for loitering or prowling by certain offenders; modifying the list of offenses for which a sexual offender or sexual predator must be considered by the department for removal from registration requirements; revising the information that the Department of Law Enforcement is required to provide about a sexual offender upon his or her release from incarceration, etc. <i>Effective Date:</i> 10/1/2016	SB 1662	3/4/2016 Senate - Laid on Table, refer to CS/HB 1333 -SJ 703	HB 1333*	3/24/2016 - Chapter No. 2016-104	Bradley , Baxley	+ indet.	+ indet.	+ indet.	+ indet.	+ indet.	YES
1/29/2016	Abortion; Creating the "Florida for Life Act"; prohibiting inducing an abortion or performing, attempting to perform, or assisting in an induced abortion; prohibiting operation of any facility, business, or service for the purpose of providing induced abortion services; requiring the Office of Adoption and Child Protection to create and manage a statewide list of attorneys providing volunteer adoption services for women and minors with unwanted pregnancies who would have selected abortion, if lawful, rather than adoption, etc. Effective Date: 7/1/2016	SB 1718	3/11/2016 Senate - Died in Health Policy	HB 865	3/11/2016 House - Died in Justice Appropriations Subcommittee	Evers , Van Zant	+sig.	+sig.	+sig.	+sig.	+sig.	NO
1/29/2016	Criminal Justice: Aamends multiple statutes. First, it amends s. 775.082, F.S., diverting from prison specific offenders convicted of possession of a controlled substance. If sentencing points are 60 or fewer, the court must sentence the offender to a nonstate prison sanction unless the court makes written findings that a nonstate prison sanction could present a danger to the public. The fiscal handout assumes that 50% of eligible inmates will be diverted. Effective Date: October 1, 2016	SB Draft 591- 01710C-16	3/11/2016 Senate - Died in Appropriations Subcommittee on Criminal and Civil Justice			Flores , <b>Spano</b>	-sig.	-sig.	-sig.	-sig.	-sig.	NO <sup>25</sup>
	Nonstate prison sanction for posession of a controlled substance.						-146	-563	-812	-934	-989	
	Permits defendant to request sentencing court depart from mandatory term of imprisonment.						- indet.	- indet.	- indet.	- indet.	- indet.	

-sig.

-188

- insig.

- indet.

- indet.

-701

-sig.

-752

- insig.

- indet.

- indet.

-3143

-sig.

-1181

- insig.

- indet.

- indet.

-5432

-sig.

-1438

- insig.

- indet.

- indet.

-6921

-sig.

-1592

- insig.

- indet.

- indet.

-7772

Nonstate prison sanction for certain nonviolent second degree felonies. Lowering penalties for posession of cannibis. Allows judge to reduce sentence based on defendant requiring specialized treatment for addiction. Requires court to place certain defendants into drug court program. Incentive gain time.

\* Identical bill also requested to be heard in Criminal Justice Impact Conference

mandatory term of imprisonment.

<sup>1</sup> CS/HB 75 also received an estimated impact. Since the Criminal Justice Impact Conference did meet for CS/HB 75, HB 75 is recorded as Chapter No. 2016-15, but not as passed.

<sup>2</sup> CS/HB 105 also received an estimated impact.

<sup>3</sup> Impact expected outside of forecast window. Also, CS/HB 9 also received an estimated impact.

Threshold for 3rd degree grand theft from \$300 to \$1,000.

<sup>4</sup> CS/HB 135 also received an estimated impact.

<sup>4</sup> CS/HB 257 also received an estimated impact.

#### Summary of Final Actions -- 2016 Criminal Justice Impact Conference Bills

⊦ sig. ⊦ mod. ⊦ insig.	Increase greater than 10 and less than 25 beds	- sig. - mod. - insig. - indet	Decrease of more than 25 prison beds Decrease of greater than 10 beds and less than 25 beds Decrease of 10 or fewer beds Unquantifiable negative bed impact	+ indet.
impact	No Impact on beds	- muer	Unquantinable negative bed impact	and the second second

		Bill heard		Identical bill	Last Action of identical bill				CJIC Impact			
Conf. Date	Subject	in CJIC	Last Action of bill heard	identical bill	Last Action of Identical bill	Sponsor H/S	FY 16-17	FY 17-18	FY 18-19	FY 19-20	FY 20-21	Passed?
5	· · · · · · · · · · · · · · · · · · ·			•	•	-					· · · · ·	

<sup>5</sup> CS/HB 151 was substantially different than HB 151. However, there would still be no impact of the bill.

<sup>6</sup> CS/CS/CS/HB 163 was substantially different than CS/HB 163. However, there would still be a negative indeterminate impact of the bill.

<sup>7</sup> CS/HB 309 was substantially different than HB 309. However, there would still be a positive indeterminate impact of the bill.

<sup>8</sup> Impact expected outside of forecast window.

<sup>9</sup> CS/CS/SB 344 was substantially different than CS/SB 344. However, there would still be a negative indeterminate impact of the bill.

<sup>10</sup> CS/HB 365 also received an estimated impact.

<sup>11</sup> CS/SB 380 was substantially different than SB 380. However, there would still be a positive indeterminate impact of the bill.

<sup>12</sup> Impact expected outside of forecast window.

<sup>13</sup> Impact expected outside of forecast window.

<sup>14</sup> CS/CS SB 436 was substantially different than CS/HB 257. However, there would still be a positive insignificant impact of the bill. Since the Criminal Justice Impact Conference did not meet for the Senate bill, the House bill is recorded as laid on the table, but also as passed (3/31/2016 - Chapter No. 2016-156).

<sup>15</sup> CS/CS/HB 545 also received an estimated impact, and this was the bill that became law. Since the Criminal Justice Impact Conference did meet for CS/CS/HB 545, CS/HB 545 is recorded as Chapter No. 2016-24, but not as passed.

<sup>16</sup> CS/HB 821 was substantially different than HB 821. There would be no impact of the bill as passed.

<sup>17</sup> CS/CS/CS/SB 912 was substantially different than SB 912. There would be an estimate of a positive indeterminate impact of the bill as passed.

<sup>18</sup> CS/HB 1301 was substantially different than HB 1301. However, there would still be a positive insignificant impact of the bill.

<sup>19</sup> CS/HB 1091 was substantially different than HB 1091. There would be no impact of the bill.

<sup>20</sup> CS/HB 1179 was substantially different than HB 1179. There would be a positive indeterminate impact of this bill.

<sup>21</sup> CS/HB 1182 was substantially different than HB 1181. However, there would still be no impact of the bill.

<sup>22</sup> Impact expected outside of forecast window.

<sup>23</sup> CS/SB 1294 was substantially different than SB 1294. There would be a positive indeterminate impact of this bill.

<sup>24</sup> CS/SB 1470 was substantially different than SB 1470. However, there would still be a positive indeterminate impact of the bill as passed.

<sup>25</sup> SB 7066 was substantially different than SB Draft 591-01710C-16. However, there would still be a negative significant impact of this bill.

Prepared by Florida Legislature, Office of Economic and Demographic Research, April 15, 2016

#### CAPITAL AND OPERATING COSTS FOR THE DEPARTMENT OF CORRECTIONS FOR USE IN FISCAL IMPACTS BY THE CRIMINAL JUSTICE ESTIMATING CONFERENCE 2023 SESSION

#### Growth Rate Full **Of Price Index Growth Rate** Operating State and Local Capital Of Consumer **Costs Per Costs Per** Actual Construction Actual **Price Index** Inmate Change Spending Bed Change 2018-19 2.1% \$21,871 5.2% 4.4% \$66,451 2019-20 1.6% \$23,320 6.6% 2.6% \$68,179 2020-21 3.4% 2.3% \$70,497 \$26,999 15.8% 2021-22 7.2% \$27,171 0.6% 11.6% \$78,675 2022-23 6.2% \$28,855 10.9% \$87,250 2023-24 2.9% \$29,692 4.2% \$90,915 2024-25 2.1% \$30.316 2.5% \$93,188 2025-26 2.2% \$30,982 3.2% \$96,170 2026-27 2.2% \$31,664 3.3% \$99,343 3.4% 2027-28 2.2% \$32,361 \$102,721 \$106.008 2028-29 2.1% \$33,040 3.2% 2029-30 2.1% \$33,734 3.1% \$109,294 2030-31 2.2% \$34,476 3.1% \$112,683 2031-32 2.2% \$35,235 3.3% \$116,401

#### Adopted at the March 27, 2023 Criminal Justice Impact Conference

Notes:

CPI from National Economic Estimating Conference held February 9, 2023.

Price index for State and Local Construction Spending from U.S. Economic Outlook forecast prepared by Global Insight, Inc. February 2023.

FY 21-22 full operating costs per inmate were obtained from DOC. The \$74.44 per diem (\$27,171 annual cost) is for all department facilities (excluding private institutions and contracted Community Release Centers, CRCs) and includes security operations, health services, and education services. Debt Service costs are not included in the per diem calculation. It also does not include indirect and administrative costs of \$5.78 per inmate (state facilities). Operating costs in future years were increased by the change in the CPI from the National Economic Estimating Conference.

FY 2006-07 capital costs per bed were based on Department of Corrections cost to build Suwanee CI (\$94,000,000 for 2,003 lawful capacity beds) as reported at the Criminal Justice Impact Conference held February 23, 2010. Capital costs in later years were increased by the change in the chained price index for state and local construction spending obtained from Global Insight, Inc.

Variable operating costs apply for 1 to 499 beds. Dorm/Work Camp Operating costs apply for every 500 beds. Full Operating Costs apply for every 1,500 beds.

#### CAPITAL AND OPERATING COSTS FOR THE DEPARTMENT OF CORRECTIONS FOR USE IN FISCAL IMPACTS BY THE CRIMINAL JUSTICE ESTIMATING CONFERENCE 2023 SESSION

		l
	Dorm/Work Camp	Variable
	Operating	Operating
	Costs Per	Costs Per
	Inmate	Inmate
2018-19	\$13,859	\$7,921
2019-20	\$14,144	\$8,136
2020-21	\$15,717	\$9,147
2021-22	\$17,400	\$9,946
2022-23	\$17,400	\$9,946
2023-24	\$17,400	\$9,946
2024-25	\$17,400	\$9,946
2025-26	\$17,400	\$9,946
2026-27	\$17,400	\$9,946
2027-28	\$17,400	\$9,946
2028-29	\$17,400	\$9,946
2029-30	\$17,400	\$9,946
2030-31	\$17,400	\$9,946
2031-32	\$17,400	\$9,946

#### Adopted at the March 27, 2023 Criminal Justice Impact Conference

Notes:

FY 2021-22 dorm/work camp operating costs per inmate were obtained from DOC. The \$47.67 per diem (\$17,400 annual cost) includes costs such as health care, inmate personal care items, and officers assigned to dorms.

FY 2021-22 variable operating costs per inmate were obtained from DOC. The \$27.25 per diem (\$9,946 annual cost) includes costs such as health care and inmate personal care items.

Variable operating costs apply for 1 to 499 beds. Dorm/Work Camp Operating costs apply for every 500 beds. Full Operating Costs apply for every 1,500 beds.

Prepared by Florida Legislature, Office of Economic and Demographic Research, February 24, 2023

#### HOUSE OF REPRESENTATIVES STAFF FINAL BILL ANALYSIS

BILL #:HB 7065PCB CFS 22-01Child WelfareSPONSOR(S):Children, Families & Seniors Subcommittee, Altman and othersTIED BILLS:IDEN./SIM. BILLS:

FINAL HOUSE FLOOR ACTION: 117 Y'S 0 N'S GOVERNOR'S ACTION: Approved

#### SUMMARY ANALYSIS

HB 7065 passed the House on February 16, 2022, and subsequently passed the Senate on March 4, 2022. Part of the bill also passed the House and Senate in CS/CS/HB 1577 on March 4, 2022.

In the United States, one out of four children grow up in a household without a father. Research has found that fathers play a unique role in producing positive outcomes for children. Children raised in father-absent homes are more likely, on average, to abuse drugs and alcohol, show signs of antisocial and delinquent behavior, and drop out of high school. Such children are also more likely to experience poverty, teen pregnancy, child abuse and neglect, behavioral problems, and death in infancy. Florida has several state agencies and systems to support children and families which protect children from abuse or neglect, promote healthy families through the provision of home visiting services, and strengthen families by improving the lives of children at-risk of engaging in or involved in delinquent behavior.

The bill addresses the needs of families by:

- Creating grants for services to address the needs of fathers and to increase mentorship for at-risk boys.
- Requiring Florida's child welfare system and home visiting programs to increase engagement with and provision of services to fathers.
- Directing the Department of Children and Families (DCF) to contract for a Responsible Fatherhood Initiative to provide all fathers resources and inspiration to enhance their positive involvement with their children.
- Requiring DCF and the Department of Juvenile Justice to identify children involved with both systems of care and report to the Legislature specific data, information, and actions taken to better serve them.
- Requiring the Department of Revenue to provide information to those having difficulty paying child support.
- Requiring the Department of Economic Opportunity (DEO) to expand programs serving noncustodial parents who are having difficulty paying child support.

Young adults who age out of the foster care system have trouble achieving self-sufficiency. To assist such young adults, Florida provides independent living services, including services through the Postsecondary Education Services and Support (PESS) program. Young adults eligible for the program receive a stipend to assist them in meeting their financial needs while attending a postsecondary education institution.

The bill addresses the needs of young adults who aged out of foster care by:

- Requiring DCF and community-based care lead agencies (CBC's) to provide information about all independent living services and programs during the transition plan process before the child ages out of care.
- Increasing the stipend for youth participating in PESS and requires DCF and CBC's to assist such youth in developing financial and transition plans on how the young adult will meet financial needs while in postsecondary education and after leaving PESS.
- Requiring institutions where students are exempt from the payment of tuition and fees to have a staff member who can help students in resolving problems related to the use of the exemption and to maintain original documentation submitted that confers eligibility for the tuition and fee exemption.

The bill has a significant, negative, recurring fiscal impact on DCF and DEO, for which the FY 2022-23 General Appropriations Act provides funding. There is no fiscal impact on local governments.

The bill was approved by the Governor on April 11, 2022, ch. 2022-67, L.O.F., and will become effective on July 1, 2022.

#### I. SUBSTANTIVE INFORMATION

#### A. EFFECT OF CHANGES:

#### Background

Children encounter negative experiences when growing up in households with substance misuse, mental health problems, and instability due to parental separation. Exposure to adverse childhood experiences can disrupt healthy brain development, affect social development, compromise immune systems, and can lead to unhealthy coping behaviors. Creating and sustaining safe, stable, nurturing relationships and environments for children and families can allow children to grow up to their full potential. When parents and families are equipped with proper support and skills, they can meet the needs of their children and protect them from experiencing adverse childhood experiences.

Florida has several systems to support children and families who may face difficulties, some of which protect children from abuse or neglect, promote healthy families through the provision of in-home services, and strengthen families by improving the lives of children at-risk of engaging in or involved in delinquent behavior.

#### Child Welfare System

The Department of Children and Families is responsible for providing child welfare and support services in accordance with federal and state law.<sup>1</sup> DCF contracts with community-based care lead agencies (CBC's) to deliver, administer, and manage child welfare services. Using CBC's to provide child welfare services is designed to increase local community ownership of service delivery.<sup>2</sup> DCF, through CBCs, administers a system of care for children with the goals of:

- Prevention of separation of children from their families.
- Intervention to allow children to remain safely in their own homes.
- Reunification of families who have had children removed from their care.
- Safety for children who are separated from their families.
- Well-being of children through emphasis on educational stability and timely health care.
- Achievement of permanency.
- Effective transition to independence and self-sufficiency.

CBC's provide foster care and related services, including, but not limited to, counseling, domestic violence services, substance abuse services, family preservation, emergency shelter, and adoption.<sup>3</sup> CBC's contract with a number of subcontractors for case management and direct care services to children and their families.<sup>4</sup> There are 18 CBC's statewide, which together serve the state's 20 judicial circuits.<sup>5</sup>

#### Juvenile Justice System

Section 20.316, F.S., establishes the Department of Juvenile Justice (DJJ), and directs the Governor to appoint a Secretary who is responsible for planning, coordinating, and managing all juvenile justice services and programs in Florida, including:

- Children-in-Need of Services,
- Families-in-Need of Services,
- Other prevention, early intervention, and diversion programs,

<sup>&</sup>lt;sup>1</sup> S. 409.996, F.S.

<sup>&</sup>lt;sup>2</sup> Florida Department of Children and Families, *Community-Based Care*, <u>https://www.myflfamilies.com/service-programs/community-based-care/</u> (last visited Jan. 28, 2022).

<sup>&</sup>lt;sup>3</sup> S. 409.145(1), F.S.

<sup>&</sup>lt;sup>4</sup> Id.

<sup>&</sup>lt;sup>5</sup> Florida Department of Children and Families, *Community-Based Care Lead Agency Map*, <u>http://www.myflfamilies.com/service-programs/community-based-care/cbc-map</u> (last visited Jan. 28, 2022).

- Detention centers and related programs and facilities,
- Community-based residential commitment and nonresidential programs, and
- Delinquency institutions provided or funded by DJJ.

Children involved in the child welfare system are more likely to become involved with the juvenile justice system. Overall, maltreated children are estimated to be at a 47 percent greater risk of becoming involved in delinquency than children from the greater population. <sup>6</sup>

#### **Maternal and Child Health Services**

The Department of Health (DOH) is the designated agency for administering maternal and child health services, including enhanced services for medically and socially high-risk clients, delivered through county health departments or subcontractors.<sup>7</sup> Pursuant to s. 383.011(1)(e), F.S., the care coordination process must include, at a minimum, family outreach workers and health paraprofessionals who assist in providing enhanced services to pregnant women, infants, and their families that are determined to be at potential risk by DOH's screening instrument. These enhanced services include, but are not limited to, home visiting to support the delivery of and participation in prenatal and infant primary care services.

#### Home Visiting Programs

DOH administers the maternal and child health program, in part, by contracting for Healthy Start services. Florida Healthy Start provides education, support, and proven interventions to families preand post-birth who are at-risk of poor birth outcomes or developmental delays.<sup>8</sup> The program focuses on common issues or conditions that occur during pregnancy or in infancy and is available in all 67 counties.<sup>9</sup> Risk screenings, offered by prenatal care providers and birthing hospitals, identifies families that could benefit from a home visiting program.<sup>10</sup> Families can participate in Healthy Start beginning in pregnancy or in the first year after birth, and can continue until the infant turns three.<sup>11</sup> The 32 local Healthy Start Coalitions coordinate these services, under contract with DOH.<sup>12</sup> Each coalition uses data and research to design a service delivery plan unique to its community.

<sup>&</sup>lt;sup>6</sup> Ryan, J. P., & Testa, M. F. (2005). Child Maltreatment and Juvenile Delinquency: Investigating the Role of Placement and Placement Instability. *Children and Youth Services Review*, 27(3), 227-249. https://doi.org/10.1016/j.childyouth.2004.05.007. <sup>7</sup> S. 383.011(1), F.S.

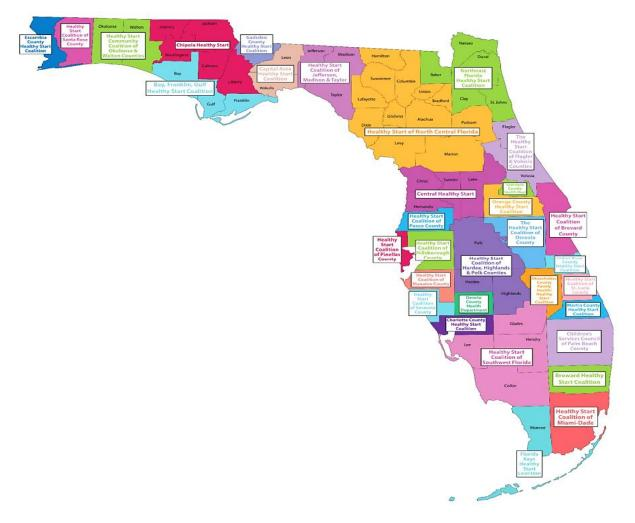
<sup>&</sup>lt;sup>8</sup> Florida Department of Health, *Healthy Start*, <u>https://www.floridahealth.gov/programs-and-services/childrens-health/healthy-start/index.html (last visited Jan. 28, 2022).</u>

<sup>&</sup>lt;sup>9</sup> Id.

<sup>&</sup>lt;sup>10</sup> *Id*.

<sup>&</sup>lt;sup>11</sup> Id.

<sup>&</sup>lt;sup>12</sup> Department of Health, *Healthy Start*, <u>http://www.floridahealth.gov/programs-and-services/childrens-health/healthy-start/index.html</u> (last visited March 14, 2022).



Healthy Start uses a home visiting model, which matches parents with trained professionals to provide information and support during pregnancy and throughout the child's first three years of life.<sup>13</sup> The program offers a participant face-to-face home visits with a trained professional who facilitates access to needed services based on an individualized family support plan.<sup>14</sup> Participation in Healthy Start services is voluntary for the families.

The Florida Association of Healthy Start Coalitions, Inc., (FAHSC) develops and supports local systems of care to optimize the health of moms, babies and families.<sup>15</sup> FAHSC is made up of the 32 individual coalitions from across the state.<sup>16</sup> In July 2018, Florida implemented a statewide, coordinated intake and referral system (Connect) that is housed within FAHSC.<sup>17</sup> Connect is an entry point for services, including Florida's Healthy Start program. Staff receive information from prenatal providers or from parents who self-refer or are referred by community partners. The Connect staff contacts parents to determine their needs and desires for services, then offers an array of services available in their community. Assuming home visiting is accepted, a referral to a program is made and the program contacts the parent to schedule an appointment.

Because Healthy Start is generally focused on improving health outcomes for pregnant women, new mothers, and infants, there is little emphasis on engaging expectant or new fathers during service

<sup>&</sup>lt;sup>13</sup> Id.

<sup>&</sup>lt;sup>14</sup> Id.

<sup>&</sup>lt;sup>15</sup> Florida Healthy Start Coalition, *About Us*, <u>https://www.healthystartflorida.com/about-us/</u> (last visited Jan. 28, 2022).

<sup>&</sup>lt;sup>16</sup> Florida Association of Healthy Start Coalitions, Inc. *Every Baby Deserves a Healthy Start* (on file with the House Children, Families, & Seniors Subcommittee).

<sup>&</sup>lt;sup>17</sup> Florida Association of Healthy Start Coalitions, *Florida Home Visiting Statewide Needs Assessment Update* (2020) <u>https://usf.app.box.com/s/lgof5m5kewur9seaj872333j5tsna3bm</u>.

provision. This may limit the effectiveness of the program, because data indicates that active engagement by fathers strengthens family and child well-being.

#### Fatherhood and Child Well-Being

#### **Current Situation**

There are an estimated 75 million fathers in the United States<sup>18</sup>; however, 18.4 million children, or one out of four, live without a biological, step-, or adoptive father in the home.<sup>19</sup> Children in mother-only households are the second most common living arrangement in the United States.<sup>20</sup> About 7.6 million (11%) children lived in mother-only households in 1968, compared to 15.3 million (21%) in 2020.<sup>21</sup>

Children raised in father-absent households, compared to two-parent households, are more likely, on average, to abuse drugs and alcohol, show signs of antisocial and delinquent behavior, and drop out of high school.<sup>22</sup> Such children are also more likely to experience poverty,<sup>23</sup> teen pregnancy,<sup>24</sup> child abuse and neglect,<sup>25</sup> behavioral problems,<sup>26</sup> and death in infancy.<sup>27</sup>

Research has found that fathers play a unique role in producing positive outcomes for children. Although mothers tend to be more nurturing and emotionally supportive than fathers, fathers tend to focus more on preparing children for their lives as adults.<sup>28</sup> There is growing research on the link between father involvement and children's well-being.<sup>29</sup> Father involvement and positive interactions with their children are important for children's health, self-esteem, social skills, and educational attainment. Multiple studies have found positive links between father involvement and a child's graduation from high school, social-emotional adjustment, and mental health into adulthood.<sup>30</sup>

Additionally, men experience benefits from being fathers, including improving mental and emotional health and being more community involved. Being a father is linked to positive employment outcomes including an increase in wages and work effort.<sup>31</sup> Fathers are more likely than childless men to be involved in community service and to provide support to friends and extended family.<sup>32</sup> Additionally,

https://www.census.gov/library/visualizations/2018/comm/fathers-day.html (last visited Jan. 28, 2022).

<sup>19</sup> U.S. Census Bureau, Living arrangements of children under 18 years old: 1960 to present, (Nov. 2021),

https://www.census.gov/data/tables/time-series/demo/families/children.html (last visited Jan. 28, 2022).

<sup>20</sup> The first most common living arrangement is two-parent households. See U.S. Census Bureau, *Percentage and Number of Children Living with Two Parents Has Dropped since 1968*, (Apr. 2021), <u>https://www.census.gov/library/stories/2021/04/number-of-children-living-only-with-their-mothers-has-doubled-in-past-50-years.html</u> (last visited Jan. 28, 2022).
<sup>21</sup> Id.

<sup>&</sup>lt;sup>18</sup> U.S. Census Bureau, *Fatherly figures: a snapshot of dads today*, (2018),

<sup>&</sup>lt;sup>22</sup> See McLanahan, S., Tach, L., & Chneider, D. (2013). The causal effects of father absence. *Annual Review of Sociology*, *39*(1), 399-427; Salas-Wright, C.P, Vaugh, M.G., Uglade J., & Todic, J. (2015). Substance abuse and teen pregnancy in the United States: Evidence from the NSDUH 2002-2012. *Addictive Behavior*, *45*(1), 218-225.

<sup>&</sup>lt;sup>23</sup> See U.S. Department of Health and Human Services, *Information on Poverty and Income Statistics: A Summary of 2012 Current Population Survey Data*, (Sept. 2012), <u>https://aspe.hhs.gov/reports/information-poverty-income-statistics-summary-2012-current-population-survey-data-0</u> (last visited Jan. 28, 2022).

<sup>&</sup>lt;sup>24</sup> Ellis, B.J., Bates, J. E., Dodge, K. A., Fergusson, D. M., et. al. (2003). Does father absence place daughters at special risk of early sexual activity and teenage pregnancy? *Child Development*, 74(3), 801-821.

<sup>&</sup>lt;sup>25</sup> Stapp, John, The Effects of Fatherlessness on Children, (Jan. 13, 2020), <u>The Effects of Fatherlessness on Children - Joe Stapp, LPC</u> (blueridgecounseling.org) (last visited Feb. 1, 2022).

<sup>&</sup>lt;sup>26</sup> See Osborne, C., & McLanahan, S. (2007). Partnership instability and child well-being. *Journal of Marriage and Family, 69*(4), 1065-1083.

<sup>&</sup>lt;sup>27</sup> See Mathews, T. J., MacDorman, M. F., & Thoma, M. E. (2015). Infant mortality statistics from the 2013 period linked birth/infant death data set. *National Vital Statistics Reports, 64*(9), 1-30.

<sup>&</sup>lt;sup>28</sup> Jeynes, Wiliams (2016) *Meta-Analysis on the Roles of Fathers in Parenting: Are They Unique?*, Marriage & Family Review, 52:7, 665-688, DOI: 10,1080/01494929,2016,1157121.

<sup>&</sup>lt;sup>29</sup> Karberg, E., Finochario, J., & Vann, N. (2019). *Father and child well-being: A scan of current research*. National Responsible Fatherhood Clearinghouse. <u>https://fatherhood.gov</u>. (last visited Jan. 30, 2022).

<sup>&</sup>lt;sup>30</sup> McLanahan, S., Tach, L., & Schneider, D. (2013). The causal effects of father absence. Ann ual Review of Sociology, 39, 399-427. <sup>31</sup> Astone, N.M., & Peters, H.E. (2014). Longitudinal influences on men's lives: Research from the transition to fatherhood project and beyond. *Fathering: A Journal of Theory, Research, and Practice ab out Men as Fathers*, 12(2), 161-173.

<sup>&</sup>lt;sup>32</sup> Éggebeen, D., Dew, J., & Knoester, C.W. (2010). Fatherhood and men's lives at middle age. *Journal of Family Issues, 31(1)*, 113-130.

fathers tend to be healthier than men who do not have children, and some research suggests they may live longer.<sup>33</sup>

#### National and State Fatherhood Initiatives

Federal and state initiatives are attempting to address the needs of fathers by providing resources and information to encourage fatherhood engagement and strengthen fathers and families. The Office of Family Assistance within in the United States Department of Health & Human Services funds the National Responsible Fatherhood Clearinghouse which provides, facilitates, and disseminates current research and innovative strategies to strengthen fatherhood engagement.<sup>34</sup> Some examples of state initiatives include the South Carolina Center for Fathers and Families and the Ohio Commission on Fatherhood. The South Carolina Center for Fathers and Families supports fathers by providing resources and tools to help men understand what responsible fatherhood means and how to achieve it. <sup>35</sup> The Ohio Commission on Fatherhood within the Ohio Department of Job and Family Services strengthens Ohio families by funding community-based programs that serve low-income fathers, advocates for father-oriented policy changes, and trains county leaders on how to mobilize their communities to promote responsible fatherhood. <sup>36</sup>

#### Effect of the Bill - Fatherhood and Child Well-Being

#### Responsible Fatherhood Initiative

The bill requires DCF to contract for the development and implementation of a communications initiative regarding responsible fatherhood. The goal of the initiative is to provide resources and inspiration to Florida's fathers to motivate and enable them to enhance their abilities as fathers. The bill requires the campaign to involve, at a minimum, a website and related electronic resources to allow fathers to obtain information about effective parenting and where to receive support and services. The campaign must include, but not be limited to, print, television, and digital and social media elements, and public events. The communications initiative may also have appearances by and involvement from public figures and influencers.

The bill requires the entity with which DCF contracts for the initiative to be a not-for-profit organization that:

- Has a history of focusing on responsible fatherhood, including providing online resources to fathers, and engaging fathers, father figures, and children through community-based and school-based events to encourage responsible fatherhood.
- Has the organizational capacity to manage a statewide initiative and successfully carry out the requirements for the initiative.

The selected contractor must collaborate with other relevant agencies of state government and private organizations to develop and implement the initiative.

#### Grants to Address the Needs of Fathers

The bill requires DCF to award grants to not-for-profit community-based organizations to address the needs of fathers. Under the bill, two types of grants are available to not-for-profit community organizations:

<sup>&</sup>lt;sup>33</sup> Bartlett, E.E. (2004). The effects of fatherhood on the health of men: A review of the literature. *The Journal of Men's Health & Gender*, 1(2-3), 159-169.

<sup>&</sup>lt;sup>34</sup> U.S. Department of Health & Human Services, National Responsible Fatherhood Clearinghouse, *About Us*, <u>https://fatherhood.gov/about-us</u> (last visited Feb. 7, 2022).

<sup>&</sup>lt;sup>35</sup> South Carolina Center for Fathers and Families, *Who We Are*, <u>https://www.scfathersandfamilies.com/who-we-are/</u> (last visited Feb. 7, 2022).

<sup>&</sup>lt;sup>36</sup> Ohio Commission on Fatherhood, *About Us*, <u>https://fatherhood.ohio.gov/About-Us/Purpose</u> (last visited Feb. 7, 2022).

- Grants to comprehensively address the needs of fathers, such as assisting them in finding employment, establishing appropriate child support obligations, transitioning from incarceration, accessing health care, and obtaining parenting education. Services provided must be tailored to the needs of fathers being served. These grants shall require case management services to be provided to fathers.
- Grants to provide evidence-based parenting education specifically for fathers. These grants do not include case management.

The bill requires grants to be prioritized based on:

- Need in the geographic area and population proposed to be served. Criteria for selecting grant recipients includes, at a minimum, local rates of unemployment, incarceration, housing instability, graduation, single parenthood, and receipt of public benefits.
- Applicants having a primary mission of, or a history of a significant focus on and effective work towards, addressing the needs of men in their role as fathers.
- Commitment and capability to employ sufficient, competent staff that are able to relate to and connect with the fathers being served.

#### Fatherhood Engagement and Services

The bill requires CBC's to meet the unique needs of fathers with dependent children. It requires a CBC to assess its engagement with fathers and provision of father-oriented services. Each CBC must create and implement an action plan to address any gaps identified through the assessment. Additionally, CBC's must hire a father engagement specialist to build relationships with fathers, assist fathers in accessing services, and provide guidance to the CBC in understanding the challenges faced by fathers and how to appropriately meet their unique needs.

The bill requires DCF to annually review how CBC's are meeting the needs of fathers, including, at a minimum, how the CBC is working with fathers to establish positive, stable relationships with children and assisting fathers to receive needed services. The CBC is required to provide any relevant information on how it is meeting the needs of fathers to DCF to be included in the annual report required by s. 409.986, F.S.

#### Home Visiting Programs

The bill requires DOH, through county health departments or subcontractors, to integrate father engagement activities, such as individualized support to increase participation in services that strengthen family and child well-being, into home visiting programs.

#### Responsible Fatherhood Month

The bill creates s. 683.344, F.S., to designate the month of June of every year as "Responsible Fatherhood Month" to recognize the importance of fathers in children's lives, how fathers contribute to children's safety and stability, and the direct link between positive father involvement and child wellbeing. DCF, DOH, local governments, and other agencies are encouraged to sponsor events to promote awareness of responsible fatherhood engagement and the contributions fathers make in the lives of children.

#### At-Risk Children

#### **Current Situation**

Children who live in vulnerable families and in communities that are inadequately supportive are more likely to engage in high-risk behavior.<sup>37</sup> Such children are vulnerable to multiple and intersecting problems, including emotional and behavioral disorders, substance misuse, violent and risk-taking behaviors, and poor connection to and performance in high school.<sup>38</sup> Not all vulnerable children experience negative outcomes. However, multiple factors can influence whether children face negative outcomes in adolescence and adulthood:<sup>39</sup>

- **Poverty** is linked to a number of potential future problems among children, including chronic health conditions, low educational attainment, and engagement in delinquent behavior.
- Family instability can lead to negative health outcomes and negative behaviors.
- **Family dysfunction**, including witnessing violence against mothers and criminal activity among fathers, is particularly detrimental to the future well-being of children.
- **Child maltreatment** by parents or other caregivers put children at risk for many negative outcomes, including poor physical and mental health, lower cognitive functioning and educational attainment, and poor social development and behavior.
- **Exposure to violence in the community** is linked to several negative outcomes such as depression, aggressive behavior, anxiety, posttraumatic stress, psychological trauma, and antisocial behavior.
- Schools with fewer resources are associated with poor academic outcomes and can create environments with problematic social issues, such as bullying and behavioral problems.

Children from struggling, single-parent families who live in neighborhoods that offer few positive outlets and a limited number of positive role models benefit from stable relationships with caring adults other than parents.<sup>40</sup> Overall, children participating in mentoring relationships experience positive academic returns such as fewer unexcused absences, increased likelihood to attend postsecondary education, and an overall better attitude towards school.<sup>41</sup> Mentoring also show promise in the prevention of substance misuse and the reduction of some negative behaviors.<sup>42</sup>

#### Dually Involved Children

"Crossover youth" is a broad term used to refer to at-risk children who have experienced maltreatment and become involved in the child welfare system and who have also engaged in delinquent behavior and become involved in the child welfare system. Terms often used to describe subsets of this population include "dually involved" and "dually adjudicated". Many children who have experienced child maltreatment early in life may encounter the juvenile justice system later in life. There are four common ways children fall into the crossover category, as indicated by the table below.

		Overvie	w of Pathways Leading to Crossing	j Over
_		Starting Point	Occurrence	Result
	1	Child has open child welfare case	Child is arrested	Child enters delinquency system
	2	Child has a previously closed child welfare case	Child is arrested	Referral to child welfare agency
	3	Child has no previous contact with child welfare	Child is arrested; maltreatment discovered upon investigation,	Referral to child welfare agency

<sup>&</sup>lt;sup>37</sup> Brack, C.J, Brack, G., Orr, DP., Dimensions underlying problem behaviors, emotions, and related psychological factors in early and middle adolescents. *Journal on Early Adolescence*. 1194; 14:345-370.

<sup>&</sup>lt;sup>38</sup> Congressional Research Services, Vulnerable Youth: Background and Policies, Jan 30, 2018.

<sup>&</sup>lt;sup>39</sup> Supra note 40.

<sup>&</sup>lt;sup>40</sup> See Jekielek, M.A., Moore, Kristin, Hair, Elizabeth, and Scarupa, Harriet, *Mentoring: A Promising Strategy for Youth Development* (Feb. 2002), *Child Trends*, <u>https://www.childtrends.org/wp-content/uploads/2002/02/MentoringRB.pdf</u>
<sup>41</sup> Id.

<b>Л</b>		Time in correctional placement ends, but no safe home to return to	Referral to child welfare agency	,
----------	--	---	----------------------------------	---

In comparison to their peers, crossover children have higher rates of mental health issues, higher rates of recidivism, educational challenges, placement instability, poor permanency outcomes, and extensive behavioral problems. In adulthood, such children are more likely to interact with the criminal justice system, use more public services, and remain unemployed with fewer earnings over time.

#### Data on Dually Involved Children

Systems of care rarely share information; therefore identifying and responding to dually involved children is difficult. Must of the research on dually involved children is the result of special projects that match cohorts of children from one system to another. Findings of available research include:

- Upwards of 50 percent of children referred to delinquency juvenile courts may be dually involved.<sup>43</sup>
- Between 7 percent and 30 percent of children in the child welfare system between the ages of 10 and 18 are eventually served by the juvenile justice system.<sup>44</sup>
- Family risk factors and the number of incidents with protective services increase the likelihood of a child arrest regardless of age and gender.<sup>45</sup>
- Placement instability has more negative consequences for offending than just being placed in out-of-home care.<sup>46</sup> For example, one study found that children who moved three or more times had significantly higher arrest rates for all types of criminal behavior.<sup>47</sup>
- There is some indication that positive attachments to others and safe school environments reduce the likelihood of delinquency among maltreated children.<sup>48</sup>
- Childhood abuse and neglect increases the odds of future delinquency and adult criminality overall by 29 percent.<sup>49</sup>

In December 2021, 767 children were served by *both* DCF and DJJ. The graph below depicts the statewide trend of dually involved children and their placements in care from June 2017 to December 2021.<sup>50</sup> Based on this data, a significant portion of dually involved children live in out-of-home care. There is no readily available data indicating how these children came into care and how their needs are being met by DCF and DJJ.

<sup>&</sup>lt;sup>43</sup> Douglas Thomas et. al., *When systems collaborate: how three jurisdictions improved their handling of dual-status cases*, Nat'l Ctr. For Juv. Justice (2015), <u>https://www.ncjfcj.org/wp-</u>

content/uploads/2015/05/WhenSystemsCollaborateJJGPSCaseStudyFinal042015.pdf.

<sup>&</sup>lt;sup>44</sup> Cutuli, JJ, et al., From foster care to juvenile justice: exploring characteristics of youth in three cities,

https://link.springer.com/epdf/10.1007/s10964-019-01090-

<sup>3?</sup>author\_access\_token=jPBoH90dEh7dOhxNe9mvuve4RwIQNchNByi7wbcMAY5vpzFiYs87Z\_Lzh70N-

LjV4D\_jU6Q0H4vHbfn8PFKJS6vKDWpp8mYYeB3wfUbKlhNAPQA2HUx-Qyf4IchyHDS\_xVWLdZUfnEKTAxu4qSPFyw%3D%3D.

<sup>&</sup>lt;sup>45</sup> Johnson, K., Ereth, J., and Wagner, D. (2004), *Juvenile Delinquency Among Children Involved in a Child Maltreatment Investigation:* A longitudinal study, Madison, Wis.: Children's Research Center.

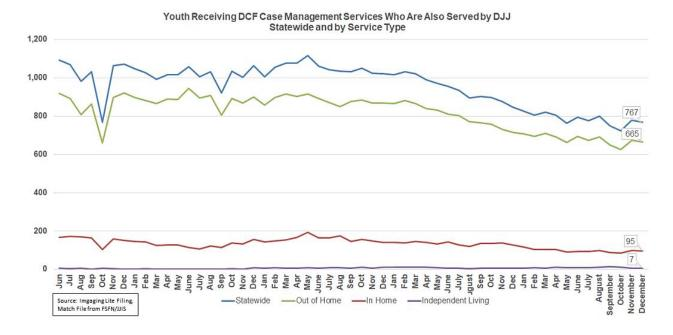
<sup>&</sup>lt;sup>46</sup> Widom, C.S., and Maxfield, M.G. (2001). An update on the "cycle of violence": Research in Brief, Washington, DC.: U.S. Department of Juvenile, Office of Justice Programs, National Institute of Justice.

<sup>&</sup>lt;sup>47</sup> Id.

<sup>&</sup>lt;sup>48</sup> Ryan, J.P., Testa, M.F., Zhai, F., (2008) African American youth in foster care and the risk of delinquency: The value of social bonds and permanence, Child Welfare, 87(1) 115-40; Crooks et al., Project Confirm: An outcome evaluation of a program for children in the child welfare and juvenile justice systems, Youth Violence and Juvenile Justice, 4, 97-115; and Benda, B. B., and Corwyn, R. F. (2002), The effect of abuse in childhood and in adolescence on violence among adolescents, Youth & Society, 33(3), 339-65. DOI: 10.1177/0044118X02033003001.

<sup>&</sup>lt;sup>49</sup> Supra note 51.

<sup>&</sup>lt;sup>50</sup> Florida Department of Children and Families, *Child Welfare Key Indicators Monthly Report*, (Jan. 2022), <u>http://www.centerforchildwelfare.org/qa/cwkeyindicator/KI\_Monthly\_Report\_Jan%202022.pdf</u>.



A draft DJJ-DCF Crossover Report for FY 2016-17 contains the most recent data available from DJJ.<sup>51</sup> The table below represents children served at various levels in the DJJ system during FY 2106-17 by DCF level of care since 2005.<sup>52</sup>

			D	JJ Involvem	ent		
DCF Involvement	Prevention	Civil Citation	Intake	Diversion	Probation	Commitment	Aftercare
None	7,346	8,020	15,600	8,424	7,346	1,067	1,045
Investigation	7,472	3,620	13,684	5,659	7,472	1,823	1,484
In-Home	1,278	508	2,318	866	1,278	383	318
Out-of-Home	3,253	931	5,656	1,780	3,253	1,002	755
Total	19,349	13,079	37,258	16,729	19,349	4,275	3,602

There is a lack of consistent data collection at the DCF and DJJ level. For example, there is no readily available data from DJJ that includes current data on dually involved children. Additionally, DCF published data is limited to children currently being served by *both* DJJ and DCF, and does not include those with past involvement with either agency. There is no readily available data on the number of children placed in foster care after leaving DJJ custody, placement disruptions, or time to placement for this specific population. Increased information is important to identify and serve this at-risk population.

#### Effect of the Bill – At-Risk Children

#### Mentorship for At-Risk Male Students

The bill creates s. 409.1467, F.S., to provide grants to not-for-profit organizations to offer mentorship programs to at-risk male students. Subject to available funds, DCF shall provide grants to:

• Assist at-risk male students in middle and high school in developing social, emotional, and cognitive skills to prepare them for success.

<sup>&</sup>lt;sup>51</sup> Draft DJJ-DCF Crossover Report FY 2016-17 (on file with the House Children, Families, & Seniors Subcommittee). <sup>52</sup> Id.

• Provide an opportunity for smaller not-for-profit organizations to receive training and technical assistance that will strengthen their capacity to provide high-quality, effective services and obtain additional non-state funding in the future.

The bill sets eligibility requirements for organizations to receive a grant. These eligibility requirements include:

- Serving males between ages 13 and 18 who live in underserved communities or are at-risk of starting or continuing criminal involvement or not reaching their academic potential.
- Having organization management and a board of directors reflective of the community served by the organization.
- Recruiting and training mentors.
- Providing mentorship, social, academic support, life skill development, and other opportunities for eligible male students.
- Using trauma-informed practices and interventions to address adverse childhood experiences.

The bill requires applicants to include in the application the number of individuals they plan to serve through the grant and the projected costs for the new or expanded mentorship program.

The bill limits the grant award total to between \$25,000 and \$250,000, and a grant may be awarded for up to three years. The bill specifies that an organization may receive only one grant every three years.

The bill requires grant recipients to submit reports in a format and at intervals set by DCF. Further, within six months after receipt of the grant award, organizations must complete training in non-profit management, outcome measurement, and positive youth development.

The bill requires DCF to contract for technical assistance to organizations receiving grants.

#### Dually Involved Children

The bill requires DCF and DJJ to identify children dually involved with both systems of care. DCF and DJJ must collaboratively take appropriate action within available resources to meet the needs of such children more effectively. Beginning in fiscal year 2022-23 through fiscal year 2023-24, the agencies must take such action and jointly submit to the Legislature quarterly reports that include, at a minimum:

- Data on how many children are dually involved with both systems of care. Such children include, but are not limited to, those who are the subject of any proceeding under Ch. 39, F.S., and, at the same time, under the supervision of DJJ under Ch. 985, F.S., and those children who were previously served by either DJJ or DCF and come to the attention of either agency after being served.
- Data on the number of children who are placed in licensed care after leaving the custody of DJJ.
- Information on how both departments track children who are dully involved.
- A summary of the actions taken by both departments to better serve dually involved children.

#### Child Welfare System

#### Current Situation

Chapter 39, F.S., creates the dependency system charged with protecting child welfare. Florida's child welfare system identifies children and families in need of services through reports to the central abuse hotline and child protective investigations. DCF and CBC's work with those families to address the problems endangering children, if possible. If the problems cannot be addressed, the child welfare system finds safe out-of-home placements for children.

When child welfare necessitates that DCF remove a child from the home, a series of dependency court proceedings must occur to adjudicate a child dependent and place that child in out-of-home care, as illustrated in the table below.

Dependency Proceeding	Description of Process	Controlling Statute
Shelter Hearing	A shelter hearing occurs within 24 hours after removal. The judge determines whether to keep the child out-of-home.	s. 39.401, F.S.
Petition for Dependency	A petition for dependency occurs within 21 days of the shelter hearing. This petition seeks to find the child dependent.	s. 39.501, F.S.
Arraignment Hearing and Shelter Review	An arraignment and shelter review occurs within 28 days of the shelter hearing. This allows the parent to admit, deny, or consent to the allegations within the petition for dependency and allows the court to review any shelter placement.	s. 39.506, F.S.
Adjudicatory Trial	An adjudicatory trial is held within 30 days of arraignment. The judge determines whether a child is dependent during trial.	s. 39.507, F.S.
Disposition Hearing	If the child is found dependent, disposition occurs within 15 days of arraignment or 30 days of adjudication. The judge reviews the case plan and placement of the child. The judge orders the case plan for the family and the appropriate placement of the child.	s. 39.506, F.S. s. 39.521, F.S.
Postdisposition Hearing	The court may change temporary placement at a postdisposition hearing any time after disposition but before the child is residing in the permanent placement approved at a permanency hearing.	s. 39.522, F.S.
Judicial Review Hearings	The court must review the case plan and placement every 6 months, or upon motion of a party.	s. 39.701, F.S.
Petition for Termination of Parental Rights	Once the child has been out-of-home for 12 months, if DCF determines that reunification is no longer a viable goal, termination of parental rights is in the best interest of the child, and other requirements are met, a petition for termination of parental rights is filed.	s. 39.802, F.S. s. 39.8055, F.S. s. 39.806, F.S. s. 39.810, F.S.
Advisory Hearing	This hearing is set as soon as possible after all parties have been served with the petition for termination of parental rights. The hearing allows the parent to admit, deny, or consent to the allegations within the petition for termination of parental rights.	s. 39.808, F.S.
Adjudicatory Hearing	An adjudicatory trial shall be set within 45 days after the advisory hearing. The judge determines whether to terminate parental rights to the child at this trial.	s. 39.809, F.S.

#### Multidisciplinary Teams

Florida's child welfare system finds safe out-of-home placements for children when children cannot safely remain at home with parents. A child may be placed with a relative, fictive kin, licensed foster parent, in a group home or a residential setting.<sup>53</sup> When a child must be moved to another placement or there is an important decision that must be made regarding the child, statute requires the use of a multidisciplinary team (MDT) staffing.<sup>54</sup> The formation of an MDT must begin as soon as possible when a child is removed from the home or before a child is moved from a current placement, or within 72 hours in an emergency situation. DCF or the CBC must invite the following to each MDT staffing, with reasonable efforts to have all mandatory invitees attend:

- The child, unless not of an age or capacity to participate in the staffing.
- The child's family members and other individuals identified by the family as being important to the child, provided that a parent who has a no contact order or injunction, is alleged to have sexually abused the child, or is subject to a termination of parental rights may not participate.

<sup>&</sup>lt;sup>53</sup> R. 65C-28.004, F.A.C. <sup>54</sup> S. 409.4022, F.S.

- The child's current caregiver, unless the caregiver is a parent who has a no contact order or injunction, is alleged to have sexually abused the child, or is subject to a termination of parental rights.
- A representative from DCF, other than the DCF attorney, when DCF is directly involved in the decision being made by the staffing.
- A representative from the CBC, when the CBC is directly involved in decision being made by the staffing.
- The child's case manager or case manager supervisor.

Additionally, based on the particular decision being made at the staffing, DCF or the CBC may also invite other professionals, including, but not limited to:

- A representative from Children's Medical Services, if Children's Medical Services is involved with the family;
- A guardian ad litem, if one is appointed;
- A school personnel representative who has direct contact with the child;
- A therapist or other behavioral health professional, if applicable;
- A mental health professional with expertise in sibling bonding, if DCF or the CBC deems such expert is necessary; or
- Other community providers of services to the child or stakeholders, when applicable.

Before formulating a decision regarding the child, the members of the MDT must gather and consider data and information on the child which is known at the time of the staffing. The assessment conducted by the MDT may also use an evidence-based assessment instrument or tool that is best suited for determining the specific decision of the staffing and the needs of the child and family.

DCF and CBC's must follow and support an MDT decision if the MDT participants reach a unanimous consensus decision. However, if participants cannot come to a unanimous consensus decision, the MDT facilitator must notify the court and DCF within 48 hours after the conclusion on the staffing. DCF must then determine how to address the issues raised at the staffing by what is in the child's best interest.

#### Effect of the Bill - Child Welfare System

The bill requires DCF or CBC's to invite a representative from DJJ to MDT staffings when the child is dually involved with DCF and DJJ. This ensure that the necessary professionals who are involved with the child have an opportunity to be part of the discussion and decision being made at the MDT staffing.

#### **Older Foster Youth**

#### Current Situation

Young adults who age out of the foster care system have trouble achieving self-sufficiency. Compared to young adults without foster care involvement, these young adults are less likely to earn a high school diploma or GED, or attend college. They are more likely to suffer from mental health problems, have a higher rate of criminal justice system involvement, have difficulty achieving financial independence, need public assistance, and experience housing instability and homelessness.

In Federal Fiscal Year 2017, around 189,000 teens and young adults spent at least one day in foster care.<sup>55</sup> Of those who left care during that year, more than 19,000 aged out of care. This generally means youth reached a state's legal age of adulthood without reaching permanency.

<sup>&</sup>lt;sup>55</sup> Congressional Research Services, John H. Chafee Foster Care Program for Successful Transition to Adulthood (Jan. 15, 2019) https://fas.org/sgp/crs/misc/IF11070.pdf

In State Fiscal Year (SFY) 2020-21, 1,047 young adults started the year at 17 years of age in Florida's foster care system.<sup>56</sup> Of those, 862 (82%) aged out of care at the age of 18. Such foster youth can elect to enter Florida's extended foster care program if they meet certain requirements. Of these, 477 entered extended foster care and were eligible to receive foster care services until age 21 (or 22 if disabled). <sup>57</sup>

#### Independent Living Services

Under s. 39.6035, F.S., DCF and CBC's, in collaboration with the caregiver and any other individual whom the child would like to include, must assist the child in developing a transition plan out of foster care during the year after a child turns 16. The transition plan must address specific options for the child to use in obtaining services, including housing, health insurance, education, financial literacy, a driver license, and workforce support and employment services. The transition plan must be updated as needed before the child turns 18. During the transition plan process, children should be informed of all the independent living services Florida provides to allow the child to decide what independent living program would best fit his or her needs. However, statute does not currently require DCF and CBC's to inform children of all the available independent living services during the transition plan process.

Florida provides independent living services to older youth to help them transition out of foster care and to prepare them to become self-sufficient adults. Florida's independent living services include extended foster care, which applies to young adults who were in licensed foster care upon turning 18.<sup>58</sup> Florida also offers two other independent living programs: Postsecondary Education Services and Supports (PESS) and Aftercare Services. The following table provides information on the eligibility to participate in Florida's independent living programs and the services provided by each program.

Program	Eligibility	Services
Extended Foster Care (EFC)	<ul> <li>Young adults who turned 18 in foster care and are:</li> <li>Completing high school or its equivalent; or</li> <li>Enrolled in college or vocational schooling; or</li> <li>Working at least 80 hours per month.</li> </ul> To stay in EFC, the young adult must: <ul> <li>Meet with a case manager every month.</li> <li>Continue to participate in at least one of the required activities above.</li> <li>Attend court reviews every six months.</li> </ul>	Young adults maychoose to remain in licensed foster care and receive foster care services until the age of 21 (22 with a disability).
Postsecondary Education Services and Support (PESS)	<ol> <li>Young adults who turned 18 in foster care and spent at least 6 months in licensed out-of-home care before age 18.</li> <li>Young adults who are at least 18 and were adopted from foster care after age 16 or were placed with a court-approved guardian after spending at least 6 months in licensed foster care within the 12 months immediately preceding such adoption or placement; and         <ul> <li>Have earned a high school diploma or equivalent; and</li> <li>Are attending a college or vocational school that is Florida Bright Futures eligible.</li> </ul> </li> </ol>	<ul> <li>\$1,256 per month for: <ul> <li>Housing</li> <li>Utilities</li> <li>Living expenses</li> </ul> </li> <li>Available until the age 23.</li> </ul>

<sup>&</sup>lt;sup>56</sup> Email from John Paul Fiore, Legislative Affairs Director, Florida Department of Children and Families, Updated Info, Jan. 20, 2022 (on file with the House Children, Families, and Seniors Subcommittee). <sup>57</sup> Id.

<sup>&</sup>lt;sup>58</sup> Ch. 2013-178, L.O.F.

	oung adults who turned 18 while in licensed foster care, but are not yet 23, nd • Are <i>not</i> in EFC; <b>or</b> • Are <i>not</i> in PESS.	<ul> <li>Mentoring</li> <li>Tutoring</li> <li>Substance abuse treatment</li> <li>Counseling</li> <li>Job and career skills training</li> <li>Temporaryfinancial assistance for necessities</li> </ul>
--	---	---

#### Postsecondary Education Services and Support Program

Since the passage of the Foster Care Independence Act of 1999, federal law has encouraged states to create programs to support a continuum of services to youth aging out of foster care. As part of the Florida's Road-to-Independence program, the Postsecondary Education Services and Support (PESS) program provides eligible youth with financial assistance to complete postsecondary education.

DCF must advise the availability of PESS and must provide information on the criteria and application process for PESS to children and young adults leaving, or who were formerly in, foster care; their caregivers; case managers; guidance and family services counselors; principals or other relevant school administrators; and guardians ad litem.<sup>59</sup> DCF or the CBC must annually determine whether a young adult meets the eligibility requirements for a renewal award for the subsequent year.<sup>60</sup> PESS services are terminated upon the child turning 23, or if the child no longer meets eligibility requirements.

Young adults in PESS drop out of postsecondary education due to limited support and financial hardship. The current amount received has not changed since 2013, and young adults find the amount inadequate to support housing and other necessities.<sup>61</sup> Some young adults must get jobs to make up the difference, which results in them falling behind in meeting the academic requirements to participate in PESS.<sup>62</sup>

Additionally, some young adults participate in PESS to receive the financial stipend but they do not have the skills necessary to succeed in postsecondary education and live independently.<sup>63</sup> Although some CBC's assist young adults in meeting skill deficits, there is no requirement for the young adult to receive an assessment and have the opportunity to strengthen skill deficits prior to participation in PESS. Young adults receive the financial stipend without knowing how to budget money appropriately to meet their financial needs. This could be the first time the young adult receives a significant amount of money, but there is no requirement for DCF or CBC's to work with young adults on financial literacy. Young adults also exit PESS without a transition plan to live independently and be self-sufficient. There no requirement for DCF or CBC's to work with young adults prior to exiting PESS to develop a transition plan that details how the young adult will live independently and be self-sufficient without the financial stipend provided under PESS.

In SFY 2019-20, 809 young adults were in PESS.64

#### Postsecondary Education Support

Section 409.1452, F.S., requires the Department of Children and Families (DCF) to work in collaboration with the Board of Governors, the Florida College System, and the Department of Education to address the need for a comprehensive support structure in the academic arena to assist

<sup>&</sup>lt;sup>59</sup> S.409.1451(2)(d)1., F.S.

<sup>&</sup>lt;sup>60</sup> S. 409.1451(2)(d)3., F.S.

<sup>&</sup>lt;sup>61</sup> Children, Families, and Seniors Subcommittee Questions, Answered by Florida Youth SHINE Youth and Young Adults (on file with the Children, Families, and Seniors Subcommittee).

<sup>&</sup>lt;sup>62</sup> Id. <sup>63</sup> Id.

<sup>&</sup>lt;sup>64</sup> Florida Department of Children and Families, *Independent Living Services Annual Report* (Jan. 31, 2021),

https://www.myflfamilies.com/service-programs/child-

welfare/lmr/docs/2021LMRs/Independent Living Services 2020 Annual Report.pdf.

current or former foster youth in making the transition from a structured care system into an independent living setting.

To accomplish this, campus coaching positions provide current and former foster youth with dedicated, on-campus support. DCF determines which state universities or colleges offer a campus coaching position based on departmental demographic data indicating the greatest need.<sup>65</sup> The campus coaching positions are employees of the educational institutions. The Chancellors of the Florida College System and the Board of Governors must report annually to DCF specific data about the children and young adults served by the campus coaches.

Seven out of 12 Florida universities and seven out of 28 Florida colleges have a campus-based coach identified on campus.<sup>66</sup>

Tuition and Fee Exemption

Section 1009.25(1)(c) and (d), F.S., allows former foster youth to be exempt from the payment of tuition and fees at a school district that provides workforce education programs, Florida College System institution, or state university. A former foster youth is eligible for the exemption if that youth:

- Is or was, at the time of turning 18, in the custody of DCF or in the custody of a relative or nonrelative participating in the Relative Caregiver Program under s. 39.5085, F.S., or the Guardianship Assistance Program under s. 39.6225, F.S.
- Was placed in guardianship by the court after spending at least six months in foster care after turning 16.
- Was adopted from the foster care system after May 5, 1997.

#### Effect of the Bill – Older Foster Youth

#### Independent Living Services

The bill requires DCF and CBC's to provide information about independent living services and programs during the transition plan process. The bill requires information to be tailored to the individual needs and plans of the child, including, at a minimum, the specific benefits of each program and how such benefits meet the needs and plan of the child, the advantages and disadvantages of participation in each program, and the financial value of each program to the child. The bill also requires the child to sign a document indicating that he or she received that information, discussed it with a CBC representative, understands how the services and benefits would meet his or her needs and would assist the youth in accomplishing future plans.

#### Postsecondary Education Services and Supports

The bill increases the monthly stipend awarded to young adults in PESS from \$1,256 to \$1,720 to assist young adults in meeting their needs while in postsecondary education.

The bill also requires DCF or CBC's to assess a young adult's financial literacy and executive functioning, self-regulation, and similar skills that are important for successful completion of postsecondary education. The bill requires such assessment to be included in the young adult's transition plan required under s. 39.6035, F.S. DCF or CBC's must do the assessment prior to the

<sup>65</sup> S. 409.1452, F.S.

<sup>&</sup>lt;sup>66</sup> Department of Children and Families, Agency Bill Analysis 2022 HB 7065 (Feb. 21, 2022).

young adult's receiving funding for PESS and must provide information and referral to the young adult as needed to assist him or her in strengthening necessary skills within a reasonable time after completion of the assessment.

The bill also requires DCF or CBC's to work with a young adult participating in PESS to create a financial plan that is guided by the young adult's financial goals to meet his or her needs while in postsecondary education. The financial plan must be included in the young adult's transition plan required under s. 39.6035, F.S., and must be reviewed with the young adult and updated, if necessary, every six months until the young adult no longer receives PESS funding.

The bill requires DCF or CBC's to review with the young adult his or her transition plan required under s. 39.6035, F.S., during the year before the young adult graduates from postsecondary education or the year before the young adult turns 23, whichever occurs first. DCF or the CBC must ensure the transition plan includes an assessment of the young adult's current and future needs and challenges for self-sufficiency and address, at a minimum, how the young adult will meet his or her financial needs and obligations when PESS funding is no longer provided.

#### Postsecondary Education Support and Tuition and Fee Exemption

The bill amends s. 409.1452, F.S., to require on-campus liaisons to provide children and young adults currently or formerly in foster care or who are experiencing homelessness with on-campus support. The bill requires each institution where a student is exempt from the payment of tuition and fees under s. 1009.25, F.S., to have, at a minimum, a knowledgeable, accessible, and responsive staff member who can provide effective assistance to students in resolving any problems related to use of the exemption. The bill allows postsecondary institutions to provide coaching services and other supports, in addition to liaisons, to such students to promote their successful completion of postsecondary education and transition to independent living.

The bill also requires postsecondary institutions to maintain the original documentation submitted regarding a child or young adult's involvement in the child welfare system that confers eligibility for the tuition and fee exemption. The bill prohibits the postsecondary institution from making additional requests for such documentation.

#### **Children's Initiatives**

#### **Current Situation**

In 2008, the Legislature created s. 409.147, F.S., which established children's initiatives. Florida children's initiatives assist disadvantaged areas within the state in creating a community-based service network that develops, coordinates, and provides quality education, accessible health care, youth development programs, opportunities for employment, and safe and affordable housing for children and families living within that area.<sup>67</sup>

Section 409.147, F.S., outlines the process for a county or municipality (or designated area) to apply to the Ounce of Prevention Fund of Florida, Inc. (Ounce) to designate an area as a children's initiative. The governing body of the county or municipality must first adopt a resolution finding the area has issues related to poverty, that changes are necessary for the area to improve, and that resources are necessary for revitalization of the area.<sup>68</sup> The county or municipality must then establish a children's initiative planning team and develop and adopt a strategic community plan.<sup>69</sup> Once a county or municipality has completed these steps, it must create a not-for-profit corporation to facilitate fundraising and secure broad community ownership of the children's initiative.<sup>70</sup>

<sup>68</sup> S. 409.147(4)(a), F.S.

<sup>&</sup>lt;sup>67</sup> S. 409.147(1)(b), F.S.

<sup>&</sup>lt;sup>69</sup> S. 409.147(5), 409.147(6), F.S.

<sup>&</sup>lt;sup>70</sup> S. 409.147(7), F.S.

There are five children's initiatives in Florida:71

- New Town Success Zone in Jacksonville.
- Miami Children's Initiative.
- Parramore Kidz Zone in Orlando.
- Sulphur Springs Neighborhood of Promise in Tampa.
- Overtown Children and Youth Coalition in Miami.

Current law does not authorize state funding for children's initiatives, or establish eligibility criteria for children's initiatives to receive state funding. However, Ounce of Prevention has historically obtained nonrecurring funding for children's initiatives through local funding requests.<sup>72</sup> This results in varying services provided by each children's initiative based on level of funding available.

#### The Ounce of Prevention Fund of Florida

The Ounce is a private, nonprofit corporation dedicated to shaping prevention policy and investing in innovative prevention programs that provide measurable benefits to Florida's children, families, and communities.<sup>73</sup> The Ounce identifies, funds, supports, and tests innovative programs to improve the life outcomes of children, preserve and strengthen families, and promote healthy behavior and functioning in society.<sup>74</sup> Current law identifies the Ounce as the only organization able to designate areas in Florida as children's initiatives.<sup>75</sup>

#### Effect of the Bill - Children's Initiatives

The bill requires children's initiatives to update strategic community plans every five years to reflect, at a minimum, the current status of the area served by the children's initiative, the goals, objectives, and strategies for each focus area, and the tasks required to implement the strategies the following year. The bill requires the Ounce to directly provide technical assistance to the children's initiative corporations to facilitate achievement of the strategic community plans.

The bill also sets requirements for children's initiatives to receive state funding. Unless otherwise specified in the general appropriations act, a children's initiative must be awarded state funding through a performance-based contract that links payments to achievement of outcomes directly related to the goals, objectives, strategies, and tasks outlined in the strategic community plan. It also sets the priority for funding to go to children's initiatives being established in counties which do not currently have an initiative.

#### Child Support

**Current Situation** 

#### Title IV-D Cases

Title IV-D (IV-D) refers to Title IV, Part D of the Social Security Act, which is the federally funded, state administered child support enforcement program.<sup>76</sup> The IV-D program is administered by the federal Office of Child Support Enforcement (OCSE), within the United States Department of Health and

<sup>74</sup> Id.

<sup>&</sup>lt;sup>71</sup> The Ounce of Prevention Fund of Florida, *Children's Initiative Communities in Florida*, <u>https://ounce.org/fci\_communities.html</u> (last visited Feb. 1, 2022).

<sup>&</sup>lt;sup>72</sup> See, e.g., Fiscal Year 2021-22, Conference Report of SB 2500, specific appropriations 1180 and 1502; Fiscal Year 2020-21, Conference Report of HB 5001, specific appropriations 1196.

<sup>&</sup>lt;sup>73</sup> The Ounce of Prevention Fund of Florida, <u>https://www.ounce.org/</u> (last visited Jan. 28, 2022).

<sup>&</sup>lt;sup>75</sup> S. 409.147(4), F.S.

Human Services. The OCSE oversees the national child support program and partners with state and local child support agencies to encourage parental responsibility so that children receive financial, emotional, and medical support from both parents, even when they live in separate households.<sup>77</sup> The OCSE does not provide services directly to families, but helps state child support agencies develop, manage, and operate their child support programs effectively and according to federal law.<sup>78</sup>

As Florida's IV-D agency,<sup>79</sup> the Department of Revenue (DOR) is responsible for collecting and enforcing child support.<sup>80</sup> The Child Support Program provides child support services to over one million children and collects over a billion dollars in child support each year.<sup>81</sup> The Child Support Program works with parents, employers, financial institutions, the Internal Revenue Service, state and local agencies, and courts throughout the state to receive timely child support payments and also works with families and partners to:<sup>82</sup>

- Locate parents, employers, and assets;
- Establish paternity;
- Establish and modify child support orders;
- Collect and disburse child support payments; and
- Monitor and enforce child support orders.

Child support services are available even if a parent lives in another state or country. To receive the nocost services from the Child Support Program, families either complete an application for services or are automatically referred because a parent is receiving cash or food assistance.<sup>83</sup>

The DOR offers child support services in all but two Florida counties, partnering with the State Attorney's Office for services in Miami-Dade County and the Manatee County Clerk of Court for services in Manatee County.

Other than contacting DOR directly, there is currently no accessible resource for obligors who are having difficulty paying child support due to economic hardship.

#### Non-IV-D Cases

A non-IV-D child support case is a case in which a court has determined that income withholding for support is required and neither the employee/obligor nor the custodial party/obligee has applied for, or is receiving, child support services through their state's IV-D agency.

#### Delinquent Child Support Payments

When an obligor is delinquent in making required child support payments, DOR may increase the amount of the monthly support obligation to include amounts for delinquencies.<sup>84</sup> If the obligor is not subject to income deductions, DOR must notify the obligor of his or her delinquency and of DOR's intent to require an additional 20 percent of the monthly obligation amount to allow for collection of the delinquency unless, within 20 days, the obligor pays the delinquency in full or files a petition with the circuit court to contest the delinquency status.<sup>85</sup>

<sup>&</sup>lt;sup>77</sup> Id.

<sup>&</sup>lt;sup>78</sup> U.S. Department of Health & Human Services, Office of Child Support Enforcement (OCSE), An Office of the Administration for Children & Families, *About the Office of Child Support Enforcement*, <u>https://www.acf.hhs.gov/css/about</u> (last visited Jan. 28, 2022). <sup>79</sup> S. 409.2557(1), F.S.

<sup>&</sup>lt;sup>80</sup> See s. 61.13, F.S.

<sup>&</sup>lt;sup>81</sup> Florida Department of Revenue (DOR), Child Support Program: Overview 2019,

https://floridarevenue.com/childsupport/Documents/pdf/CS-1003x Child Support Overview Presentation External 2020 FFY 2018-19.pdf (last visited Jan. 28, 2022).

<sup>&</sup>lt;sup>82</sup> Id. at 7.

<sup>&</sup>lt;sup>83</sup> Id. at 5.

<sup>&</sup>lt;sup>84</sup> S. 409.2564(9)(a), F.S. <sup>85</sup> S. 409.2564(9)(b), F.S.

Statue currently doesn't require the notification information to include information on how the obligor can access services if the obligor is having trouble paying child support due to economic hardship.

#### Non-Custodial Parent Employment Program

The Non-Custodial Parent Employment Program (NCPEP) assists unemployed or underemployed noncustodial parents in establishing a pattern of regular child support payments by obtaining and maintaining employment.<sup>86</sup> The NCPEP currently serves families in Hernando, Hillsborough, Pasco, Pinellas, and Miami-Dade counties. Since 1996, the program has assisted 20,070 unduplicated clients impacting 52,182 children. In 2020-21, over 67 percent of NCPEP clients obtained and maintained employment.<sup>87</sup>

#### Effect of the Bill - Child Support

The bill requires DOR to establish on its website a dedicated webpage that provides information to obligors who have difficulty paying child support due to economic hardship, and provide a link to the webpage on the main child support page. The bill requires the webpage to be in plain language, and include, at a minimum, information on how an obligor can modify a child support order, information on how to access services from CareerSource Florida and organizations receiving grants that assist non-custodial parents meet child support obligations, and hyperlinks to the CareerSource Florida website.

The bill requires the delinquent child support payments notification provided to obligors to be in writing and include information on how the obligor can access the webpage mentioned above and information on how to access services through CareerSource Florida and organizations receiving grants that assist non-custodial parents meet child support obligations.

The bill requires Department of Economic Opportunity to award grants to organizations that assist noncustodial parents, who are unemployed or underemployed and have difficulty meeting child support obligations, become self-sufficient and establish a successful pattern of meeting child support payments.

#### **DCF Reports**

#### Current Situation

Several statutes require DCF to submit reports on various topics to the Legislature:

- <u>False Hotline Reports</u>: Section 39.205(7), F.S., requires DCF to submit an annual report detailing the number of false reports referred to law enforcement for consideration of an investigation. This report has consistently indicated that the vast majority of hotline reports are made in good faith. In FY 2019-20, 0.18 percent of reports were suspected as being false. For the last five fiscal years, the percent of false reports have been below 0.30%, with a five-year average of 0.18%.
- <u>CBC Financial Review</u>: Section 409.996(3), F.S. requires DCF to annually conduct a comprehensive, multiyear review of the revenues, expenditures, and financial positions of CBC's. The report must cover the most recent two consecutive fiscal years. The review must include a comprehensive system-of-care analysis and all CBC's must develop and maintain a plan to achieve financial viability. DCF's review and CBC plans must be submitted to the Governor and the Legislature by November 1 of each year. DCF reconciles all CBC accounting

 <sup>&</sup>lt;sup>86</sup> Gulf Coast Jewish Family and Community Services, Inc., Children & Family Services, <u>https://gulfcoastjewishfamilyandcommunityservices.org/children-family-service/</u> (last visited Feb. 7, 2022).
 <sup>87</sup> Gulf Coast Jewish Family and Community Services, Inc., Non-Custodial Parent Employment Program: 2020-2021, <u>https://gulfcoastjewishfamilyandcommunityservices.org/wp-content/uploads/2021/12/NCPEP\_Results\_Aug2021.pdf</u>.

for the prior fiscal year around September 30, which cause a tight turnaround for finalization and review of the required report.

• <u>Performance Report:</u> S. 409.997(3), F.S., requires DCF to submit an annual Results Oriented Accountability performance report to the Governor and the Legislature by October 1 of each year. The report describes the current status of the community-based child welfare system of care. Because the current due date of the report is October 1 of each year, it uses draft data from May and June for the fiscal year. This does not allow inclusion of final annualized child welfare data for the fiscal year.

#### Effect of the Bill - DCF Reports

The bill amends several statutes to remove or adjust the due dates for legislatively required reports. Specifically, the bill:

- Repeals the requirement to submit a report to the Governor and the Legislature on false reporting of child abuse, abandonment, and neglect.
- Amends the due date of the CBC financial review report to be December 1 rather than November 1. This change will allow DCF more time to reconcile all CBC accounting for the prior fiscal year.
- Amends the due date of the performance report to be November 15 rather than October 1. This allows the inclusion of final annualized child welfare data for the fiscal year.

The bill provides an effective date of July 1, 2022.

#### **II. FISCAL ANALYSIS & ECONOMIC IMPACT STATEMENT**

- A. FISCAL IMPACT ON STATE GOVERNMENT:
  - 1. Revenues:

None.

2. Expenditures:

The bill has a significant, negative, recurring fiscal impact on DEO and DCF. The FY 2022-23 GAA provides \$60,173,128 to fund various provisions of the bill. The GAA includes the following appropriations attributable to the estimated costs of the bill:

- \$27,585,000 in recurring general revenue to DCF to award grants that expand mentorship programs for at-risk boys, grants that address the comprehensive needs of fathers, grants specifically for evidence-based programs that provide parenting education for fathers, and for the Responsible Fatherhood Initiative.
- \$4,200,000 in recurring general revenue to DCF to fund new or existing Children's Initiatives.
- \$4,420,000 in recurring general revenue to the Department of Health to integrate fatherhood programs into home visiting programs.
- \$7,050,000 in recurring general revenue to the Department of Economic Opportunity to award grants to entities to provide Non-Custodial Parent Employment Programs statewide.

The bill has a negative fiscal impact on CBC's to implement its provisions related to hiring father engagement specialists and increasing the financial stipends to young adults participating in the Postsecondary Education Services and Support (PESS) program, which is funded through the FY 2022-23 GAA. Specifically, the GAA appropriates:

- \$2,855,376 in recurring general revenue to hire father engagement specialists and to enhance services to fathers of children involved, or at-risk of involvement, in the child welfare system.
- \$8,352,000 in recurring general revenue to increase the PESS financial assistance stipend.
- \$5,710,752 in recurring general revenue to support former foster youth success in PESS, including readiness assessments before entering postsecondary education and helping enhance the skills of such young adults, providing ongoing support after entering postsecondary education, and creating transition plans to ensure a successful transition to adulthood after completion of the PESS program.
- B. FISCAL IMPACT ON LOCAL GOVERNMENTS:
  - 1. Revenues:

None.

2. Expenditures:

None.

- C. DIRECT ECONOMIC IMPACT ON PRIVATE SECTOR:
- D. FISCAL COMMENTS:

None.

#### "Amendment to Limit Government Interference with Abortion (23-07)."

#### Floridians Protecting Freedom's Third Submission to the

#### Financial Impact Estimating Conference (FIEC)

We respectfully submit this third submission to provide additional information on the issue of cost savings to the state, and particularly Medicaid cost savings, expected as a result of passage of the Amendment to Limit Government Interference with Abortion.

Susan B. Anthony Pro-Life America (SBA) has raised in their Oct. 31, 2023, submission the suggestion that Medicaid costs to the state may rise if the amendment were to go into effect. However, based on the economic research and data comparing health costs and health risks of pregnancy and childbirth as compared to abortion with regards to Medicaid-eligible pregnant patients, it seems much more likely and plausible that Medicaid costs to the state would decrease due to the Amendment. The Amendment would limit government interference with abortion before viability or when necessary to protect the patient's health, as determined by the patient's healthcare provider. In the absence of this Amendment, contrary to assertions by Opponents, Medicaid costs to the state will rise as Medicaid-eligible pregnant patients will be forced to continue pregnancies against their will and bring into the world children that they have already determined they are unable to raise and support. Please see below discussion:

- Pregnancy and childbirth are significantly more expensive than abortion. The Amendment would thus decrease costs, including Medicaid costs, to the state.
- Pregnancy and childbirth are significantly more risky to a pregnant patient's health than abortion (which is incredibly safe) and thus continued pregnancy and childbirth results in increased healthcare costs. The Amendment would thus decrease costs, including Medicaid costs, to the state.
- The Florida Supreme Court has determined that the state's Constitutional right to privacy governing abortion does not require state funding of abortions, thus any costs at this point would be speculative and indirect at best.

## 1. Pregnancy and childbirth are significantly more expensive than abortion. The Amendment would thus decrease costs, including Medicaid costs, to the state.

On average, childbirth costs approximately \$18,865, including pregnancy, delivery, and postpartum care (vaginal delivery costs approximately \$15,000 and cesarean section costs approximately \$26,000).<sup>1</sup> For Medicaid-eligible Floridians, Medicaid covers the majority of

<sup>&</sup>lt;sup>1</sup> Rivelli, Elizabeth, "How Much Does it Cost to Have a Baby, 2023 Averages," Forbes (March 1, 2023), <u>https://www.forbes.com/advisor/health-insurance/average-childbirth-cost/</u>.

these costs.<sup>2</sup> Moreover, 46% of all births in Florida are covered by Medicaid. In 2021, there were almost 100,000 births covered by Medicaid in Florida.<sup>3</sup>

Thus, the Medicaid costs to the state for continuing pregnancies far outweigh any costs from Medicaid-eligible women having medically necessary abortions, which cost on average \$700 and are not subject to public funding per the Hyde Amendment, except for the narrow circumstances of rape, incest, and protecting the life of the pregnant patient.

#### Medicaid-Eligible Women & Children

Medicaid coverage is critical to the health care of millions of women. Medicaid programs must cover pregnant women who meet the federal income requirements.

In addition to Medicaid covering the costs of healthcare related to forced pregnancy and forced labor and delivery in the absence of the Amendment, there would be direct costs related to the Medicaid-eligible born children until they reach adulthood.

More than <u>5.2 million Floridians were enrolled in Medicaid</u> in 2022 and about half of them are children, according to the state's Agency for Health Care Administration, which administers the program.<sup>4</sup> The number of Medicaid-eligible women of childbearing age (approx. 14-45) in Florida is critical to any discussion of increased Medicaid costs to the state in the absence of the Amendment.

2. Pregnancy and childbirth are significantly more risky to a pregnant patient's health than abortion (which is incredibly safe) and thus continued pregnancy and childbirth result in increased healthcare costs. The Amendment would thus decrease costs, including Medicaid costs, to the state.

Access to abortion care under the initiative will likely decrease state Medicaid healthcare costs and improve health outcomes due to pregnancy-related complications and maternal morbidity and mortality rates.<sup>5</sup>

Severe maternal morbidity is defined as unexpected outcomes of labor and delivery that result in significant short- or long-term consequences to health. The severe maternal morbidity rate has been increasing. In 2021, the rate of such complications in Florida was 23.8 per 1,000 delivery

https://www.miamiherald.com/news/health-care/article261870245.html.

<sup>5</sup> The Commonwealth Fund, "New Report: Pregnancy and Delivery Complications Cost the United States Billions," (Nov. 12, 2021), <u>https://www.commonwealthfund.org/press-</u>release/2021/new-report-pregnancy-and-delivery-complications-cost-united-states-billions.

<sup>&</sup>lt;sup>2</sup> *Id. See also* Hart, Robert, "It Costs Nearly \$20,000 to Have a Baby in the U.S. Study Finds," Forbes (July 13, 2022), <u>https://www.forbes.com/sites/roberthart/2022/07/13/it-costs-nearly-20000-to-have-a-baby-in-the-us-study-finds/?sh=3c0f07332924.</u>

<sup>&</sup>lt;sup>3</sup> Florida Health Charts, Births Covered by Medicaid

https://www.flhealthcharts.gov/ChartsDashboards/rdPage.aspx?rdReport=Birth.Dataviewer&cid=595.

<sup>&</sup>lt;sup>4</sup> Chang, Daniel, "Florida Will Extend Medicaid Coverage to New Mothers For a Full Year Following Childbirth," Miami Herald (May 28, 2022),

hospitalizations.<sup>6</sup> Racial disparities persist in the severe maternal morbidity rate. For example, Black women on Medicaid have a 73% higher severe maternal morbidity rate than white women.<sup>7</sup>

For Medicaid recipients, a severe maternal morbidity event increased per-patient costs 175%, from 9,652 to 26,513.<sup>8</sup>

#### Additional Costs Due to Other Pregnancy-Related Complications

Being forced to continue a pregnancy also includes a risk of experiencing complications that while not life-threatening, require increase medical costs to the state for Medicaid-eligible patients, including emergency c-sections, infections, and significant blood loss, as well as prenatal and post-partum depression.

Pregnancy complications increase the average cost of a vaginal delivery by 16% and a c-section delivery by 18%, while childbirth complications increase the average cost of these deliveries by 63% and 52% respectively.<sup>9</sup>

The Center for Disease Control found that 1 in 8 women with a recent live birth experience symptoms of postpartum depression.<sup>10</sup> Additionally, the Turnaway Study documented the mental health effects of being forced to carry a pregnancy to term.<sup>11</sup> The study found that those who were unable to have abortions because they were past the gestational age limit suffered adverse physical and mental challenges, as well as economic challenges. The Turnaway study also found no evidence of mental health problems related to having an abortion. In fact, it found that 95

<sup>6</sup> Florida Health Charts, Severe Maternal Morbidity,

https://www.cdc.gov/mmwr/volumes/69/wr/mm6919a2.htm.

https://www.flhealthcharts.gov/charts/LoadPage.aspx?l=rdPage.aspx?rdReport=NonVitalInd.Dat aviewer&cid=0867.

<sup>&</sup>lt;sup>7</sup> Racial and Ethnic Disparities in Maternal Health, Blue Cross Blue Shield, The Health of America Report (Sept. 21, 2022). <u>https://www.bcbs.com/the-health-of-america/reports/racial-and-ethnic-disparities-maternal-health</u>.

<sup>&</sup>lt;sup>8</sup> Black, Christopher M. et al. "Costs of Severe Maternal Morbidity in U.S. Commercially Insured and Medicaid Populations: An Updated Analysis." *Women's health reports* vol. 2,1 443-451. (Sep. 27, 2021), <u>https://www.ncbi.nlm.nih.gov/pmc/articles/PMC8524749/</u>.

<sup>&</sup>lt;sup>9</sup> "Trends in Pregnancy and Childbirth Complications in the U.S.," Blue Cross Blue Shield, Maternal Health (June 17, 2020), <u>https://www.bcbs.com/the-health-of-america/reports/trends-in-pregnancy-and-childbirth-complications-in-the-us</u>.

<sup>&</sup>lt;sup>10</sup> Bauman BL, Ko JY, Cox S, et al. "Vital Signs: Postpartum Depressive Symptoms and Provider Discussions About Perinatal Depression – United States, 2018," MMWR Morbidity Mortality Weekly Report (May 15, 2020),

<sup>&</sup>lt;sup>11</sup> Research on Abortion Care, Introduction to the Turnaway Study (2022), https://www.ansirh.org/sites/default/files/2022-

<sup>&</sup>lt;u>12/turnawaystudyannotatedbibliography122122.pdf</u>; *see also* Frost, Dan, "Turnaway Study Shows Impact on Abortion-Access on Well-Being," University of California San Fransisco (June 30, 2022), <u>https://www.ucsf.edu/news/2022/06/423161/ucsf-turnaway-study-shows-impact-abortion-access</u>.

percent of people who chose to have abortions reported that it was the right decision for them when interviewed over the next five years.<sup>12</sup>

#### Comparing Abortion Mortality Data

In 2021, the maternal mortality rate was 32.9 deaths per 100,000 live births.<sup>13</sup> In contrast, the fatality rate for abortions for 2013–2019 was 0.43 deaths per 100,000 legal induced abortions.<sup>14</sup> The CDC identified only four abortion-related deaths in the United States for 2019, out of a total of approximately 620,000 abortions.<sup>15</sup>

Racial disparities persist in the maternal mortality rate:

- 69.9 deaths per 100,000 live births among Black women
- 28 deaths per 100,000 live births among Hispanic persons.
- 26.6 deaths per 100,000 live births among non-Hispanic White persons.

The six most frequent underlying causes of pregnancy-related death are as follows: mental health conditions (22.7%), hemorrhage (13.7%), cardiac and coronary conditions (12.8%), infection (9.2%), thrombotic embolism (8.7%), and cardiomyopathy (8.5%).<sup>16</sup>

### The Amendment Will Result in Better Health Outcomes Decreasing Medicaid costs

The Amendment will ensure that OBGYNs are not driven from the state in order to practice their profession without fear of criminalization. In states where abortion is criminalized, there are fewer and fewer OBGYNs willing to remain or move to those states as they are precluded by the government from providing the best practice medical care for their patients. Additionally, according to the Association of American Medical Colleges, "fewer doctors are applying for

https://www.cdc.gov/nchs/data/hestat/maternal-mortality/2021/maternal-mortality-rates-2021.htm#fig1.

https://www.cdc.gov/mmwr/volumes/71/ss/ss7110a1.htm.

"Pregnancy and Mortality Surveillance System,"

 $<sup>^{12}</sup>$  *Id*.

<sup>&</sup>lt;sup>13</sup> Hoyert, Donna L., "Maternal Mortality Rates in the United States, 2021," National Center for Health Statistics Centers for Disease Control (2023),

<sup>&</sup>lt;sup>14</sup> Kortsmit, Katherine, et al. "Abortion Surveillance – United States, 2020," MMWR Surveillance Summary 2022; 71(No. SS-10),

<sup>&</sup>lt;sup>15</sup> Id.

<sup>&</sup>lt;sup>16</sup> Trost, Susanna, et al. "Pregnancy-Related Deaths: Data from Maternal Mortality Review Committees in 36 US States," 2017–2019, CDC

https://www.cdc.gov/reproductivehealth/maternal-mortality/docs/pdf/Pregnancy-Related-Deaths-Data-MMRCs-2017-2019-H.pdf (analyzing data on 1,018 pregnancy-related deaths among residents of 36 states from 2017–2019); *see also* Centers for Disease Control and Prevention,

https://www.cdc.gov/reproductivehealth/maternal-mortality/pregnancy-mortality-surveillancesystem.htm.

residencies in states where there are abortion bans, like Florida."<sup>17</sup> Fewer OBGYNs in abortionban states will lead to worse health outcomes for all patients experiencing pregnancy and delivery related health risk complications, and thus higher Medicaid costs. Due to the exodus of physicians from abortion-ban states, these "maternity care deserts" will result in worse health outcomes, greater hospital utilization, and increased Medicaid costs to the state.<sup>18</sup>

Florida is the most expensive state for emergency room visits.<sup>19</sup> Particularly for Florida's uninsured population, Medicaid recipients, as well as state employees, these healthcare and hospital costs may negatively impact state budgets.

Abortion bans force people to continue pregnancies even when there are significant health concerns. Researchers have found that a total abortion ban could increase the number of maternal deaths by 24 percent, with the greatest impact on Black women, at 39 percent.<sup>20</sup>

A 2021 study found that abortion legalization reduced maternal mortality among Black women by 30-40%.<sup>21</sup>

# 3. The Florida Supreme Court has determined that the state's Constitutional right to privacy governing abortion does not require state funding of abortions, thus any costs at this point would be speculative and indirect at best.

<u>Background on ban on Medicaid funding for abortions</u>: Medicaid is a joint federal-state program designed to provide medical care to the poor. The Medicaid program in Florida is administered by AHCA.<sup>22</sup> The federal Hyde Amendment, passed in 1977, bans state use of federal Medicaid

<sup>&</sup>lt;sup>17</sup> Munoz, Luana, "Florida Sees Shortage of OBGYN Physicians," WESH (June 29, 2023), <u>https://www.wesh.com/article/florida-obgyn-doctors-shortage/44392270#</u>.

<sup>&</sup>lt;sup>18</sup> Stolberg, Sheryl Gay, "As Abortion Laws Drive Obstetricians From Red-States, Maternity Care Suffers," New York Times (September 7, 2023).

https://www.nytimes.com/2023/09/06/us/politics/abortion-obstetricians-maternitycare.html#:~:text=Across%20the%20country%2C%20in%20red,are%20avoiding%20states%20l ike%20Idaho.

<sup>&</sup>lt;sup>19</sup> Learish, Jessica, "Emergency Room Visit Cost: The Most Expensive States," CBS News (December 4, 2020), <u>https://www.cbsnews.com/pictures/emergency-room-visit-cost-most-expensive-states/52/</u>.

<sup>&</sup>lt;sup>20</sup> Hoffman, L., et. al., (August 25, 2022), "State Abortion Bans Will Harm Women and Families' economic Security Across the U.S., Center for American Progress, <u>https://www.americanprogress.org/article/state-abortion-bans-will-harm-women-and-families-</u>economic-security-across-the-us/.

<sup>&</sup>lt;sup>21</sup> Myers, Caitlin and Welch, Morgan, "What Can Economic Research Tell Us About the Effect of Abortion Access on Women's Lives?" Brookings Institute (Nov. 30, 2021), https://www.brookings.edu/articles/what-can-economic-research-tell-us-about-the-effect-of-abortion-access-on-womens-lives/.

<sup>&</sup>lt;sup>22</sup> See Section 409.902, Fla. Stat.

dollars to pay for abortions except in three narrow circumstances -- where pregnancy is the result of rape or incest, or the abortion is "necessary to save the life of the woman."<sup>23</sup>

While the Hyde Amendment restricts federal funding, states may choose to use their own funding resources to cover abortions past these circumstances. In other words, states are permitted to provide additional services that go further than the federal Hyde Amendment's narrow exceptions and may opt to use their own funds to cover other medically necessary abortions for Medicaid beneficiaries.<sup>24</sup>

Currently, 32 states, including Florida, and the District of Columbia follow the federal Hyde amendment standards and provide coverage only in cases of life endangerment, rape, and incest. See the Guttmacher Institute's <u>chart of states that follow the Hyde Amendment</u> and those states that go further. For the states that go further than the Hyde Amendment standards, some of those states voluntarily chose to provide greater coverage and some of those states were court ordered to cover medically necessary abortions on state law claims.<sup>25</sup>

#### Florida Supreme Court Precedent

The Florida Supreme Court in *Renee B. v. Florida Agency for Health Care Administration*, found that Florida's following of the Hyde Amendment did not violate Floridians' constitutional right to privacy, which limited government interference with abortion.<sup>26</sup>

The Florida Supreme Court held:

The financial constraints that restrict an indigent woman's ability to enjoy the full range of constitutionally protected freedom of choice are the product not of governmental restrictions on access to abortions, but rather of her indigence. Although Congress has opted to subsidize medically necessary services generally, but not certain medically necessary abortions, the fact remains that the Hyde Amendment leaves an indigent woman with at least the same range of choice in deciding whether to obtain a medically necessary abortion as she would have had if Congress had chosen to subsidize no health care costs at all.

... Although the Florida Legislature has opted to subsidize medically necessary services generally, but not certain medically necessary abortions, the fact remains that Florida's Medicaid program leaves an indigent woman with at least the same

<sup>&</sup>lt;sup>23</sup> Renee B. v. Florida Agency for Health Care Administration, 790 So. 2d 1036, 1038 (Fla. 2001).

<sup>&</sup>lt;sup>24</sup> *Id.* (citing *Harris v. McRae*, 448 U.S. 297, 310, n. 16 (1980)(upholding constitutionality of Hyde Amendment and providing that Hyde Amendment does not place a limit on state funds and therefore states can choose to fund other procedures, including abortions, beyond those procedures that are funded by the Hyde Amendment)).

 <sup>&</sup>lt;sup>25</sup> Guttmacher Institute, "State Funding of Abortion Under Medicaid" (Aug. 31, 2023),
 <u>https://www.guttmacher.org/state-policy/explore/state-funding-abortion-under-medicaid</u>.
 <sup>26</sup> Renee B, 790 So. 2d at 1039-1041.

range of choice in deciding whether to obtain a medically necessary abortion as she would have had if the Legislature had chosen to subsidize no health care costs at all.<sup>27</sup>

SBA recognizes that the Hyde Amendment only requires funding for abortions in the narrow circumstances of rape, incest, and life of the mother, and that any state funding beyond that, while permitted, is not required. Moreover, SBA recognizes that Florida Supreme Court precedent upheld Florida's following of the Hyde Amendment. However, they assert that because some other states that have constitutional amendments protecting abortion access have sought to extend Medicaid coverage beyond the Hyde Amendment, that the FIEC should present this to voters as "as a possible outcome" of enacting the Amendment (SBA Oct. 3, 2023).

We note that correlation is not causation. Just because other state legislatures and governors may voluntarily choose to provide additional funding does not mean it is likely that Florida's governor and legislature would voluntarily choose to provide for additional funding beyond the Hyde Amendment. Similarly, just because other state's highest courts may have interpreted their constitutions to provide for additional funding beyond the Hyde Amendment, it is unknowable how Florida's Supreme Court would interpret the Amendment, if a case was brought before them. Far from being likely "direct costs" to the state, these alleged potential costs seem to be highly speculative and remote and contingent on potential future litigation outcomes at some distant point in time.

In contrast, there is a much more *immediate and direct likelihood of decreased state Medicaid costs* as a result of the Amendment. The Amendment would ensure that Medicaid-eligible women of child-bearing age would not be forced to continue pregnancies against their will and undergo labor and delivery, at significantly higher costs to the state.

Tab 9

# **Materials from Proponents**

From:	Nina Doorley <doorley@iwpr.org></doorley@iwpr.org>
Sent:	Friday, October 27, 2023 9:50 AM
То:	edrcoordinator
Cc:	Christine Clark
Subject:	Submission to FIEC Re: Amendment to Limit Government Interference with Abortion (23-07)
Attachments:	The-Economic-Impacts-of-Reproductive-Restrictions-in-Florida-FINAL.pdf

Good morning -

Please see the attached submission from the Institute for Women's Policy Research with regard to the economic impacts of reproductive restrictions in Florida.

As provided in the attached, "Abortion restrictions in Florida caused an economic loss totaling \$5.7 billion in 2022 alone (Table 1). Nearly 358,000 more women ages 15-44 could enter the workforce per year in Florida absent these restrictions (Table 1). Removing reproductive rights restrictions would strengthen Florida's economy and local businesses by improving women's participation in the labor force, and therefore their earnings."

We respectfully request that our submission be considered in the FIEC's review of the economic impacts of the Proposed Amendment to Limit Government Interference with Abortion (23-07).

If you have any questions or would like any additional information, please do not hesitate to contact me.

Thank you,

#### Nina Besser Doorley

*Pronouns: She/Her/Hers* Vice President, Policy and Strategic Initiatives | Institute for Women's Policy Research Ph: 703.220.7993 (mobile) | <u>doorley@iwpr.org</u> | <u>iwpr.org/give</u> | iwpr.org



\*\*\*My working day may not be your working day. Please don't feel obligated to reply to this email outside of your normal working hours.\*\*\*



## STATE POLICY AT A GLANCE

#### THE ECONOMIC IMPACTS OF REPRODUCTIVE HEALTH RESTRICTIONS IN FLORIDA

Laws and policies that limit access to reproductive health care have devastating and wide-ranging effects on women's lives, families, and entire communities. These include tangible economic impacts: restricting access to reproductive health care creates barriers to women's pursuit of education and their participation in the workforce. Women's overall earnings suffer as a result, and these restrictions have broader implications for the state's economy and labor force, as well. IWPR estimates show that reproductive health restrictions cost the Florida economy billions of dollars each year.

Prior to the Supreme Court's decision in *Dobbs v. Jackson Women's Health Organization* to overturn the constitutional right to abortion, Florida Governor Ron DeSantis signed into law a 15-week statewide abortion ban, effective July 1, 2022. Governor DeSantis subsequently signed a 6-week ban, passed in April 2023, but the implementation of the 6-week ban is contingent upon the outcome of legal challenges to the 15-week restriction.<sup>1</sup> Although both the 15week and 6-week bans are sweeping restrictions, gestational age limitations like these are just one



policy tool that lawmakers use to restrict abortion access and reproductive rights. Other restrictions on abortion access in Florida include prohibitions on the use of public funds for abortion services and requirements that abortion providers treating minors must first notify the patient's parents and obtain parental consent. There is no mandatory, quality sex education in Florida to promote safe sex practices and informed consent among young people.

**Abortion restrictions in Florida caused an economic loss totaling \$5.7 billion in 2022 alone** (Table 1). Nearly 358,000 more women ages 15-44 could enter the workforce per year in Florida absent these restrictions (Table 1). Removing reproductive rights restrictions would strengthen Florida's economy and local businesses by improving women's participation in the labor force, and therefore their earnings.

#### Labor Force Participation and Earnings

IWPR estimates that, in 2022, 15% more women ages 15-44 would have entered the labor force if reproductive restrictions were lifted, compared to 2021 (Table 1). Between 2018 and 2022, if restrictive abortion policies were eliminated, Florida's workforce of women ages 15-44 would have increased by 1 million (Table 1). With fewer barriers to abortion access, more women in Florida would participate in the workforce.

<sup>&</sup>lt;sup>1</sup> Center for Reproductive Rights, *After Roe Fell: Abortion Laws By State: Florida*, (New York, NY: CRR, 2023) <a href="https://reproductiverights.org/maps/state/florida/">https://reproductiverights.org/maps/state/florida/</a>.

As labor force participation among women in this age group declined in Florida, so did earnings. Women ages 15-44 earned \$22.80 less in weekly median earnings in 2022 than they earned in 2021 (Table 1). Restrictions on abortion access and reproductive care are costing women in Florida significant earnings.

	Economic (GDP) Loss (in billions)		Labor Force Loss		Weekly Median Earnings (USD)			
Year	Women 15-44	Women 45-65	Total	Women 15-44	Women 45-65	Total	Women 15-44	Women 45-65
2018	\$2.61	\$2.24	\$4.85	201,450	153,296	354,746	\$678.7	\$766.8
2019	\$2.67	\$2.24	\$4.91	214,619	152,980	367,599	\$672.6	\$826.2
2020	\$2.66	\$2.19	\$4.84	203,937	143,661	342,102	\$774.8	\$890.7
2021	\$3.00	\$2.53	\$5.53	191,629	150,473	342,102	\$743.2	\$870.2
2022	\$3.18	\$2.57	\$5.74	219,711	166,852	386,563	\$720.4	\$862.3
Total	\$14.11	\$11.76	\$25.87	1,031,346	767,262	1,793,112	-	-
Yearly Average	\$2.82	\$2.35	\$5.17	206,269.2	153,452.3	358,622.4	\$717.94	\$843.24

#### TABLE 1. Florida's Annual Cost of Reproductive Restrictions

Note: Values in 2022 constant dollars

**Source:** Institute for Women's Policy Research; Data from the Current Population Survey (CPS) 2022, compiled by the Institute for Women's Policy Research

#### **Comparative Analysis**

How does Florida measure up when compared to the rest of the United States? IWPR's 2022 Reproductive Rights Index ranked Florida 22nd in the nation and gave the Sunshine State a C+ grade due to its many restrictions on abortion access and other reproductive rights.<sup>2</sup> On the 2021 IWPR Employment and Earnings Index for the economic standing of women across all 50 states, Florida earned a D+ and ranked 44th on women's labor force participation rate.<sup>3</sup> Florida could better deliver for women—and for all residents of the state—by expanding access to abortion and other reproductive health care.

**Note:** The *Dobbs* decision and Florida's statewide 15-week abortion ban both took effect in July 2022, marking a clear shift toward more stringent reproductive restrictions, therefore the 2022 data uniquely reflect economic data in the context of both *Roe v. Wade* protections as well as a post-*Roe* abortion ban in Florida within the same year. The 6-week abortion ban in Florida has not yet taken effect and is therefore not reflected in the above data.

<sup>&</sup>lt;sup>2</sup> C. Nicole Mason, Kate Ryan, Olivia Storz, Georgia Povatzis, and Ariane Hegewisch, *IWPR Reproductive Rights Index A Stateby-State Analysis and Ranking*, Report, (Washington, DC: IWPR, 2022), <<u>https://iwpr.org/iwpr-reproductive-rights-index-a-</u> <u>state-by-state-analysis-and-ranking/>.</u>

<sup>&</sup>lt;sup>3</sup> Elyse Shaw and Halie Mariano, "Before The "She-cession": A Pre-pandemic Snapshot Shows More Women In The Workforce Than Ever;" Brief, IWPR (Washington, DC: IWPR, 2021), <<u>https://iwpr.org/wp-content/uploads/2021/06/Employ-</u> ment-Earnings-Index-Brief.pdf>.

## **Tab 10**

# **Materials from Opponents**



FIEC Public Workshop – October 19th at 9 am Room 117, Knott Building, 415 W. St. Augustine Street, Tallahassee, Florida.

My name is Katie Glenn Daniel, and I serve as state policy director for Susan B. Anthony Pro-Life America. While my role is national in scope, I earned my JD at UF, am a member of the Florida Bar, and live in Tampa.

SBA's mission is to protect vulnerable human life. Our nonprofit research arm, the Charlotte Lozier Institute, has extensively studied and published peer-reviewed papers showing the harms of abortion and the good that flows from laws that protect the unborn. We regularly testify around the country, and members of our team, including a Florida-based retired Ob-gyn and former abortion provider, testified in all four hearings on the Heartbeat Protection Act this spring.

SBA will provide the committee with a written report demonstrating the negative financial impact Florida will suffer if this initiative takes effect and makes Florida a late-term abortion destination.

Any increase or decrease in abortions will affect the birth rate, which affects our population, which then affects the state budget and economy. A US Joint Economic Committee report found that the cost of abortion was  $\frac{6.9T}{1}$  in 2019 alone. But I would also like to highlight two other points of analysis for you today:

First, how Michigan is implementing a similar initiative

- In 2022, Michigan passed Prop 3, establishing a broad right to abortion into the state constitution. Just this week a proponent of this amendment <u>compared</u> it to Michigan in the Tampa Bay Times.
- Prop 3 has been interpreted to *require* state Medicaid funding of elective abortions, which the House fiscal agency predicts will increase costs by <u>\$2-6M</u> each year.
- Citing Prop 3, Michigan lawmakers introduced bills to repeal longstanding pro-life laws, including informed consent, coercion counseling and medical screening, all laws tied to better physical and mental health outcomes.

Second, the use of undefined terms like "viability" and "provider" makes this an unrestricted late-term abortion amendment. Therefore, the insurance and healthcare costs of permitting abortions throughout pregnancy must be considered.

- Numerous studies show that removing health and safety regulations increases health utilization and costs due to higher rates of and more serious physical complications and worse <u>mental health</u> outcomes.
- In the <u>17 states</u> that pay for abortions using Medicaid, the <u>hospitalization rate increased by 500% from 1999 to</u> <u>2015</u>.
- In 2016 and 2023, the FDA removed critical safeguards on chemical abortions which are only backstopped by state laws. Should the amendment repeal those laws, Florida's emergency room utilization would increase.
- European data shows that the "fail rate" for <u>chemical</u> abortion in the second trimester is up to 40%. Allowing lateterm abortions to be performed by non-physician "providers" who are not trained in gynecology will increase complication rates, and expensive follow up treatment.
- These costs extend beyond immediate utilization; "<u>no test</u>" <u>abortions</u> increase the risks of future fertility problems for women with a negative blood type who must be treated for Rh D isoimmunization concurrently with their abortions.

The research shows that this amendment's fiscal impact is not limited to population counts. Abortion on demand would increase emergency healthcare utilization, may overburden state Medicaid, and cost Florida taxpayers.



#### Comment on Proposed Amendment 23-07's Negative Impact on Florida's Budget

Date: October 31, 2023

<u>To</u>: The Financial Impact Estimating Conference (FIEC) Office of Economic & Demographic Research

We are writing to raise concerns that <u>Amendment 23-07</u> would impose a significant and ongoing financial burden on Florida's Medicaid program.

First, because every other state that has recognized a state right to abortion and applied strict scrutiny analysis has found prohibitions on public funding for abortions unconstitutional. Second, because even if Florida continued following precedent set in *Renee B*. and its progeny and did not directly fund abortions, the Amendment's policy of unrestricted abortion will significantly raise the post-abortion complication rates and healthcare utilization rates for physical and mental healthcare.

**Will Amendment 23-07 require state funding for abortions?** Through analyzing legal precedent and longitudinal medical data, the answer is that significant financial impacts are likely.

The majority of states, including <u>Florida</u>, follow the federal Hyde Amendment in covering abortions under Medicaid only for rape, incest, and life of the mother. In 1980, the U.S. Supreme Court <u>upheld</u> the constitutionality of the Hyde Amendment in *Harris v. McRae*, finding that the right to abortion created in *Roe v. Wade* did not extend to a right to a government-subsidized abortion.

Despite the *Harris* decision and the Hyde Amendment's annual <u>inclusion</u> in federal appropriations since 1977, the states that have an independent state right to abortion either through the ballot initiative process or as determined by state courts, have all extended it to require state-funded abortions under Medicaid beyond the Hyde Amendment's limits when asked to review the question in state court – all except Florida.

The Florida Supreme Court has been the lone outlier since it decided <u>Renee B. v. AHCA</u> in 2001. The Third DCA followed *Renee B.* in 2004 in <u>A Choice for Women v. AHCA</u>, recognizing that the Florida Supreme Court had "relied heavily on *Harris v. McRae* in reaching its conclusions."

Current Florida Supreme Court jurisprudence states that Art. I, Sec. 23 of the Florida Constitution establishes a right to abortion at least until the end of the second trimester. This interpretation has been controversial from the very beginning, and the State's position is that it was erroneously decided and should be overturned, leaving abortion to the legislative branch.

<u>Section 23</u>. "Right of privacy. Every natural person has the right to be let alone and free from governmental intrusion into his private life except as otherwise provided herein. This section shall

not be construed to limit the public's right of access to public records and meetings as provided by law."

The foundational case, <u>In re T.W.</u>, was decided in 1989 and relied heavily on the federal precedent of *Roe v. Wade.* It is <u>under review</u> by the Florida Supreme Court now, which has allowed a law limiting abortion to <u>15 weeks</u>' gestation to remain in effect while the case is decided.

Should *In re T.W.* be overturned but then replaced by the Amendment, it's highly likely that *Renee B.* would also be overturned when reviewed. The Amendment states in full:

<u>Amendment 23-07</u>: "Limiting government interference with abortion.— Except as provided in Article X, Section 22, no law shall prohibit, penalize, delay, or restrict abortion before viability or when necessary to protect the patient's health, as determined by the patient's healthcare provider."

This is a far more explicit statement that the government cannot enact or continue a policy that results in women being unable to obtain an abortion (in this instance, due to cost) as compared to Sec. 23's right to be "let alone and free from governmental intrusion" to make personal decisions.

Other states have found that an independent state right to abortion "at times mandates parting ways with federal precedent," as the <u>Alaska Supreme Court</u> did when it "join[ed] the majority of state courts in concluding that the federal Supreme Court's decision in McRae provides inadequate protection under our state constitution."

Indeed, that is how all the other state courts<sup>1</sup> have decided the question, so it should *at least be considered and presented to voters* as a possible outcome of enacting the Amendment.

*Pro-life and pro-choice researchers agree on this.* According to the Guttmacher Institute, of the 17 states that fund abortions under Medicaid beyond the Hyde Amendment, 8 do so voluntarily while 9 do so <u>pursuant to a court order</u>.

Catholic University professor and Charlotte Lozier Institute scholar Elizabeth Kirk testified on the likely impact of *Hodes & Nauser v. Schmidt*, which established a right to abortion in the Kansas Constitution in 2019, <u>noting</u> that the decision cited multiple cases requiring the state to fund abortions, including Alaska,

<sup>&</sup>lt;sup>1</sup> See State of Alaska, Dep't of Health & Human Services v. Planned Parenthood of Alaska, Inc., 28 P.3d 904 (Alaska 2001); Committee to Defend Reproductive Rights v. Myers, 625 P.2d 779 (Cal. 1981); Moe v. Secretary of Administration & Finance, 417 N.E.2d 387 (Mass. 1981); Women of the State of Minnesota v. Gomez, 542 N.W.2d 17 (Minn. 1995); Right to Choose v. Byrne, 450 A.2d 925 (N.J. 1982); Planned Parenthood Ass'n, Inc. v. Dep't of Human Resources of the State of Oregon, 663 P.2d 1247 (Or. Ct. App. 1983), aff'd on other grounds, 687 P.2d 785 (Or. 1984); Women's Health Center of West Virginia, Inc. v. Panepinto, 446 S.E.2d 658 (W. Va. 1993) (overturned by a state constitutional amendment in 2018); Doe v. Maher, 515 A.2d 134 (Conn. Super. Ct. 1986) (applying strict scrutiny); Jeannette R. v. Ellery, No. BDV-94-811 (Lewis & Clark County), Order of Motions for Summary Judgment (May 22, 1995). New Mexico Right to Choose/NARAL v. Johnson, 975 P.2d 841 (N.M. 1998). Simat Corp. v. Arizona Health Care Cost Containment System, 56 P.3d 28 (Ariz. 2002); Humphreys v. Clinic for Women, Inc., 796 N.E.2d 247 (Ind. 2003) (limited partial invalidity); Planned Parenthood Ass'n, Inc. v. Dep't of Human Resources of the State of Oregon, 663 P.2d 1247 (Or. Ct. App. 1983), aff'd on other grounds, 687 P.2d 785 (Or. 1984).

California, Massachusetts, Minnesota, and New Jersey. Her expectation is that a case will be filed, and that the court will strike Kansas' longstanding policy of following the Hyde Amendment.

At least three states are dealing with this right now:

<u>Michigan</u>: In 2022, Michigan passed <u>Prop 3</u>, adding a right to "reproductive freedom" to the state constitution. Citing Prop 3's creation of a constitutional right to abortion, Michigan lawmakers introduced a package of bills in September 2023 to bring the statutes "in compliance with" the constitution. These include a bill overruling the state's prohibition on taxpayer funded abortion, which a House fiscal agency analysis estimates will cost the state <u>\$2-6 million</u> annually.

<u>Montana</u>: Montana courts have required that the state pay for "medically necessary" abortions since 1995. The Department of Public Health and Human Services reviewed records and believed that it was paying for elective abortions due to a lack of documentation from providers and implemented a rule requiring prior authorization to curb this and lower the state's costs. This rule, and an accompanying statute passed by the legislature, are on hold pending a <u>court challenge</u> in *Planned Parenthood of Montana v. Montana* (Mont. No. DA 23-0287). Montana's "right to abortion" has been broadly construed and this court will likely find that the state must cover elective as well as medically necessary abortions to effectuate the right.

<u>Pennsylvania</u>: The Pennsylvania Supreme Court heard oral arguments in October 2022 in <u>Allegheny</u> <u>Reproductive Health Center v. State</u>, a case seeking to simultaneously <u>create a right</u> to abortion and to state-funding for abortion in the Pennsylvania Constitution. A decision is forthcoming.

Michigan's House fiscal agency recently calculated that taxpayer funded abortion, which the legislature is arguing would be required under Prop 3, will cost the state <u>\$2-6 million</u> annually. According to the U.S. Census, Florida has <u>twice the population</u> of Michigan and a higher uninsured rate, meaning Florida's expenditures on a similar mandate would be higher.

During the first FIEC meeting, these costs were compared with those of a higher population if more children are born. It should be noted that there is a significant difference in popularity between policies to pay for abortions with taxpayer money (60% oppose) and policies to support moms and their babies with taxpayer money (74% support). There is also an obvious difference in outcome for both mother and child. This is the kind of distinction that voters should understand about the impact the Amendment would have on the state of Florida's finances.

Should the Amendment pass, Florida will likely face renewed legal challenges to expand Medicaid to include abortions not currently covered. This would be a good question for the FIEC to ask the ACLU of Florida considering that group was involved in *Renee B*. and subsequent lawsuits and has consistently <u>advocated</u> against the Hyde Amendment's limits on taxpayer-funded abortions.

It cannot be assumed that Florida courts will always follow *Renee B*. or its progeny. Should the Amendment pass, it could be interpreted by a future court to require taxpayer funding for abortions - as

many other states have – even if that was never contemplated by the majority of voters at the time it was enacted. This is the argument over Sec. 23 that has been ongoing since 1989. There is scant evidence Floridians believed they were voting to establish an independent state right to abortion in 1980 (in fact, there's ample evidence to the contrary), yet nine years later a right to abortion was discovered by the court. The same risk exists here. Voters should be apprised of the possibility, and what it would cost them as taxpayers.

## What is the impact of a higher abortion rate and loosening up health and safety regulations on Florida's healthcare system?

Catholic University Professor and CLI scholar Dr. Michael New is a preeminent researcher on the population impacts of the Hyde Amendment and <u>estimates</u> that from 1976 to 2016, state and federal Hyde protections resulted in the births of 171,514 Floridians. His research aligns with that of the Guttmacher Institute in finding that when Medicaid covers abortions, <u>abortion rates rise</u>.

At the same time Florida would become more vulnerable to having to spend taxpayer dollars on abortions, the Amendment would remove virtually all health and safety regulations, increasing post-abortion healthcare utilization.

Numerous studies show that removing health and safety regulations increases health utilization and costs due to higher rates of and more serious <u>physical complications</u> and worse <u>mental health</u> outcomes. This will impact Florida's public health infrastructure regardless of whether the state continues applying *Renee B*. since post-abortion follow up care would be covered under Medicaid even if the abortion itself was not covered.

The Charlotte Lozier Institute obtained Medicaid data from the <u>17 states</u> that used public funding to pay for abortions in the years 1999-2015. Scholars reviewed 423,000 confirmed induced abortions and 121,283 ER visits occurring within 30 days of the abortion procedure. What they found is that the **hospitalization rate increased by 500% from 1999 to 2015** and outcomes were worse and resulted in more follow up visits and a higher likelihood of hospital admission for women who were <u>miscoded</u> as having had a spontaneous miscarriage.

The obvious reason for the increase in hospitalization is the abortion industry's pivot from surgical to chemical abortion. European data sets, which are far more comprehensive than voluntary U.S. abortion reporting, show that the "fail rate" for <u>chemical abortion</u> in the second trimester is up to 40%, but even under ideal, regulated conditions, the complication rate for chemical abortion is significantly higher than that of surgical abortions at comparable gestational ages.

Florida law requires that abortions be performed in-person by a licensed physician because the legislature sought to decrease the risks of these inherently risky procedures. If the Amendment is enacted, these laws will be repealed. While at-home/remote abortion and post-abortion treatment is a growing area of study, what's clear is that local emergency rooms <u>carry the burden</u> of follow-up care when there is no abortion provider willing or able to do so.

Allowing late-term abortions to be performed by non-physician "providers" who are not trained in gynecology will increase complication rates, and expensive follow up treatment. Last year a <u>Pensacola</u> <u>doctor</u> lost his license after sending three women to the ER. He was performing second trimester surgical abortions with no gynecological surgical training. His lack of expertise and training would not be an issue under the Amendment, and AHCA's oversight and ability to stop something like this would be significantly diminished.

In 2016 and 2023, the FDA removed <u>critical safeguards</u> on chemical abortions which are only backstopped by state laws. Should the Amendment repeal those laws, Florida's emergency room utilization would increase.

These costs extend beyond immediate utilization; "<u>no test</u>" <u>abortions</u> increase the risks of future fertility problems for women with a negative blood type who must be treated for <u>Rh D isoimmunization</u> concurrently with their abortions. Additionally, mental health outcomes have been found to be worse for women whose first pregnancy ends in an abortion. Increasing Florida's abortion rate will result in these negative outcomes becoming more frequent across demographics, including for low-income women who utilize Medicaid and the rest of Florida's public health infrastructure for their healthcare.

Combined with the <u>increase</u> in healthcare utilization post-abortion and higher <u>abortion rates</u> when it is covered, the state's Medicaid costs will almost certainly go up. Additionally, the state is likelier to carry the costs not just of post-abortion follow up care but also many of the procedures themselves based on the legal trends of other states that have enshrined a right to abortion in their constitutions then later interpreted this right to require taxpayer funding.

We oppose the proposed Amendment and encourage the Financial Impact Estimating Conference to publish a summary that reflects the magnitude of this Amendment's *likely* impact on Florida's finances even if the ballot statement is **"The financial impact of this amendment cannot be determined due to ambiguities and uncertainties surrounding the amendment's impact."** 

Submitted on behalf of Susan B. Anthony Pro-Life America.

Stephen Billy, J.D. VP of State Affairs

Katie Glenn Daniel, J.D. State Policy Director

Susan B. Anthony Pro-Life America | sbaprolife.org | Arlington, VA 22206 | 202-223-8073

Susan B. Anthony Pro-Life America is a network of more than one million pro-life Americans nationwide, dedicated to ending abortion by electing national leaders and advocating for laws that save lives, with a special calling to promote pro-life women leaders.

The Charlotte Lozier Institute educates policymakers, the media, and the public on the value of life from fertilization to natural death through scientific and medical research.

From: Sent:	Sheppard, Parker <parker.sheppard@heritage.org> Thursday, November 9, 2023 4:54 PM</parker.sheppard@heritage.org>
То:	edrcoordinator
Cc:	Abbamonte, Jonathan
Subject:	Information for FIEC - Amendment to Limit Government Interference with Abortion
Attachments:	Heritage Florida Amendment Analysis.pdf

Ms. Baker,

A ballot initiative to amend Florida's constitution to "limit government interference with abortion" has gathered enough signatures to require the Fiscal Impact Estimating Conference (FIEC) to estimate its effects on state and local revenues and expenditures.

To assist the FIEC in preparing a financial impact statement, we submit the attached analysis of the proposed amendment.

We hope that you will find this information useful in the process of determining the proposed amendment's fiscal impact for Florida's budget.

Respectfully, Parker Sheppard

Parker Sheppard Director, Center for Data Analysis The Heritage Foundation 214 Massachusetts Avenue, NE Washington, DC 20002 202-608-6209

heritage.org



Date: November 9, 2023

The Florida Legislature Office of Economic and Demographic Research 111 West Madison, Suite 574 Tallahassee, FL 32399-6588 Email: edrcoordinator@leg.state.fl.us FAX: (850) 922-6436

Dear Ms. Baker,

A ballot initiative to amend Florida's constitution to "limit government interference with abortion" has gathered enough signatures to require the Fiscal Impact Estimating Conference (FIEC) to estimate its effects on state and local revenues and expenditures.<sup>1</sup>

To assist the FIEC in preparing a financial impact statement, we submit the following analysis of the proposed amendment. The statement reflects the views of its authors and should not be considered an official position of The Heritage Foundation.

Our note focuses on demographic estimates because the least is known about how shifting abortion limits affect the prevalence of abortion and directly related economic decisions. We hope that the demographic estimates can inform existing methods from the Office of Economic and Demographic Research to infer the associated fiscal impacts.

The proposed amendment would repeal any law that restricts abortion prior to viability, a policy context which we will refer to in this letter as a 'viability standard.' Because of a relevant pending case before the Florida Supreme Court, we estimated the demographic and economic changes under a viability standard compared to two different policy scenarios: a 15-week gestational limit on abortion and a 6-week gestational limit.

If the proposed amendment were to be adopted, the number of abortions would increase by nearly 80,000 compared to a 15-week abortion limit by the year 2060, or would increase by nearly 735,000 compared to a 6-week abortion limit. The resultant higher incidence in abortions and reduced fertility would lead to a decline in the population by nearly 85,000 people relative to a 15-week limit by the year 2060, or by nearly 790,000 people compared to a 6-week limit.

Some have argued that increased access to abortion allows more women to participate in the labor force. Our estimates using historical data show that reductions in the total fertility rate are associated with

<sup>&</sup>lt;sup>1</sup> Florida Division of Elections. Amendment to Limit Government Interference with Abortion, 23-07. https://dos.elections.myflorida.com/initiatives/initdetail.asp?account=83927&seqnum=1. Accessed November 8, 2023.

reductions in the labor force participation, contrary to arguments that increased access to abortion allows more women to participate in the labor force.

Over time, the proposed amendment would result in a decline in the population among working age adults. As a result, the size of the labor force would decline. Our projections show that this would occur even after controlling for net effects to the labor force participation rate. If the proposed amendment were adopted, the labor force would decline by nearly 35,000 workers by 2060 compared to a 15-week limit, and would decline by nearly 320,000 compared to a 6-week limit.

The remainder of this note presents the methodology behind these estimates and the details of the results. Model coefficient tables and tables of projected abortion number under each policy scenario are provided in Appendix A. Descriptions of the source data are provided in Appendix B. Model fit diagnostics are provided in Appendix C.

### Methodology

Florida law prohibits abortion after 15 weeks of pregnancy.<sup>2</sup> The constitutionality of the state's 15-week abortion limit is currently pending before the Supreme Court of Florida. Should the Supreme Court uphold the constitutionality of the state's 15-week limit, the decision would automatically trigger the implementation of the Heartbeat Protection Act (S.B. 300) which would ban abortion after 6 weeks gestation.

If adopted, the proposed constitutional amendment (titled "Amendment to Limit Government Interference with Abortion", Serial No. 23-07) would repeal all restrictions on abortion prior to "viability" except parental notification laws. There is no scientific, medical, or legal consensus on what gestational age viability occurs. Rather, viability is an arbitrary and poorly defined construct that loosely falls within the range of 20-28 weeks gestational age.<sup>3</sup>

Given this background, three policy scenarios were considered:

- 1. a 15-week abortion limit with a mandatory waiting period prior to obtaining an abortion (the currently enforceable legal environment);
- 2. a 6-week abortion limit with a mandatory waiting period (the legal environment that would result if the Supreme Court of Florida upholds the constitutionality of the state's 15-week abortion limit); and
- 3. a legal standard where abortion is legal until 'viability' and no mandatory waiting period (the legal environment that would result if the proposed amendment were adopted).

Under each scenario, we estimate

- 1. The effect of the proposed amendment on the abortion rate,
- 2. Cohort-component population projections with alternative abortion rates, and
- 3. Labor force projections with alternative fertility rates.

The next subsections walk through each component of the estimate. The results are presented all together in the following section.

<sup>&</sup>lt;sup>2</sup> Fla. Stat. § 390.0111.

<sup>&</sup>lt;sup>3</sup> American College of Obstetricians and Gynecologists. Periviable Birth, Obstetric Care Consensus, Number 6, October 2017. https://www.acog.org/clinical/clinical-guidance/obstetric-care-consensus/articles/2017/10/periviable-birth. Accessed November 8, 2023.

#### Effect of the Proposed Amendment on the Abortion Rate

We follow two different procedures to estimate changes in the abortion rate should the amendment pass. The first relies on historical data to estimate the difference in abortion between a 15-week limit and a viability limit. However, 6-week limits have only recently come into force, so a long enough history is not available to compute reliable estimates. Our second procedure extrapolates from a recent study of Texas' 6-week abortion limit to compute a similar projection for Florida. We additionally test the robustness of the Texas study using our own data and modeling for the state of Georgia which similarly enacted a 6-week abortion ban limit in 2022.

#### Difference in Abortion Rates Between a 15-week Limit and a Viability Limit

We fit a model to a panel of historical data on abortion rates by state of residence from the years 2003-2020. Only states for which we had complete time series for all variables were included in the model. States that do not report data on abortion to the CDC were excluded from the model: California, New Hampshire, and Maryland. Data for Louisiana, Maine, Rhode Island, South Dakota, and Wyoming were also excluded from the model due to poor quality data for one or more years within our observation window.

The abortion rate by state of residence is defined as

$$R_j = \frac{A_j}{P_{j,f_{15-49}}} * 1000 \tag{1}$$

where  $R_j$  is the abortion by state of residence in state j,  $A_j$  is the number of abortions obtained by residents of state j, and  $P_{j,f_{15-4}}$  is the population of female residents of state j who are between 15 and 49 years of age.

We fit a generalized linear mixed model (GLMM) with autoregressive random effects by state to model the abortion rate by state of residence. This type of model provides at least four advantages that are relevant for this panel data set. First, GLMM can model the response as either a Gaussian or non-Gaussian random variable and can be fit with a variety of link functions. In certain contexts, this flexibility allows the model to fit better when the response variables do not follow a normal distribution.

Second, GLMMs can also be used to control for first-order autoregressive correlation by specifying the correlation structure within panels. Panel data, including the data we use here, is often serially correlated within panels.<sup>4</sup> Controlling for serial correlation increases the accuracy of the standard errors.

Third, inferences can also be made for individual panels from GLMMs, unlike marginal models such as generalized estimating equations (GEE) models. This allows us to make inferences about any specific state or about a non-observed state so long as it is drawn from the same distribution. With marginal models, we are instead confined to inferences on the population average of the observed states in the model.

Fourth, GLMMs also provide keen advantages over traditional panel fixed-effects and first-differences models in certain contexts. Panel fixed-effects models attempt to deal with serial correlation by differencing the panel-specific mean from the panels. Any residual serial correlation is typically dealt with using robust standard errors. However, the use of robust standard errors leads to loss of power and

<sup>&</sup>lt;sup>4</sup> Some panel models like OLS fixed effects models are unable to model the correlation structure of the errors, but merely account for serial correlation through first-differencing transformations or robust standard errors.

confidence intervals that may be wider than they ought to be. GLMMs with autoregressive random effects, rather, can model the serial correlation explicitly and make the use of robust standard errors unnecessary if the order of the serial correlation in the original model is approximately AR(1).

Panel first-differences models attempt to deal with serial correlation through first-differences of both the response and each of the explanatory variables. However, interpretation of these models must be made on the differences rather than in levels. In most cases this makes the model less intuitive and thus less useful. GLMMs with autoregressive random effects, to the contrary, handle the serial correlation and can be interpreted in levels.

In our model, state-specific effects were modeled as random effects and each random effect was modeled as having an AR(1) correlation structure. The response variable was modeled as a Gaussian random variable with an identity link function. Since the distribution of the response was skewed, we modeled the response as the log-transformed abortion rate. Explanatory variables included in the model were

- the enforceable state gestational limit,
- an indicator for whether the state had a mandatory waiting period prior to having an abortion,
- the estimated number of abortion providers per women aged 15-49,
- the total fertility rate,
- the annual average labor force participation rate,
- the annual average unemployment rate,
- the percentage of persons living in poverty,
- the percentage of women over 21 years of age with a four-year college education,
- the percentage of women 15-34 years of age who are in school, college, graduate education, and
- the percentage of women 15-49 years of age who are married.

Gestational limit was an indicator variable for whether a state had a 20- or 22-week limit on abortion, with the referce group being gestational limits on abortion at 24 weeks, viability, third trimester, or no gestational limits on abortion. Since there was no data available to quantify the effect of a 15-week abortion limit on the abortion rate by state of residence, we assumed that the effect of a 20 or 22-week limit from our model would be the same as that of a 15-week limit.<sup>5</sup>

The coefficient for the gestational limit from our model represents the level change in the abortion rate after controlling for the explanatory covariates and the AR(1)-adjusted state-specific random effects. It is the key coefficient of interest to describe the difference in abortion rates between a 15-week limit and a viability limit.

#### Difference in Abortion Rates Between a 6-week Limit and a Viability Limit

State limits on abortion at 6 weeks' gestation or sooner have only been in place in recent years, which limits the usefulness of historical data to derive estimates of how much such limits reduce abortion. Therefore, we assumed the impact of a 6-week limit on the abortion rate for Florida residents would be similar to the change in the abortion rate that occurred in the state of Texas when a 6-week abortion limit was adopted in that state in September 2021.

<sup>&</sup>lt;sup>5</sup> Only about 4 percent of abortions are performed at 16 weeks gestation or later so the difference in the effect of a 15-week limit and a 20-week limit is likely small. In any event, our estimate of the effect of a 15-week limit is an underestimate and is therefore conservative.

White et al. (2022) estimated the impact of Texas' 6-week abortion limit by comparing the monthly number of abortions for Texas residents in the six-month period following the implementation of the law (Sept. 2021 - Feb. 2022) to a six-month control period 12 months prior, when the law was not in effect (Sept. 2020 - Feb. 2021).<sup>6</sup>

Our estimation procedure proceeds similarly. We assumed the total number of abortions for the six-month period following the implementation of the law was equivalent to the number reported by White et al. (2022).

The study, however, only collected data on out-of-state abortions obtained by Texas state residents after the implementation of the 6-week abortion limit. The study did not have any data on out-of-state abortions obtained by Texas residents prior to the implementation of the 6-week abortion limit. To remedy this gap in the data, we collected monthly data on abortion procedures performed in the state of Texas for Texas residents between September 2020 and February 2021 from Texas Health and Human Services Commission (HHSC), Office of Data Analytics and Performance.<sup>7</sup>

HHSC reports only yearly totals for the number of abortions obtained out-of-state by Texas residents, so we made an adjustment to calculate for out-of-state abortions. The number of out-of-state abortions obtained by Texas state residents in 2020 was assumed to proportionally follow the monthly distribution of abortions performed in the state of Texas for Texas residents. For January and February 2021, the number of out-of-state abortions was assumed to be the same as the number of out-of-state abortions obtained in 2020, corrected by a multiplicative factor

$$1 - \left(\frac{R_{2020_{Jan-Feb}} - R_{2021_{Jan-F}}}{R_{2020_{Jan-Feb}}}\right)$$
(2)

where  $R_{2020_{Jan-Feb}}$  and  $R_{2021_{Jan-Feb}}$  are the number of abortions performed in the state of Texas for Texas residents in January and February of 2020 and 2021 respectively. Monthly estimates for out-ofstate abortions for Texas residents were added to monthly totals for abortions occurring in Texas for Texas residents to obtain total estimated number of abortions for Texas residents by month.

From these data, we calculated half-year abortion rates by state of residence using U.S. Census Bureau population estimates by state, age, and sex.<sup>8</sup> The impact of the 6-week abortion limit on the abortion rate was estimated as

<sup>&</sup>lt;sup>6</sup> White K, Sierra G, Lerma K, Beasley A, Hofler LG, Tocce K, Goyal V, Ogburn T, Potter JE, Dickman SL. Association of Texas' 2021 limit on abortion in early pregnancy with the number of facility-based abortions in Texas and surrounding states. JAMA. 2022 Nov 22;328(20):2048-55.

<sup>&</sup>lt;sup>7</sup> Office of Data Analytics and Performance, HHSC. ITOP Statistics. Selected Characteristics of Induced Terminations of Pregnancy for 2020-2022. https://www.hhs.texas.gov/about/records-statistics/data-statistics/itop-statistics.

<sup>&</sup>lt;sup>8</sup> While CDC typically assigns females 15-44 years of age as the denominator for calculating abortion rates, we instead assigned females 15-49 years of age as the denominator because fertility rates for women over 44 years of age have been trending upwards for many years now and are gradually coming to represent a larger share of total fertility than in prior years. Fetal abnormalities are also more likely to occur for older pregnant women and abortion is significantly more likely for infants with fetal abnormalities. Switching the population of females 15-49 years of age for the population of females 15-44 years age in the denominator for estimating the abortion rate makes this metric more sensitive to changing fertility trends.

$$\rho_{6 week ban} = \frac{R_{before_{Sep-Feb}} - R_{after_{Sep-Feb}}}{R_{before_{Sep-Feb}}}$$
(3)

where  $\rho_{6 week ban}$  is the proportion decline in the abortion rate that results from the implementation of a six-week abortion limit relative to a 22-week abortion limit, and  $R_{before_{Sep-Feb}}$  and  $R_{after_{Sep-F}}$  are the half-year abortion rates for Texas residents in the six-month control period before the implantation of the law and in the six-month period after the implementation of the law, respectively.

#### **Cohort-Component Population Projections**

We then used modeled changes to the abortion rate under each policy scenario as inputs in a cohortcomponent population projection of the state of Florida to 2060. The projection accounts for population changes by accounting for the number of births, deaths, and net migrations in each year.

#### Population Projection in the Baseline

We first start with a complete population projection in the baseline case where abortion is banned after 15 weeks. Projections for the other scenarios are calculated relative to the baseline. The adjustments are described in the next subsection after we detail the steps to construct the baseline.

Our cohort-component projection uses the U.S. Census Bureau population estimates for the state of Florida by sex and single-year age as of July 1, 2022 as the base population.<sup>9</sup> For subsequent years, the population at age a, sex s, and year t were calculated as

$$P_{a,s,t} = P_{a-1,s,t-1} - D_{a,s,t-1:t} + M_{a_{10},s,t-1:t}$$
(4)

where  $P_{a-1,s,t-1}$  is the population of the same single-age cohort from the previous year,  $D_{a,s,t-1:t}$  is the number of deaths from time t-1 to t among the single-year cohort that is age a in year t, and  $M_{a_{10},s,t-1:t}$  is the estimated number of net migrants between time t-1 and t for the single-year cohort that is age a and falls into the ten-year age group  $a_{10}$  in year t.<sup>10</sup>

The population at age 0, sex s, and time t in the baseline projection is the sum of new births and newborn migrants. The age-0 population was calculated as

$$P_{0,s,t} = B_{s,t-1,t} * \left(\frac{L_0^{s,t}}{l_0}\right) + \frac{M_{0,s,t-1,t}}{2}$$
(5)

where  $B_{s,t-1,t}$  is the projected number of births for sex *s* from time t - 1 to time *t*, where  $L_0^{s,t}$  is the number of person-years lived by the single-age cohort at age 0 for sex *s*, and at year *t*, where  $l_0$  is the radix of the life table, and where  $M_{0,s,t-1:t}$  is the projected number of migrants at age 0 and sex *s* between time t - 1 and *t*.

<sup>&</sup>lt;sup>9</sup> U.S. Census Bureau. State Population by Characteristics: 2020-2022. Age, Sex, Race, and Hispanic Origin - 5 race groups (5 race alone or in combination groups) by Age, Sex, and Hispanic Origin: April 1, 2020 to July 1, 2022 (SC-EST2022-ALLDATA5).

<sup>&</sup>lt;sup>10</sup> The age granularity of net migration estimates is for every 10 years or age. Net migration for single-year cohorts was estimated by assuming that all single-year age groups within their 10-year bins had equal levels of net migration.

#### **Projections for Fertility**

The number of births by sex in the baseline projections was estimated as

$$B_{s,t-1;t} = \sum_{a_{5}=\{under\ 15\}}^{\{over\ 49\}} \frac{SRB_{s}}{2} \\ * \left[ \left( \frac{ASFR_{a_{5},t-1} * P_{a_{5},f,t-1}}{1000} \right) + \left( \frac{ASFR_{a_{5},t} * P_{a_{5},f,t}}{1000} \right) + \left( \frac{ASFR_{a_{5},t} * M_{a_{5},f,t-1:t}}{1000} \right) \right]$$
(6)

where  $ASFR_{a_5,t}$  is the five-year age group age-specific fertility rate (ASFR) at time t,  $P_{a_5,f,t}$  is the population of females that are within the five-year age group corresponding to the ASFR at time t,  $M_{a_5,f,t-1:t}$  is the number of net migrant women that are within the same five-year age groups, and  $SRB_s$  is the sex ratio at birth.<sup>11</sup>

Projected age-specific fertility rates were derived by fitting ARIMA models to historical five-year ASFRs from 1995 to 2021. The number and order of ARIMA coefficients was selected according to the model that minimized the small-sample corrected Akaike information criterion (AICc) in a stepwise regression under the constraints that the AR and MA coefficients are 5 or less each, the order of integration was limited to one and the total number of ARIMA coefficients are 5 or less. The data for each series was log-transformed prior to model fitting to prevent forecasts for ASFR trends with a long history of decline from becoming negative.

#### **Projections for Mortality**

We projected mortality using life tables. Our projections for mortality closely followed the U.S. Census Bureau's methodology for the 2017 National Population Projections.<sup>12</sup>

We took the log of the difference between the life expectancy at birth by sex in the state of Florida in 2018 and 2019 and linearly extrapolated the log difference to the year 2100. Back transformation of the log differences to the original scale of the data yielded a projected life expectancy at birth of 81 for males and 93 for females. Using these projected life expectancies, we selected the Coale-Demeny West model life table with the equivalent life expectancy at birth for males and females.<sup>13</sup>

Coale-Demeny West model life tables as provided by the United Nations Population Division are right censored at age 130 while U.S. Census Bureau life tables are right censored at 100 years of age. The right censoring age for U.N. model life tables were adjusted to age 100 by taking the sum of all deaths  $(d_x)$  and the sum of all person-years lived  $(L_x)$  from age 100 to 130 to estimate  ${}_{\infty}d_x$  and  ${}_{\infty}L_x$  respectively. From these,  ${}_{\infty}m_x$  was calculated as

$${}_{\infty}m_{\chi} = \frac{{}_{\infty}d_{\chi}}{{}_{\infty}L_{\chi}}$$
(7).

<sup>&</sup>lt;sup>11</sup> The sex ratio at birth is assumed to be 1.05 males for every female birth.

<sup>&</sup>lt;sup>12</sup> U.S. Census Bureau. Methodology Assumptions, and Inputs for the 2017 National Population Projections: Projections for the United States: 2017 to 2060. U.S. Census Bureau, 2018.

<sup>&</sup>lt;sup>13</sup> United Nations Population Division. Model Life Tables. Complete Life Tables (1 year increment). https://www.un.org/development/desa/pd/data/model-life-tables.

We then linearly interpolated the log of the probability of dying to next age  $(q_x)$  and the log of the death rate  $(m_x)$  from 2019 to 2100 and retained the interpolations from 2022 to 2060.

From  $q_x$ , life tables were constructed for males and females from 2022 to 2060. The average number of years lived  $(a_x)$  was assumed to be 0.5 for all ages over 0 when calculating  $L_x$ , following the National Center for Health Statistics (NCHS), Division of Vital Statistics methodology for constructing life tables.<sup>14</sup> For age 0, person-years lived was estimated using the approximation for  $a_x$  from Preston (2001) when the death rate at age 0  $(m_0)$  is less than 0.107.<sup>15</sup>

The age at right censoring for life tables was also adjusted to 115 years of age. Survivorship ratios were linearly interpolated from age 99 to age 115, with the survivorship at and beyond 115 being equivalent to 0.  $L_x$  was then back calculated from the interpolated survivorship ratios.

Total person-years lived after age  $x(T_x)$  were subsequently computed from  $L_x$  for all x.

Because U.S. Census Bureau population estimates by single-year age and sex are right censored at 85 years of age, life table probabilities of dying to next age  $(q_x)$  could not be used to estimate mortality for persons 85 years of age or older. Instead, we used the ratio of total person-years lived after age x and x - 1 to estimate mortality for this cohort. The population from age x to 115 then was projected as

$$\sum_{x=i}^{115} P_{x,s,t} = \sum_{x=i}^{115} P_{x-1,s,t-1} * \left(\frac{T_x}{T_{x-1}}\right)$$
(8)

where  $\sum_{x=i}^{115} P_{x,s,t}$  is the population of persons of sex s in year t, and from age x to 115 (our projections assume all remaining individuals at age 115 die that year),  $\sum_{x=i}^{115} P_{x-1,s,t-1}$  is the population of persons aged x - 1 to 115 in the previous year, and  $T_x$  and  $T_{x-1}$  are total person-years lived after age x and x - 1, respectively.

For each iteration of our projection calculations, each single-year age cohort was aged by 1 year. The group of persons 85 years of age or over was also aged by 1 year in each iteration such that in 2022, the group consisted of all persons 85 years or over, and in 2023 the remaining survivors from this group consisted of all persons 86 years of age or over and so on until the cohort died out.

#### **Projections for Migration**

Number of immigrants to the state of Florida were projected from the forecasts of ARIMA models fit to immigration rates by 10-year age groups and by sex from 5 U.S. regions of origin (Northeast, Midwest, South, West), and 8 non-U.S. regions of origin (Europe/North America/Oceania, East and South Asia, Northern Africa and Middle East, Mexico, Central America, Caribbean and South America, and Sub-Saharan Africa). Following U.S. Census Bureau practice, we classified immigrants from Puerto Rico as non-U.S. immigrants. The order of ARIMA coefficients for each model was selected by stepwise regression using AICc as the selection criteria and under the constraints that AR and MA coefficients

<sup>&</sup>lt;sup>14</sup> Arias E, Xu JQ, Tejada-Vera B, Murphy SL, Bastian B. U.S. state life tables, 2020. National Vital Statistics Reports; vol 71 no 2. Hyattsville, MD: National Center for Health Statistics. 2022.

<sup>&</sup>lt;sup>15</sup> Preston S, Heuveline P, Guillot M. Demography: Measuring and Modeling Population Processes: 1st Edition. Blackwell Publishing; 2001.

could not exceed 5 (both each and in sum total) and integration could not be performed more than once. The immigration rate was defined as

$$IR_{r,a_{10},s} = \frac{I_{r,a_{10},s}}{P_{r,a_{10},s}}$$
(9)

where  $I_{r,a_{10},s}$  is the number of immigrants for each 10-year group and sex from region r, and  $P_{r,a_{10},s}$  is the mid-year population estimate of the region of origin from which the group immigrated from. The number of immigrants was estimated from ACS 1-year estimates from 2005 to 2022, with linearly interpolated values for the year 2020 (the year of the COVID-19 pandemic) to prevent ARIMA long-term forecasts from being biased by anomalous trends in the training dataset. The populations for non-domestic regions of origin were taken from United Nations Population Division population estimates.

From each of these ARIMA time series models, we forecasted the immigration rate to the year 2060. Projected immigration counts were subsequently back-calculated from the forecasted immigration rates and existent population projection data for the regions of origin by sex and age group. For non-U.S. regions, population projections for the regions of origin were taken from the U.N. Population Division 2022 revision medium variant population projections.<sup>16</sup> For U.S. regions, population projections for the regions of origin were estimated using 2020, 2030, and 2040 population projections by state and sex from the University of Viriginia Demographics Research Group.<sup>17</sup> Intervening years to 2060 were approximated by linear interpolation.

Due to the constraints of the data, immigration estimates from the ACS were right censored at 99 years of age. In our immigration rate models, we binned each single-year age cohort into corresponding 10-year age groups for all ages under 70, but for persons over 69 years of age, we binned together all immigrants aged 70-99 by sex and region of origin.

To account for emigration, the number of persons leaving Florida in each year between 2011-2022 (not including 2020) was estimated as a residual between ACS 1-year immigration estimates and U.S. Census Bureau net migration estimates for the state of Florida. Emigration estimates were calculated each for domestic emigrants and foreign emigrants. We then calculated the mean of the ratios of emigrants to immigrants for domestic and foreign migrants and for each year from 2011-2022 (not including 2020)

$$\bar{\psi}_q = \frac{1}{11} \sum_{t=20}^{2022} \frac{\hat{E}_{q,t}}{I_{q,t}} * \log(w_t)$$
(10)

where  $\hat{E}_{q,t}$  is the estimated number of emigrants in year t, where q is the either foreign or domestic,  $I_{q,t}$  is the number of immigrants, and  $w_t$  is an indicator variable that is equal to 1 if t = 2020 and 0 otherwise. We made the assumption that  $\bar{\psi}_q$  would remain constant to 2060.

The projected number of domestic and foreign net migrants was subsequently estimated as

$$M_{q,a_{10},s,t} = I_{r,a_{10},s,t} - \left(\bar{\psi}_q * I_{r,a_{10},s,t}\right) \tag{11}$$

<sup>&</sup>lt;sup>16</sup> United Nations, Department of Economic and Social Affairs, Population Division (2022). World Population Prospects 2022, Online Edition.

<sup>&</sup>lt;sup>17</sup> Weldon Cooper Center for Public Service, Demographics Research Group. National Population Projections, University of Virginia: Charlottesville, Virginia; 2023. [cited 2023 Oct 25]. Available from: https://demographics.coopercenter.org/national-population-projections/.

where  $I_{r,a_{10},s,t}$  is the projected number of immigrants in year t from region of origin r in decadal age group  $a_{10}$  and sex s. Since data on net migration by age and sex were not available, emigration was assumed to be constant within foreign and domestic populations across age and sex. The total number of net migrants was the sum of the projected number of domestic and foreign net migrants

$$M_{a_{10},s,t} = \sum_{q=1}^{2} M_{q,a_{10},s,t}$$
(12).

Projections of net migration counts for each 10-year age group were converted into single-year age group projections. For single-year age groups less than 70 years of age, we made the assumption that the number of net migrants for each single-year age group were one-tenth of the forecasted number of net migrants for their corresponding 10-year age group. For single-year age groups 70 years of age or over, the number of migrants was estimated from a constrained optimization of a Stineman interpolation.<sup>18</sup> We assumed the number of immigrants at age 70 was 1/12<sup>th</sup> of the total number of net migrants among persons aged 70 and over. By age 80, the number of net migrants 115 years of age and over was selected based on the value which produced a Stineman interpolation which minimized the absolute differences between the number of forecasted migrants 70 years of age and older and the sum of the single-year age group Stineman interpolated values.

#### Population Projections in Alternate Policy Scenarios

#### **Projections for Number of Abortions**

The baseline projection is the projection of the resident population under the current legal environment, i.e. a 15-week abortion limit with a mandatory waiting period. Separate population projections were computed under two alternate policy scenarios relative to the baseline: 1) a 6-week abortion limit with a mandatory waiting period, and 2) a viability standard with no mandatory waiting period. Under each policy scenario, life table projections, projected mortality rates, age-specific fertility rates, and net migration remain the same as in the baseline projections. Each alternate policy scenario differs only in an additive change each year in the number of births as a result of a difference in the modeled change in the abortion rate.

Projections for abortion under each policy scenario were estimated as level changes to the projected abortion rate in the baseline. We projected the abortion rate in the baseline by fitting an ARIMA time series model to historical abortion rate estimates by state of residence for the state of Florida.

Since the state of Florida has only reported data on number of abortions by state of residence since 2017, abortion rates by state of residence for years prior to 2017 had to be estimated from existing data on abortions by state of residence and from Florida's reporting of abortions by state of occurrence. Complete data for number of abortions for Florida residents exists for the years 2017-2020. We took the data for these years and calculated the ratio of abortions by state of residence to abortion by state of occurrence

$$resident \ ratio_t = \frac{A_{R,FL,t}}{A_{O,FL,t}} \tag{13}$$

<sup>&</sup>lt;sup>18</sup> Stineman RW. A consistently well-behaved method of interpolation. Creative Computing. 1980 Jul;6(7):54-7.

where  $A_{R,FL,t}$  is the number of abortions by state of residence in the state of Florida in year t, and  $A_{O,FL,t}$  is the number of abortions by state of occurrence in Florida. We made the assumption that the resident ratio for 1995-2016 were the mean of the resident ratios for 2017-2020. We then multiplied this constant by the number of abortions by state of occurrence to obtain estimates for the number of abortions by state of residence in Florida.

$$\hat{A}_{R,FL,t} = A_{O,FL,t} * \frac{1}{4} \sum_{t=2}^{2020} \frac{A_{R,FL,t}}{A_{O,FL,t}}$$
(14).

For the years 2021 and 2022, we obtained publicly available data on the number of abortions occurring within the state of Florida obtained by Florida residents from the Florida Agency for Health Care Administration.<sup>19</sup> To predict the number of abortions obtained by Florida residents out-of-state in 2021 and 2022, we fit an ARIMA time series model to historic data on number of abortions obtained by Florida residents in states other than Florida from 2010-2020 as reported by the CDC.<sup>20</sup> Model diagnostics for the time series model are shown in Figure C1. We then forecasted this model forward 2 years to predict the number of abortions obtained out-of-state in 2021 and 2022. These forecasts were then added to the reported number of abortions for Florida residents within the state of Florida. Abortion rates by state of residence were subsequently calculated from these estimates of the number of abortions.

These historic estimates for the abortion rate for Florida residents were then used to make projections for the abortion rate to the year 2060. Abortion rate estimates for the year 1995-2022 were fit to an ARIMA (1, 1, 0) time series model. The order of ARIMA coefficients for this model were selected in the same manner as the models for the ASFR, selecting the order of coefficients via stepwise regression that minimized the AICc. We then forecasted this model to 2060 to produce baseline projections for the Florida abortion rate by state of residence. Model diagnostics for the time series model are shown in Figure C2.

To obtain the forecasted changes in the abortion rate between a 6-week abortion limit and the baseline projections, we calculated

$$\Delta R_{six week ban,t} = -1 * R_{forecast,t} * \rho_{6 week ban}$$
<sup>(15)</sup>

where  $R_{forecast,t}$  are the point forecasts of the abortion rate in the baseline projections in year t and  $\rho_{6 week ban}$  is defined in equation (3).

To obtain the forecasted changes in the abortion rate between a viability limit and the baseline projections, we calculated

$$\Delta R_{viability,t} = R_{forecast,t} * (\varrho_{viability} - 1)$$
(16)

where  $\rho_{viability}$  is the multiplicative change in the mean of the abortion rate in response to a change in the legal environment from a 20-22 week abortion limit with mandatory waiting periods to a viability

<sup>&</sup>lt;sup>19</sup> Florida Agency for Health Care Administration, Bureau of Central Services. Abortion Data - Induced Terminations of Pregnancy Reports: By County. 2021-2022. Available at https://ahca.myflorida.com/health-carepolicy-and-oversight/bureau-of-central-services/frequently-requested-data.
<sup>20</sup> Centers for Disease Control and Prevention. (2022). Abortions Distributed by Area of Residence and Area of

<sup>&</sup>lt;sup>20</sup> Centers for Disease Control and Prevention. (2022). Abortions Distributed by Area of Residence and Area of Clinical Service. Available at: https://www.cdc.gov/reproductivehealth/data\_stats/abortion.htm.

standard with no mandatory waiting periods.  $\rho_{viability}$  is calculated from the coefficients from the model shown in Table 2.

To project the number of abortions each year, the modeled change in abortion incidence in each policy scenario  $\Delta R_{p,t}$  was multiplied by the projected number of women of reproductive age 15-49 years of age divided by 1,000. This was then multiplied by the probability of miscarriage at various gestational ages. Then for each policy scenario, we subtracted the estimated number of abortions from the projection for the number of births for that year such that

$$B_{p,s,t-1,;t} = B_{baseline,s,t-1,;t} - \sum_{i}^{l} \Delta R_{p,t} * \left(\frac{P_{p,a_{15-49},f,t}}{1000}\right) * \bar{G}_{i} * \mathcal{M}_{i}$$
(17)

where  $B_{p,s,t-1,;t}$  is the number of births in policy scenario p,  $B_{baseline,s,t-1,;t}$  is the number of births in the baseline projection,  $\Delta R_{p,t}$  is the modeled change in the abortion rate in policy scenario p as compared to the baseline projected abortion rate in year t.  $P_{p,a_{15-49},f,t}$  is the projected population of females, 15-49 years of age at year t under policy scenario p from our cohort component projection.  $\mathcal{M}_i$  is the probability of miscarriage (i.e., pregnancy loss up until 20 weeks gestation) from the start of the interval ito the end of interval i according to a model published by Sarah Tyler.<sup>21</sup>  $\overline{G}_i$  is the three-year national average (2018-2020) of the percentage of abortions that occur within the gestational age interval i as provided by the CDC Abortion Surveillance reports which is binned into abortions occurring at  $\leq 6$  weeks gestation, 7-9 weeks, 10-13 weeks, 14-15 weeks, 16-17 weeks, 18-20 weeks, and 21 weeks or over.<sup>22</sup>

When estimating the effect of the 6-week abortion limit, the starting value for *i* was 7-9 weeks gestational age as it was assumed that the policy would have no effect on the number of abortions obtained at 6 weeks gestation or earlier. In this policy scenario  $\bar{G}_i$  at 6-weeks gestation or earlier was set to 0 and each of the other  $\bar{G}_i$  were weighted such that  $\sum_{i=2}^{I} \bar{G}_i = 1$ .

#### **Projection of the Labor Force**

From our cohort component population projections, we made projections for the size of the labor force to 2060. In our baseline labor force projections, we assumed that the labor force participation rate by age and sex would remain constant through 2060 at levels equivalent to the national average annual labor force participation rates by age and sex for the years 2011-2022, as reported by the Bureau of Labor Statistics.<sup>23</sup>

For the other two policy scenarios, we adjusted the labor force participation rate by a modeled change in labor force participation in response to a change in fertility and the abortion rate. We built a multi-state panel Gaussian GLMM with AR(1) adjusted random effects by state to model the labor force participation rate from the year 2000 to 2020. Explanatory variables in the model were

• the total fertility rate,

<sup>&</sup>lt;sup>21</sup> Tyler, Sarah. Miscarriage Probability Chart. Available from: https://datayze.com/miscarriage-chart.

<sup>&</sup>lt;sup>22</sup> The distribution of abortions by gestational age for the state of Florida is consistently very far off from the distribution for all other states. We concluded that the gestational distribution data for Florida was not reliable, so data for the state of Florida was excluded from our calculations of three-year averages for the percentage of abortions that occur by gestational age.

<sup>&</sup>lt;sup>23</sup> Bureau of Labor Statistics, Local Area Unemployment Statistics: Labor force participation rate (annual). 1995-2022.

- the abortion rate by state of residence,
- the annual average unemployment rate,
- the percentage of state population living in urban areas,
- the percentage of women over 21 years of age with a four-year college education,
- the percentage of females 15-34 years of age having attended school, college, or post-graduate education in the last 2-3 months, and
- the percentage of females 15-49 years of age who are married.

The coefficient for the total fertility rate from this model was multiplied by the change in the fertility rate relative to the baseline fertility rate under each policy scenario. This provided a constant additive adjustment to the labor force participation rate by age and sex for each year in our labor force projections. The coefficient for the abortion rate was also multiplied by the change in the abortion relative to the baseline in each policy scenario to provide an additional additive adjustment to the labor force participation rate for policy scenario p in year t for age group a and sex s was projected as

$$\lambda_{p,a,s,t} = \overline{\Lambda}_{a,s} + \left(\delta^A * \Delta R_{p,t}\right) + \left(\delta^{TFR} * \left(TFR_{p,t} - TFR_{baseline,t}\right)\right)$$
(18)

where  $\overline{\Lambda}_{a,s}$  is the national average age- and sex-specific labor force participation rate from 2011-2022, and  $\delta^A$  is the modeled change in the labor force participation rate in response to a one unit change in the abortion rate by state of residence,  $\Delta R_{p,t}$  is the change in the abortion rate relative to the baseline in policy scenario p and year t,  $\delta^{TFR}$  is the coefficient from our model estimating the change in labor force participation in response to a one unit change in the total fertility rate,  $TFR_{baseline,t}$  is the total fertility rate for year t in our baseline population projections, and  $TFR_{p,t}$  is the total fertility rate for policy scenario p in year t.

The size of the labor force size for year t,  $L_t$ , was then projected as

$$L_{t} = \sum_{s=1}^{2} \sum_{a=\{16-17 \text{ yrs.old}\}}^{\{55 \text{ yrs.and over}\}} (\lambda_{p,a,s,t} * P_{p,a,s,t}) / 100$$
(19)

where  $P_{p,a,s,t}$  is the population under policy scenario p for age a, sex s, and time t.

Because labor participation rates by age and sex specifically for the state of Florida could not be found, baseline projections for labor force size were adjusted by a correction factor

$$C = 1 - \frac{(\lambda_{2022} - \Lambda_{2022})}{\Lambda_{2022}}$$
(20)

where  $\lambda_{2022}$  is the initial baseline projected labor force size for 2022 and  $\Lambda_{2022}$  is the known labor force size for the state of Florida as reported by Bureau of Labor Statistics. Initial projections for labor force size in all three policy scenarios were multiplied by correction factor *C*.

#### Results

#### **Abortion Rate**

We estimate that the abortion rate among Florida residents would increase by 23.6 percent if the proposed amendment were to be adopted compared to a 6-week abortion limit.

Compared to a 15-week abortion limit, the abortion rate is estimated to increase by 2.6 percent which can be derived from exponentiating the coefficient for the gestational limit indicator variable from the abortion rate model in Table 1.

Compared to the current legal environment, the abortion rate among Florida residents could decline by 21.0 percent if the state moves to a 6-week abortion limit. This is estimated from the six-month in-state and out-of-state abortion counts for Texas residents after the state's implementation of a six-week abortion limit in 2021 as reported in White et al.  $(2022)^{24}$  and by the Texas Health and Human Services Commission.<sup>25</sup>

#### Comparison to Georgia's LIFE Act

As a robustness check, monthly abortion data was also obtained from the Georgia Department of Public Health to assess the impact of the Living Infants Fairness and Equality (LIFE) Act. The LIFE Act is a Georgia law which banned abortion from the moment fetal cardiac activity can be detected which can occur as early as 6-weeks' gestation and is often considered a *de facto* 6-week abortion limit. The law was implemented starting in August 2022 after the U.S. Supreme Court overturned the central holding of *Roe v. Wade* (1973) in its decision in *Dobbs v. Jackson Women's Health Organization* (2022). Prior to the implementation of the LIFE Act, Georgia had a 22-week limit on abortion.

To assess the impact of the LIFE Act on the abortion rate in Georgia we performed an interrupted time series analysis on the approximate monthly abortion rates. The Georgia Department of Public Health provided to us data on the monthly number of abortions for Georgia residents obtained either within the state of Georgia or out of state from January 1994 to December 2022. These data were converted into approximate abortion rates with the mid-year population estimate for females 15-49 years of age serving as the denominator for all datapoints within the corresponding year<sup>26</sup>. The interrupted time series was modeled as an ordinary least squares model with SARIMA adjusted standard errors. The order of SARIMA coefficients was selected for the model was (3, 0, 4) (0, 1, 1) with a recurring period of 12 months. The fit diagnostics for this model are shown in Figure C3.

The regression coefficients from this model are shown in Table 2. In Georgia, the abortion rate fell by 0.27 as a level change after the implementation of the six-week abortion limit. The linear trend after the implementation of the law is not significant. The number of abortions in the month immediately preceding the intervention was 3,024. A 0.27 drop in the abortion rate is approximately a 24 percent decline in the abortion rate, which is consistent with what White et al. (2022) found in Texas.

#### Change in Abortion by State of Residence

The results from our multi-state panel model of the abortion rate by state of residence are shown in Table 1. We used a Gaussian GLMM with AR(1) adjusted random effects by state to assess the impact that the

<sup>&</sup>lt;sup>24</sup> White K, Sierra G, Lerma K, Beasley A, Hofler LG, Tocce K, Goyal V, Ogburn T, Potter JE, Dickman SL. Association of Texas' 2021 limit on abortion in early pregnancy with the number of facility-based abortions in Texas and surrounding states. JAMA. 2022 Nov 22;328(20):2048-55.

<sup>&</sup>lt;sup>25</sup> Office of Data Analytics and Performance, HHSC. 2020 ITOP Statistics. 2020 Selected Characteristics of Induced Terminations of Pregnancy. https://www.hhs.texas.gov/about/records-statistics/data-statistics/itop-statistics.

<sup>&</sup>lt;sup>26</sup> Although not as precise as true abortion rate estimates, the approximate abortion rates serve our purposes adequately as the intervention point is at mid-year when changes in population would be slight. The seasonal error adjustments from the model also help account for year-to-year changes in the data that could result from using a constant denominator for datapoints within years.

proposed amendment would have on the abortion rate among Florida residents. Fit diagnostics for this model are shown in Figure C4. The standard deviation for the random effects was 0.40.

Since the response variable is log-transformed, the coefficients in Table 1 should be exponentiated before interpreting. The exponentiated coefficients should be interpreted as multiplicative changes to the mean of the abortion rate.

Our model of the abortion rate in Table 1 shows that the abortion rate by state of residence is predicted to increase by 2.4 percent on average when the legal gestational limit on abortion changes from a 20-22 week limit to a viability or greater limit. If the proposed amendment is adopted, the mandatory waiting period currently in effect would be eliminated. Thus, the effect that the proposed amendment would have on the abortion rate is the joint effect of both the gestational limit and the mandatory waiting period. Our model predicts that the proposed amendment would increase the abortion rate among Florida residents on average by 2.6 percent compared to the currently enforceable abortion law.

The coefficient for the gestational limit was very nearly significant at the 90% confidence level. The joint effect of both the gestational limit and the mandatory waiting period were also very nearly significant at the 90% confidence level. While  $\alpha = 0.05$  is the often resorted to as the default significance level in most disciplines, the level of  $\alpha$  does depend on the field of study. In fields of study where measurement precision is high and the researcher is able to conduct controlled experiments on the observational units, a lower significance level  $\alpha$  is typically merited. On the other hand, in fields such as social science and economics, where the researcher is often not at liberty to conduct controlled experiments on observational units and where heterogeneity between observations and confounding amongst covariates are widely present, a higher significance level is often merited. Our model of the abortion rate falls into the latter field of study, so greater flexibility must be granted when interpreting results.

#### **Population Dynamics**

The effect size estimates for the change in the abortion rate in each policy scenario were used to derive cohort component population projections under each scenario. Table 3 shows the additional number of abortions that would result if the proposed amendment were passed. The first column shows the number of abortions that would occur under the proposed amendment compared to a 6-week abortion limit. The numbers listed in the first column are  $\Delta A_{six month ban,t}$ , the change in the projected number of abortions among residents of the state of Florida in year t where

$$\Delta A_{six month ban,t} = A_{viability standard,t} - A_{six month ban,t}$$
(21)

and  $A_{viability \, standard,t}$  is the projected number of abortions among Florida residents that would occur under the proposed amendment in year t and  $A_{six \, month \, ban,t}$  is the projected number of abortions in year t that would occur under a 6-week abortion limit. Similarly, the second column of Table 3 is the additional number of projected abortions that would occur if the proposed amendment were passed compared to the current legal environment in Florida

$$\Delta A_{baseline,t} = A_{viability \ standard,t} - A_{baseline,t} \tag{22}$$

where  $A_{baseline,t}$  is the projected number of abortions that would occur under the current law in year t. Our projections predict that the proposed amendment would increase the number of abortions by nearly 735,000 by the year 2060 if compared to a 6-week abortion limit and by nearly 80,000 if compared to a 15-week abortion limit.

The proposed amendment would also reduce the resident population of Florida by nearly 790,000 people relative to a 6-week abortion limit by 2060, and by nearly 85,000 people relative to the current law. The

effects that the proposed amendment would have on population trends under each policy scenario are shown in Figure A1.

#### **Labor Force**

A key question in estimating the fiscal impact of this amendment is whether additional availability of abortion leads to an increase or decrease in labor force participation. The net effect is a combination of two effects. On one hand, new parents may drop out of the labor force to stay home and care for children. On the other hand, the need to provide for a child may induce parents to enter the labor force and earn additional income.

Our estimates imply a one unit increase in the total fertility rate is associated with a 3.1-point increase in the labor force participation rate. This estimate is consistent with the case that more parents enter the labor force to provide for children than exit the labor force to care for children. The effect is also highly statistically significantly different from 0 (p < 0.001).

The fixed effects coefficients from our model of the labor force participation rate are shown in Table 4. We modeled the labor force participation rate using a Gaussian GLMM with AR(1) adjusted random effects by state. The response variable for this model was not transformed so coefficients from Table 4 can be interpreted as one would read an OLS regression table. Fit diagnostics for this model are shown in Figure C5. The standard deviation for the random effects was 3.96.

The model also shows that for every 1 unit increase in the abortion rate by state of residence, the labor force participation rate increases by 0.03. This estimate is consistent with the argument that the availability of abortion allows more women to remain in the labor force, but the effect is slight. In fact, the effect is not even statistically significantly different from 0 at the 90% confidence level. Even so, we included the point estimate of the coefficient in our projections of the labor force in order to report a conservative estimate of the total effect.

Our model shows that under the proposed amendment the labor force participation rate is predicted to rise on average across years and age groups by 0.03 when compared to a 15-week abortion limit. But compared to a 6-week abortion limit, the labor force participation rate under the proposed amendment is predicted to drop by 0.25 on average.

Considering all modeled effects, the total fertility rate is projected to be about 0.11 lower under the proposed amendment than under a 6-week abortion limit and about 0.01 lower compared to a 15-week abortion limit. Reduced fertility rates would have downstream effects on the size of the labor force years down the road. The projected decline in the labor force under each policy scenario is driven primarily by population shrinkage rather than workers dropping out of the labor force due to restricted access to abortion.

Figure A2 shows the change in the labor force size that would result under each policy scenario. Compared to a policy environment with a 15-week abortion limit, the adoption of the proposed amendment could lead to a decline in the labor force by nearly 35,000 workers. Compared to a 6-week abortion limit, the labor force in Florida could decline by nearly 320,000 workers by 2060.

### Conclusion

We hope that you will find this information useful in the process of determining the proposed amendment's fiscal impact for Florida's budget.

If you have any questions about our estimates or would like to follow up, we may be reached at the contact information below.

Respectfully,

Jonathan Abbamonte, M.S. Senior Research Associate The Heritage Foundation 214 Massachusetts Ave., NE Washington, DC 20002 Email: jonathan.abbamonte@heritage.org

Parker Sheppard, Ph.D. Director, Center for Data Analysis The Heritage Foundation 214 Massachusetts Ave., NE Washington, DC 20002 Email: <u>parker.sheppard@heritage.org</u>

## Appendix A – Tables and Figures

	(1)			
	Estimate	S.E.	р	
(Intercept)	0.126	0.299	0.673	
Gestational limit, 20-22 weeks	-0.025	0.015	0.108	
Mandatory waiting period	-0.001	0.024	0.973	
Abortion providers per capita	3.065**	1.066	0.004	
Total fertility rate	0.332***	0.051	<0.001	
Labor force participation rate	0.016***	0.004	<0.001	
Unemployment rate	0.003+	0.002	0.068	
Percent living in poverty	0.000	0.001	0.798	
Four-year college education, female 22+	-0.001	0.003	0.818	
In school, female 15-34 years (%)	0.003*	0.001	0.038	
Married, female 15-49 years (%)	0.005**	0.002	0.004	
SD(R.E.)	0.401			
N	684			
conditional R2	0.983			
marginal R2	0.983			
RMSE	0.008			
AIC	1318.2			
+ p < 0.1, * p < 0.05, ** p < 0.01, *** p < 0.001				

## Table 1. Abortion Rate by State of Residence: Gaussian GLMM with AR(1) Adjusted Random Effects

....

 Table 2. Effect of Six-Week Abortion Limit on Monthly

 Abortion Rate in Georgia: OLS with SARIMA-adjusted errors

 (3, 0, 4) (0, 1, 1) [12]

	Estimate	SE	Т	р
6-week abortion limit	-0.267	0.091	-2.948	0.003
time	0.000	0.003	-0.044	0.965
time after intervention	0.011	0.026	0.425	0.671

	Compared to a 6-Week Limit	<b>Compared to Baseline</b>		
Year	-	-		
2025	18,577	2,037		
2026	18,794	2,061		
2027	18,999	2,083		
2028	19,211	2,106		
2029	19,425	2,130		
2030	19,623	2,152		
2031	19,821	2,173		
2032	20,001	2,193		
2033	20,177	2,212		
2034	20,349	2,232		
2035	20,502	2,248		
2036	20,642	2,263		
2037	20,793	2,280		
2038	20,904	2,292		
2039	21,000	2,302		
2040	20,969	2,297		
2041	20,934	2,289		
2042	20,913	2,284		
2043	20,905	2,281		
2044	20,897	2,277		
2045	20,893	2,273		
2046	20,891	2,270		
2047	20,880	2,266		
2048	20,857	2,260		
2049	20,820	2,253		
2050	20,761	2,243		
2051	20,690	2,232		
2052	20,653	2,224		
2053	20,638	2,220		
2054	20,614	2,214		
2055	20,578	2,206		
2056	20,530	2,199		
2057	20,470	2,189		
2058	20,409	2,178		
2059	20,363	2,170		
2060	20,323	2,163		
Total	733,806	79,752		

 Table 3: Projected Number of Additional Abortions for Florida Residents that Would

 Occur if the Proposed Amendment Were Adopted

# Table 4. Labor Force Participation Rate: Gaussian GLMM with AR(1) Adjusted Random Effects

	(1)		
	Estimate	S.E.	р
(Intercept)	55.169***	2.835	< 0.001
Total fertility rate	3.128***	0.415	<0.001
Abortion rate (by residence)	0.028	0.018	0.129
Unemployment rate	-0.120***	0.016	< 0.001
Urbanization	0.050	0.035	0.157
Four-year college education, female 22+	-0.105***	0.021	< 0.001
In school, female 15-34 years (%)	0.022*	0.010	0.024
Married, female 15-49 years (%)	0.061***	0.013	<0.001
SD(R.E.)	3.955		
N	967		
conditional R2	1.000		
marginal R2	1.000		
RMSE	0.000		
AIC	1978.3		
+ p < 0.1, * p < 0.05, ** p < 0.01, *** p < 0.001			

(d

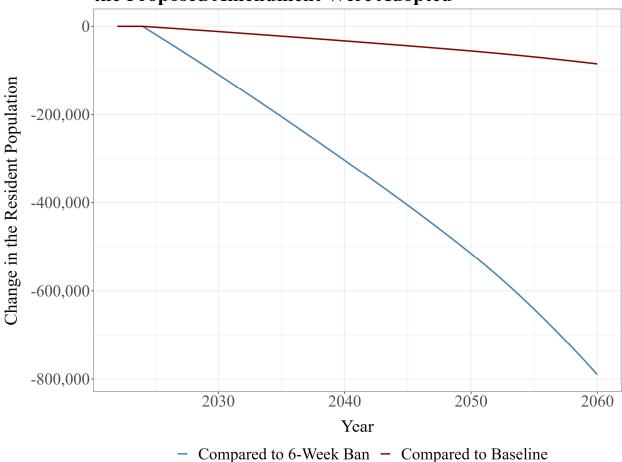
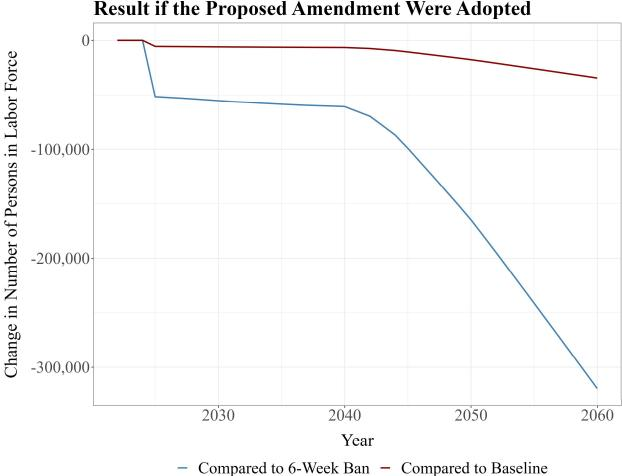


Figure A1: Change in the Resident Population in Florida if the Proposed Amendment Were Adopted

The blue line shows the additional number of persons who would reside in the state of Florida if a six-week limit were adopted compared to the number of persons who would be residing in the state if the proposed amendment were passed. The red line shows the number of additional persons who would reside in the state of Florida if the state's current law on abortion would remain in effect compared to scenario where the proposed amendment is adopted.



The blue line shows the additional number of persons who would reside in the state of Florida if a six-week limit were adopted compared to the number of persons who would be residing in the state if the proposed amendment were passed. The red line shows the number of additional persons who would reside in the state of Florida if the state's current law on abortion would remain in effect compared to scenario where the proposed amendment is adopted.

#### **Appendix B – Data Sources**

Data for the resident population by state, age, and sex were obtained from the U.S. Census Bureau, "State Population by Characteristics, 2020-2022,"<sup>27</sup> "State Population by Characteristics, 2010-2020,"<sup>28</sup> and "State Intercensal Tables, 2000-2010"<sup>29</sup> U.S. Census Bureau data for resident population by state, age, and sex for the years 1990-1999 were obtained from a dataset compiled by the National Bureau of Economic Research (NBER).<sup>30</sup> Data for the number of births and age-specific fertility rates (ASFR) by state, year, and mother age group 9 were obtained from publicly available data from the National Vital Statistics System.<sup>31</sup>

Data for the number of abortions by state of residence was obtained from the Centers for Disease Control and Prevention (CDC) Abortion Surveillance reports from 1998-2016.<sup>32</sup> For the years 2017-2020, the CDC did not report the number of abortions by state of residence in their annual Abortion Surveillance report. This data was instead extracted from a dataset made publicly available by the CDC, which crosstabulates the number of abortions by state of occurrence and the number of abortions by state of residence for reporting states.<sup>33</sup> For Georgia, the number of abortions by state of residence were instead obtained from the Georgia Online Analytical Statistical Information System (OASIS) because CDC data for that state was found to be less reliable.<sup>34</sup> In the state of Florida, data on the maternal residence of women having an abortion in the state of Florida have only been collected and reported to the CDC since 2017. To obtain estimates for the number of abortions for Florida residents, we made the assumption that the number of abortions for Florida residents obtained within Florida prior to 2017 were proportional to the number of abortions that occurred in the state of Florida. For the years 2017-2020, we found the average ratio of number of abortions for Florida residents and the total reported number of abortions occurring within the state of Florida. We then multiplied this ratio by historic data on the number of abortions by state of occurrence in the state of Florida from 1995-2016 to approximate the number of abortions by state of residence for these years.

Abortion rates by state of residence were calculated from numbers of abortions by state of residence and the estimated resident population of females 15-49 years of age.

<sup>&</sup>lt;sup>27</sup> U.S. Census Bureau. (2023). State Population by Characteristics, 2020-2022. 'Annual State Resident Population Estimates for 5 Race Groups (5 Race Alone or in Combination Groups) by Age, Sex, and Hispanic Origin: April 1, 2020 to July 1, 2022 (SC-EST2022-ALLDATA5)'.

<sup>&</sup>lt;sup>28</sup> U.S. Census Bureau. (2021). State Population by Characteristics, 2010-2020. 'Annual State Resident Population Estimates for 5 Race Groups (5 Race Alone or in Combination Groups) by Age, Sex, and Hispanic Origin: April 1, 2010 to July 1, 2020 (SC-EST2020-ALLDATA5)'.

<sup>&</sup>lt;sup>29</sup> U.S. Census Bureau. (2021). State Intercensal Tables, 2000-2010.

<sup>&</sup>lt;sup>30</sup> Feenberg D. National Bureau of Economic Research. (2006). US Census Intercensal Population Estimates. Available at: https://data.nber.org/data/census-intercensal-population/.

<sup>&</sup>lt;sup>31</sup> Centers for Disease Control and Prevention, National Center for Health Statistics. (2023). National Vital Statistics System, Natality on CDC WONDER Online Database.

<sup>&</sup>lt;sup>32</sup> Centers for Disease Control and Prevention. Abortion Surveillance — United States, [1998-2020]. MMWR Surveill Summ. Available at: https://www.cdc.gov/reproductivehealth/data\_stats/index.htm.

<sup>&</sup>lt;sup>33</sup> Centers for Disease Control and Prevention. (2022). Abortions Distributed by Area of Residence and Area of Clinical Service. Available at: https://www.cdc.gov/reproductivehealth/data\_stats/abortion.htm.

<sup>&</sup>lt;sup>34</sup> Georgia Department of Public Health, Office of Health Indicators for Planning. (2023). Online Analytical Statistical Information System (OASIS): Induced Terminations of Pregnancy (ITOP) Web Query. Available at: https://oasis.state.ga.us/oasis/webquery/qryITOP.aspx.

For calculating the effect of a 6-week abortion limit on the abortion rate, data for abortions by state of residence were obtained from White et al. (2022)<sup>35</sup> and by the Texas Health and Human Services Commission.<sup>36</sup> For our interrupted times series model for the state of Georgia, monthly abortion counts for Georgia residents from January 1994 to December 2022 were obtained from the Georgia Department of Public Health, Office of Health Indicators for Planning (OHIP) by request.

Data on the number of abortion providers by state were obtained for the years 1992, 1996, 2000, 2005, 2008, 2011, 2014, 2017, and 2020 from Jones et al. (2022),<sup>37</sup> Jones and Jerman (2017),<sup>38</sup> Jones et al (2014),<sup>39</sup> Jones and Kooistra (2011),<sup>40</sup> and Jones et al. (2008).<sup>41</sup>

Data on the distribution for the gestational age at which abortion occurs was obtained from the CDC Abortion Surveillance reports.

Time series for gestational limits on abortion by state going back to 2006 were obtained from the Guttmacher Institute's tracking of abortion laws as reported in their periodic publication, *An Overview of Abortion Laws*.<sup>42</sup> Gestational limits for each year were assigned to each year based on the legal status in effect as reported in *An Overview of Abortion Laws*. The edition used was typically from October, November, or December, but varied from year to year based on whatever edition was available.

Data for mandatory waiting periods by state was compiled by Melanie Israel at The Heritage Foundation.

Data on the percentage of females 15-49 years of age who are married as well as data on the percentage of females 15-34 years of age in school, and data on the percentage of females over 21 years of age with a four-year college education were all obtained from 2000-2021 American Community Survey (ACS) 1- year survey estimates microdata and the microdata from the 1990 5% state survey, both datasets acquired through IPUMS USA.<sup>43</sup>

Data on the percentage of residents living in urban areas by state was acquired from the U.S. Census Bureau "State-level Urban and Rural Information for the 2020 Census and 2010 Census,"<sup>44</sup> and for the

<sup>37</sup> Jones RK, Kirstein M, Philbin J. Abortion incidence and service availability in the United States, 2020. Perspectives on sexual and reproductive health. 2022 Dec:54(4):128-41.

<sup>&</sup>lt;sup>35</sup> White K, Sierra G, Lerma K, Beasley A, Hofler LG, Tocce K, Goyal V, Ogburn T, Potter JE, Dickman SL. Association of Texas' 2021 limit on abortion in early pregnancy with the number of facility-based abortions in Texas and surrounding states. JAMA. 2022 Nov 22;328(20):2048-55.

<sup>&</sup>lt;sup>36</sup> Office of Data Analytics and Performance, HHSC. 2020 ITOP Statistics. 2020 Selected Characteristics of Induced Terminations of Pregnancy. https://www.hhs.texas.gov/about/records-statistics/data-statistics/itop-statistics.

<sup>&</sup>lt;sup>38</sup> Jones RK, Jerman J. Abortion incidence and service availability in the United States, 2014. Perspectives on sexual and reproductive health. 2017 Mar;49(1):17-27.

<sup>&</sup>lt;sup>39</sup> Jones RK, Jerman J. Abortion incidence and service availability in the United States, 2011. Perspectives on sexual and reproductive health. 2014 Mar;46(1):3-14.

<sup>&</sup>lt;sup>40</sup> Jones RK, Kooistra K. Abortion incidence and access to services in the United States, 2008. Perspectives on sexual and reproductive health. 2011 Mar;43(1):41-50.

<sup>&</sup>lt;sup>41</sup> Jones RK, Zolna MR, Henshaw SK, Finer LB. Abortion in the United States: incidence and access to services, 2005. Perspectives on sexual and reproductive health. 2008 Mar;40(1):6-16.

<sup>&</sup>lt;sup>42</sup> Guttmacher Institute. An Overview of Abortion Laws; [2006-2023] Available at

https://www.guttmacher.org/state-policy/explore/overview-abortion-laws.

<sup>&</sup>lt;sup>43</sup> Steven Ruggles, Sarah Flood, Matthew Sobek, Danika Brockman, Grace Cooper, Stephanie Richards, and Megan Schouweiler. IPUMS USA: Version 13.0 [dataset]. Minneapolis, MN: IPUMS, 2023. https://doi.org/10.18128/D010.V13.0

<sup>&</sup>lt;sup>44</sup> U.S. Census Bureau. (2023). State-level 2020 and 2010 Census Urban and Rural Information for the U.S., Puerto Rico, and Island Areas sorted by state FIPS code. Available at https://www.census.gov/programs-surveys/geography/guidance/geo-areas/urban-rural.html.

years 1990 and 2000 from the Iowa Community Indicators Program at Iowa State University.<sup>45</sup> Data on the percentage of persons living in poverty by state was acquired from the U.S. Census Bureau.<sup>46</sup>

Data on the annual average unemployment rate by state (not seasonally adjusted) and the annual average labor force participation rate (not seasonally adjusted) were obtained from the Bureau of Labor Statistics, "Local Area Unemployment Statistics."<sup>47</sup> Historic data for the size of the civilian labor force in the state of Florida was obtained from the Federal Reserve Economic Data (FRED) online database which is maintained by the Federal Reserve Bank of St. Louis.<sup>48</sup>

Historical life tables for the state of Florida by sex were obtained from the National Center for Health Statistics, National Vital Statistics System. Coale-Demeny West model life tables were obtained through public datasets hosted by the United Nations Population Division.<sup>49</sup> 5-year population estimates and projections by sex for non-U.S. regions was obtained from the United Nations Population Division *World Population Prospects 2022.*<sup>50</sup> The medium variant was used for population projections. Data for U.S. population projections by age, sex, and state were obtained from University of Viriginia Demographics Research Group.<sup>51</sup>

We used ACS 1-year estimates from 2011-2022 to estimate the number of immigrants moving to the state of Florida as obtained through the U.S. Census Bureau's Public Use Microdata Sample (PUMS). We also used data on net migration by state from the U.S. Census Bureau to estimate the number of emigrants leaving the state of Florida.<sup>52,53</sup>

Data for taxable sales in the state of Florida for the years 1994-2023 were obtained from publicly available data from the Florida Department of Revenue, Office of Tax Research.<sup>54</sup> Data on disposable personal income by state came from the Bureau of Economic Analysis.<sup>55</sup> Data for the number of visitors

<sup>&</sup>lt;sup>45</sup> Iowa State University, Iowa Community Indicators Program. (2023) Urban Percentage of the Population for States, Historical. Available at https://www.icip.iastate.edu/tables/population/urban-pct-states.

<sup>&</sup>lt;sup>46</sup> U.S. Census Bureau. (2023). Historical Poverty Tables: People and Families - 1959 to 2022: Table 19. Number of Poor and Poverty Rate by State. Available at https://www.census.gov/data/tables/time-series/demo/income-poverty/historical-poverty-people.html.

<sup>&</sup>lt;sup>47</sup> Bureau of Labor Statistics. Local Area Unemployment Statistics.

<sup>&</sup>lt;sup>48</sup> Federal Reserve Bank of St. Louis. (2023). Federal Reserve Economic Data. Civilian Labor Force in Florida (LAUST120000000006A). Available at https://fred.stlouisfed.org/series/LAUST1200000000006A.

<sup>&</sup>lt;sup>49</sup> United Nations, Department of Economic and Social Affairs, Population Division. Model Life Tables. Complete

life tables (1 year increment). Available at https://www.un.org/development/desa/pd/data/model-life-tables. <sup>50</sup> United Nations, Department of Economic and Social Affairs, Population Division (2022). World Population Prospects 2022, Online Edition.

<sup>&</sup>lt;sup>51</sup> Weldon Cooper Center for Public Service, Demographics Research Group. National Population Projections, University of Virginia: Charlottesville, Virginia; 2023. [cited 2023 Oct 25]. Available from:

https://demographics.coopercenter.org/national-population-projections/.

<sup>&</sup>lt;sup>52</sup> U.S. Census Bureau. State Population by Characteristics, 2020-2022 (NST-EST2022-ALLDATA).

<sup>&</sup>lt;sup>53</sup> U.S. Census Bureau. State Population by Characteristics, 2010-2020 (NST-EST2020-ALLDATA).

<sup>&</sup>lt;sup>54</sup> Florida Department of Revenue, Office of Tax Research. (2023). Taxable Sales: Form 10. Available at https://floridarevenue.com/DataPortal/Pages/TaxResearch.aspx.

<sup>&</sup>lt;sup>55</sup> Bureau of Economic Analysis. (2023). SAINC51 State annual disposable personal income summary: disposable personal income, population, and per capita disposable personal income.

to the state of Florida were obtained from multiple sources including publicly available data from Visit Florida,<sup>56</sup> the 2017 Florida Visitor Study,<sup>57</sup> and other sources.<sup>58,59</sup>

 <sup>&</sup>lt;sup>56</sup> Visit Florida. (2023). Florida Visitor Estimates. Available at https://www.visitflorida.org/resources/research/.
 <sup>57</sup> Visit Florida. 2017 Florida Visitor Study. Tallahassee: Visit Florida; 2019.
 <sup>58</sup> Florida Tax Watch. The Benefits and Costs of Tourism to Florida. Tallahassee: Florida Tax Watch; 2000.
 <sup>59</sup> Florida Tax Watch. The Impact of Tourism on Florida's Economy: Telling a More Complete Story. Tallahassee: Florida Tax Watch; 2006.

#### **Appendix C – Model Fit Diagnostics**

#### Figure C1. Model Fit Diagnostics for ARIMA (0, 0, 1) Time Series Model of the Number of Abortions Obtained by Florida Residents Out-Of-State: 2010-2020

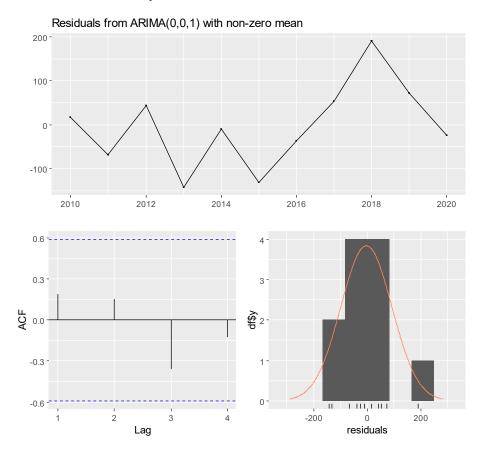


Figure C2. Model Fit Diagnostics for ARIMA (1, 1, 0) Time Series Model of the Abortion Rate for Florida State Residents: 1997-2022

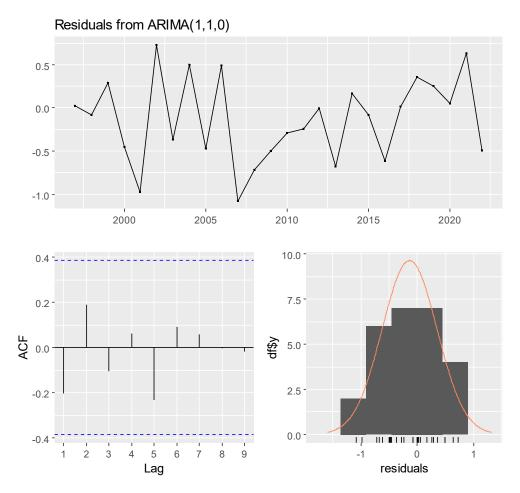


Figure C3. Model Fit Diagnostics for OLS Model on Georgia LIFE Act with SARIMA-adjusted errors (3, 0, 4) (0, 1, 1) [12]

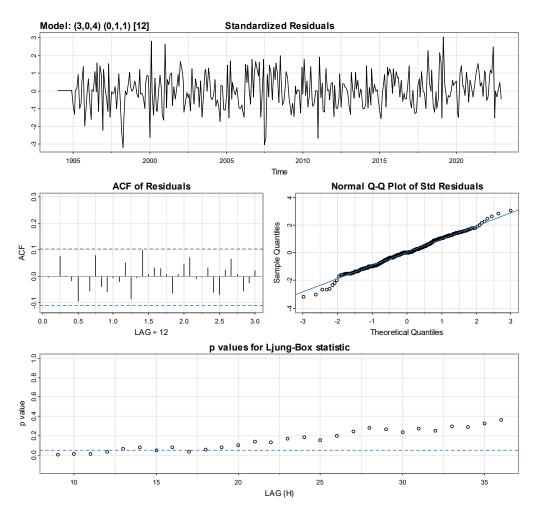
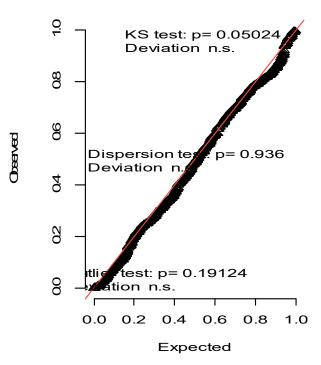


Figure C4. Model Fit Diagnostics for Gaussian GLMM with AR(1) Adjusted Random Effects by State: Abortion Rate by State of Residence (log-transformed)



**QQ** plot residuals

**Residuals vs. Fitted Values** 

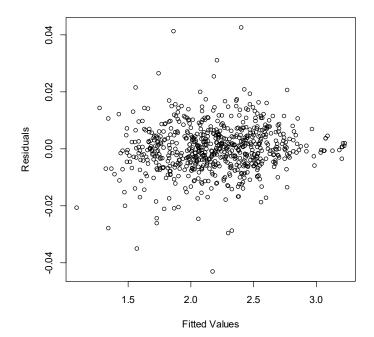
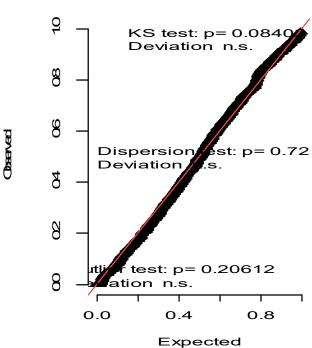
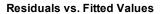
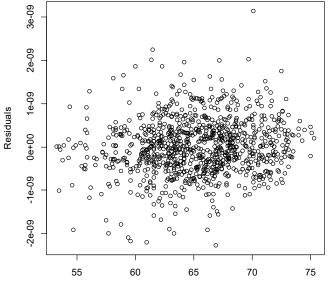


Figure C5. Model Fit Diagnostics for Gaussian GLMM with AR(1) Adjusted Random Effects by State: Labor Force Participation Rate



QQ plot residuals





Fitted Values

#### **Tab 11**

#### Materials from Interested Parties

#### (None Provided)

#### **Tab 12**

#### **Requested Agency Material**



# **Abortion Clinic Licensure**

Fiscal Impact Estimating Conference October 19, 2023

### **Statute and Rule Authority**

#### **Service-Specific:**

- Chapter 390, Florida Statutes
- Chapter 59A-9, Florida Administrative Code

#### **General Licensure:**

- Chapter 408, Part II, Florida Statutes
- Chapter 59A-35 Florida Administrative Code



## Abortion

- May only be performed by a physician.
- May be performed in a:
  - Licensed abortion clinic
  - Licensed hospital
    - Procedures after the 23<sup>rd</sup> week must be done in a hospital.
  - Physician's office
    - Any medical office if the number of procedures performed does not exceed 50% of the services provided at that office.



## Abortion

- The procedure may be medical or surgical.
- Requires informed consent except in an emergency.
- Requirements and Restrictions based on gestational age.



## **Procedural Requirements**

Applicable to all health care providers performing abortions:

- Provide a safe and sanitary environment;
- If physician does not have admitting privileges at a hospital in reasonable proximity, the clinic must have a transfer agreement with the hospital;
- Obtain informed consent, including parental consent if the patient is under the age of 18 years;
- Perform an ultrasound to determine gestational age;
- Disposal of fetal remains;
- Data reporting;

ATE OF FLOR



# **Agency Oversight**

- As of October 6, 2023, there are 51 licensed abortion clinics
- The Agency is responsible for the regulatory oversight of abortion clinics and hospitals.
- Abortion clinics are licensed for a two-year period.
- Licensure inspections are conducted at each abortion clinic annually prior to license renewal and for complaint investigations.



## **Abortion Clinic Application**

Items required on the application include:

- Provider Information and Primary Contact
- Owner, Controlling Interest, and Management Company Information
- Required Disclosures (convictions, adverse actions)
- Hours of Operation
- Outstanding Fines



### **Onsite Survey Process**

The Agency has the right to enter an abortion clinic to make or cause to be made such inspections and investigations as are necessary to assure compliance with the licensure requirements and standards as specified in statute and rule.



# **Survey Tasks**

- Off-site pre-survey review
- Entrance conference
- Tour of the clinic
- Sample selection
- Interviews with staff
- Review of patient and personnel records
- Decision Making
- Exit conference



## **Abortion Clinic Applications: 2013-2023**

#### Number of Initial Licensure Applications Including Previously Licensed Clinics

	2013	2014	2015	2016	2017	2018	2019	2020	2021	2022	2023*	Total
Approved	1	2	1		3	2	1	1				11
Denied											1	1
Withdrawn						1					1	2
<b>Grand Total</b>	1	2	1		3	3	1	1			2	14

\* Includes applications received January through October 6, 2023



## Abortion Clinic Closure: 2013-2023

Number of Abortion Clinics No Longer in Service by Year												
	2013	2014	2015	2016	2017	2018	2019	2020	2021	2022	2023*	Total
CLOSED	1	2	1	2		4	1			4	1	16
REVOKED						4					1	5
WITHDRAWN			2									2
Grand Total	1	2	3	2		8	1			4	2	23

\* Includes status changes effective January through October 6, 2023



### **Abortion Data Collected**

- Each abortion clinic, hospital and physician's office is required by section 390.0112, F.S., to report the number of procedures performed during the preceding month.
- The reporting facility provides a unique identifier for the patient, the date of pregnancy termination, Last Menstrual Period (LMP) date if accurately known, and the clinician's estimated date of fertilization.



## **Abortion Data Collected, cont.**

Data collected includes :

- Patient's state and county of residence (other if outside the U.S.)
- Marital status
- Race and ethnicity
- Level of education
- Number of previous births and terminations
- Method for termination, including number of regimens prescribed or dispensed if a medical abortion is performed
- Reason for termination



### **Abortion Clinic Procedures: 2013-2023**

YEAR	TOTAL PROCEDURES REPORTED
2013	72,727
2014	72,107
2015	72,023
2016	69,770
2017	69,102
2018	70,239
2019	71,914
2020	74,868
2021	79,817
2022	82,581
2023*	58,230

\* Includes data reported January through October 1, 2023



## Data Available to the Public

For more information regarding Induced Termination of Pregnancy Reports please visit the Agency website at:

<u>https://ahca.myflorida.com/health-care-policy-and-</u> oversight/bureau-of-central-services/frequently-requested-data -



#### **QUESTIONS?**





# Abortion Clinic Licensure 11/1/2023

Kimberly Smoak Deputy Secretary Division of Health Care Policy and Oversight

#### Revenue and Costs Associated with Regulating Abortion Clinics

Fiscal Year	Revenue	Regulatory Costs	Revenue Over Cost (Deficit)	Revenue Over Cost (Excluding Fine and Sanctions)
2018	\$29,314	\$49,426	(\$20,112)	(\$31,209)
2019	\$22,179	\$46,228	(\$24,049)	(\$31,325)
2020	\$20,679	\$40,124	(\$19,445)	(\$24,260)
2021	\$28,912	\$38,380	(\$9,469)	(\$25,669)
2022	\$23,942	\$69,014	(\$45,072)	(\$51,348)
2023	\$83,922	\$63,983	\$19,939	(\$49,670)

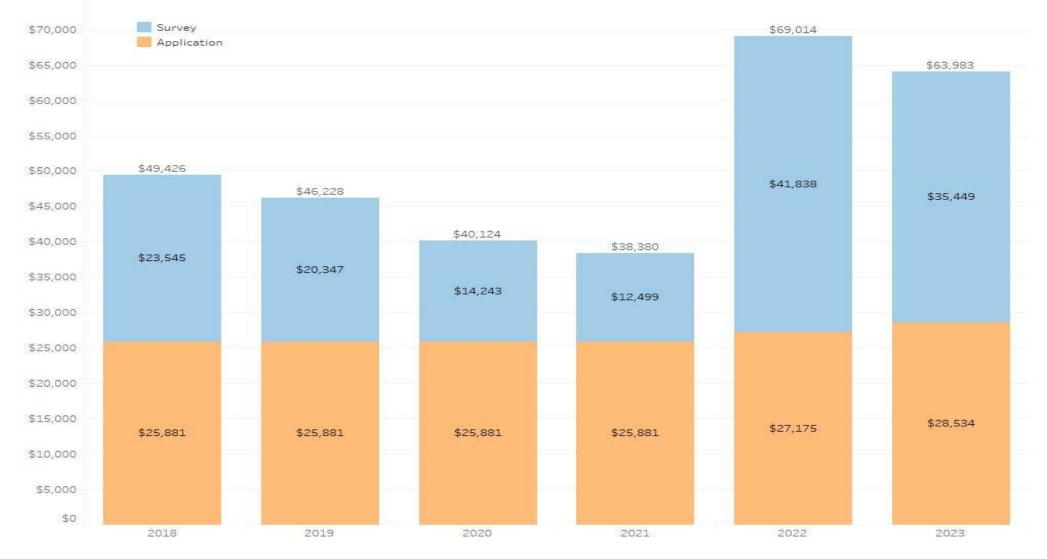


#### Revenue Collected from Licensure and Fine/Sanction Activity FYE 2018 - 2023

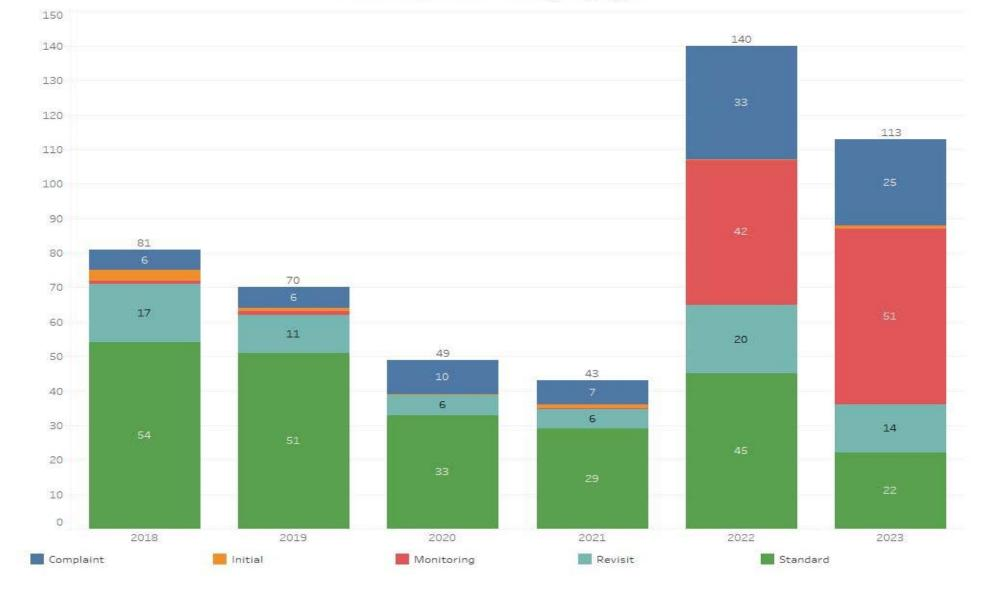




#### Estimated Regulatory Cost by License & Survey Activity



#### Total Number of Surveys by Type





# Thank You



From: Horton, Jeff Sent: Monday, November 13, 2023 8:48 AM To: MacPherson, Daniel Subject: Public Record Request Response

Attached are the responsive document/s for the also attached request.

Ref: 361002

#### Jeff Horton - OPS SENIOR CLERK



Building 3, Room 3408C - GENERAL COUNSEL AHCA 2727 MAHAN DR., TALLAHASSEE, FL. 323080000 +1 850-412-3681 (Office) - (Fax) Jeff.Horton@ahca.myflorida.com



Privacy Statement: This e-mail may include confidential and/or proprietary information, and may be used only by the person or entity to which it is addressed. If the reader of this e-mail is not the intended recipient or his or her authorized agent, the reader is hereby notified that any dissemination, distribution or copying of this e-mail is prohibited. If you have received this in error, please reply to the sender and delete it immediately.

Weeks of Gestation	Age in Years-2022											
	< 15	15 - 19	20 - 24	25 - 29	30 - 34	35 - 39	≥ 40	Unknown	Total			
≤6	47	2781	12004	13057	10268	5674	2042	138	46011			
7	15	789	2985	3097	2281	1275	429	36	10907			
8	17	558	2239	2268	1663	911	276	29	7961			
9	14	446	1528	1433	1022	533	160	11	5147			
10	15	339	1068	1006	703	381	116	5	3633			
11	10	226	718	703	512	258	87	6	2520			
12	5	161	564	456	344	175	54	8	1767			
13	6	139	444	387	262	152	69	5	1464			
14	1	114	335	291	249	129	51	3	1173			
15	2	63	201	176	134	78	31	1	686			
16	2	29	68	88	52	35	14	0	288			
17	1	20	59	62	53	31	13	0	239			
18	1	22	60	59	32	29	12	2	217			
19	0	26	52	60	37	26	11	0	212			
20	0	16	44	38	26	13	6	0	143			
≥21	1	27	58	50	46	18	13	0	213			
Unknown	0	0	0	0	0	0	0	0	0			
Total	137	5756	22427	23231	17684	9718	3384	244	82581			

Weeks				A	ge in Years-202	:1			
of Gestation	< 15	15 - 19	20 - 24	25 - 29	30 - 34	35 - 39	≥ 40	Unknown	Total
≤6	77	3514	15339	16676	12912	7008	2487	123	58136
7	14	503	1824	1867	1339	782	231	16	6576
8	7	331	1203	1169	885	468	155	12	4230
9	5	252	691	729	546	290	114	3	2630
10	7	173	556	501	383	218	61	2	1901
11	3	143	471	372	317	145	39	4	1494
12	8	95	282	289	208	116	43	4	1045
13	5	86	231	231	188	105	34	1	881
14	5	62	178	166	121	79	27	0	638
15	1	44	149	141	90	62	15	0	502
16	0	37	111	110	77	53	19	0	407
17	2	30	93	87	59	41	15	0	327
18	2	33	86	65	65	36	14	0	301
19	5	23	73	59	49	37	17	2	265
20	1	14	60	51	38	27	7	0	198
≥21	2	31	74	74	48	47	10	0	286
Unknown	0	0	0	0	0	0	0	0	0
Total	144	5371	21421	22587	17325	9514	3288	167	79817

From:	OSullivan, Owen
Sent:	Wednesday, November 15, 2023 6:57 PM
То:	Baker, Amy; Schenker, Pamela
Cc:	Mock, Scott
Subject:	FW: Fiscal Impact estimating Conference (FIEC) – Amendment to Limit Government
	Interference with Abortion (23-07) (2023)
Attachments:	Enrollment by Gender September 2023.xlsx; Monthly Reports as of Sep 2023 18.pdf
Importance:	High

Amy,

DSGI responded. See below.

From: Russell, Stephen <Stephen.Russell@dms.fl.gov>
Sent: Wednesday, November 15, 2023 6:10 PM
To: OSullivan, Owen <OSULLIVAN.OWEN@leg.state.fl.us>
Cc: Mauldin, Greg <Greg.Mauldin@dms.fl.gov>
Subject: FW: Fiscal Impact estimating Conference (FIEC) – Amendment to Limit Government Interference with Abortion (23-07) (2023)
Importance: High

Owen,

Per your request here are responses to you questions below. Please attached as well.

#### Questions:

We had the FIEC Public Workshop yesterday and a couple of questions came up about the potential impact on the State Group Health Insurance. The first question was whether or not abortions are covered by the state employees' health insurance. I was able to find language in section 627.6699 (16)(a) FS that I think addresses that issue (the plan does not cover abortion unless under certain circumstances). Could you please confirm that interpretation and provide any other information regarding this. The second question was about the age and gender composition of those on the plan. Could you please provide a current (snapshot) and some historical data (calendar year or state fiscal year should work) by age and gender? If you have any questions, please don't hesitate to contact me.

#### **Responses:**

- 627.6699 (16)(a) FS applies to the Patient Protection and Affordable care act plans. The Florida state employees' health plan is not one of these plans.
- The state employees' health program excludes coverage for elective abortions for both HMO and PPO enrollees. By way of an example, below is the listed exclusion within our PPO benefits document:
  - Section 5: Exclusions:
    - The following services and supplies are excluded from coverage under this Plan unless a specific exception is noted.
    - Abortions which are elective, performed at any time during a pregnancy.
- Attached are copies of pages taken from our monthly reporting package that illustrates the composition of our enrollment by gender, age, and plan election. The attached was pulled from finalized enrollment data from September.

Sorry for the delay. Please let me know if you have any questions. Thanks - Steve

Stephen Russell | Bureau Chief of Financial and Fiscal Management Division of State Group Insurance (850) 921-4530 (Office) Florida Department of Management Services We Serve Those Who Serve Florida



How Are We Doing? Click Here to Take the DMS Customer Satisfaction Survey

The information contained in this e-mail and accompanying attachments may constitute agency cybersecurity information, collective bargaining strategy, attorney work product, or

other confidential information that would be legally privileged and exempt from disclosure as a public record. The information is intended only for the addressee(s) indicated above.

If you are not the intended recipient of this information, any disclosure, copying, distribution, or the taking of any action in reliance on this information is strictly prohibited.

If you received this e-mail in error, please notify the sender immediately by return e-mail or by calling (850) 921-4530 (Office)

Additionally, please note that Florida has a very broad public records law. Unless expressly exempt, this or any other written communication with the agency may be subject to public disclosure.

From: OSullivan, Owen <<u>OSULLIVAN.OWEN@leg.state.fl.us</u>>
Sent: Friday, October 20, 2023 9:54 AM
To: Russell, Stephen <<u>Stephen.Russell@dms.fl.gov</u>>
Subject: Fiscal Impact estimating Conference (FIEC) – Amendment to Limit Government Interference with Abortion (2307) (2023)

Stephen,

We had the FIEC Public Workshop yesterday and a couple of questions came up about the potential impact on the State Group Health Insurance. The first question was whether or not abortions are covered by the state employees' health insurance. I was able to find language in section 627.6699 (16)(a) FS that I think addresses that issue (the plan does not cover abortion unless under certain circumstances). Could you please confirm that interpretation and provide any other information regarding this. The second question was about the age and gender composition of those on the plan. Could you please provide a current (snapshot) and some historical data (calendar year or state fiscal year should work) by age and gender? If you have any questions, please don't hesitate to contact me.

Thank you,

Owen O'Sullivan Economist The Legislative Office of Economic and Demographic Research 111 W. Madison Street Suite 574 Tallahassee, Florida 32301 (850) 717-0477

#### STATE EMPLOYEES' GROUP HEALTH INSURANCE PROGRAM HMO, PPO, & MAPD ENROLLMENT BY AGE BRACKET & CATEGORY SEPTEMBER 2023

And Blocked         Observed         Total         Description         Total         Description         Descript	ACTIVE PLANS		PPO Plans	1		HMO Plans			MAPD Plans	]	HMO PI	PO, & MAPD PI	ans Total
0.1         0         2.48         3.56         3.		Subscriber		Total	Subscriber		Total	Subscriber		Total			
3-3         0         6.452         0.452         0.9         1.846         0.846         0         0         0         0         0.552         2.252         2.251         2.252         2.251         2.252         2.251         2.252         2.251         2.252         2.251         2.252         2.251         2.252         2.251         2.252         2.251         2.252         2.251         2.252		0			0			0	0				6,074
B = 50	2-6	0			0		9,684	0	0	0	0		16,141
SS 29 S 300 S 404 S 404 S 405 S 405 S 404 S 405 S								0	0	0			49,267
30.34         7.02         2.35         10.345         3.027         7.246         11.357         3.0         0 </td <td></td> <td></td> <td></td> <td></td> <td></td> <td></td> <td></td> <td>0</td> <td>0</td> <td>-</td> <td></td> <td></td> <td>37,147</td>								0	0	-			37,147
33.59         7.264         3.311         10.57         3.280         4.47         13.55         0        0         0         0<								0	0	0			15,802
Bit Add         Bit Add <t< td=""><td></td><td></td><td></td><td></td><td></td><td></td><td></td><td>0</td><td>0</td><td></td><td></td><td></td><td>22,180</td></t<>								0	0				22,180
64.64         6,556         5,327         5,337 <th< td=""><td></td><td></td><td></td><td></td><td></td><td></td><td></td><td>0</td><td>0</td><td>-</td><td></td><td></td><td>24,510</td></th<>								0	0	-			24,510
00.64.6         0.022         <								0	0	Ŭ			
Bit Bit Bit Bit Bit Bit Bit Bit Bit Bit								0	0	-			
00-04         5.858         0.465         0.516         0.546         0.528         0.528         0.528         0.528         0.528         0.528         0.528         0.528         0.528         0.528         0.528         0.528         0.528         0.528         0.528         0.528         0.538         0.528         0.528         0.538         0.528         0.538         0.568         0.538         0.568         0.538         0.568         0.568         0.568         0.578         0.588 <th< td=""><td></td><td></td><td></td><td></td><td></td><td></td><td></td><td>0</td><td>0</td><td></td><td></td><td></td><td>24,750</td></th<>								0	0				24,750
0:0:         4.330         2.210         3.211         1.000         2.844         6.820         0         0         0         0.330								0	0	0			20,932
Tutal         65,86         66,26         122,65         76,87         96,88         77,213         0         0         0         0         6         58,83         78,93								Ő	Ő				14,171
Average Aue         444         771         550         6.57         7.64         9.40         6.00								0	0	0			305,808
App Stack         Subscribe         Dependent         Total           53         0         2         7         0         2         5         0 <td< th=""><th>Average Age</th><th>44.8</th><th>27.7</th><th></th><th>45.7</th><th>26.4</th><th>34.8</th><th>0.0</th><th>0.0</th><th>0.0</th><th>45.3</th><th>27.0</th><th>35.2</th></td<>	Average Age	44.8	27.7		45.7	26.4	34.8	0.0	0.0	0.0	45.3	27.0	35.2
App Enclose         Subscriber         Dependent         Total         Subscriber         Dependent	COBRA PLANS		PPO Plans			HMO Plans			MAPD Plans		HMO, PI	PO. & MAPD PI	ans Total
2-6         0         10         0         11         11         0         0         0         21           2-6         0         2         2         2         2         2         2         2         2         2         2         2         2         3	Age Bracket		Dependent	Total	Subscriber	Dependent	Total	Subscriber	Dependent		Subscriber		
17.15         0         22         22         0         0         0         57           33.34         18         2         27         1         4         18         0         0         57           33.34         17         4         18         2         17         4         18         0         0         0         57           33.34         17         4         18         0         0         0         0         33         6           44.49         22         3         4         18         6         0         0         0         33         6           59.4         3         4         3         2		•	7	7	0	7	7	0	0	-	0		14
1         1         2         2         3         2         4		-						0	0	-			21
25.22         24         3         27         4         2         6         0         0         0         28         6           30.34         19         2         7         75         11         2         15         0		•			0			0	0		0		57
33.34         19         2         20         15         4         19         0         0         0         33         4           46.44         22         9         31         10         4         14         10         0		•	21			24		0	0	-	1		46
S3:39         12         4         15         10         5         15         0			3		4	2		0	0	-			33
40-44       21       7       78       11       2       13       0			2			4		0	0				39 31
45-49         322         9         31         10         4         14         0			4 7			2		0	0	-		-	41
60-54         30         10         40         23         10         33         0 <th< td=""><td></td><td></td><td>9</td><td></td><td></td><td>4</td><td></td><td>0</td><td>0</td><td></td><td></td><td>-</td><td>41</td></th<>			9			4		0	0			-	41
SS-SS         38         7         45         32         27         0			10					0	õ	-			73
60-54         37         6         43         23         4         27         0         0         0         0         10           Average Age         42.0         28.8         400         23.7         23.7         0			7					Ő	Ő				67
55°         4         3         2         5         0         0         0         0         3         2         5           Total         283         430         284         430         284         430         284         5           Busches         Pro Plene         Busches         Dependent         Total         0			6			4		0	Ó				70
Average Age         48.0         28.8         49.0         24.8         37.6         0         0.0        0.0         0.0         <	65+	4	3	7	3	2		0	0	0	7	5	12
BCTIDEE PLANS         PPO Plane         Dependent         Total           2-6         0         1         1         5         Subscribe         Dependent         Total         Subscribe         Dependent         Total           2-6         0         1         1         5         Subscribe         Dependent         Total         Subscribe         Dependent         Total           3-26         0         140         10         10         12         0         0         0         1         135         1           3633         0         140         10         22         0									-				549
Age Bracket         Subscriber         Dependent         Total         Subscriber         Dependent         Total           0         0         1	Average Age	48.0	28.5	40.9	49.0	24.8	37.6	0.0	0.0	0.0	48.4	26.8	39.6
0-1         0         3         3         0         2         2         0         0         0         5           2.40         0         111         11         1			PPO Plans								HMO, PI		ans Total
2-6         0         11         11         0         4         4         0         0         0         0         15         1           26-25         0         140         140         0         127         127         0         0         0         0         1         126         1         1         0         0         0         1         127         2         2         0         0         0         0         1         1         2         2         0         0         0         0         1         1         2         2         0         0         0         0         1         1         2         1         2         1         1         0         0         0         0         0         1         1         0         1         1         0         1         1         0		Subscriber	Dependent	Total	Subscriber	Dependent		Subscriber	Dependent		Subscriber	Dependent	Total
7-78         0         80         80         1         55         56         0         0         0         1         1         155         56           262-23         0         11         10         10         10         177         10         0         0         0         277         2           353-39         7         4         10         10         20         8         6         14         0         0         0         0         13         5           45-49         21         14         35         12         11         12         0         0         0         0         133         167         1           55-54         12.52         188         3.52         1,874         447         20         0         0         0         0         2.23         3.35         2.25         3.35         2.25         3.005         1.077         4.447         2.007         0.00         0		-	3	3	0	2		0	-		0	5	5
19-25 26-29         0         1140 17         140 17         127 17         127 18         0         0         0         0         267 18         27         27           30-34         3         3         6         0         2         2         0         0         0         0         1         277         2           30-34         3         140         155         2         12         11         0         0         0         0         0         33         3         5           44-49         21         14         355         12         13         377         0 <t< td=""><td></td><td>0</td><td></td><td></td><td>0</td><td></td><td></td><td>0</td><td>0</td><td>-</td><td>0</td><td></td><td>15</td></t<>		0			0			0	0	-	0		15
Bit Dicket PLANS         Propendent         Total         Total         Total         Total         Total         Solution of the second of		0			1			0	0	-	1		136 267
35-34 35-39         3 40-44         0 10         1 3         3 40-44         0 10         1 3         3 40         1 4         3 40         2 4         2 5         0 10         0 0         0 0         0 10						12/		0	0	0	0	207	
35-39         7         4         11         3         2         5         0         0         0         10         6           464-44         10         10         20         8         6         14         0         0         0         0         133         25           55-44         227         80         352         227         80         352         226         0         0         0         133         25         17         1         0		0			1			0		0	1	27	
46-44         10         10         20         8         6         14         0         0         0         18         16           55-54         62         44         106         69         23         92         0         0         0         0         131         67         1           60-64         1,056         184         1224         1,113         1,34         0         0         0         0         0         131         67         1           60-64         1,056         184         1224         1,113         131         1,34         0         <	26-29	00		17	1		11	0	0	0	1		28 8
45-49         21         14         35         12         11         23         0         0         0         33         25           55-59         2772         80         332         296         81         37.1         0         0         0         0         133         67         1           66-44         1.66         18         296         81         37.1         0         0         0         0         133         67         1           66-44         1.65         900         205         187         437         2.05         0	26-29 30-34	0 0 3 7		17 6	1 0 3	10 2	11 2	0	0	Ő		5	8
b5-59         272         80         352         286         81         377         0         0         0         0         568         161         77           66-4         166         14         131         11         14         0 <t< td=""><td>26-29 30-34 35-39</td><td>0 0 3 7 10</td><td>17 3 4</td><td>17 6 11</td><td>1 0 3 8</td><td>10 2 2</td><td>11 2 5</td><td>0 0 0</td><td>0 0 0</td><td>0</td><td>10</td><td>5 6</td><td>8 16</td></t<>	26-29 30-34 35-39	0 0 3 7 10	17 3 4	17 6 11	1 0 3 8	10 2 2	11 2 5	0 0 0	0 0 0	0	10	5 6	8 16
60-64         1,050         184         1,234         1,181         163         1,344         0         0         0         0         3         1         2,4           Total         1,431         560         2,021         1,574         487         2,061         0	26-29 30-34 35-39 40-44		17 3 4 10	17 6 11 20		10 2 2 6	11 2 5 14	0 0 0 0	0 0 0 0	0 0 0	10 18	5 6 16	8
65+         6         0         6           Total         1,431         5509         2,021         3         1         4         0	26-29 30-34 35-39 40-44 45-49	21	17 3 4 10 14	17 6 11 20 35	12	10 2 2 6 11	11 2 5 14 23	0 0 0 0 0	0 0 0 0 0	0 0 0 0	10 18 33	5 6 16 25	8 16 34
Total         1.431         690         2.021         1.574         447         2.061         0 </td <td>26-29 30-34 35-39 40-44 45-49 50-54</td> <td>21 62 272</td> <td>17 3 4 10 14 44</td> <td>17 6 11 20 35 106 352</td> <td>12 69</td> <td>10 2 6 11 23 81</td> <td>11 2 5 14 23 92</td> <td>0 0 0 0 0 0</td> <td>0 0 0 0 0 0</td> <td>0 0 0 0 0</td> <td>10 18 33 131</td> <td>5 6 16 25 67 161</td> <td>8 16 34 58 198 729</td>	26-29 30-34 35-39 40-44 45-49 50-54	21 62 272	17 3 4 10 14 44	17 6 11 20 35 106 352	12 69	10 2 6 11 23 81	11 2 5 14 23 92	0 0 0 0 0 0	0 0 0 0 0 0	0 0 0 0 0	10 18 33 131	5 6 16 25 67 161	8 16 34 58 198 729
Average Age         60.8         44.9         56.6         0.0	26-29 30-34 35-39 40-44 45-49 50-54 55-59	21 62 272	17 3 4 10 14 44 80	17 6 11 20 35 106 352	12 69 296	10 2 6 11 23 81	11 2 5 14 23 92 377	0 0 0 0 0 0 0 0	0 0 0 0 0 0 0	0 0 0 0 0 0	10 18 33 131 568	5 6 16 25 67 161	8 16 34 58 198
HECICARE FLANS         PPO Plans           Age Bracket         Subscriber         Dependent         Total           0         1         0         1         0         2         1         1         1         1         1         1         1         1         1         1         0         2         0	26-29 30-34 35-39 40-44 45-49 50-54 55-59 60-64 65+	21 62 272 1,050 6	17 3 4 10 14 44 80 184 0	17 6 11 20 35 106 352 1,234 6	12 69 296 1,181 3	10 2 6 11 23 81 163 1	11 2 5 14 23 92 377 1,344 4	0 0 0 0 0 0 0 0 0	0 0 0 0 0 0 0 0	0 0 0 0 0 0 0 0 0	10 18 33 131 568 2,231 9	5 6 25 67 161 347 1	8 16 34 58 198 729 2,578 10
Age Bracket         Subscriber         Dependent         Total         Subscriber         Dependent         Total         Subscriber         Dependent         Total           0-1         0         1         0         2         0	26-29 30-34 35-39 40-44 45-49 50-54 55-59 60-64 65+ <b>Total</b>	21 62 272 1,050 <u>6</u> <b>1,431</b>	17 3 4 10 14 44 80 184 0 <b>590</b>	17 6 11 20 35 106 352 1,234 <u>6</u> <b>2,021</b>	12 69 296 1,181 3 <b>1,574</b>	10 2 6 11 23 81 163 1 <b>487</b>	11 2 5 14 23 92 377 1,344 <b>4</b> <b>2,061</b>			0 0 0 0 0 0 0 0 0 0 0 0 0	10 18 33 131 568 2,231 9 <b>3,005</b>	5 6 16 25 67 161 347 1 <b>1,077</b>	8 16 34 58 198 729 2,578 10 <b>4,082</b>
0-1         0         0         0         2         2         0         0         0         2         2           2.6         0         1         1         0         1         1         0 <th>26-29 30-34 35-39 40-44 45-49 50-54 55-59 60-64 65+ <b>Total</b> Average Age</th> <th>21 62 272 1,050 <u>6</u> <b>1,431</b></th> <th>17 3 4 10 14 44 80 184 0 <b>590</b> 41.4</th> <th>17 6 11 20 35 106 352 1,234 <u>6</u> <b>2,021</b></th> <th>12 69 296 1,181 3 <b>1,574</b></th> <th>10 2 6 11 23 81 163 1 <b>487</b> <b>42.9</b></th> <th>11 2 5 14 23 92 377 1,344 <b>4</b> <b>2,061</b></th> <th></th> <th>0.0</th> <th>0 0 0 0 0 0 0 0 0 0 0 0 0</th> <th>10 18 33 131 568 2,231 9 3,005 60.7</th> <th>5 6 16 25 67 161 347 1 <b>1,077</b> <b>42.1</b></th> <th>8 16 34 58 198 729 2,578 10 <b>4,082</b> <b>55.8</b></th>	26-29 30-34 35-39 40-44 45-49 50-54 55-59 60-64 65+ <b>Total</b> Average Age	21 62 272 1,050 <u>6</u> <b>1,431</b>	17 3 4 10 14 44 80 184 0 <b>590</b> 41.4	17 6 11 20 35 106 352 1,234 <u>6</u> <b>2,021</b>	12 69 296 1,181 3 <b>1,574</b>	10 2 6 11 23 81 163 1 <b>487</b> <b>42.9</b>	11 2 5 14 23 92 377 1,344 <b>4</b> <b>2,061</b>		0.0	0 0 0 0 0 0 0 0 0 0 0 0 0	10 18 33 131 568 2,231 9 3,005 60.7	5 6 16 25 67 161 347 1 <b>1,077</b> <b>42.1</b>	8 16 34 58 198 729 2,578 10 <b>4,082</b> <b>55.8</b>
2-6         0         1         1         0         1         1         0         0         0         0         2           19-25         0         153         153         0         118         118         0         0         0         0         0         104         1           26-29         0         40         400         0         17         17         0         0         0         0         0         11         1         18         0         0         0         0         0         11         1         18         0 <td< td=""><td>26-29 30-34 35-39 40-44 45-49 50-54 55-59 60-64 65+ <b>Total</b> Average Age MEDICARE PLANS</td><td>21 62 272 1,050 60.6</td><td>17 3 4 10 14 44 80 184 0 590 41.4 PPO Plans</td><td>17 6 11 20 35 106 352 1,234 6 <b>2,021</b> 55.0</td><td>12 69 296 1,181 3 <b>1,574</b> <b>60.8</b></td><td>10 2 6 11 23 81 163 1 487 42.9 HMO Plans</td><td>11 2 5 14 23 92 377 1,344 <b>2,061</b> 56.6</td><td>0.0</td><td>0.0 MAPD Plans</td><td>0 0 0 0 0 0 0.0</td><td>10 18 33 131 568 2,231 9 <b>3,005</b> 60.7</td><td>5 6 16 25 67 161 347 1 1,077 42.1 PO, &amp; MAPD Pli</td><td>8 16 34 58 198 729 2,578 10 <b>4,082</b> 55.8 ans Total</td></td<>	26-29 30-34 35-39 40-44 45-49 50-54 55-59 60-64 65+ <b>Total</b> Average Age MEDICARE PLANS	21 62 272 1,050 60.6	17 3 4 10 14 44 80 184 0 590 41.4 PPO Plans	17 6 11 20 35 106 352 1,234 6 <b>2,021</b> 55.0	12 69 296 1,181 3 <b>1,574</b> <b>60.8</b>	10 2 6 11 23 81 163 1 487 42.9 HMO Plans	11 2 5 14 23 92 377 1,344 <b>2,061</b> 56.6	0.0	0.0 MAPD Plans	0 0 0 0 0 0 0.0	10 18 33 131 568 2,231 9 <b>3,005</b> 60.7	5 6 16 25 67 161 347 1 1,077 42.1 PO, & MAPD Pli	8 16 34 58 198 729 2,578 10 <b>4,082</b> 55.8 ans Total
7-18         0         66         66         0         38         38         0         0         0         0         104         1           26-29         0         40         40         0         17         17         0         0         0         0         271         2           36-34         0         10         0         5         5         0         0         0         0         571         2           36-34         1         12         13         0         5         5         0         1	26-29 30-34 35-39 40-44 45-49 50-54 55-59 60-64 65+ <b>Total</b> Average Age MEDICARE PLANS Age Bracket	21 62 272 1,050 6 1,431 60.6 Subscriber	17 3 4 10 14 44 80 184 0 590 41.4 PPO Plans	17 6 11 20 35 106 352 1,234 6 <b>2,021</b> 55.0 Total	12 69 296 1,181 3 <b>1,574</b> <b>60.8</b>	10 2 6 11 23 81 163 1 487 42.9 HMO Plans	11 2 5 14 23 92 377 1,344 <b>2,061</b> 56.6	0.0	0.0 MAPD Plans	0 0 0 0 0 0 0 0 0 0 0 0 0 0 0 0 0 0 0	10 18 33 131 568 2,231 9 <b>3,005</b> 60.7	5 6 16 25 67 161 347 1 1,077 42.1 PO, & MAPD Pli	8 16 34 58 198 729 2,578 10 <b>4,082</b> 55.8 ans Total
19-25         0         153         153         0         118         118         118         0         0         0         271         22           30-34         0         10         10         0         5         5         0         0         0         0         157         2           35-39         1         12         13         0         4         4         0         0         0         1         1         1         18         1         12         13         0         4         4         0         0         0         1         1         1         18         1         18         1         10         1         1         1         18         1         16         1         1         1         18         1         10         1         1         1         1         16         1         1         1         16         1         16         16         16         1         1         16         1         16         1         16         1         16         16         98         7         1         10         1         16         1         16         16         98	26-29 30-34 35-39 40-44 45-49 50-54 55-59 60-64 65+ <b>Total</b> <b>Average Age</b> <b>MEDICARE PLANS</b> <b>Age Bracket</b> 0-1	21 62 272 1,050 6 1,431 60.6 Subscriber	17 3 4 10 14 44 80 184 0 590 41.4 PPO Plans	17 6 11 20 35 106 352 1,234 6 <b>2,021</b> 55.0 Total	12 69 296 1,181 3 <b>1,574</b> <b>60.8</b>	10 2 6 11 23 81 163 1 487 42.9 HMO Plans	11 2 5 14 23 92 377 1,344 <b>2,061</b> 56.6	0.0	0.0 MAPD Plans	0 0 0 0 0 0 0 0 0 0 0 0 0 0 0 0 0 0 0	10 18 33 131 568 2,231 <b>9</b> <b>3,005</b> <b>60.7</b> <b>HIMO, PI</b> <u>Subscriber</u> 0	5 6 16 25 67 161 347 1 1,077 42.1 PO, & MAPD Pli	8 16 34 58 198 729 2,578 10 <b>4,082</b> 55.8 ans Total
26-29         0         40         40         0         17         17         0         0         0         0         57           35-39         1         12         13         0         5         5         0         0         0         1         1         1         18           40-44         1         12         13         0         4         4         0         0         0         1         1         1         18           40-44         1         12         13         0         4         4         0         0         0         1         1         1         18           45-59         66         34         13         19         32         1         2         3         22         4         55         5         1         168         2         7         0         7         10         7         161         38         7         0         7         10         7         163         32         2         534         595         1.1         163         2         248         757         2.78         7.78         7.78         7.78         7.78         7.78         7.78	26-29 30-34 35-39 40-44 45-49 50-54 55-59 60-64 65+ Total Average Age MEDICARE PLANS Age Bracket 0-1 2-6	21 62 272 1,050 6 1,431 60.6 Subscriber 0 0	17 3 4 10 14 44 80 184 0 590 590 41.4 PPO Plans Dependent 0 1	17 6 11 20 35 1.06 352 1.234 6 2.021 55.0 Total 0 1	12 69 296 1,181 3 <b>1,574</b> <b>60.8</b>	10 2 2 6 11 123 81 163 1 487 42.9 HMO Plans Dependent 2 2 1	11 2 5 14 23 92 377 1,344 4 <b>2,061</b> 56.6 Total 2 1	0.0	0.0 MAPD Plans	0 0 0 0 0 0 0 0 0 0 0 0 0 0 0 0 0 0 0	10 18 33 131 568 2,231 9 3,005 60.7 HMO, PI Subscriber 0 0	5 6 16 25 67 161 347 1 <b>1,077</b> <b>42.1</b> <b>PO, &amp; MAPD Pi</b> <b>Dependent</b> 2 2	8 16 34 58 198 729 2,578 10 <b>4,082</b> 55.8 ans Total Total 2 2
$ \begin{array}{ c c c c c c c c c c c c c c c c c c c$	26-29 30-34 35-39 40-44 45-49 50-54 55-59 60-64 65+ <b>Total</b> Average Age MEDICARE PLANS Age Bracket 0-1 2-6 7-18	21 62 272 1,050 6 1,431 60.6 Subscriber 0 0	17 3 4 10 14 80 184 0 590 41.4 PPO Plans Dependent 0 1 66	17 6 11 20 35 106 352 1,234 6 <b>2,021</b> 55.0 Total 0 1 66	12 69 296 1,181 3 <b>1,574</b> <b>60.8</b>	10 2 6 11 13 81 163 81 163 1 4 <b>47</b> <b>42.9</b> <b>HMO Plans</b> <b>Dependent</b> 2 1 38	11 2 5 14 23 377 1,344 4 <b>2,061</b> <b>56.6</b> <b>Total</b> 2 1 38	0.0	0.0 MAPD Plans	0 0 0 0 0 0 0 0 0 0 0 0 0 0 0 0 0 0 0	10 18 33 131 568 2,231 9 3,005 60.7 HMO, PI Subscriber 0 0	5 6 16 25 67 161 347 1,077 42.1 PO, & MAPD PI Dependent 2 2 2 104	8 16 34 58 198 729 2,578 10 <b>4,082</b> 55.8 ans Total
40-44         1         12         13         0         4         4         0         0         0         0         1         1         16           45-49         2         22         24         2         3         5         0         2         2         4         27           55-59         60         97         157         37         61         98         7         0         7         104         158         22         47           65-59         60         97         157         37         61         98         7         0         7         104         158         55         11           65+         18,076         4.636         22,712         7,247         9,851         2,488         758         3,246         3,246         2,778         2,718         2,718         27,782         7,165         34.9         70.3         64.2         66           Verge Age         76.5         71.9         77.0         73.7         67.3         72.2         71.8         72.2         71.8         72.8         70.3         64.2         66           Verge Age         76.73         67.3         72.2	26-29 30-34 35-39 40-44 45-49 50-54 55-59 60-64 65+ <b>Total</b> Average Age MEDICARE PLANS Age Bracket 0-1 2-6 7-18 19-25 26-29	21 62 272 1,050 6 1,431 60.6 Subscriber 0 0	17 3 4 10 14 44 80 184 0 590 590 41.4 PPO Plans Dependent 0 1 66 153 40	17 6 11 20 35 1.234 6 2.021 55.0 Total 0 1 66 153 40	12 69 296 1,181 3 <b>1,574</b> <b>60.8</b>	10 2 6 11 23 81 163 1 487 42.9 HMO Plans Dependent 2 1 38 118	11 2 5 14 23 92 377 1,344 4 <b>2,061</b> <b>56.6</b> <b>70tal</b> 2 1 38 118 118 117	0.0	0.0 MAPD Plans	0 0 0 0 0 0 0 0 0 0 0 0 0 0 0 0 0 0 0	10 18 33 131 568 2,231 9 3,005 60.7 HMO, PI Subscriber 0 0	5 6 16 25 67 161 347 1 <b>1,077</b> 42.1 <b>PO, &amp; MAPD Pi</b> <b>Dependent</b> 2 2 104 271 57	8 16 34 58 198 729 2,578 10 <b>4,082</b> 55.8 ans Total Total 2 2 2 104 271 57
45-49       2       22       24       2       3       5       0       2       2       4       27         50-54       8       26       34       13       19       32       1       2       3       22       47         50-54       60       97       157       37       61       98       7       0       7       104       158       22       43       55       1       2       3       9       321       23       9       321       23       9       321       534       596       60       97       177       249       1,785       9,034       2,457       744       3,201       27,782       7,185       34,92         Average Age       78.5       71.9       77.0       77.0       77.7       2,274       9,851       2,488       758       3,246       28,448       8,477       36,62         Average Age       78.5       71.9       77.0       77.0       77.0       77.0       71.8       72.2       71.8       72.2       71.9       70.3       66.0       6.0       6.0       6.0       6.0       6.0       6.0       6.0       6.0       6.0       6.0	26-29 30-34 35-39 40-44 45-49 50-54 55-59 60-64 65+ Total Average Age MEDICARE PLANS Age Bracket 0-1 2-6 7-18 19-25 26-29 30-34	21 62 272 1,050 6 1,431 60.6 Subscriber 0 0	17 3 4 10 14 44 80 184 0 590 41.4 <b>PPO Plans</b> 0 41.4 <b>Dependent</b> 1 66 153 40 10	17 6 11 20 35 106 352 1,234 6 <b>2,021</b> 55.0 <b>Total</b> 0 1 66 153 40 10	12 69 296 1,181 3 <b>1,574</b> <b>60.8</b>	10 2 6 11 13 81 163 1 <b>487</b> <b>42.9</b> <b>HMO Plans</b> <b>Dependent</b> 2 1 38 118 17 5	11 2 5 14 23 377 1.344 4 <b>2.061</b> <b>56.6</b> <b>Total</b> 1 38 118 118 17 5	0.0	0.0 MAPD Plans	0 0 0 0 0 0 0 0 0 0 0 0 0 0 0 0 0 0 0	10 18 33 131 568 2,231 9 3,005 60.7 HMO, PI Subscriber 0 0	5 6 16 25 67 161 347 1,077 42.1 PO, & MAPD PI Dependent 2 2 2 2 104 271 57 57 15	8 16 34 58 198 729 2,578 10 <b>4,082</b> 55.8 ans Total 7 2 2 2 104 271 57 55 15
50-54         8         26         34         13         19         32         1         2         3         22         47           55-59         60         97         157         37         61         98         7         0         7         104         158         23         9         32         54         9         32         54         9         32         54         9         32         74         55         9         32         744         3201         27.82         7.165         34.9         23         9         32         754         744         3201         27.782         7.782         7.465         34.9         24.67         744         3.2046         27.782         7.165         34.9         24.87         71.8         72.2         71.9         70.3         73.7         67.3         72.2         71.9         71.8         72.2         71.9         71.8         71.8         71.8         71.9         70.3         73.7         67.3         72.2         71.9         70.3         60         0         0         0         0         0         0         0         0         0         0         0         0         0	26-29 30-34 35-39 40-44 45-49 50-54 55-59 60-64 65+ Total Average Age MEDICARE PLANS Age Bracket 0-1 2-6 7-18 19-25 26-29 30-34 35-39	21 62 272 1,050 6 1,431 60.6 Subscriber 0 0	17 3 4 10 14 44 80 184 0 0 590 41.4 Dependent Dependent 0 1 66 153 40 10 12	17 6 11 20 35 106 352 1,234 6 <b>2,021</b> 55.0 <b>70tal</b> 0 1 66 153 40 10 13	12 69 296 1,181 3 <b>1,574</b> <b>60.8</b>	10 2 6 11 13 81 163 1 <b>487</b> <b>42.9</b> <b>HMO Plans</b> <b>Dependent</b> 2 1 38 118 17 5	11 2 5 14 23 377 1.344 4 <b>2.061</b> <b>56.6</b> <b>Total</b> 1 38 118 118 17 5	0.0	0.0 MAPD Plans Dependent 0 0 0 0 0 0 0 1	0 0 0 0 0 0 0 0 0 0 0 0 0 0 0 0 0 0 0	10 18 33 131 568 2,231 9 3,005 60.7 HMO, PI Subscriber 0 0	5 6 16 25 67 161 347 1 1,077 42.1 PO, & MAPD Pi Dependent 2 2 2 2 104 271 57 15 18	8 16 34 58 198 729 2,578 10 <b>4,082</b> 55.8 ans Total 2 2 2 2 104 271 577 15 19
$ \begin{array}{ c c c c c c c c c c c c c c c c c c c$	26-29 30-34 35-39 40-44 45-49 50-54 55-59 60-64 65+ Total Average Age MEDICARE PLANS Age Bracket 0-1 2-6 7-18 19-25 26-29 30-34 35-39 40-44	21 62 272 1,050 60.6 <b>1,431</b> 60.6 0 0 0 0 0 0 0 0 0 0 0 0 0 0 0 0 0	17 3 4 10 14 44 80 184 0 590 590 41.4 PPO Plans Dependent 0 1 66 153 40 10 12 12	17 6 11 20 35 1.234 6 2.021 55.0 Total 0 1 66 153 40 10 13 13	12 69 296 1,181 3 1,574 60.8 Subscriber 0 0 0 0 0 0 0 0 0 0 0 0 0 0 0 0 0 0 0	10 2 6 11 23 81 163 1 487 42.9 HMO Plans Dependent 2 1 38 118 118 118 17 5 5 4	11 2 5 14 23 92 377 1,344 4 <b>2,061</b> <b>56.6</b> <b>Total</b> 2 1 38 118 118 117 5 5 5 4	0.0 Subscriber 0 0 0 0 0 0 0 0 0 0 0 0 0 0 0 0	0.0 MAPD Plans Dependent 0 0 0 0 0 0 0 1 0 0 0 0 0 0 0 0 0 0 0 0 0	0 0 0 0 0 0 0 0 0 0 0 0 0 0 0 0 0 0 0	10 18 33 131 568 2,231 9 3,005 60.7 Subscriber 0 0 0 0 0 0 0 0 0 0 0 1 1	5 6 16 25 67 161 347 1 1 1,077 42.1 PO, & MAPD Pi- Dependent 2 104 271 57 15 18 18 16	8 16 34 58 198 729 2,578 10 4,082 55.8 ans Total 70tal 2 2 104 271 57 15 19 17
60-64         235         370         605         276         216         422         23         9         32         2,457         7,44         3,201         27,782         7,85         34,6         34,6         34,8         34,8         7,77         2,274         9,851         2,457         7,44         3,201         27,782         7,18         7,249         1,785         9,034         2,457         7,44         3,201         27,782         7,18         34,8         34,48         8,477         365,9         34,8         34,47         365,9         34,4         34,77         365,3         71.9         70.3         67.3         72.2         71.9         70.3         64.2         66         61,479         64,479         67.3         72.2         71.9         70.3         64.2         66         61,6179         61.0         70.3         64.2         66         61,6179         61.1         50.556         2.59.87         70.00         0<	26-29 30-34 35-39 40-44 45-49 50-54 55-59 60-64 65+ <b>Total</b> <b>Average Age</b> <b>MEDICARE PLANS</b> <b>Age Bracket</b> 0-1 2-6 7-18 19-25 26-29 30-34 35-39 40-44 45-49	21 62 272 1,050 6 1,431 60.6 5 Subscriber 0 0 0 0 0 0 0 0 0 0 0 1 1 2	17 3 4 10 14 44 80 184 0 590 41.4 <b>PPO Plans</b> 0 41.4 <b>PPO Plans</b> 0 1 66 153 1 66 153 40 1 10 12 22	17 6 11 20 35 106 352 1,234 6 <b>2,021</b> 55.0 <b>Total</b> 0 1 66 153 40 1 166 153 40 10 13 3 40	12 69 296 1,181 3 1,574 60.8 Subscriber 0 0 0 0 0 0 0 0 0 0 0 0 0 0 0 0 0 0 0	10 2 6 11 13 81 13 1 42.9 HMO Plans Dependent 2 1 38 118 17 5 5 5 4 3 3 4 3 3 4 3 3 1 3 3 1 3 3 1 3 3 3 1 3 3 3 3 3 3 3 3 3 3 3 3 3	11 2 5 14 23 377 1.344 4 <b>2.061</b> <b>56.6</b> <b>Total</b> 1 38 118 17 5 5 4 5	0.0 Subscriber 0 0 0 0 0 0 0 0 0 0 0 0 0 0 0 0	0.0 MAPD Plans 0 0 0 0 0 0 0 0 0 0 1 0 2	0 0 0 0 0 0 0 0 0 0 0 0 0 0 0 0 0 0 0	10 18 33 131 568 2,231 9 3,005 60.7 Subscriber 0 0 0 0 0 0 0 0 0 0 0 0 0 0 0 0 0 0 0	5 6 16 25 67 161 347 1. <b>1.077</b> <b>42.1</b> <b>PO, &amp; MAPD PI.</b> <b>2</b> 2 2 2 104 271 57 15 18 16 27	8 16 34 58 198 729 2,578 10 <b>4,082</b> 55.8 ans Total 7 2 2 2 104 271 57 51 5 19 17 31
65+         18.076         4.636         22.712         7.249         1.785         9.034         2.457         7.44         3.201         27.782         7.165         34.9           Total         18.383         5.445         23.828         7.577         2.274         9.851         7.744         3.201         27.782         7.165         34.9           PLANS TOTAL         PPO Plans         Subscriber         Dependent         Total         Subscriber         Dependent         Total         Subscriber         Dependent         Total           0-1         0         2.475         2.475         0         3.620         3.620         0 <td< td=""><td>26-29 30-34 35-39 40-44 45-49 50-54 55-59 60-64 65+ Total Average Age MEDICARE PLANS Age Bracket 0-1 2-6 7-18 19-25 26-29 30-34 35-39 40-44 45-49 50-54</td><td>21 62 272 1,050 60.6 Subscriber 0 0 0 0 0 0 0 0 0 0 0 0 0 0 0 0 0 0 8</td><td>17 3 4 10 14 44 80 184 0 0 590 41.4 Dependent Dependent 0 1 66 153 40 10 12 12 12 12 22 22</td><td>17 6 11 20 35 106 352 1,234 6 <b>2,021</b> 55.0 <b>70tal</b> 0 1 66 153 40 10 13 13 13 13 13</td><td>12 69 296 1,181 3 1,574 60.8 Subscriber 0 0 0 0 0 0 0 0 0 0 0 0 0 0 0 0 1 3</td><td>10 2 6 11 13 81 163 1 487 42.9 HMO Plans Dependent 2 1 38 118 175 5 4 3 19</td><td>11 2 5 14 23 377 1,344 4 <b>2,061</b> <b>56.6</b> <b>7otal</b> 1 38 118 17 5 5 4 4 5 32</td><td>0.0 Subscriber 0 0 0 0 0 0 0 0 0 0 0 0 0 1</td><td>0.0 MAPD Plans Dependent 0 0 0 0 0 0 0 1 0 2 2</td><td>0 0 0 0 0 0 0 0 0 0 0 0 0 0 0 0 0 0 0</td><td>10 18 33 131 568 2,231 9 3,005 60.7 Subscriber 0 0 0 0 0 0 0 0 0 0 0 0 0 0 0 0 0 0 0</td><td>5 6 16 25 67 161 347 1 1,077 42.1 PO, &amp; MAPD Pi Dependent 2 2 2 2 104 22 104 271 57 15 18 18 16 27 47</td><td>8 16 34 58 198 729 2,578 10 <b>4,082</b> 55.8 ans Total 2 2 2 2 104 271 577 15 19 17 31 69</td></td<>	26-29 30-34 35-39 40-44 45-49 50-54 55-59 60-64 65+ Total Average Age MEDICARE PLANS Age Bracket 0-1 2-6 7-18 19-25 26-29 30-34 35-39 40-44 45-49 50-54	21 62 272 1,050 60.6 Subscriber 0 0 0 0 0 0 0 0 0 0 0 0 0 0 0 0 0 0 8	17 3 4 10 14 44 80 184 0 0 590 41.4 Dependent Dependent 0 1 66 153 40 10 12 12 12 12 22 22	17 6 11 20 35 106 352 1,234 6 <b>2,021</b> 55.0 <b>70tal</b> 0 1 66 153 40 10 13 13 13 13 13	12 69 296 1,181 3 1,574 60.8 Subscriber 0 0 0 0 0 0 0 0 0 0 0 0 0 0 0 0 1 3	10 2 6 11 13 81 163 1 487 42.9 HMO Plans Dependent 2 1 38 118 175 5 4 3 19	11 2 5 14 23 377 1,344 4 <b>2,061</b> <b>56.6</b> <b>7otal</b> 1 38 118 17 5 5 4 4 5 32	0.0 Subscriber 0 0 0 0 0 0 0 0 0 0 0 0 0 1	0.0 MAPD Plans Dependent 0 0 0 0 0 0 0 1 0 2 2	0 0 0 0 0 0 0 0 0 0 0 0 0 0 0 0 0 0 0	10 18 33 131 568 2,231 9 3,005 60.7 Subscriber 0 0 0 0 0 0 0 0 0 0 0 0 0 0 0 0 0 0 0	5 6 16 25 67 161 347 1 1,077 42.1 PO, & MAPD Pi Dependent 2 2 2 2 104 22 104 271 57 15 18 18 16 27 47	8 16 34 58 198 729 2,578 10 <b>4,082</b> 55.8 ans Total 2 2 2 2 104 271 577 15 19 17 31 69
Total         18,383         5,445         23,828         7,577         2,274         9,851         2,488         758         3,246         28,448         8,477         36,9           Average Age         78.5         71.9         77.0	26-29 30-34 35-39 40-44 45-49 50-54 55-59 60-64 65+ Total Average Age MEDICARE PLANS Age Bracket 0-1 2-6 7-18 19-25 26-29 30-34 35-39 40-44 45-49 50-54 55-59	21 62 272 1,050 6 60.6 <b>1,431</b> <b>60.6</b> 0 0 0 0 0 0 0 0 0 0 0 0 0 0 0 0 0 0 0	17 3 4 10 14 44 80 184 0 590 414 990 184 590 0 184 66 153 40 10 12 12 22 26 97	17 6 11 20 35 1,234 6 <b>2,021</b> <b>55.0</b> <b>Total</b> 0 1 66 153 40 10 13 13 24 40 10 13 13 24 34	12 69 296 1,181 <b>3</b> <b>1,574</b> <b>60.8</b> <b>Subscriber</b> 0 0 0 0 0 0 0 0 0 0 0 0 0 0 0 0 0 0 0	10 2 6 11 23 81 163 1 487 42.9 HMO Plans Dependent 2 1 38 118 118 118 118 17 5 5 4 3 9 6 6 6 6 6 11 10 10 10 10 10 10 10 10 10	11 2 5 14 23 92 377 1,344 4 <b>2,061</b> <b>56.6</b> <b>70tal</b> 1 38 118 117 5 5 5 4 5 5 4 5 98	0.0 Subscriber 0 0 0 0 0 0 0 0 0 0 0 0 0 0 0 0 0 0 0	0.0 MAPD Plans Dependent 0 0 0 0 0 0 0 0 0 0 0 0 0	0 0 0 0 0 0 0 0 0 0 0 0 0 0 0 0 0 0 0	10 18 33 131 568 2,231 9 3,005 60.7 Subscriber 0 0 0 0 0 0 0 0 0 0 0 0 0 0 0 0 1 1 1 4 22 104	5 6 16 25 67 161 347 1 1 1,077 42.1 PO, & MAPD Pi- Dependent 2 104 271 57 15 18 16 27 47 75 15	8 16 34 58 198 2,578 2,578 <b>355.8</b> <b>ans Total</b> 70tal 70tal 2 2 104 271 57 15 19 19 17 31 69 262
Average Age         78.5         71.9         77.0         73.7         67.3         72.2         71.8         72.2         71.9         70.3         64.2         66           PLANS TOTAL         PPO Plans         Subscriber         Dependent         Total         Subscriber         Dependent         Total         Subscriber         Dependent         Total         Subscriber         Dependent         Total           0-1         0         2.475         2.475         0         3.620         3.620         <	26-29 30-34 35-39 40-44 45-49 50-54 55-59 60-64 65+ Total Average Age MEDICARE PLANS Age Bracket 0-1 2-6 7-18 19-25 26-29 30-34 35-39 40-44 45-49 50-54 55-59 60-64	21 62 272 1,050 6 1,431 60.6 5 5 5 5 5 5 0 0 0 0 0 0 0 0 0 0 0 0 0	17 3 4 10 14 44 80 184 0 <b>590</b> 41.4 <b>PPO Plans</b> 0 <b>41.4</b> <b>PPO Plans</b> 0 1 66 153 1 66 153 40 10 12 22 26 97 370	17 6 111 20 35 106 352 1,234 6 <b>2,021</b> <b>55.0</b> <b>Total</b> 0 1 66 153 153 40 10 13 13 24 34 457 605	12 69 296 1,181 3 1,574 60.8 Subscriber 0 0 0 0 0 0 0 0 0 0 0 0 0 0 0 0 0 0 0	10 2 6 11 13 81 13 1 42.9 HMO Plans Dependent 2 1 38 118 17 5 5 5 4 3 19 9 61 216	11 2 5 14 23 92 377 1,344 4 <b>2,061</b> <b>56.6</b> <b>7001</b> 2 1 38 118 118 117 5 5 4 5 5 4 5 5 98 98 492	0.0 Subscriber 0 0 0 0 0 0 0 0 0 0 0 0 0 0 0 0 0 0 0	0.0 MAPD Plans 0 0 0 0 0 0 0 0 0 0 0 1 0 2 2 2 0 9	0 0 0 0 0 0 0 0 0 0 0 0 0 0 0 0 0 0 0	10 18 33 131 568 2,231 9 3,005 60.7 Subscriber 0 0 0 0 0 0 0 0 0 0 0 0 0 0 0 0 0 0 1 1 4 4 22 104 534	5 6 16 25 67 161 347 <b>1.777</b> <b>42.1</b> <b>PO, &amp; MAPD PI.</b> <b>2</b> 2 2 2 104 271 57 15 18 16 27 15 18 16 27 47 595	8 16 34 58 198 2,578 10 4,082 55.8 ans Total 70 2 2 104 271 5 7 5 5 19 104 271 5 7 5 5 19 104 271 104 271 104 271 104 271 104 271 104 271 2 2 104 271 2 2 104 271 2 2 104 271 2 104 271 2 104 271 2 104 271 2 104 272 5 5 8 10 10 10 10 10 10 10 10 10 10 10 10 10
Age BracketSubscriberDependentTotalSubscriberDependentTotalSubscriberDependentTotal0-102,4752,47503,6203,620000006,0956,0792-606,4796,47909,7009,7000000016,17916,177-1819,53519,5542329,98730,010000004249,52249,5519-253,41312,36715,7803,12018,83121,951000006,63331,19837,726-295,8701,9007,7705,5562,5948,15000011,4264,494150,3330-347,8472,53210,3798,6123,25111,863000016,4595,78322,2335-397,2843,33110,6159,2694,69113,96000016,3378,02322,5340-446,8373,49710,3349,5005,20814,70800016,3378,02322,5345-496,2413,8469,9935,56515,56212317,0609,41326,4355-597,1153,70210,8179,9455,03914,98470717,0678,74125,8860-647,187<	26-29 30-34 35-39 40-44 45-49 50-54 55-59 60-64 65+ Total Average Age MEDICARE PLANS Age Bracket 0-1 2-6 7-18 19-25 26-29 30-34 35-39 40-44 45-49 55-59 60-64 65+	21 62 272 1,050 60.6 Subscriber 0 0 0 0 0 0 0 0 0 0 0 0 0 0 0 0 0 0 0	17 3 4 10 14 44 80 590 414 0 590 414 0 0 184 0 590 414 0 0 11 66 65 153 40 10 12 12 12 12 22 22 26 97 370 4,636	17 6 11 20 35 106 352 1,234 6 <b>2,021</b> 55.0 10 1 66 153 40 10 13 13 13 13 24 34 157 605 22,712	12 69 296 1,181 3 1,574 60.8 Subscriber 0 0 0 0 0 0 0 0 0 0 0 0 0 0 0 0 0 0 0	10 2 6 6 11 23 81 163 1 487 42.9 HMO Plans Dependent 2 1 38 118 17 5 4 4 3 19 61 216 1,785 10 10 10 10 10 10 10 10 10 10	11 2 5 14 23 92 377 1,344 4 2,061 56.6 7 0 1 38 118 17 5 5 4 4 5 5 32 98 492 9,034	0.0 Subscriber 0 0 0 0 0 0 0 0 0 0 0 0 0 0 0 0 0 0 0	0.0 MAPD Plans Dependent 0 0 0 0 0 0 0 1 0 2 2 0 9 744	0 0 0 0 0 0 0 0 0 0 0 0 0 0 0 0 0 0 0	10 18 33 131 568 2.231 9 3.005 60.7 Subscriber 0 0 0 0 0 0 0 0 0 0 0 0 0 0 0 0 0 0 0	5 6 16 25 67 161 347 <b>1,077</b> <b>42.1</b> <b>PO, &amp; MAPD Pi</b> <b>2</b> 2 2 2 2 104 22 104 271 57 51 18 16 27 158 595 595 7,165	8 16 34 58 198 729 2,578 10 4,082 55.8 ans Total Total 2 2 2 104 271 57 15 19 17 15 19 17 15 19 17 2 2 2 104 27 104 27 104 27 104 27 104 27 104 104 27 104 104 104 104 104 104 104 104
Age BracketSubscriberDependentTotalSubscriberDependentTotalSubscriberDependentTotal0-102,4752,47503,6203,620000006,0956,0792-606,4796,47909,7009,7000000016,17916,177-1819,53519,5542329,98730,010000004249,52249,5519-253,41312,36715,7803,12018,83121,951000006,63331,19837,726-295,8701,9007,7705,5562,5948,15000011,4264,494150,3330-347,8472,53210,3798,6123,25111,863000016,4595,78322,2335-397,2843,33110,6159,2694,69113,96000016,3378,02322,5340-446,8373,49710,3349,5005,20814,70800016,3378,02322,5345-496,2413,8469,9935,56515,56212317,0609,41326,4355-597,1153,70210,8179,9455,03914,98470717,0678,74125,8860-647,187<	26-29 30-34 35-39 40-44 45-49 50-54 55-59 60-64 65+ Total Average Age MEDICARE PLANS Age Bracket 0-1 2-6 7-18 19-25 26-29 30-34 35-39 40-44 45-49 50-54 55-59 60-64 65+ Total	211 62 272 1,050 60.6 Subscriber 0 0 0 0 0 0 0 0 0 0 0 0 0 0 0 0 0 0 0	17 3 4 10 14 44 80 184 0 590 590 41.4 PPO Plans Dependent 0 1 66 153 40 10 12 12 22 22 26 97 370 4,636 5,445	17 6 11 20 35 1,234 6 2,021 55.0 7 7 0 1 66 153 40 10 13 13 24 40 10 13 34 157 605 22,712 23,828	12 69 296 1,181 3 1,574 60.8 5ubscriber 0 0 0 0 0 0 0 0 0 0 0 0 0 0 0 0 0 0 0	10 2 6 11 23 81 163 1 487 42.9 HMO Plans Dependent 2 1 38 118 118 118 117 5 5 4 3 9 9 61 6 1,785 2,274	11 2 5 14 23 92 377 1,344 4 <b>2,061</b> <b>56.6</b> <b>70tal</b> 1 38 118 118 117 5 5 5 4 4 5 32 98 98 492 9,034 <b>9,851</b>	0.0 Subscriber 0 0 0 0 0 0 0 0 0 0 0 0 0 0 0 0 0 0 0	0.0 MAPD Plans Dependent 0 0 0 0 0 0 0 0 0 0 0 0 0	0 0 0 0 0 0 0 0 0 0 0 0 0 0 0 0 0 0 0	10 18 33 131 568 2,231 9 3,005 60.7 Subscriber 0 0 0 0 0 0 0 0 0 0 0 0 0 0 0 0 0 0 0	5 6 16 25 67 161 347 1 1 1077 42.1 PO, & MAPD Pi- Dependent 2 2 104 27 15 15 18 16 27 15 18 16 27 15 8 477	8 16 34 58 198 2,578 10 4,082 55.8 ans Total 7 2 2 104 271 57 15 19 17 31 69 262 1,129
0-1         0         2,475         2,475         2,475         0         3,620         3,620         0         0         0         6,095         6,005           2-6         0         6,479         6,479         0         9,700         9,700         0         0         0         0         16,179         16,185         8,023         12,23	26-29 30-34 35-39 40-44 45-49 50-54 55-59 60-64 65+ Total Average Age MEDICARE PLANS Age Bracket 0-1 2-6 7-18 19-25 26-29 30-34 35-39 40-44 45-49 50-54 55-59 60-64 65+ Total Average Age	211 62 272 1,050 60.6 Subscriber 0 0 0 0 0 0 0 0 0 0 0 0 0 0 0 0 0 0 0	17 3 4 10 14 44 80 184 0 590 41.4 <b>PPO Plans</b> 0 11 66 153 40 10 12 12 22 26 97 370 40 5,445 5,445 71.9	17 6 11 20 35 1,234 6 2,021 55.0 7 7 0 1 66 153 40 10 13 13 24 40 10 13 34 157 605 22,712 23,828	12 69 296 1,181 3 1,574 60.8 5ubscriber 0 0 0 0 0 0 0 0 0 0 0 0 0 0 0 0 0 0 0	10 2 6 6 11 23 81 163 1 487 42.9 HMO Plans Dependent 2 1 38 118 17 5 4 4 3 19 61 216 1,03 1 163 2,04 163 163 163 163 163 163 163 163	11 2 5 14 23 92 377 1,344 4 <b>2,061</b> <b>56.6</b> <b>70tal</b> 1 38 118 118 117 5 5 5 4 4 5 32 98 98 492 9,034 <b>9,851</b>	0.0 Subscriber 0 0 0 0 0 0 0 0 0 0 0 0 0 0 0 0 0 0 0	0.0 MAPD Plans Dependent 0 0 0 0 0 0 0 1 0 0 1 0 2 2 0 9 744 758 72.2	0 0 0 0 0 0 0 0 0 0 0 0 0 0 0 0 0 0 0	10 18 33 131 568 2.231 9 3.005 60.7 500.7 500.7 500.7 500.7 0 0 0 0 0 0 0 0 0 0 0 0 0 0 0 0 0 0	5 6 16 25 67 161 347 <b>1</b> <b>1,077</b> <b>42.1</b> <b>PO, &amp; MAPD Pi</b> <b>2</b> 2 2 2 104 22 104 271 57 15 18 16 27 158 18 16 27 55 57,165 <b>8,477</b> <b>64,2</b>	8 16 34 58 198 729 2,578 10 <b>4,082</b> 55.8 ans Total 70 2 2 2 2 104 271 57 15 19 17 31 69 262 2 1,129 34,947 <b>36,925</b> 68,9
2-6         0         6,479         6,479         0         9,700         9,700         0         0         0         0         16,179         16,179           7-18         19         19,535         19,554         23         29,987         30,010         0         0         0         42         49,522         49,52           19-25         3,413         12,367         15,780         3,120         18,831         21,951         0         0         0         6,533         31,198         37,7           26-29         5,870         1,900         7,770         5,556         2,594         8,150         0         0         0         11,426         4,494         15,9           30-34         7,847         2,532         10,379         8,612         3,251         11,863         0         0         0         16,459         5,783         22,2           35-39         7,284         3,311         10,615         9,269         4,691         13,960         0         0         0         16,337         8,705         25,00           45-49         6,241         3,582         9,823         9,022         5,038         14,060         0         2	26-29 30-34 35-39 40-44 45-49 50-54 55-59 60-64 65+ Total Average Age MEDICARE PLANS Age Bracket 0-1 2-6 7-18 19-25 26-29 30-34 35-39 40-44 45-49 50-54 55-59 60-64 65+ Total Average Age PLANS TOTAL	211 62 272 1,050 60.6 Subscriber 0 0 0 0 0 0 0 0 0 0 0 0 0 0 0 0 0 0 0	17 3 4 10 14 44 80 184 0 590 41.4 PPO Plans Dependent 0 1 66 153 40 10 12 12 22 26 97 370 4.636 5.445 71.9 PPO Plans	17 6 11 20 35 106 352 1,234 6 2,021 55.0 7 0 1 66 153 40 10 13 13 24 40 10 13 34 157 605 22,712 23,828 77.0	12 69 296 1,181 3 1,574 60.8 Subscriber 0 0 0 0 0 0 0 0 0 0 0 0 0 0 0 0 0 0 0	10 2 6 11 23 81 163 1 487 42.9 HMO Plans Dependent 2 1 38 118 118 118 118 118 118 1	11 2 5 14 23 92 377 1,344 4 <b>2,061</b> <b>56.6</b> <b>Total</b> 1 38 118 117 5 5 4 118 117 5 5 5 4 4 5 32 98 98 492 2 9.034 <b>9.951</b> 7 <b>2.2</b>	0.0 Subscriber 0 0 0 0 0 0 0 0 0 0 0 0 0	0.0 MAPD Plans Dependent 0 0 0 0 0 0 0 1 0 0 1 0 2 2 0 9 744 758 72.2 MAPD Plans	0 0 0 0 0 0 0 0 0 0 0 0 0 0 0 0 0 0 0	10 18 33 131 568 2,231 9 3,005 60.7 MMO, PI Subscriber 0 0 0 0 0 0 0 0 0 0 0 0 0	5 6 6 16 25 67 161 347 <b>1</b> <b>1</b> <b>1</b> <b>1</b> <b>07</b> <b>42</b> .1 <b>PO, &amp; MAPD Pi</b> <b>Dependent</b> 2 2 104 27 104 271 57 15 18 16 27 57 55 57,165 <b>8,477</b> <b>64.2</b> <b>PO, &amp; MAPD Pi</b>	8 16 34 58 198 2,578 2,578 2,578 <b>ans Total</b> <b>Total</b> 2 104 271 104 272 104 272 104 272 104 272 104 275 105 109 107 34,947 36,925 68.9 ans Total
19-25         3,413         12,367         15,780         3,120         18,831         21,951         0         0         0         6,533         31,198         37,7           26-29         5,870         1,900         7,770         5,556         2,594         8,150         0         0         0         11,426         4,494         15,9           30-34         7,847         2,532         10,379         8,612         3,251         11,863         0         0         0         16,459         5,783         22,2           35-39         7,284         3,331         10,615         9,269         4,691         13,960         0         1         1         16,553         8,023         24,5           40-44         6,837         3,497         10,334         9,500         5,038         14,060         0         0         0         16,337         8,705         25,03           45-49         6,241         3,846         10,908         9,997         5,565         15,562         1         2         3         17,060         9,413         26,4           55-59         7,115         3,702         10,817         9,945         5,039         14,984         7	26-29 30-34 35-39 40-44 45-49 50-54 55-59 60-64 65+ Total Average Age MEDICARE PLANS Age Bracket 0-1 2-6 7-18 19-25 26-29 30-34 35-39 40-44 45-49 50-54 55-59 60-64 65+ Total Average Age PLANS TOTAL Age Bracket	211 62 272 1,050 60.6 Subscriber 0 0 0 0 0 0 0 0 0 0 0 0 0 0 0 0 0 0 0	17 3 4 10 14 44 80 184 0 590 41.4 PPO Plans 0 1 66 153 40 10 153 40 10 12 22 26 97 370 4.636 5,445 71.9 PPO Plans Dependent Dependent 22 26 97 370 4.636 5,445 71.9	17 6 111 20 35 1,234 6 <b>2,021</b> 55.0 Total 0 1 66 153 40 10 13 13 24 34 40 10 13 153 40 10 13 153 40 10 55.0 77.0	12 69 296 1,181 3 1,574 60.8 Subscriber 0 0 0 0 0 0 0 0 0 0 0 0 0 0 0 0 0 0 0	10 2 6 11 13 81 163 1 487 42.9 HMO Plans Dependent 2 1 38 118 18 38 118 17 5 5 4 3 19 61 216 1,785 6 4 3 9 61 216 1 217 1 216 1 217 4 3 3 9 9 611 216 1,785 <b>2</b> ,274 <b>6</b> 7.3 <b>1</b> MO Plans <b>1</b> MO Plans <b>1</b> NB <b>1</b> NB	11 2 5 14 23 92 377 1,344 4 <b>2,061</b> <b>56.6</b> 7 <b>1</b> 38 118 118 117 5 5 4 5 5 4 5 5 4 5 5 98 4 92 9,034 9,851 <b>72.2</b>	0.0 Subscriber 0 0 0 0 0 0 0 0 0 0 0 0 0	0.0 MAPD Plans Dependent 0 0 0 0 0 0 0 1 0 0 1 0 2 2 0 9 744 758 72.2 MAPD Plans	0 0 0 0 0 0 0 0 0 0 0 0 0 0 0 0 0 0 0	10 18 33 131 568 2,231 9 3,005 60.7 MMO, PI Subscriber 0 0 0 0 0 0 0 0 0 0 0 0 0	5 6 6 16 25 6 7 161 347 <b>1</b> <b>107</b> <b>42.1</b> <b>PO, &amp; MAPD Pi</b> 7 15 18 16 27 15 18 16 27 47 55 55 7,165 <b>8,477</b> <b>64.2</b> <b>PO, &amp; MAPD Pi</b>	8 16 34 58 198 2,578 2,578 2,578 <b>ans Total</b> <b>Total</b> 2 104 271 104 272 104 272 104 272 104 272 104 275 105 109 107 34,947 36,925 68.9 ans Total
26-29         5,870         1,900         7,770         5,556         2,594         8,150         0         0         0         11,426         4,494         15,55           30-34         7,847         2,532         10,379         8,612         3,251         11,863         0         0         0         16,459         5,783         22,2           35-39         7,284         3,331         10,615         9,269         4,691         13,960         0         1         1         16,553         8,023         24,5           40-44         6,837         3,497         10,334         9,500         5,208         14,708         0         0         0         16,337         8,705         25,00           45-49         6,241         3,582         9,823         9,022         5,038         14,060         0         2         2         15,263         8,622         23,8           50-54         7,062         3,846         10,908         9,997         5,565         15,562         1         2         3         17,060         9,413         26,4           55-59         7,115         3,702         10,817         9,945         5,039         14,984         7	26-29 30-34 35-39 40-44 45-49 50-54 55-59 60-64 65+ Total Average Age MEDICARE PLANS Age Bracket 0-1 2-6 7-18 19-25 26-29 30-34 35-39 40-44 45-49 50-54 55-59 60-64 65+ Total Average Age PLANS TOTAL Age Bracket 0-1 2-6	211 62 272 1,050 6 60.6 Subscriber 0 0 0 0 0 0 0 0 0 0 0 0 0 0 0 0 0 0 0	17 3 4 10 14 44 80 184 0 590 41.4 PPO Plans 0 1 66 153 40 10 12 12 22 26 97 370 12 12 22 26 97 370 4.636 5.445 7.1.9 PPO Plans Dependent 2.475 6.479	17 6 11 20 35 1,234 6 2,021 55.0 7 7 0 1 66 153 40 10 13 13 24 40 10 13 34 157 605 22,712 23,828 77.0	12 69 296 1,181 3 1,574 60.8 Subscriber 0 0 0 0 0 0 0 0 0 0 0 0 0 0 0 0 0 0 0	10 2 2 6 11 23 81 163 1 487 42.9 HMO Plans Dependent 2 1 38 118 118 118 118 118 117 5 5 4 4 3 19 61 61,785 2,274 67.3 HMO Plans Dependent 3,620 9,700	11 2 5 14 23 92 377 1,344 4 <b>2,061</b> <b>56.6</b> <b>Total</b> 138 118 17 5 5 4 4 5 32 98 492 9,034 <b>9,034</b> <b>9,034</b> <b>9,034</b> <b>72.2</b> 9,034 <b>9,034</b> <b>9,034</b> <b>9,034</b> <b>9,034</b> <b>9,034</b> <b>9,034</b> <b>9,034</b> <b>9,034</b> <b>9,034</b> <b>1,034</b> <b>1,034</b> <b>1,034</b> <b>1,034</b> <b>1,034</b> <b>1,034</b> <b>1,034</b> <b>1,034</b> <b>1,034</b> <b>1,034</b> <b>1,034</b> <b>1,034</b> <b>1,034</b> <b>1,034</b> <b>1,034</b> <b>1,034</b> <b>1,034</b> <b>1,034</b> <b>1,034</b> <b>1,034</b> <b>1,034</b> <b>1,034</b> <b>1,034</b> <b>1,034</b> <b>1,034</b> <b>1,034</b> <b>1,034</b> <b>1,034</b> <b>1,034</b> <b>1,034</b> <b>1,034</b> <b>1,034</b> <b>1,034</b> <b>1,034</b> <b>1,034</b> <b>1,034</b> <b>1,034</b> <b>1,034</b> <b>1,034</b> <b>1,034</b> <b>1,034</b> <b>1,034</b> <b>1,034</b> <b>1,034</b> <b>1,034</b> <b>1,034</b> <b>1,034</b> <b>1,034</b> <b>1,034</b> <b>1,034</b> <b>1,034</b> <b>1,034</b> <b>1,034</b> <b>1,034</b> <b>1,034</b> <b>1,034</b> <b>1,034</b> <b>1,034</b> <b>1,034</b> <b>1,034</b> <b>1,034</b> <b>1,034</b> <b>1,034</b> <b>1,035</b> <b>1,034</b> <b>1,035</b> <b>1,035</b> <b>1,035</b> <b>1,035</b> <b>1,035</b> <b>1,035</b> <b>1,035</b> <b>1,035</b> <b>1,035</b> <b>1,035</b> <b>1,035</b> <b>1,035</b> <b>1,035</b> <b>1,035</b> <b>1,035</b> <b>1,035</b> <b>1,035</b> <b>1,035</b> <b>1,035</b> <b>1,035</b> <b>1,035</b> <b>1,035</b> <b>1,035</b> <b>1,035</b> <b>1,035</b> <b>1,035</b> <b>1,035</b> <b>1,035</b> <b>1,035</b> <b>1,035</b> <b>1,035</b> <b>1,035</b> <b>1,035</b> <b>1,035</b> <b>1,035</b> <b>1,035</b> <b>1,035</b> <b>1,035</b> <b>1,035</b> <b>1,035</b> <b>1,035</b> <b>1,035</b> <b>1,035</b> <b>1,035</b> <b>1,035</b> <b>1,035</b> <b>1,035</b> <b>1,035</b> <b>1,035</b> <b>1,035</b> <b>1,035</b> <b>1,035</b> <b>1,035</b> <b>1,035</b> <b>1,035</b> <b>1,035</b> <b>1,035</b> <b>1,035</b> <b>1,035</b> <b>1,035</b> <b>1,035</b> <b>1,035</b> <b>1,035</b> <b>1,035</b> <b>1,035</b> <b>1,035</b> <b>1,035</b> <b>1,035</b> <b>1,035</b> <b>1,035</b> <b>1,035</b> <b>1,035</b> <b>1,035</b> <b>1,035</b> <b>1,035</b> <b>1,035</b> <b>1,035</b> <b>1,035</b> <b>1,035</b> <b>1,035</b> <b>1,035</b> <b>1,035</b> <b>1,035</b> <b>1,035</b> <b>1,035</b> <b>1,035</b> <b>1,035</b> <b>1,035</b> <b>1,035</b> <b>1,035</b> <b>1,035</b> <b>1,035</b> <b>1,035</b> <b>1,035</b> <b>1,035</b> <b>1,035</b> <b>1,035</b> <b>1,035</b> <b>1,035</b> <b>1,035</b> <b>1,035</b> <b>1,035</b> <b>1,035</b> <b>1,035</b> <b>1,035</b> <b>1,035</b> <b>1,035</b> <b>1,035</b> <b>1,035</b> <b>1,035</b> <b>1,035</b> <b>1,035</b> <b>1,035</b> <b>1,035</b> <b>1,035</b> <b>1,035</b> <b>1,035</b> <b>1,035</b> <b>1,035</b> <b>1,035</b> <b>1,035</b> <b>1,035</b> <b>1,035</b> <b>1,035</b> <b>1,035</b> <b>1,035</b> <b>1,035</b> <b>1,035</b> <b>1,035</b> <b>1,035</b> <b>1,035</b> <b>1,035</b> <b>1,035</b> <b>1,035</b> <b>1,035</b> <b>1,035</b> <b>1,035</b> <b>1,035</b> <b>1,035</b> <b>1,035</b> <b>1,035</b> <b>1,035</b> <b>1,035</b> <b>1,035</b> <b>1,035</b> <b>1,035</b> <b>1,035</b> <b>1,035</b> <b>1,035</b> <b>1,035</b> <b>1,035</b> <b>1,035</b> <b>1,035</b> <b>1,035</b> <b>1,035</b> <b>1,035</b> <b>1,035</b> <b>1,0351,0351,0351,0351,0351,0351,0351,0351,0351,0351,</b>	0.0 Subscriber 0 0 0 0 0 0 0 0 0 0 0 0 0	0.0 MAPD Plans 0 0 0 0 0 0 0 0 1 1 0 2 2 2 0 9 744 758 72.2 MAPD Plans Dependent 0	0 0 0 0 0 0 0 0 0 0 0 0 0 0 0 0 0 0 0	10 18 33 131 568 2,231 9 3,005 60.7 Subscriber 0 0 0 0 0 0 0 0 0 0 0 0 0	5 6 6 16 25 67 161 347 1 1 1,077 42.1 PO, & MAPD Pi Dependent 2 2 104 27 47 15 18 16 27 57 15 18 16 27 47 47 595 7,165 8,477 64.2 PO, & MAPD Pi 0, & MAPD Pi 15 8,477 6,095 16,179	8 16 34 58 198 1729 2,578 <b>10</b> 4,082 55.8 ans Total Total 2 2 104 271 104 104 104 104 104 104 104 10
30-34         7,847         2,532         10,379         8,612         3,251         11,863         0         0         0         16,459         5,783         22,2           35-39         7,284         3,331         10,615         9,269         4,691         13,960         0         1         1         16,553         8,023         24,5           40-44         6,837         3,497         10,334         9,500         5,208         14,708         0         0         1         1         16,553         8,023         24,5           40-44         6,837         3,497         10,334         9,500         5,208         14,708         0         0         16,337         8,705         25,03           45-49         6,241         3,582         9,823         9,022         5,038         14,060         0         2         2         15,263         8,622         23,8         50-54         7,062         3,846         10,908         9,997         5,565         15,562         1         2         3         17,060         9,413         26,4           55-59         7,115         3,702         10,817         9,945         5,039         14,984         7         0	26-29 30-34 35-39 40-44 45-49 50-54 55-59 60-64 65+ Total Average Age MEDICARE PLANS Age Bracket 0-1 2-6 7-18 19-25 26-29 30-34 35-39 40-44 45-49 50-54 55-59 60-64 65+ Total Average Age PLANS TOTAL Age Bracket 0-1 2-6 7-18	21 62 272 1,050 6 6 1,431 60.6 0 0 0 0 0 0 0 0 0 0 0 0 0 0 0 0 0	17 3 4 10 14 44 80 184 0 590 41.4 PPO Plans 0 1 66 153 40 10 12 22 26 97 370 4.636 5.445 71.9 PPO Plans Dependent 2.475 6.479 19.535	17 6 111 20 35 1,234 6 <b>2,021</b> 55.0 7 0 1 66 153 40 10 13 13 24 40 10 13 13 24 40 10 13 13 24 40 10 13 13 24 55 22,712 23,828 777.0	12 69 296 1,181 3 1,574 60.8 Subscriber 0 0 0 0 0 0 0 0 0 0 0 0 0 0 0 0 0 0 0	10 2 6 11 13 81 163 1 487 42.9 HMO Plans Dependent 2 1 38 118 17 5 5 4 3 118 17 5 5 4 4 3 19 61 216 1,785 67.3 HMO Plans Dependent 3,620 9,700 29,987	11 2 5 14 23 92 377 1,344 4 2,061 56.6 7 2 1 38 118 118 118 118 118 118 1	0.0 Subscriber 0 0 0 0 0 0 0 0 0 0 0 0 0	0.0 MAPD Plans Dependent 0 0 0 0 0 0 0 1 0 2 2 2 0 9 744 758 72.2 MAPD Plans Dependent 0 0 0 0 0 0 0 0 0 0 0 0 0	0 0 0 0 0 0 0 0 0 0 0 0 0 0 0 0 0 0 0	10 18 33 131 568 2,231 9 3,005 60.7 Subscriber 0 0 0 0 0 0 0 0 0 0 0 0 0	5 6 6 16 25 6 7 161 347 1 <b>1077</b> <b>42.1</b> <b>PO, &amp; MAPD Pi.</b> <b>Dependent</b> 2 2 2 2 104 271 57 15 18 16 27 47 15 8 <b>442</b> <b>PO, &amp; MAPD Pi.</b> <b>B</b> <b>4</b> <b>5</b> <b>7</b> , 165 <b>8</b> , <b>4</b> <b>77</b> <b>6</b> <b>42</b> <b>9</b> <b>9</b> <b>9</b> <b>6</b> , <b>8</b> , <b>MAPD Pi.</b> <b>1</b> <b>1</b> <b>1</b> <b>1</b> <b>1</b> <b>1</b> <b>1</b> <b>1</b> <b>1</b> <b>1</b>	8 16 34 58 198 729 2,578 10 4,082 55.8 ans Total Total 2 2 104 271 104 272 104 271 104 272 104 275 68.9 105 68.9 105 105 60,955 16,179 49,564
35-39         7,284         3,331         10,615         9,269         4,691         13,960         0         1         1         16,553         8,023         24,5           40-44         6,837         3,497         10,334         9,500         5,208         14,708         0	26-29 30-34 35-39 40-44 45-49 50-54 55-59 60-64 65+ Total Average Age MEDICARE PLANS Age Bracket 0-1 2-6 7-18 19-25 26-29 30-34 35-39 40-44 45-49 50-54 55-59 60-64 65+ Total Average Age PLANS TOTAL Age Bracket 0-1 2-6 7-18 19-25	21 62 272 1,050 6 1,431 3ubscriber 0 0 0 0 0 0 0 0 0 0 0 0 0 0 0 0 0 0 0	17 3 4 10 14 44 80 184 0 590 41.4 PPO Plans 0 1 0 1 6 6 153 40 10 12 12 22 26 97 370 3,636 5,445 71.9 PPO Plans Dependent 2,475 6,479 19,535 12,367	17 6 11 20 35 106 352 1,234 6 <b>2,021</b> 55.0 7 0 1 66 153 40 10 13 13 24 34 157 605 22,712 <b>23,828</b> 77.0 77.0 77.0	12 69 296 1,181 3 1,574 60.8 Subscriber 0 0 0 0 0 0 0 0 0 0 0 0 0	10 2 2 6 6 11 23 81 163 1 487 42.9 HMO Plans Dependent 2 1 38 118 17 5 5 4 4 3 19 61 216 18 18 17 5 5 4 4 3 19 61 216 18 18 18 18 18 18 18 18 18 18	11 2 5 14 23 92 377 1,344 4 2,061 56.6 Total 70 2 1 38 118 117 5 5 4 5 3 2 9,851 72.2 9,034 9,851 72.2 72.2 70.3 0,010 2,1,551 3,620 9,700 3,0,010 2,1,551 3,620 9,700 30,010 2,1,551 3,620 9,700 30,010 2,1,551 3,5555 3,555 3,555 3,555 3,555	0.0 Subscriber 0 0 0 0 0 0 0 0 0 0 0 0 0	0.0 MAPD Plans Dependent 0 0 0 0 0 0 0 1 0 2 2 2 0 9 744 758 72.2 MAPD Plans Dependent 0 0 0 0 0 0 0 0 0 0 0 0 0	0 0 0 0 0 0 0 0 0 0 0 0 0 0 0 0 0 0 0	10 18 33 131 568 2,231 9 3,005 60.7 UHMO, PI Subscriber 0 0 0 0 0 0 0 0 0 0 0 0 0	5 6 6 16 25 67 161 347 421 PO, & MAPD Pi- Dependent 2 2 2 2 104 22 104 271 57 15 18 16 27 47 15 8 477 47 585 7,165 8,477 90, & MAPD Pi- 6,095 16,179 49,522 2 2 2 1,198	8 16 34 58 198 729 2,578 10 4,082 55.8 ans Total Total 2 2 104 271 57 15 19 17 15 19 17 31 69 2.62 1.69 34,947 36,925 68.9 ans Total Total 6,095 16,179 49,564 37,731
40-44         6,837         3,497         10,334         9,500         5,208         14,708         0         0         0         16,337         8,705         25,00           45-49         6,241         3,582         9,823         9,022         5,038         14,060         0         2         2         15,263         8,622         23,846           50-54         7,062         3,846         10,908         9,997         5,565         15,562         1         2         3         17,060         9,413         26,4           55-59         7,115         3,702         10,817         9,945         5,039         14,984         7         0         7         17,067         8,741         25,8           60-64         7,187         3,605         10,792         9,626         4,259         13,885         23         9         32         16,836         7,873         24,7           65+         22,485         7,551         30,036         11,261         4,642         15,903         2,457         7,444         3,204         36,203         12,937         49,1           Total         81,360         74,402         155,752         85,931         102,425         188,366	26-29 30-34 35-39 40-44 45-49 50-54 55-59 60-64 65+ Total Average Age MEDICARE PLANS Age Bracket 0-1 2-6 7-18 19-25 26-29 30-34 35-39 40-44 45-49 50-54 55-59 60-64 65+ Total Average Age PLANS TOTAL Age Bracket 0-1 2-6 7-18 19-25 26-29 30-34 35-39 40-44 45-49 50-54 55-59 60-64 65+ Total Average Age	21 62 272 1,050 6 6 1,431 60.6 0 0 0 0 0 0 0 0 0 0 0 0 0 0 0 0 0	17 3 4 10 14 44 80 184 0 <b>590</b> <b>41.4</b> <b>PPO Plans</b> <b>Dependent</b> 0 1 66 153 40 10 12 12 22 26 97 370 4.636 <b>5.445</b> <b>71.9</b> <b>PPO Plans</b> <b>Dependent</b> 2.475 6.479 19,535 12,367 1,900	17 6 11 20 35 1,234 6 2,021 55.0 7 0 1 6 6 153 40 10 13 13 24 40 10 13 13 24 40 10 13 33 4157 605 22,712 23,828 77.0	12 69 296 1,181 3 1,574 60.8 Subscriber 0 0 0 0 0 0 0 0 0 0 0 0 0	10 2 2 6 11 23 81 163 1 487 42.9 HMO Plans Dependent 2 1 38 118 118 118 117 5 5 4 4 3 19 9 61 61 1,785 2,274 67.3 HMO Plans Dependent 3,620 9,700 29,987 18,831 2,554	111 2 5 14 23 92 3777 1,344 4 2,061 56.6 Total 7 2 1 38 118 118 117 5 5 4 5 5 4 5 5 4 5 5 4 5 5 5 4 98 992 9,034 9,851 72.2 9,034 9,851 72.2 9,003 3,0,010 2,1,951 8,550 8,550 8,550 1,5	0.0 Subscriber 0 0 0 0 0 0 0 0 0 0 0 0 0	0.0 MAPD Plans Dependent 0 0 0 0 0 0 0 1 0 2 2 2 0 9 744 758 72.2 MAPD Plans Dependent 0 0 0 0 0 0 0 0 0 0 0 0 0	0 0 0 0 0 0 0 0 0 0 0 0 0 0 0 0 0 0 0	10 18 33 131 568 2,231 9 3,005 60.7 Bubscriber 0 0 0 0 0 0 0 0 0 0 0 0 0	5 6 6 16 25 67 161 347 1 1 1077 42.1 PO, & MAPD Pi Dependent 2 2 104 2 2 104 27 15 15 18 16 27 15 15 8 477 64.2 PO, & MAPD Pi 158 595 7,165 8,477 64.2 PO, & MAPD Pi 158 595 7,165 8,477 64.2 PO, & MAPD Pi 16 16 16 17 17 17 15 18 18 16 16 16 16 17 17 17 17 17 17 17 17 17 17 17 17 17	8 16 34 58 198 1729 2,578 <b>10</b> 4,082 55.8 ans Total Total 2 2 104 271 105 109 262 1,129 34,947 36,925 68.9 104 107 36,925 16,179 49,564 16,179 19,577 16,179 16,179 19,564 16,179 16,955 16,179 15,577 15,578 16,179 16,577 16,577 16,577 16,577 16,577 175 175 175 175 175 175 175
45-49         6,241         3,582         9,823         9,022         5,038         14,060         0         2         2         15,263         8,622         23,8           50-54         7,062         3,846         10,908         9,997         5,565         15,562         1         2         3         17,060         9,413         26,4           55-59         7,115         3,702         10,817         9,945         5,039         14,984         7         0         7         17,067         8,741         25,63           60-64         7,187         3,605         10,792         9,626         4,259         13,885         23         9         32         16,836         7,873         24,7           65+         22,485         7,551         30,036         11,261         4,642         15,903         2,457         744         3,201         36,203         12,937         49,1           Total         81,360         74,402         155,762         85,931         102,425         188,366         2,488         758         3,246         169,779         177,585         347,3	26-29 30-34 35-39 40-44 45-49 50-54 55-59 60-64 65+ Total Average Age MEDICARE PLANS Age Bracket 0-1 2-6 7-18 19-25 26-29 30-34 35-39 40-44 45-49 50-54 55-59 60-64 65+ Total Average Age PLANS TOTAL Age Bracket 0-1 2-6 7-18 19-25 26-29 30-34	21 62 272 1,050 6 1,431 60.6 0 0 0 0 0 0 0 0 0 0 0 0 0 0 0 0 0	17 3 4 10 14 44 80 184 0 <b>590</b> <b>41.4</b> <b>PPO Plans</b> <b>Dependent</b> 0 1 66 153 40 10 12 22 26 97 370 4.636 <b>5.445</b> <b>71.9</b> <b>PPO Plans</b> <b>Dependent</b> <b>2</b> ,475 6,479 19,535 12,367 1,900 2,532	17 6 111 20 35 1,234 6 <b>2,021</b> 55.0 <b>Total</b> 0 1 66 153 40 10 13 13 24 40 10 13 13 22,712 23,828 77.0 <b>Total</b> 77.0	12 69 296 1,181 3 1,574 60.8 Subscriber 0 0 0 0 0 0 0 0 0 0 0 0 0	10 2 6 11 13 13 13 13 13 13 13 13 1487 42.9 HMO Plans Dependent 2 1 38 118 118 13 8 118 138 13	111 2 5 14 23 92 3777 1,344 4 2,061 56.6 Total 7 2 1 38 118 118 118 118 117 5 5 4 5 5 4 5 5 4 98 492 9,034 9851 722 722 Total 7722 702 702 702 702 702 702 70	0.0 Subscriber 0 0 0 0 0 0 0 0 0 0 0 0 0	0.0 MAPD Plans Dependent 0 0 0 0 0 0 0 1 0 2 2 2 0 9 744 758 72.2 MAPD Plans Dependent 0 0 0 0 0 0 0 0 0 0 0 0 0	0 0 0 0 0 0 0 0 0 0 0 0 0 0 0 0 0 0 0	10 18 33 131 568 2,231 9 3,005 60.7 Subscriber 0 0 0 0 0 0 0 0 0 0 0 0 0	5 6 6 16 25 6 7 161 347 421 <b>PO, &amp; MAPD Pi</b> <b>Dependent</b> 2 2 2 2 4 104 271 57 15 18 16 27 47 55 595 7,165 8,477 <b>6</b> 4.2 <b>PO, &amp; MAPD Pi</b> 15 8,477 <b>6</b> 4.2 <b>PO, &amp; MAPD Pi</b> 15 18 16 16 27 47 55 595 7,165 8,477 <b>6</b> 4.2 <b>PO, &amp; MAPD Pi</b> 15 18 18 16 16 27 47 55 57,155 8,477 <b>6</b> 4.2 <b>PO, &amp; MAPD Pi</b> 15 18 18 16 16 17 17 15 18 18 16 16 17 17 15 18 18 16 16 16 16 16 16 16 16 16 16 16 16 17 17 16 16 16 16 17 17 16 16 16 16 17 17 17 17 17 17 17 17 16 16 17 17 17 17 17 17 17 17 17 17 17 17 17	8 16 34 58 198 729 2,578 10 4,082 55.8 ans Total Total 2 104 271 57 19 19 17 15 19 19 262 1,129 34,947 36,925 68.9 ans Total Total 56.8 9 10 10 10 10 10 10 10 10 10 10
50-54         7,062         3,846         10,908         9,997         5,565         15,562         1         2         3         17,060         9,413         26,4           55-59         7,115         3,702         10,817         9,945         5,039         14,984         7         0         7         17,067         8,741         25,88           60-64         7,187         3,605         10,792         9,626         4,259         13,885         23         9         32         16,836         7,873         24,7           65+         22,485         7,551         30,036         11,21         4,642         15,903         2,457         744         3,201         36,203         12,937         49,1           Total         81,360         74,402         155,762         188,366         2,488         758         3,246         169,779         177,585         347,3	26-29 30-34 35-39 40-44 45-49 50-54 55-59 60-64 65+ Total Average Age MEDICARE PLANS Age Bracket 0-1 2-6 7-18 19-25 26-29 30-34 35-39 40-44 45-49 50-54 55-59 60-64 65+ Total Average Age PLANS TOTAL Age Bracket 0-1 2-6 7-18 19-25 26-29 30-34 35-39	21 62 272 1,050 6 1,431 60.6 3 3 0 0 0 0 0 0 0 0 0 0 0 0 0 0 0 0 0	17 3 4 10 14 44 80 184 0 <b>590</b> <b>41.4</b> <b>PPO Plans</b> <b>Dependent</b> 0 1 6 153 40 10 12 12 22 26 97 370 4,636 <b>5,445</b> <b>71.9</b> <b>PPO Plans</b> <b>Dependent</b> 2,475 6,479 19,535 12,367 1,900 2,532 3,331	17 6 11 20 35 106 352 1,234 6 <b>2,021</b> 55.0 7 0 1 66 153 40 10 13 13 24 34 157 605 22,712 <b>23,828</b> 77.0 77.0 <b>10</b> 55.0 10,055 40,055	12 69 296 1,181 3 1,574 60.8 Subscriber 0 0 0 0 0 0 0 0 0 0 0 0 0	10 2 2 6 6 11 23 81 163 1 487 42.9 HMO Plans Dependent 2 1 38 118 17 5 5 4 4 3 19 61 216 17 5 5 4 4 3 19 61 216 18 18 17 5 5 4 4 3 19 61 216 18 18 18 18 18 18 18 18 18 18	111 2 5 14 23 92 377 1,344 4 2,061 56.6 Total 7 7 5 5 4 5 4 5 5 4 5 5 4 5 5 4 5 5 4 5 5 4 5 5 5 4 5 5 5 4 5 5 5 5 5 5 5 5 5 5 5 5 5	0.0 Subscriber 0 0 0 0 0 0 0 0 0 0 0 0 0	0.0 MAPD Plans Dependent 0 0 0 0 0 0 0 1 0 2 2 2 0 9 744 758 72.2 MAPD Plans Dependent 0 0 0 0 0 0 0 0 0 0 0 0 0	0 0 0 0 0 0 0 0 0 0 0 0 0 0 0 0 0 0 0	10 18 33 131 568 2,231 9 3,005 60.7 Subscriber 0 0 0 0 0 0 0 0 0 0 0 0 0	5 6 6 16 25 6 7 161 347 1 <b>1,077</b> <b>42.1</b> <b>PO, &amp; MAPD Pi</b> <b>Dependent</b> 7 5 7 15 18 16 27 15 18 16 27 15 18 16 27 15 18 16 27 15 18 16 27 15 15 18 16 27 15 15 18 16 27 15 15 15 15 15 15 15 15 15 15 15 15 15	8 16 34 58 198 729 2,578 10 4,082 55.8 ans Total Total 7 10 2 2 2 2 2 2 104 271 15 19 17 15 19 17 15 19 262 1,129 34,947 36,925 68.9 ans Total Total 69 262 1,129 34,947 36,925 68.9 ans Total 7 36,925 68.9 16,731 15,528 16,758 16,758 16,955 16,759 16,758 16,955 16,759 16,955 16,759 16,955 16
55-59         7,115         3,702         10,817         9,945         5,039         14,984         7         0         7         17,067         8,741         25,8           60-64         7,187         3,605         10,792         9,626         4,259         13,885         23         9         32         16,836         7,873         24,7           65+         22,485         7,551         30,036         11,261         4,642         15,903         2,457         744         3,201         36,203         12,937         49,1           Total         81,360         74,402         155,762         85,931         102,425         188,366         2,488         758         3,246         169,779         177,585         347,3	26-29 30-34 35-39 40-44 45-49 50-54 55-59 60-64 65+ Total Average Age MEDICARE PLANS Age Bracket 0-1 2-6 7-18 19-25 26-29 30-34 35-39 40-44 45-49 50-54 55-59 60-64 65+ Total Average Age PLANS TOTAL Age Bracket 0-1 2-6 7-18 19-25 26-29 30-34 35-39 40-44	21 62 272 1,050 6 6 1,431 0 0 0 0 0 0 0 0 0 0 0 0 0 0 0 0 0 0 0	17 3 4 10 14 44 80 184 0 <b>590</b> 41.4 <b>PPO Plans</b> <b>Dependent</b> 0 1 66 153 40 10 12 12 12 22 26 97 370 4.636 <b>5.445</b> <b>71.9</b> <b>PPO Plans</b> <b>Dependent</b> 2.475 6.479 19.535 12.367 1.900 2.532 3.331 3.497	17 6 11 20 35 1,234 6 2,021 55.0 7 7 0 1 6 6 153 40 10 13 13 24 40 10 13 13 24 40 10 13 13 34 157 6,057 22,712 23,828 77.0 77.0 19,554 6,479 19,554 15,780 7,770 10,379 10,615 10,334	12 69 296 1,181 3 1,574 60.8 Subscriber 0 0 0 0 0 0 0 0 0 0 0 0 0	10 2 2 6 11 23 81 163 1 487 42.9 HMO Plans Dependent 2 1 38 118 118 118 117 5 5 4 4 3 19 9 61 175 5 4 4 3 19 9 61 175 5 5 4 4 3 19 9 61 6 1,785 2,274 67.3 HMO Plans Dependent 1,785 2,274 67.3 HMO Plans Dependent 1,785 2,274 6,700 9,987 1,8831 2,554 3,2551 4,691 5,208	111 2 5 14 23 92 3777 1,344 4 2,061 56.6 Total 7 2 1 38 118 117 5 5 4 5 3 2 98 492 9.034 9.2 3.777 1,344 4 5 5 5 4 5 5 5 4 5 5 5 5 5 5 5 5 5 5 5 5 5	0.0 Subscriber 0 0 0 0 0 0 0 0 0 0 0 0 0	0.0 MAPD Plans Dependent 0 0 0 0 0 0 0 1 0 2 2 2 0 9 744 758 72.2 MAPD Plans Dependent 0 0 0 0 0 0 0 0 0 0 0 0 0	0 0 0 0 0 0 0 0 0 0 0 0 0 0 0 0 0 0 0	10 18 33 131 568 2,231 9 3,005 60.7 UMO, PI Subscriber 0 0 0 0 0 0 0 0 0 0 0 0 0	5 6 6 16 25 67 161 347 1. 1. 1. 1. 1. 1. 1. 1. 1. 1.	8 16 34 1729 2,578 100 4,082 55.8 ans Total Total 2 2 104 271 104 271 104 271 104 271 104 271 104 271 104 271 104 271 104 271 104 271 104 271 104 271 104 104 271 104 104 271 104 104 104 104 104 104 104 10
60-64         7,187         3,605         10,792         9,626         4,259         13,885         23         9         32         16,836         7,873         24,7           65+         22,485         7,551         30,036         11,261         4,642         15,903         2,457         744         3,201         36,203         12,937         49,1           Total         81,360         74,402         155,762         85,931         102,425         188,356         2,488         758         3,246         169,779         177,585         347,3	26-29 30-34 35-39 40-44 45-49 50-54 55-59 60-64 65+ Total Average Age MEDICARE PLANS Age Bracket 0-1 2-6 7-18 19-25 26-29 30-34 35-39 40-44 45-49 50-54 55-59 60-64 65+ Total Average Age PLANS TOTAL Age Bracket 0-1 2-6 7-18 19-25 26-29 30-34 35-39 40-44 45-49	21 62 272 1,050 60.6 3ubscriber 0 0 0 0 0 0 0 0 0 0 0 0 0 0 0 0 0 0 0	17 3 4 10 14 44 80 184 0 <b>590</b> <b>41.4</b> <b>PPO Plans</b> <b>Dependent</b> 0 1 66 153 40 10 12 22 26 97 370 4.636 <b>5,445</b> <b>71.9</b> <b>PPO Plans</b> <b>Dependent</b> 2,475 6,479 19,535 12,367 1,900 2,532 3,331 3,497 3,582	17 6 111 20 35 1,234 6 <b>2,021</b> <b>55.0</b> <b>Total</b> 0 1 66 153 40 10 13 13 24 40 10 13 13 22,712 <b>23,828</b> <b>77.0</b> <b>Total</b> <b>77.0</b> <b>770</b> 19,554 15,780 7,770 10,379 10,615 10,334 9,823	12 69 296 1,181 3 1,574 60.8 Subscriber 0 0 0 0 0 0 0 0 0 0 0 0 0	10 2 6 11 163 13 163 1 487 42.9 HMO Plans Dependent 2 1 38 118 118 118 118 118 118 1	111 2 5 14 23 92 3777 1,344 4 2,061 56.6 Total 722 1 38 118 118 118 117 5 5 4 5 5 4 4 5 32 98 492 9,034 9851 72.2 Total 72.2 70 3,620 9,700 3,0010 21,951 8,150 11,863 13,960 14,708 14,708 14,708 14,708 14,708 14,708 14,708 14,708 14,708 14,708 14,060 14,060 14,060 15,060 15,060 14,060 14,060 15,060 11,060 11,060 14,060 14,060 14,060 15,06	0.0 Subscriber 0 0 0 0 0 0 0 0 0 0 0 0 0	0.0 MAPD Plans Dependent 0 0 0 0 0 0 0 1 0 2 2 2 0 9 744 758 72.2 MAPD Plans Dependent 0 0 0 0 0 0 0 0 0 0 0 0 0	0 0 0 0 0 0 0 0 0 0 0 0 0 0 0 0 0 0 0	10 18 33 131 568 2,231 9 3,005 60.7 Subscriber 0 0 0 0 0 0 0 0 0 0 0 0 0	5 6 6 16 25 67 161 347 1. 1.077 42.1 PO, & MAPD Pi. Dependent 2 2 2 104 271 15 18 16 27 15 18 16 26 27 47 15 8,477 64.2 PO, & MAPD Pi. 15 18 16 26 27 47 15 8,477 64.2 PO, & MAPD Pi. 15 18 16 27 47 57 58 595 7,165 8,477 64.2 PO, & MAPD Pi. 15 18 16 16 16 16 16 16 16 16 16 16	8 16 34 58 198 729 2,578 10 4,082 55.8 ans Total 7 7 7 7 7 7 7 7 7 7 7 7 7
65+         22,485         7,551         30,036         11,261         4,642         15,903         2,457         744         3,201         36,203         12,937         49,1           Total         81,360         74,402         155,762         85,931         102,425         188,356         2,488         758         3,246         169,779         177,585         347,3	26-29 30-34 35-39 40-44 45-49 50-54 55-59 60-64 65+ Total Average Age MEDICARE PLANS Age Bracket 0-1 2-6 7-18 19-25 26-29 30-34 35-39 40-44 45-49 50-54 55-59 60-64 65+ Total Average Age PLANS TOTAL Age Bracket 0-1 2-6 7-18 19-25 26-29 30-34 35-39 40-44 45-49 50-54 55-59 60-64 65+ Total Average Age	21 62 272 1,050 6 1,431 60.6 0 0 0 0 0 0 0 0 0 0 0 0 0 0 0 0 0	17 3 4 10 14 44 80 184 0 590 41.4 PPO Plans 0 0 1 6 6 153 40 0 10 12 12 22 26 97 370 4.636 5.445 7.19 PPO Plans Dependent 2.475 6.479 19.535 12.367 1.900 2.532 3.331 3.497 3.582 3.846	17 6 111 20 35 106 352 1,234 6 <b>2,021</b> 55.0 7 10 1 6 6 153 40 10 13 13 24 34 157 605 22,712 <b>23,828</b> 77.0 <b>10</b> 13 24 34 157 605 22,712 <b>23,828</b> 77.0 10,379 10,615 10,334 9,823 10,908	12 69 296 1,181 3 1,574 60.8 Subscriber 0 0 0 0 0 0 0 0 0 0 0 0 0	10 2 2 6 6 11 23 81 163 1 487 42.9 HMO Plans Dependent 2 1 38 118 17 5 5 4 4 3 19 61 216 1,785 2,274 67.3 HMO Plans Dependent 3,620 9,700 2,9,987 18,831 2,594 3,251 4,691 5,208 5,038 5,565	111 2 5 14 23 92 3777 1,344 4 2,061 56.6 Total 7 7 2 1 38 118 117 5 5 4 4 5 32 98 492 9,034 9,851 72.2 72.2 7 7 7 7 5 5 4 4 5 5 5 4 4 5 5 5 5 5 5 5 5 5 5 5 5 5	0.0 Subscriber 0 0 0 0 0 0 0 0 0 0 0 0 0	0.0 MAPD Plans Dependent 0 0 0 0 0 0 0 0 0 1 0 2 2 2 0 9 744 758 722 MAPD Plans Dependent 0 0 0 0 0 0 0 0 0 0 0 0 0	0 0 0 0 0 0 0 0 0 0 0 0 0 0 0 0 0 0 0	10 18 33 131 568 2,231 9 3,005 60.7 Subscriber 0 0 0 0 0 0 0 0 0 0 0 0 0	5 6 16 25 67 161 347 1.077 42.1 PO, & MAPD Pit Dependent 7 15 18 16 27 15 18 18 16 27 15 18 16 27 15 18 16 27 15 18 18 16 27 15 18 18 18 16 27 15 18 16 27 15 18 19 15 18 18 16 27 15 18 18 19 15 18 16 27 16 16 27 16 16 17 16 16 17 16 16 17 18 16 27 16 16 17 16 16 17 16 16 17 16 16 17 16 16 17 16 16 17 16 16 17 16 16 17 16 16 17 16 16 17 16 16 17 16 16 17 16 16 17 16 16 17 18 16 17 16 16 17 16 16 17 18 16 17 16 16 17 18 16 17 16 16 17 16 16 17 19 16 16 17 19 16 17 16 16 17 16 16 17 16 16 17 16 16 17 19 18 16 17 19 18 18 18 18 18 18 18 18 18 18	8 16 34 58 198 729 2,578 10 4,082 55.8 ans Total Total 7 10 2 2 2 2 2 2 104 271 15 19 17 19 17 19 262 1,129 34,947 36,925 68.9 ans Total Total 69 2,625 68.9 34,947 36,925 68.9 16,739 16,731 15,520 2,242 2,242 2,242 2,242 2,242 2,242 2,242 2,242 2,242 2,242 2,242 2,242 2,242 2,242 2,2456 2,547 3,155 2,6473 2,558 2,6473 2,558 1,002 1,0
Total 81,360 74,402 155,762 85,931 102,425 188,356 2,488 758 3,246 169,779 177,585 347,3	26-29 30-34 35-39 40-44 45-49 50-54 55-59 60-64 65+ Total Average Age MEDICARE PLANS Age Bracket 0-1 2-6 7-18 19-25 26-29 30-34 35-39 40-44 45-49 50-54 55-59 60-64 65+ Total Average Age PLANS TOTAL Age Bracket 0-1 2-6 7-18 19-25 26-29 30-34 35-39 40-44 45-49 50-54 55-59 60-64 65+ Total Average Age	211 62 272 1,050 6 6 1,431 0 0 0 0 0 0 0 0 0 0 0 0 0 0 0 0 0 0 0	177 3 4 100 144 444 800 184 0 5900 41.4 PPO Plans Dependent 0 1 66 153 400 10 12 12 22 26 977 3700 4.636 5.445 0 71.90 2.532 12.367 1.900 2.532 3.331 3.497 3.582 3.846 3.702	17 6 111 20 35 1,234 6 2,021 55.0 7 0 1 6 6 153 40 10 13 13 24 40 10 13 13 24 40 10 13 34 157 605 22,712 23,828 777.0 77.0 19,554 6,479 19,554 15,780 7,770 10,379 10,615 10,334 9,823 10,908 10,817	12 69 296 1,181 3 1,574 60.8 Subscriber 0 0 0 0 0 0 0 0 0 0 0 0 0	10 2 2 6 11 13 81 163 1 487 42.9 HMO Plans Dependent 2 1 38 118 118 118 117 5 5 4 4 3 19 9 61 61,785 2,274 67.3 HMO Plans Dependent 2 6 7,785 2,274 67.3 HMO Plans Dependent 2 5 5 5 5 5 5 5 5 5 5 5 5 5	111 2 5 14 23 92 3777 1,344 4 2,061 56.6 Total 7 2 1 38 118 117 5 5 4 5 5 4 5 5 4 5 5 4 5 5 4 5 5 5 4 98 492 9.034 9.2 1.2 1.2 1.2 1.2 1.2 1.2 1.2 1	0.0 Subscriber 0 0 0 0 0 0 0 0 0 0 0 0 0	0.0 MAPD Plans Dependent 0 0 0 0 0 0 0 0 0 0 0 0 0	0 0 0 0 0 0 0 0 0 0 0 0 0 0 0 0 0 0 0	10 18 33 131 568 2,231 9 3,005 60.7 Subscriber 0 0 0 0 0 0 0 0 0 0 0 0 0	5 6 6 16 25 67 161 347 1. 1. 1.077 42.1 PO, & MAPD Pi. Dependent 1. 1. 2. 2. 104 2. 2. 104 2.7 15 18 16 2.7 15 18 16 2.7 15 18 16 2.7 15 18 16 2.7 4.7 15 18 16 2.7 4.7 15 18 16 2.7 4.7 15 15 8.477 6.095 16,179 4.9,522 3.1,198 4.494 5,783 8.025 8.474 1. 1. 1. 1. 1. 1. 1. 1. 1. 1.	8 16 34 58 129 2,578 100 4,082 55.8 ans Total Total 2 104 27 104 27 104 27 104 27 104 27 104 27 104 27 104 27 104 20 20 20 20 20 20 20 20 20 20
	26-29 30-34 35-39 40-44 45-49 50-54 55-59 60-64 65+ Total Average Age MEDICARE PLANS Age Bracket 0-1 2-6 7-18 19-25 26-29 30-34 35-39 40-44 45-49 50-54 55-59 60-64 65+ Total Average Age PLANS TOTAL Age Bracket 0-1 2-6 7-18 19-25 26-29 30-34 35-39 40-44 45-49 50-55 26-29 30-34 35-39 40-44 45-49 50-55 26-29 30-34 35-39 40-44 45-49 50-55 26-29 30-34 35-39 40-44 45-49 50-55 55-59 60-64	211 62 272 1,050 6 6 1,431 60.6 0 0 0 0 0 0 0 0 0 0 0 0 0 0 0 0 0	17 3 4 10 14 44 80 184 0 <b>590</b> <b>41.4</b> <b>PPO Plans</b> <b>Dependent</b> 0 1 66 153 40 10 12 22 26 97 370 4.636 <b>5,445</b> <b>71.9</b> <b>PPO Plans</b> <b>Dependent</b> 2,475 6,4479 19,535 12,367 1,900 2,532 3,331 3,497 3,582 3,846 3,702 3,605	17 6 111 20 35 1,234 6 <b>2,021</b> <b>55.0</b> <b>Total</b> 0 1 66 153 40 10 13 13 24 40 10 13 13 24 40 10 13 13 22,712 <b>23,828</b> <b>77.0</b> <b>Total</b> 2,475 6,479 19,554 15,780 7,770 10,379 10,615 10,334 9,823 10,908 10,817 10,792	12 69 296 1,181 3 1,574 60.8 Subscriber 0 0 0 0 0 0 0 0 0 0 0 0 0	10 2 6 11 163 1 487 42.9 HMO Plans Dependent 2 1 38 118 118 18 118 18 118 18 118 18	111 2 5 14 23 92 3777 1,344 4 2,061 56.6 Total 722 1 38 118 118 117 5 5 4 4 5 32 98 492 9,034 492 9,034 492 9,034 492 9,034 492 9,034 17 5 5 5 4 4 5 32 98 492 98 492 98 492 98 492 98 492 98 492 98 492 98 492 98 492 98 492 98 492 98 492 98 492 98 492 98 492 98 492 98 118 118 118 118 118 118 118	0.0 Subscriber 0 0 0 0 0 0 0 0 0 0 0 0 0	0.0 MAPD Plans Dependent 0 0 0 0 0 0 0 1 1 0 2 2 2 0 9 744 758 0 9 744 758 0 0 0 0 0 0 0 0 0 0 0 0 0	0 0 0 0 0 0 0 0 0 0 0 0 0 0 0 0 0 0 0	10 18 33 131 568 2,231 9 3,005 60.7 Subscriber 0 0 0 0 0 0 0 0 0 0 0 0 0	5 6 6 16 25 67 161 347 1.1.077 42.1 PO, & MAPD Pi. Dependent 2 2 2 4 7 15 18 16 27 15 18 16 27 47 15 8,477 64.2 PO, & MAPD Pi. 15 18 16 27 47 15 8,477 64.2 PO, & MAPD Pi. 15 18 16 27 47 57 595 7,165 8,477 64.2 PO, & MAPD Pi. 15 8,477 64.2 PO, & MAPD Pi. 15 8,477 64.2 PO, & MAPD Pi. 16 17 15 8,477 6,42 16 16 16 16 16 16 16 16 16 16	8 16 34 58 198 729 2,578 10 4,082 55.8 ans Total 7 7 7 7 7 7 7 7 7 7 7 7 7
Average Age 52.7 31.1 42.4 48.4 27.4 37.0 71.8 72.2 71.9 49.8 28.8 3	26-29 30-34 35-39 40-44 45-49 50-54 55-59 60-64 65+ Total Average Age MEDICARE PLANS Age Bracket 0-1 2-6 7-18 19-25 26-29 30-34 35-39 40-44 45-49 50-54 55-59 60-64 65+ Total Average Age PLANS TOTAL Age Bracket 0-1 2-6 7-18 19-25 26-29 30-34 35-39 40-44 45-49 50-54 55-59 60-64 65+ Total Average Age	21 62 272 1,050 6 1,431 60.6 0 0 0 0 0 0 0 0 0 0 0 0 0 0 0 0 0	17 3 4 10 14 44 80 184 0 590 41.4 PPO Plans 0 0 1 6 6 153 40 0 10 12 12 22 26 97 370 4.636 5.445 7.19 PPO Plans Dependent 2.475 6.479 19.535 12.367 1.900 2.532 3.331 3.497 3.582 3.846 3.702 3.605 7.551	17 6 11 20 35 106 352 1,234 6 <b>2,021</b> 55.0 7 10 1 6 6 153 40 10 13 13 24 34 157 665 22,712 <b>23,828</b> 77.0 77.0 10,379 19,554 15,780 7,770 10,379 10,615 10,334 9,823 10,908 10,817 10,792 30,036	12 69 296 1,181 3 1,574 60.8 Subscriber 0 0 0 0 0 0 0 0 0 0 0 0 0	10 2 6 6 11 13 81 163 1 487 42.9 HMO Plans Dependent 2 1 38 118 17 5 5 4 4 3 19 61 216 1,785 2,274 67.3 HMO Plans Dependent 3,620 9,700 2,9,987 18,831 2,594 3,251 4,691 5,208 5,038 5,565 5,039 4,642	111 2 5 14 23 92 3777 1,344 4 2,061 56.6 Total 7 7 5 5 4 5 3 2 1 3 8 118 117 5 5 4 4 5 3 2 9,8851 72.2 9,034 9,8851 72.2 72.2 70.3 9,700 3,0,010 21,951 8,1500 11,863 13,960 14,708 14,060 15,562 14,903 14,060 15,562 14,903 14,903 14,060 15,562 14,903 14,903 14,903 14,060 15,562 14,903 14,903 14,060 15,562 14,903 14,903 14,060 15,562 14,903 14,903 14,060 15,562 14,903 14,903 14,060 15,562 14,903 14,903 14,903 14,060 15,562 14,903 14,903 14,905 14,060 15,562 14,903 14,905 14,905 14,060 15,562 14,905 15,905 15,9	0.0 Subscriber 0 0 0 0 0 0 0 0 0 0 0 0 0	0.0 MAPD Plans Dependent 0 0 0 0 0 0 0 1 1 0 2 2 2 0 9 744 758 0 9 744 758 0 0 0 0 0 0 0 0 0 0 0 0 0	0 0 0 0 0 0 0 0 0 0 0 0 0 0 0 0 0 0 0	10 18 33 131 568 2,231 9 3,005 60.7 Subscriber 0 0 0 0 0 0 0 0 0 0 0 0 0	5 6 16 25 67 161 347 1.077 42.1 PO, & MAPD Pi Dependent 7 15 18 16 27 15 18 16 27 15 18 16 27 47 15 8,477 64.2 PO, & MAPD Pi Dependent 6,095 16,179 49,522 31,198 4,494 5,783 8,023 8,025 8,622 9,413 8,741 7,873 12,837 13,858 14,858 14,858 14,858 14,858 15,858 14,858 15,858 14,8588 14,8588 14,8588 14,8588 14,85888 14,85888 14,85888 14,858888 14,85	8 16 34 58 129 2,578 100 4,082 55.8 ans Total Total 2 104 27 104 27 104 27 104 27 104 27 104 27 104 27 104 27 104 20 20 20 20 20 20 20 20 20 20

### STATE EMPLOYEES' GROUP HEALTH INSURANCE PROGRAM ENROLLMENT WITH DEPENDENTS BY CATEGORY & GENDER SEPTEMBER 2023

Category/Plan/Coverage	ç	Subscriber	s	г	) ependent	s		Members			% of Total	
eatogory/r lan/covorage	Male	Female	Total	Male	Female	Total	Male	Female	Total	Male	Female	
Active PPO Plan	27,940	33,400	61,340	33,120	35,129	68,249	61,060	68,529	129,589	47%	53%	
Single	<b>27,940</b> 11,524	33,400 17,230	28,754	<b>33,120</b> 5	<b>35,129</b> 3	<b>00,249</b> 8	11,529	17,233	28,762	47%	53%	
Family	15,335	15,413	28,754 30,748	31,358	32,987	ہ 64,345	46,693	48,400	28,702 95,093			
Spouse	1,081	757	1,838	1,757	2,139	3,896	2,838	2,896	5,734			
Active HMO Plan	<b>29,211</b>	47,450	76,661	52,043	47,515	<b>99,558</b>	81,254	94,965	176,219	46%	54%	
Single	10,739	20,385	31,124	1	0	1	10,740	20,385	31,125	4070	J <del>-</del> 70	
Family	16,777	25,662	42,439	48,649	43,847	92,496	65,426	69,509	134,935			
Spouse	1,695	1,403	3,098	3,393	3,668	7,061	5,088	5,071	10,159			
Total Active	<b>57,151</b>	<b>80,850</b>	138,001	<b>85,163</b>	82,644	167,807	142,314	163,494	<b>305,808</b>	47%	53%	
	22,263	37,615	59,878	6	3	9	22,269	37,618	59,887	4770	0070	
Single	-				76,834	9 156,841	-	-	-			
Family	32,112 2,776	41,075 2,160	73,187 4,936	80,007 5,150	76,834 5,807	10,957	112,119 7,926	117,909 7,967	230,028 15,893			
Spouse	2,770	2,100	4,930	5,150	5,807	10,957	7,920	7,907	15,695			
COBRA PPO Plan	75	131	206	67	51	118	142	182	324	44%	56%	
Single	51	101	153	0	0	0	51	102	153		0070	
Family	24	29	53	67	51	118	91	80	171			
COBRA HMO Plan	37	82	119	62	44	106	99	126	225	44%	56%	
Single	26	54	80	0	0	0	26	54	80	1170	00/0	
Family	11	28	39	62	44	106	73	72	145			
Total COBRA	112	213	325	129	95	<b>224</b>	241	308	549	44%	56%	
Single	77	156	233	0	95 0	224 0	<b>24</b> 1 77	156	233		0070	
Family	35	57	92	129	95	224	164	150	316			
Early Retiree PPO Plan	621	810	1,431	235	355	590	856	1,165	2,021	42%	58%	
Single	384	684	1,068	0	0	0	384	684	1,068			
Family	237	126	363	235	355	590	472	481	953			
Early Retiree HMO Plan	541	1,033	1,574	225	262	487	766	1,295	2,061	37%	63%	
Single	375	888	1,263	1	0	1	376	888	1,264			
Family	166	145	311	224	262	486	390	407	797			
Total Early Retiree	1,162	1,843	3,005	460	617	1,077	1,622	2,460	4,082	40%	60%	
Single	759	1,572	2,331	1	0	1	760	1,572	2,332			
Family	403	271	674	459	617	1,076	862	888	1,750			
Medicare PPO Plan	7,617	10,766	18,383	1,644	3,801	5,445	9,261	14,567	23,828	39%	61%	
Medicare I	3,950	9,256	13,206	2	0,001	2	3,952	9,256	13,208	0070	0170	
Medicare II	479	183	662	313	614	927	792	797	1,589			
Medicare III	3,188	1,327	4,515	1,329	3,187	4,516	4,517	4,514	9,031			
Medicare HMO Plan	2,860	4,717	7,577	1,031	1,243	2,274	3,891	5,960	9,851	39%	61%	
Medicare I	1,707	3,772	5,479	0	1, <b>2</b> -10	<i>2,2,</i> 4	1,707	3,772	5,479	0070	0170	
Medicare II	267	194	461	287	349	636	554	543	1,097			
Medicare III	886	751	1,637	744	894	1,638	1,630	1,645	3,275			
Medicare MAPD Plan	964	1,524	<b>2,488</b>	359	394 399	<b>758</b>	1,030	1,043	3,275 <b>3,246</b>	41%	59%	
Medicare I	<b>5</b> 65	1,167	1,732	359 0	<b>399</b> 0	/38	565	1,923	1,732	- <b>T</b> I/0	JJ /0	
Medicare II	005	1,107	1,732	0	0	0	0	0	1,732			
Medicare III	399	357	756	359	399	758	758	0 756	1,514			
Total Medicare	11,441	17,007	28,448	3,034	5,443	8,477	14,475	22,450	<b>36,925</b>	39%	61%	
Medicare I	6,222	14,195	20,440 20,417	3,034 2	<b>5,445</b> 0	<b>6,4</b> // 2	6,224	<b>22,450</b> 14,195	20,419	09/0	0170	
Medicare II	0,222 746	14,195 377	1,123	ے 600	963	∠ 1,563	0,224 1,346	14,195	20,419			
Medicare III	4,473	2,435	6,908	2,432	963 4,480	6,912	6,905	6,915	13,820			
	_											
Total PPO Plan	36,253	45,107	81,360	35,066	39,336	74,402	71,319	84,443	155,762	46%	54%	
Single	15,909	27,272	43,181	7	3	10	15,916	27,275	43,191			
Family	19,263	17,078	36,341	33,302	37,194	70,496	52,565	54,272	106,837			
Spouse	1,081	757	1,838	1,757	2,139	3,896	2,838	2,896	5,734			
Total HMO Plan	32,649	53,282	85,931	53,361	49,064	102,425	86,010	102,346	188,356	46%	54%	
Single	12,847	25,099	37,946	2	0	2	12,849	25,099	37,948			
Family	18,107	26,780	44,887	49,966	45,396	95,362	68,073	72,176	140,249			
Spouse	1,695	1,403	3,098	3,393	3,668	7,061	5,088	5,071	10,159			
Total MAPD Plan	964	1,524	2,488	359	399	758	1,323	1,923	3,246	41%	59%	
Single	565	1,167	1,732	0	0	0	565	1,167	1,732			
Family	399	357	756	359	399	758	758	756	1,514			
Spouse	0	0	0	0	0	0	0	0	0		_	
Total Enrollment	69,866	99,913	169,779	88,786	88,799	177,585	158,652	188,712	347,364	46%	54%	

## **Tab 13**

# Impact

#### FLORIDA FINANCIAL IMPACT ESTIMATING CONFERENCE Amendment to Limit Government Interference with Abortion Serial Number 23-07 November 16, 2023

#### FINANCIAL IMPACT STATEMENT

The proposed amendment was analyzed late in the 2023 calendar year. At that time, litigation was pending before the Florida Supreme Court challenging the Legislature's 2022 enactment of a prohibition on most abortions being performed if the gestational age of the fetus is more than 15 weeks. If the Court upholds the 2022 law, a 2023 law further reducing the 15 weeks to 6 weeks will take effect 30 days later. This could lead to additional litigation. In order to measure the proposed amendment's impact on state and local government revenues and costs, a reasonable expectation of what the state of the law will be at the time of the election is required. Because there are several possible outcomes related to this litigation that differ widely in their effects, the impact of the proposed amendment on state and local government revenues and costs, if any, cannot be determined.

#### SUMMARY OF INITIATIVE FINANCIAL INFORMATION STATEMENT

One year prior to the election, it is impossible to predict with any reasonable certainty what the legal landscape will be when the proposed amendment is on the ballot in November 2024. When this proposed amendment was analyzed, litigation was pending before the Florida Supreme Court challenging the Legislature's 2022 enactment of a prohibition on most abortions being performed if the gestational age of the fetus is more than 15 weeks. If the Court upholds the 2022 law, a 2023 law further reducing the 15 weeks to 6 weeks will take effect 30 days later. This could lead to additional litigation.

At least four possible outcomes could occur from these events. Not knowing which outcome will be in place makes a material difference to the financial impacts of the proposed amendment, if any. At a minimum, there is a significant difference in the number of abortions that occur up to and including 6 weeks and 15 weeks. This is because the number of abortions by weeks of gestation are skewed towards fewer weeks of gestation. For this reason, budgetary or revenue effects that are limited or undetectable at 15 weeks may be much stronger at 6 weeks.

- With respect to abortions themselves, prior case law in Florida indicates that the state does not have an obligation to pay for them. The Florida Legislature has made no changes to its policies regarding state abortion funding under either the 15-week or 6-week prohibitions. Future legislative changes, if any, in response to the passage of the proposed amendment are unknown.
- Some state programs may be affected by differences in the number of live births in the state. With
  respect to the education system and health and human services, if the 15-week prohibition is
  upheld by the Florida Supreme Court, regardless of whether the 6-week prohibition goes into
  effect, it is probable that the state will experience cost savings because of the proposed
  amendment. Alternatively, if the 15-week prohibition is not upheld, there would be no savings as
  the baseline policy would be essentially equivalent to the proposed amendment.
- At least one government program may be affected by the proposed amendment's requirement that no law shall prohibit, penalize, delay, or restrict abortion. If the 15-week prohibition is upheld, regardless of whether the 6-week prohibition goes into effect, it is probable that there will be cost savings to the criminal justice system as certain criminal penalties are invalidated. Alternatively, if the 15-week prohibition is not upheld, there would be no savings within the criminal justice system as the baseline policy would be essentially equivalent to the proposed amendment.

• With respect to state and local revenues, the baseline for the analysis is uncertain. While increased travel to the state would be expected to result in higher sales tax collections, this result, if it occurred, would not be a direct effect of the proposed amendment.

#### SUBSTANTIVE ANALYSIS A. Proposed Amendment

#### **Ballot Title:**

Amendment to Limit Government Interference with Abortion

#### **Ballot Summary:**

No law shall prohibit, penalize, delay, or restrict abortion before viability or when necessary to protect the patient's health, as determined by the patient's healthcare provider. This amendment does not change the Legislature's constitutional authority to require notification to a parent or guardian before a minor has an abortion.

#### Article and Section Being Created or Amended:

Creates - Article 1, New Section

#### Full Text of the Proposed Amendment:

New Section, Amendment to Limit Government Interference with Abortion

<u>Limiting government interference with abortion.— Except as provided in Article X, Section 22, no law</u> shall prohibit, penalize, delay, or restrict abortion before viability or when necessary to protect the patient's health, as determined by the patient's healthcare provider.

#### B. Effective Date

Article XI, Section 5(e), Florida Constitution, states: "Unless otherwise specifically provided for elsewhere in this constitution, if the proposed amendment or revision is approved by vote of at least sixty percent of the electors voting on the measure, it shall be effective as an amendment to or revision of the constitution of the state on the first Tuesday after the first Monday in January following the election, or on such other date as may be specified in the amendment or revision."

Assuming the initiative is on the ballot in 2024, the effective date would be January 7, 2025.

#### C. Formal Communications to and from the Sponsor, Proponents, and Opponents

The Sponsor, Floridians Protecting Freedom, Inc., designated four representatives to speak on its behalf at meetings held by the Financial Impact Estimating Conference (FIEC): Kara Gross, Sara Latshaw, Pamela Burch Fort, and Michelle Morton.

#### D. Input Received from the Sponsor, Proponents, Opponents, and Interested Parties

The FIEC allows any proponent, opponent, or interested party to present or provide the conference with materials to consider. The FIEC received input from a designated representative from the Sponsor, both in writing and orally at the first workshop. Follow-up information was submitted by the Sponsor after each of the first two meetings for the FIEC's review and consideration.

In addition, a representative from an opponent, Susan B. Anthony Pro-Life America, presented to the FIEC and submitted written comments. Follow-up information was also submitted. In addition, materials were received from a proponent of the amendment, the Institute for Women's Policy Research, and one opponent of the amendment, The Heritage Foundation.

The FIEC requested and received input and/or materials for staff analysis from the following state agencies: the Agency for Health Care Administration (AHCA), the Department of Children and Families, the Department of Corrections, and the Department of Management Services. A representative from AHCA's Division of Health Care Policy & Oversight also submitted materials and presented to the FIEC on two occasions.

Representatives for both the Florida League of Cities and the Florida Association of Counties were contacted, but no response was received from either organization.

Documentation of all written comments and materials received by the FIEC can be found in the EDR Notebook on the website at: <u>http://edr.state.fl.us/Content/constitutional-amendments/2024Ballot/LimitGovernmentInterferencewithAbortionNotebook.pdf</u>

In addition, the public meetings were recorded and archived by The Florida Channel. These recordings may be viewed at: <u>https://thefloridachannel.org</u>.

#### E. Background (Summary of Current Law)

In 2022, the Legislature passed HB 5 (ch. 2022-69, L.O.F.) prohibiting a physician from performing an abortion if the physician determines the gestational age of the fetus is more than 15 weeks.<sup>1</sup> The bill became law and maintains medical exceptions<sup>2</sup> to the prohibitions that were in effect under prior law while creating a new exception for fatal fetal abnormalities.<sup>3,4</sup> Shortly before the law was to take effect on July 1, 2022, various abortion providers filed a legal challenge to the 15-week prohibition. The case is currently pending before the Florida Supreme Court in *Planned Parenthood of Southwest and Central Florida v. State of Florida*.<sup>5</sup> The law is not enjoined and remains in effect throughout the duration of the pending litigation.

In 2023, the Legislature passed SB 300 (ch. 2023-21, L.O.F.) prohibiting abortions if the gestational age of the fetus is more than 6 weeks. The bill retains the medical and fatal fetal abnormality exceptions and adds exceptions for rape, incest, or human trafficking if the gestational age of the fetus is less than 15 weeks and

<sup>&</sup>lt;sup>1</sup> 15 weeks is calculated based upon the first day of the woman's last menstrual period.

<sup>&</sup>lt;sup>2</sup> The medical exception applies if two physicians, or one physician in the case of an emergency, certify in writing that, in reasonable medical judgment, the termination of the pregnancy is necessary to save the pregnant woman's life or avert a serious risk of substantial and irreversible physical impairment of a major bodily function of the pregnant woman other than a psychological condition.

<sup>&</sup>lt;sup>3</sup> A "fatal fetal abnormality" is a terminal condition that, in reasonable medical judgment, regardless of the provision of life-saving medical treatment, is incompatible with life outside the womb and will result in death upon birth or imminently thereafter.

<sup>&</sup>lt;sup>4</sup> Section 390.0111, F.S.

<sup>&</sup>lt;sup>5</sup> The Florida Supreme Court heard oral arguments on September 8, 2023, but to date has not rendered an opinion in this matter.

the pregnant woman provides specified documentation. However, the provisions of SB 300 only take effect if specified events occur that change Florida's jurisprudence on the privacy clause in the state constitution, which include:

- The Florida Supreme Court:
  - Recedes from its decision in *In Re T.W.*<sup>6</sup> or its progeny; or
  - Determines that the Florida Constitution's privacy provision does not include abortion; or
  - Rules in favor of the state in the current case challenging the 15-week abortion prohibition (*Planned Parenthood of Southwest and Central Florida v. State of Florida*).

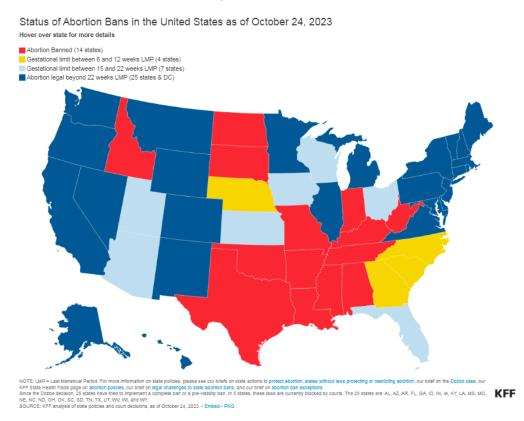
or

• Florida voters adopt a state constitutional amendment clarifying that the right to privacy does not include abortion.

To date, none of these events have occurred, and the provisions of HB 5 remain in effect.

Below is a map showing the status of abortion bans in the United States as of October 24, 2023. This map was extracted from the KFF website on that date and can be found at <u>https://www.kff.org/womens-health-policy/dashboard/abortion-in-the-u-s-dashboard/#state<sup>7</sup></u>.

As the map displays, Florida was one of seven states that had an abortion ban with a gestational limit between 15 and 22 week LMP (last menstrual period).



<sup>&</sup>lt;sup>6</sup> The Florida Supreme Court held in *In re T.W.* that the express right to privacy contained within Article I, s. 23 of the Florida Constitution "is clearly implicated in a woman's decision whether or not to continue her pregnancy".

<sup>&</sup>lt;sup>7</sup> Formally known as the Kaiser Family Foundation.

#### F. Discussion of Impact of Proposed Amendment

#### Potential Conflicts with Current Statutes

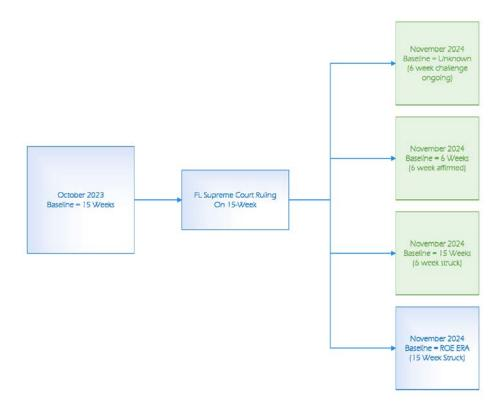
The proposed constitutional amendment would supersede many provisions in Chapter 390, F.S., which are directly related to abortion procedures.

#### Potential Impact of the Amendment

At the time this analysis was prepared, the 15-week prohibition was in effect. Relative to the 15-week prohibition, the proposed constitutional amendment has the potential to affect the state's costs, primarily through savings. Likewise, the state's revenues may be affected.

The major programs and revenues are described in the remainder of this document; however, to calculate the proposed constitutional amendment's financial impacts, the appropriate baseline for measurement must first be determined. This baseline represents the status quo or pre-change condition. The difference estimated to result from the proposed change (positive or negative) is then determined by measuring the post-change condition against the baseline. An increased cost would be expected to increase or a savings would be expected to decrease the state's budget in the future, while an increase in tax or fee collections would be expected to increase the state's revenue and the opposite would be expected to decrease it in the future. In the case of the proposed amendment, at the time this analysis was prepared, the appropriate baseline for November 2024 was unclear.

The graphic below illustrates both the uncertainty and complexity of the legal landscape that will be in place when the amendment is on the ballot in November 2024.



This legal uncertainty makes a material difference to the potential financial impacts of the proposed amendment. For example, there is a significant difference in the number of abortions that occur up to and

including 6 weeks and 15 weeks. The table below shows the number of reported abortions in Florida by known week of gestation during different calendar years. The 2020 calendar year uses the most recent published data from CDC, while 2021 and 2022 use unpublished data from the Agency for Health Care Administration. The weeks of gestation starting July 1, 2022 use a revised state definition that is calculated from the first day of the pregnant woman's last menstrual period. Prior to this, the calculation was based on the clinician's estimate.

					202	2	
	2020		202	1	(definitional change)		
Weeks of Gestation	Number	Percent	Number	Percent	Number	Percent	
≤6	55,834	74.6	58,136	72.8	46,011	55.7	
7–9	11,686	15.6	13,436	16.8	24,015	29.1	
10–13	4,768	6.4	5,321	6.7	9,384	11.4	
14–15	1,005	1.3	1,140	1.4	1,859	2.3	
16–17	652	0.9	734	0.9	527	0.6	
18–20	704	0.9	764	1.0	572	0.7	
≥21	219	0.3	286	0.4	213	0.3	
Total abortions reported by							
known gestational age	74,868		79,817		82,581		

Percentages may not add to 100.0 due to rounding.

The number of abortions by weeks of gestation are skewed towards fewer weeks of gestation. For this reason, budgetary or revenue effects that are limited or undetectable at 15 weeks of gestation may be much stronger at 6 weeks of gestation.

#### State and Local Costs:

#### A. <u>Criminal Justice System</u>

Under current law, there are four felonies related to abortion that exist under Chapter 390, F.S. Section 390.0111, F.S., includes a Level 1, 3<sup>rd</sup> degree felony for "any person who willfully performs, or actively participates in, a termination of pregnancy in violation of the requirements of" how pregnancies should be terminated, including when it is permitted to terminate a pregnancy after the gestational age of 15 weeks, and when a partial-birth abortion or experimentation on a fetus is permitted. A Level 4, 2<sup>nd</sup> degree felony is also included for "any person who performs, or actively participates in, a termination of pregnancy in violation of this section or s. 390.01112, F.S., which results in the death of the woman." Additionally, it includes a Level 1, 3<sup>rd</sup> degree felony for a person who violates the requirements that an infant "born alive during or immediately after an attempted abortion" be treated like "any other child born alive in the course of natural birth." Section 390.01112, F.S., states that "no termination of pregnancy shall be performed on any human being if the physician determines that, in reasonable medical judgment, the fetus has achieved viability," with exceptions. Section 390.01114, F.S., includes a Level 1, 3<sup>rd</sup> degree felony for "a pregnancy of a minor without obtaining the required consent" from a parent or legal guardian.

Given the data available from the Florida Department of Corrections, there have been no commitments to prison for any of the felonies described above—either before or after the enactment of the 2022 legislative change to 15 weeks (ch. 2022-69, L.O.F.).<sup>8</sup> It should be noted that the 15-week language just went into effect last year, and given the time it would take from arrest to adjudication, it is likely that

<sup>&</sup>lt;sup>8</sup> The data series from the Florida Department of Corrections begins in 1979.

few, if any, current or future offenders would have moved through the criminal justice system at this point.

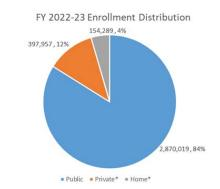
Conclusion: As previously noted, the baseline for the analysis is uncertain. As illustrated in the graphic in Section F of this document, there are scenarios where either a 6-week prohibition or a 15-week prohibition could be in effect in November 2024. In either event, it is probable that there will be cost savings to the criminal justice system. The magnitude of those savings will differ depending on which prohibition (15-week or 6-week) is in effect. Alternatively, if the 15-week prohibition is not upheld, there would be no savings within the criminal justice system as the baseline policy would be essentially equivalent to the proposed amendment. Without knowing these answers, the impact is indeterminate.

#### B. Education Services

Florida resident births directly influence the state's future preschool and school age populations. The initial effects of policies that impact birth rates may be seen in the school system beginning three to four years following the change. The first educational setting that could experience differences would be Florida's Exceptional Student Education programs, including public schools and the Family Empowerment Scholarship Program for Students with Unique Abilities. In 2022-23, these two programs for three and four year olds with additional needs for learning support served roughly 15 percent of this age group. The next program preschoolers can participate in is Florida's universal Voluntary Prekindergarten Program (VPK), which serves 65.7 percent of four year olds.

The full-effect of policies that influence birth rates and their interactions with Florida's schools would begin five to six years following the policy change, once students reach the age of compulsory education. Florida's school choice landscape would result in the effects of the policies being felt across public, private, and home education settings beginning in Kindergarten. Once students are eligible for Kindergarten, impacts are cumulative – stretching across 13 grades from Kindergarten to 12th grade. After 18 years of policy change, all 15 years of education across three settings (public, private, and home), two key scholarship programs (Family Empowerment Scholarship and Florida Tax Credit Scholarship programs) and five major funding programs (Florida Education Finance Program, VPK within the General Appropriations Act, Florida Tax Credit Scholarship Program, Hope Scholarship Program, and Sales Tax Credit Scholarship Program) would ultimately feel the full effect of policies influencing birth rates.

In FY 2023-24, the typical VPK cost is \$2,839 per student. As of July 2023, the FY 2023-24 statewide funds per unweighted PreK-12 FTE was \$8,668, with average scholarship amounts ranging from \$7,800 for a private school scholarship to \$10,900 for a unique abilities scholarship. Further, costs across the public school setting and scholarship programs depend on the grade, level of needs, and residence of each student.



\*Private and Home education settings include FES and FTC scholarship students

FY 2022	-23 through FY	2028-29 Unw	eighted FTE a	nd Scholarshi	p Forecast		
	FY 2022-23	FY 2023-24	FY 2024-25	FY 2025-26	FY 2026-27	FY 2027-28	FY 2028-29
	SE*	Forecast	Forecast	Forecast	Forecast	Forecast	Forecast
	4/14/2023	8/7/2023	8/7/2023	8/7/2023	8/7/2023	8/7/2023	8/7/2023
Total PreK-12 FEFP FTE (Excl. Scholarships)	2,832,246	2,867,520	2,871,840	2,872,278	2,861,645	2,862,123	2,865,229
Family Empowerment Scholarship (FES)	155,183	219,790	274, 265	324,878	364,761	402, 109	437,073
FES-Education Opportunity (EO)	87,402	126,433	156, 128	181,194	195,326	206,443	214, 744
FES-Unique Ability (UA)	67,781	93,357	118, 137	143,684	169,435	195,666	222, 329
Florida Tax Credit Scholarship (FTC)	94,518	134,891	114,576	101,721	100,377	99,111	97,840
	* FY 2022-23 SE scholarship pay	= recalibrated su ment data	rvey 3 (February	2023) data exclu	ding scholarship	FTE, with a djust	ments to reflect

Conclusion: As previously noted, the baseline for the analysis is uncertain. As illustrated in the graphic in Section F of this document, there are scenarios where either a 6-week prohibition or a 15-week prohibition could be in effect in November 2024. In either event, it is probable that there will be cost savings to education services. The magnitude of those savings will differ depending on which prohibition (15-week or 6-week) is in effect. Alternatively, if the 15-week prohibition is not upheld, there would be no savings within education services as the baseline policy would be essentially equivalent to the proposed amendment. Without knowing these answers, the impact is indeterminate.

#### C. Health and Human Services

Florida offers a wide range of social services to support residents with medical, food, and cash assistance that are partially dependent on Florida's population and birth rate. While there are programs that are purely federally funded, many programs use a mix of state and federal funding. An example of the latter is the Medicaid program that provides medical assistance to individuals and families to cover or assist in the cost of services that are medically necessary. Another example is the Temporary Cash Assistance program that provides financial assistance to pregnant women in their third trimester and families with dependent children to assist in the payment of rent, utilities and other household expenses. As many of these programs serve children as well as new or expecting mothers, any changes in Florida resident births affect the number of people potentially eligible for these various social services for both the birthed and the birthing.

For children in Florida needing medical assistance, the state offers Medicaid and Kidcare (Title XXI Children's Health Program—CHIP). Children from birth until their first birthday are eligible for Medicaid if the household income is below 200 percent of the Federal Poverty Level (FPL). After their first birthday, the household income threshold drops to 133 percent of the FPL. Those children remain Medicaid eligible up until their nineteenth birthday (there are special programs for 19 and 20 years old based on a fixed income dollar amount). If household income is above 133 percent but below 300 percent of the FPL, children are eligible for Medikids Title XXI. If household income is above 300 percent, children are eligible for Medikids Full Pay. Eligibility for both Medikids programs covers children until their fifth birthday. From ages 5 to 18 years old, under the same FPL thresholds, children are eligible for Florida Healthy Kids Title XXI or Full Pay. Children in income eligible households with special healthcare needs that require extensive preventive and ongoing care are eligible for the Children's Medical Services health plan (CMS).

Florida Medicaid and CHIP Income Requirements (Children)				
Medicaid				
Children Under Age 1	200% FPL			
Children ages 1 through 18	133% FPL			
Parents, Caretakers, Children ages 19-20	Fixed dollar amount			
Children's Health Insurance Program (CHIP)				
Medikids (Ages 1-4)				
Title XXI	133% up to 300%			
Full Pay	300%			
Florida Healthy Kids (Ages 5-18)				
Title XXI	133% up to 300%			
Full Pay	300%			
CMS	133% up to 300%			

With coverage beginning as early as birth, the effects of any changes to the birth rate can be cumulative and varying. Medicaid covers almost one-half of the births (45.47 percent CY 2021) in the state. They maintain that coverage until their first birthday is reached and their eligibility is reassessed. Many remain on Medicaid, move to a CHIP program, or are able to find health insurance elsewhere. As of August 2023, 47.4 percent (2,490,633) of the 5.3 million Medicaid enrollees were under the age of 18 with ages from 0 to five years making up approximately 33 percent of the total under 18. CHIP covers a further 138,293 children under the age of 18 with Medikids covering 12,281, Healthy Kids covering 118,281 and CMS covering 7,731. It should also be noted that the federal Public Health Emergency (PHE) significantly affected enrollment leading into this period. The tables below show current enrollment as of August 2023 and December 2019, the month before the PHE retroactively went into effect (the PHE began in March 2020 but continuous enrollment was retroactive to January 1, 2020).

	Florida Medicaid Enrollment by Age Group and Date							
8/31/2023 12/31/2019								
Group	Enrolled	% of Total	Enrolled	% of Total				
Ages 0-5	827,024	15.7%	769,120	19.9%				
Ages 6 -10	661,289	12.6%	543,814	14.1%				
Ages 11-18	1,002,320	19.1%	770,549	19.9%				
Total 0-18	2,490,633	47.4%	2,083,483	53.9%				
Total	5,254,460	100.0%	3,868,723	100.0%				

Florida Children's H	Florida Children's Health Insurance Program (CHIP) Enrollment by Age Group and Date								
	ΜΚ ΧΧΙ	MK Full Pay	HK XXI	HK Full pay	CMS				
		g	9/30/2023						
Ages 1-5	9,014	3,267	-	-	574				
Ages 6-10	-	-	28,709	8,540	2,458				
Ages 11-18	-	-	67,614	13,418	4,699				
		1	2/31/2019						
Ages 1-5	31,830	8,847	-	-	1,196				
Ages 6-10	-	-	63,334	6,939	4,102				
Ages 11-18	-	-	129,784	9,614	8,227				

While children under the age of 18 make up almost one-half of the Medicaid enrollees, they account for approximately a quarter of the total Medicaid expenditure. In SFY 2021-22, children were 49.06 percent of enrollees and 24.5 percent of expenditures. The 2023 Rate Year (October 2022 – September 2023) statewide average MMA capitation rate for a child between the age of one month and eleven months without a serious mental illness (SMI) was \$274.25 per month (\$3,291.00 per year). For a similar child between a year and 13 years old, that rate was \$134.86 per month (\$1,618.32 per year). There are

circumstances where the expenditure on a child is higher than these statewide averages. Children on the CMS plan typically have higher per person per month expenditures, but they account for a small portion of the total children on Medicaid.

As mentioned above, Medicaid covers a significant number of the births in Florida (see table below). There is also pre- and postnatal public assistance for the mothers. Medical assistance for pregnant women is available through various Medicaid programs. A pregnant woman who is eligible for regular Medicaid (income below 185 percent FPL) for at least one month, including a retroactive month, is eligible to receive Medicaid throughout her pregnancy and until the end of the 12th month after the birth (postpartum period). The family planning waiver program covers family planning services to eligible women, ages 14 through 55. Services are provided up to 24 months. Eligibility is limited to women with family incomes at or below 191 percent of the FPL who have lost or are losing Florida Medicaid State Plan eligibility and are not otherwise eligible for Medicaid, Children's Health Insurance Program, or health insurance coverage that provides family planning services.

Recipients losing SOBRA (pregnancy Medicaid) eligibility will have passive enrollment during the first 12 months of losing Medicaid. Non-SOBRA women have to actively apply for the first year of benefits at their local county health departments. All women enrolled in the family planning waiver have active redetermination of eligibility through their local county health departments after 12 months of family planning waiver eligibility. In order to receive the second year of benefits, recipients must reapply at their local county health departments.

As of August 2023, there were 333,510 individuals receiving Medicaid or the Family Planning waiver to assist with the pregnancies. Of the total, 150,546 receive Pregnant Women Medicaid and 182,964 utilize the Family Planning Waiver.

Florida Births Covered by Medicaid, Percent of Total births						
СҮ	Medicaid	Total	Rate			
2017	109,225	223,579	48.85%			
2018	106,695	221,508	48.17%			
2019	102,636	220,010	46.65%			
2020	98,018	209,645	46.75%			
2021	98,297	216,189	45.47%			

Pregnant Women and Family Planning Enrollment by Program and Date							
		SOBRA					
	SOBRA	PREGNANT					
	PREGNANT	WOMEN OVER	Family				
	WOMEN UP TO	100% OF FPL UP	Planning				
	100% FPL	TO 185% OF FPL	Waiver	Total			
8/31/2023	114,432	36,043	182,964	333,439			
% of Total	34.32%	10.81%	54.87%	100.00%			
12/31/2019	67,810	19,124	69,250	156,184			
% of Total	43.42%	12.24%	44.34%	100.00%			

The Temporary Assistance for Needy Families – Temporary Cash Assistance (TCA) program provides cash assistance to families with children under the age of 18 or under age 19 if full time secondary (high school) school students. The program helps families become self-supporting while allowing children to remain in their own homes. Pregnant women may also receive TCA, either in the third trimester of pregnancy if unable to work, or in the 9th month of pregnancy. Eligibility for the TCA program is similar

to Medicaid eligibility with a few other technical requirements. Gross income must be less than 185 percent of the FPL and countable income cannot be higher than the payment standard for the family size. Individuals get a \$90 deduction from their gross earned income. Some people must participate in work activities unless they meet an exemption. Regional Workforce Boards provide work activities and services needed to get or keep a job. Individuals who receive TCA are eligible for Medicaid. Individuals who are eligible for TCA, but choose not to receive it, may still be eligible for Medicaid. Florida law creates four categories of families who may be eligible for TCA. While many of the basic eligibility requirements apply to all of these categories, there are some distinctions between the categories in terms of requirements and restrictions:

- Child-Only Families: These families include situations where the child is living with a relative or situations where a custodial parent is not eligible to be included in the eligibility group.
- Relative Caregiver Program: A specialized program for child-only families where the child has been adjudicated dependent due to abuse or neglect and has been placed with a grandparent or other relative by the court. These relatives are eligible for a payment that is higher than the typical child-only payment, but less than the payment for licensed foster care
- Single-Family Parents with Children: Parents with children can receive cash assistance for the parent and the children.
- Two-Parent Families with Children: Are eligible on the same basis as single-parent families except the work requirement for two-parent families includes a higher number of hours of participation per week (35 hours or 55 hours if childcare is subsidized) than required for single-parent families (30 hours).

In FY 2022-23, these four programs assisted 67,224 individuals (in FY 2019-20 that number was 61,260). Both the Child-Only Families and Relative Caregiver programs have experienced steady declines in terms of cases and persons served. The other two programs have seen increases over the last few fiscal years that are mostly driven by increased activity among non-citizens seeking assistance.

Temporary Cash Assistance by Program and Date							
Programs	FY 2022-23	FY 2019-20					
Child Only Cases	13,840	19,191					
Relative Caregiver	9,495	16,461					
Single-Family Parents with Children	21,613	22,884					
Unemployed Two-Parent Families with Children Parent	22,276	2,723					
Total	67,224	61,260					

Looking at the age groups served by the TCA programs, ages six and over represent the majority of those receiving assistance (approximately 70 percent). Children from birth to 5 years old make up a smaller proportion of TCA recipients, but are usually also receiving other forms of public assistance as well. While these individuals are treated separately from Medicaid, they are included in the total caseload counts reported each month.

Temporary Cash Assistance by Age and Date						
	9/30/2023		12/31/2019			
	Eligible	%total	Eligible	%total		
Age 0 to 5	12,795	29%	16,014	32%		
Age 6 to 12	18,755	42%	21,137	42%		
Age 13 to 17	13,209	30%	12,989	26%		
Total	44,759	100%	50,140	100%		

Finally, the foster care system in Florida serves children from birth until their 18<sup>th</sup> birthday. There are specialty programs to extend foster care services to those older than eighteen, but the majority of those receiving these services are seventeen or younger. In 2022, 24,245 children (aged 0-17) received foster care services. These services are federally funded through Title IV of the Social Security Act with matching state funds (similar to Medicaid and CHIP). Title IV-E provides federal funding to help provide foster care, independent living services, adoption assistance, and guardianship assistance. Like all states that receive Title IV-E funds for foster care, independent living services, adoption assistance, and guardianship assistance, Florida must follow a Title IV-E State Plan.

Conclusion: As previously noted, the baseline for the analysis is uncertain. As illustrated in the graphic in Section F of this document, there are scenarios where either a 6-week prohibition or a 15-week prohibition could be in effect in November 2024. In either event, it is probable that there will be cost savings to health and human services. The magnitude of those savings will differ depending on which prohibition (15-week or 6-week) is in effect. Alternatively, if the 15-week prohibition is not upheld, there would be no savings within health and human services as the baseline policy would be essentially equivalent to the proposed amendment. Without knowing these answers, the impact is indeterminate.

#### D. Federal and State Funds for Abortion

First passed in 1976, the Hyde Amendment refers to annual funding restrictions that Congress has regularly included in the annual appropriations acts for the Departments of Labor, Health and Human Services, Education, and related agencies.

The most recently enacted version of the Hyde Amendment (P.L. 117-103. Div. H, §§ 506–507), applicable for federal fiscal year 2022, prohibits covered funds to be expended for any abortion or to provide health benefits coverage that includes abortion. This restriction, however, does not apply to abortions of pregnancies that are the result of rape or incest ("rape or incest exception"), or where a woman would be in danger of death if an abortion were not performed ("life-saving exception").

As a statutory provision included in annual appropriations acts, Congress can modify, and has modified, the Hyde Amendment's scope over the years, both as to the parameters of exceptions and the sources of funding subject to this restriction.

The Hyde Amendment would continue to restrict the use of federal Medicaid funds even with the adoption of the proposed Florida constitutional amendment. While some states have elected to provide coverage for abortions that are not medically necessary, these states do so through the use of state funds, not federal funds that are restricted by the Hyde Amendment.

In Florida, the issue of whether there is a state coverage obligation under the current privacy clause of the Florida Constitution was previously litigated - see, *Renee B. v. Florida Agency for Health Care* 

Administration, 790 So. 2d 1036 (Fla. 2001). The Florida Supreme Court held that the Legislature's choice not to fund abortions with state funds did not violate the right to privacy in the Florida Constitution, specifically noting: "[t]here is a big difference between a government making a decision not to fund the exercise of a constitutional right and doing something affirmatively to prohibit, restrict, or interfere with it" (quoting, *Renee B.*, No. 97–3983 (Fla.2d Cir.Ct. Oct. 9, 1998)).

Conclusion: Under current law, the state does not have an obligation to pay for abortions. The proposed constitutional amendment does not expressly create a new obligation for the state to pay for abortions. The Florida Legislature has made no changes to its policies regarding state abortion funding under either the 15-week or 6-week prohibitions. Future legislative changes, if any, in response to the passage of the proposed amendment are unknown.

#### State and Local Revenues:

#### Revenue Impact from Out-of-State Abortions Occurring in Florida

In the post-Roe landscape, where many states have enacted stricter regulations on abortion, many people seeking an abortion are traveling across state lines to get the medical care they want. In 2020, approximately 9 percent of all abortions in the United States were obtained by individuals traveling across state lines.<sup>9</sup> This percentage has increased dramatically. For example, in Illinois, where abortion laws are not restrictive, one abortion clinic reported a 700 percent increase in out-of-state abortions in the 11 months after Roe vs Wade was overturned.<sup>10</sup> Illinois has seen a 28 percent increase in abortions from April 2022 to August 2022 for the entire state.<sup>11</sup> This documented increase in abortion travel has been witnessed in several states, including Colorado, Kansas, and New Mexico.

Geographically, the most restrictive region in the United States is the Southeast. A 2022 study of the estimated travel time to the nearest abortion clinic found Texas, Louisiana, Mississippi, Alabama, and Arkansas to have the longest travel times to the nearest abortion clinic that did post-6 week abortions.<sup>12</sup> For example, the study estimated that the nearest abortion clinic to a Louisiana resident was a 9.61 hour drive.<sup>13</sup> With its 15-week threshold, Florida could be a destination for abortion travel since it is located within the Southeast region. To the extent that atypical travel to Florida has occurred or will occur, it generates additional sales tax collections.

In 2022, Florida reported 82,581 abortions.<sup>14</sup> Of those 82,581 abortions, 6,726 were related to out-of-state individuals.<sup>15</sup> When compared to 2021, total abortions increased by 3 percent, but out-of-state abortions increased by 38 percent. While this signals that more individuals are traveling to Florida for abortions, the total level of out-of-state abortions remains low. In comparison, Florida's total visitors in 2022 reached approximately 137.6 million.<sup>16</sup>

<sup>&</sup>lt;sup>9</sup> <u>https://www.guttmacher.org/article/2022/07/even-roe-was-overturned-nearly-one-10-people-obtaining-abortion-traveled-across</u>

<sup>&</sup>lt;sup>10</sup> https://www.plannedparenthood.org/reproductive-health-services-planned-parenthood-st-louis-region/press-releases/postdobbs-planned-parenthood-sees-700-increase-in-abortion-patients-traveling-to-illinois-from-outside-the-bi-state-region-for-care

<sup>&</sup>lt;sup>11</sup> <u>https://ci3.uchicago.edu/il-abortion-stats/</u>

 <sup>&</sup>lt;sup>12</sup> Rader, Benjamin, "Estimated Travel Time and Spatial Access to Abortion Facilities in the US Before and After the *Dobbs v Jackson Women's Health* Decision" Published: November 1, 2022. Journal of American Medical Association.
 <sup>13</sup> Ihid.

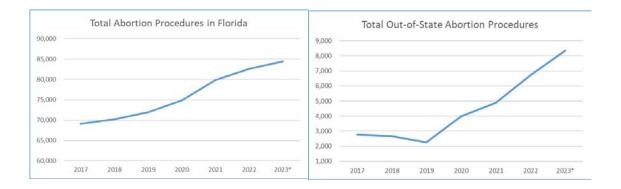
<sup>&</sup>lt;sup>14</sup> <u>https://ahca.myflorida.com/health-care-policy-and-oversight/bureau-of-central-services/frequently-requested- data</u>

<sup>&</sup>lt;sup>15</sup> Ibid.

<sup>&</sup>lt;sup>16</sup> <u>https://www.visitflorida.org/resources/research/research-faq/</u>

For 2023, only nine months of data are currently available. To project the 2023 annual number, the growth rate between 2023Q1-Q3 and 2022Q1-Q3 was used to grow the 2022Q4 level, producing an estimate for 2023Q4. This estimate was then added to the data for the current year. The results indicate a small increase in total abortions (2 percent growth) and a significant increase in out-of-state abortions (24 percent growth). Charts and graphs of Florida's abortion data can be found below.

Florida Abortion Statistics						
Year	Total	Growth	Out-of-State	Growth		
2017	69,102	-	2,771	-		
2018	70,239	2%	2,654	-4%		
2019	71,914	2%	2,256	-15%		
2020	74,868	4%	3,988	77%		
2021	79,817	7%	4,873	22%		
2022	82,581	3%	6,726	38%		
2023*	84,263	2%	8,351	24%		
* 2023 Data is a forecast based-on the first 9 months of data and ar estimate of Q4 data.						



The data from Florida is inconclusive. While the state has seen an increase in out-of-state abortions since Roe vs Wade was overturned, Florida also saw a significant increase in out-of-state abortions prior to that decision. It is not clear that the current increase is related to Florida's position (legally and geographically) relative to the other states in the Southeast.

Conclusion: As previously noted, the baseline for the analysis is uncertain. While atypical travel to the state would be expected to result in higher sales tax collections, this result would not be a direct effect of the proposed amendment.