			Sentenced
	Contonood	Total Inii	Felons as
Month	Sentenced Felons in Jails	Total Jail Population	Percent of Jail Population
Month			
Jan 94	6,066	33,935	17.9%
Feb 94	5,915	35,143	16.8%
Mar 94	6,365	36,017	17.7%
Apr 94	6,641	36,671	18.1%
May 94 Jun 94	6,938 6,929	37,251 37,829	18.6% 18.3%
Jul 94	6,853	38,040	18.0%
Aug 94	6,666	38,458	17.3%
Sep 94	6,839	39,435	17.3%
Oct 94	6,930	39,435	17.6%
Nov 94	6,985	39,429	17.7%
Dec 94	6,969	37,998	18.3%
Jan 95	6,791	38,119	17.8%
Feb 95	7,021	39,301	17.9%
Mar 95	7,229	39,700	18.2%
Apr 95	7,411	40,149	18.5%
May 95	7,551	40,711	18.5%
Jun 95	7,515	41,130	18.3%
Jul 95	7,533	41,891	18.0%
Aug 95	8,455	42,482	19.9%
Sep 95	7,751	42,230	18.4%
Oct 95	7,786	42,144	18.5%
Nov 95	7,798	41,530	18.8%
Dec 95	7,715	39,790	19.4%
Jan 96	6,416	36,226	17.7%
Feb 96	7,619	41,336	18.4%
Mar 96	7,920	41,992	18.9%
Apr 96	8,163	42,173	19.4%
May 96	7,332	37,925	19.3%
Jun 96	8,648	43,268	20.0%
Jul 96	7,500	40,942	18.3%
Aug 96	7,980	43,449	18.4%
Sep 96	8,493	45,342	18.7%
Oct 96	8,488	44,097	19.2%
Nov 96	8,890	44,751	19.9%
Dec 96	6,411	34,044	18.8%
Jan 97	8,245	43,689	18.9%
Feb 97	8,514	45,382	18.8%
Mar 97	8,678	44,535	19.5%
Apr 97	9,163	45,663	20.1%
May 97	9,239	46,192	20.0%
Jun 97	9,078	46,017	19.7%

			Sentenced Felons as
Month	Sentenced Felons in Jails	Total Jail Population	Percent of Jail Population
Jul 97	8,036	40,531	19.8%
Aug 97	9,650	48,684	19.8%
Sep 97	9,783	49,267	19.9%
Oct 97	9,311	46,558	20.0%
Nov 97	9,417	46,721	20.2%
Dec 97	8,800	45,441	19.4%
Jan 98	8,409	44,954	18.7%
Feb 98	8,857	45,690	19.4%
Mar 98	9,376	48,499	19.3%
Apr 98	9,003	44,542	20.2%
May 98	10,055	50,234	20.0%
Jun 98	10,046	49,495	20.3%
Jul 98	9,988	50,211	19.9%
Aug 98	10,052	51,170	19.6%
Sep 98	10,141	52,706	19.2%
Oct 98	10,544	54,112	19.5%
Nov 98	10,202	46,691	21.9%
Dec 98	10,830	51,215	21.1%
Jan 99	8,880	46,138	19.2%
Feb 99	9,998	50,111	20.0%
Mar 99	10,083	49,348	20.4%
Apr 99	9,725	48,597	20.0%
May 99	9,720	48,860	19.9%
Jun 99	9,849	48,088	20.5%
Jul 99	8,950	46,486	19.3%
Aug 99	8,933	47,521	18.8%
Sep 99	9,192	47,493	19.4%
Oct 99	8,529	44,916	19.0%
Nov 99	9,450	45,864	20.6%
Dec 99	8,899	44,169	20.1%
Jan 00	9,203	46,837	19.6%
Feb 00	9,348	46,924	19.9%
Mar 00	9,415	46,637	20.2%
Apr 00	9,396	47,142	19.9%
May 00	9,288	47,166	19.7%
Jun 00	9,476	46,687	20.3%
Jul 00	10,382	51,073	20.3%
Aug 00	10,144	51,169	19.8%
Sep 00	9,922	49,918	19.9%
Oct 00	10,259	51,079	20.1%
Nov 00	9,929	50,108	19.8%
Dec 00	9,430	48,339	19.5%

			Sentenced Felons as
Month	Sentenced Felons in Jails	Total Jail Population	Percent of Jail Population
Jan 01	8,617	45,709	18.9%
Feb 01	8,759	46,116	19.0%
Mar 01	8,540	43,296	19.7%
Apr 01	8,980	45,707	19.6%
May 01	9,404	46,718	20.1%
Jun 01	9,336	46,946	19.9%
Jul 01	9,345	46,996	19.9%
Aug 01	10,170	52,443	19.4%
Sep 01	10,468	53,087	19.7%
Oct 01	10,327	52,751	19.6%
Nov 01	10,334	51,501	20.1%
Dec 01	9,802	50,458	19.4%
Jan 02	9,410	50,603	18.6%
Feb 02	9,919	51,273	19.3%
Mar 02	9,908	51,314	19.3%
Apr 02	9,874	51,813	19.1%
May 02	10,690	53,947	19.8%
Jun 02	10,360	51,969	19.9%
Jul 02	10,631	53,366	19.9%
Aug 02	10,832	54,572	19.8%
Sep 02	11,225	55,536	20.2%
Oct 02	11,458	56,931	20.1%
Nov 02	11,585	55,311	20.9%
Dec 02	11,170	53,561	20.9%
Jan 03	10,214	53,528	19.1%
Feb 03	10,348	52,155	19.8%
Mar 03	10,097	52,261	19.3%
Apr 03	10,612	51,670	20.5%
May 03	10,793	53,058	20.3%
Jun 03	10,779	54,320	19.8%
Jul 03	11,417	57,233	19.9%
Aug 03	11,696	58,557	20.0%
Sep 03	11,923	58,628	20.3%
Oct 03	11,999	58,468	20.5%
Nov 03	11,945	57,335	20.8%
Dec 03	11,185	53,285	21.0%
Jan 04	10,654	53,298	20.0%
Feb 04	11,368	55,248	20.6%
Mar 04	11,118	54,155	20.5%
Apr 04	11,459	55,184	20.8%
May 04	12,203	57,888	21.1%
Jun 04	12,351	58,002	21.3%

Month Felons in Jails Population Population Jul 04 11,841 56,323 21.0% Aug 04 12,050 58,025 20.8% Sep 04 11,117 56,393 19.7% Oct 04 11,204 54,417 20.6% Nov 04 11,792 56,463 20.9% Dec 04 11,390 56,042 20.3% Jan 05 11,506 56,438 20.4% Feb 05 11,198 55,475 20.2% Mar 05 11,143 54,666 20.4% Apr 05 11,871 58,542 20.3% May 05 12,006 59,666 20.1% Jun 05 11,495 59,046 19.5% Jul 05 11,528 60,750 19.0% Aug 05 9,935 53,886 18.4% Sep 05 11,398 59,369 19.2% Oct 05 11,573 60,848 19.0% Nov 05 10,890 56,634 <
Aug 04 12,050 58,025 20.8% Sep 04 11,117 56,393 19.7% Oct 04 11,204 54,417 20.6% Nov 04 11,792 56,463 20.9% Dec 04 11,390 56,042 20.3% Jan 05 11,506 56,438 20.4% Feb 05 11,198 55,475 20.2% Mar 05 11,143 54,666 20.4% Apr 05 11,871 58,542 20.3% May 05 12,006 59,666 20.1% Jun 05 11,495 59,046 19.5% Jul 05 11,528 60,750 19.0% Aug 05 9,935 53,886 18.4% Sep 05 11,398 59,369 19.2% Oct 05 11,573 60,848 19.0% Nov 05 10,890 56,634 19.2% Dec 05 10,044 55,378 18.1% Jan 06 8,749 50,412 17.4% Feb 06 9,306 51,786 18.0% Mar
Sep 04 11,117 56,393 19.7% Oct 04 11,204 54,417 20.6% Nov 04 11,792 56,463 20.9% Dec 04 11,390 56,042 20.3% Jan 05 11,506 56,438 20.4% Feb 05 11,198 55,475 20.2% Mar 05 11,143 54,666 20.4% Apr 05 11,871 58,542 20.3% May 05 12,006 59,666 20.1% Jun 05 11,495 59,046 19.5% Jul 05 11,528 60,750 19.0% Aug 05 9,935 53,886 18.4% Sep 05 11,398 59,369 19.2% Oct 05 11,573 60,848 19.0% Nov 05 10,890 56,634 19.2% Dec 05 10,044 55,378 18.1% Jan 06 8,749 50,412 17.4% Feb 06 9,306 51,786 18.0% <
Oct 04 11,204 54,417 20.6% Nov 04 11,792 56,463 20.9% Dec 04 11,390 56,042 20.3% Jan 05 11,506 56,438 20.4% Feb 05 11,198 55,475 20.2% Mar 05 11,143 54,666 20.4% Apr 05 11,871 58,542 20.3% May 05 12,006 59,666 20.1% Jun 05 11,495 59,046 19.5% Jul 05 11,528 60,750 19.0% Aug 05 9,935 53,886 18.4% Sep 05 11,398 59,369 19.2% Oct 05 11,573 60,848 19.0% Nov 05 10,890 56,634 19.2% Dec 05 10,044 55,378 18.1% Jan 06 8,749 50,412 17.4% Feb 06 9,306 51,786 18.0% Mar 06 11,782 63,147 18.7% <
Nov 04 11,792 56,463 20.9% Dec 04 11,390 56,042 20.3% Jan 05 11,506 56,438 20.4% Feb 05 11,198 55,475 20.2% Mar 05 11,143 54,666 20.4% Apr 05 11,871 58,542 20.3% May 05 12,006 59,666 20.1% Jun 05 11,495 59,046 19.5% Jul 05 11,528 60,750 19.0% Aug 05 9,935 53,886 18.4% Sep 05 11,398 59,369 19.2% Oct 05 11,573 60,848 19.0% Nov 05 10,890 56,634 19.2% Dec 05 10,044 55,378 18.1% Jan 06 8,749 50,412 17.4% Feb 06 9,306 51,786 18.0% Mar 06 11,107 57,685 19.3% Apr 06 11,634 61,059 19.1% <
Dec 04 11,390 56,042 20.3% Jan 05 11,506 56,438 20.4% Feb 05 11,198 55,475 20.2% Mar 05 11,143 54,666 20.4% Apr 05 11,871 58,542 20.3% May 05 12,006 59,666 20.1% Jun 05 11,495 59,046 19.5% Jul 05 11,528 60,750 19.0% Aug 05 9,935 53,886 18.4% Sep 05 11,398 59,369 19.2% Oct 05 11,573 60,848 19.0% Nov 05 10,890 56,634 19.2% Dec 05 10,044 55,378 18.1% Jan 06 8,749 50,412 17.4% Feb 06 9,306 51,786 18.0% Mar 06 11,107 57,685 19.3% Apr 06 11,634 61,059 19.1% Jun 06 11,634 61,059 19.1% <
Jan 05 11,506 56,438 20.4% Feb 05 11,198 55,475 20.2% Mar 05 11,143 54,666 20.4% Apr 05 11,871 58,542 20.3% May 05 12,006 59,666 20.1% Jun 05 11,495 59,046 19.5% Jul 05 11,528 60,750 19.0% Aug 05 9,935 53,886 18.4% Sep 05 11,398 59,369 19.2% Oct 05 11,573 60,848 19.0% Nov 05 10,890 56,634 19.2% Dec 05 10,044 55,378 18.1% Jan 06 8,749 50,412 17.4% Feb 06 9,306 51,786 18.0% Mar 06 11,107 57,685 19.3% Apr 06 11,782 63,147 18.7% May 06 11,634 61,059 19.1% Jun 06 11,244 63,481 17.7% <
Feb 05 11,198 55,475 20.2% Mar 05 11,143 54,666 20.4% Apr 05 11,871 58,542 20.3% May 05 12,006 59,666 20.1% Jun 05 11,495 59,046 19.5% Jul 05 11,528 60,750 19.0% Aug 05 9,935 53,886 18.4% Sep 05 11,398 59,369 19.2% Oct 05 11,573 60,848 19.0% Nov 05 10,890 56,634 19.2% Dec 05 10,044 55,378 18.1% Jan 06 8,749 50,412 17.4% Feb 06 9,306 51,786 18.0% Mar 06 11,107 57,685 19.3% Apr 06 11,782 63,147 18.7% May 06 11,634 61,059 19.1% Jun 06 11,244 63,481 17.7% Aug 06 11,100 63,846 17.4% <
Mar 05 11,143 54,666 20.4% Apr 05 11,871 58,542 20.3% May 05 12,006 59,666 20.1% Jun 05 11,495 59,046 19.5% Jul 05 11,528 60,750 19.0% Aug 05 9,935 53,886 18.4% Sep 05 11,398 59,369 19.2% Oct 05 11,573 60,848 19.0% Nov 05 10,890 56,634 19.2% Dec 05 10,044 55,378 18.1% Jan 06 8,749 50,412 17.4% Feb 06 9,306 51,786 18.0% Mar 06 11,107 57,685 19.3% Apr 06 11,782 63,147 18.7% May 06 11,634 61,059 19.1% Jul 06 11,244 63,481 17.7% Aug 06 11,121 61,874 18.0% Aug 06 11,100 63,846 17.4% Sep 06 11,664 65,241 17.9% Oct
Apr 05 11,871 58,542 20.3% May 05 12,006 59,666 20.1% Jun 05 11,495 59,046 19.5% Jul 05 11,528 60,750 19.0% Aug 05 9,935 53,886 18.4% Sep 05 11,398 59,369 19.2% Oct 05 11,573 60,848 19.0% Nov 05 10,890 56,634 19.2% Dec 05 10,044 55,378 18.1% Jan 06 8,749 50,412 17.4% Feb 06 9,306 51,786 18.0% Mar 06 11,107 57,685 19.3% Apr 06 11,782 63,147 18.7% May 06 11,634 61,059 19.1% Jul 06 11,244 63,481 17.7% Jul 06 11,121 61,874 18.0% Sep 06 11,664 65,241 17.9% Oct 06 11,276 63,597 17.7%
May 05 12,006 59,666 20.1% Jun 05 11,495 59,046 19.5% Jul 05 11,528 60,750 19.0% Aug 05 9,935 53,886 18.4% Sep 05 11,398 59,369 19.2% Oct 05 11,573 60,848 19.0% Nov 05 10,890 56,634 19.2% Dec 05 10,044 55,378 18.1% Jan 06 8,749 50,412 17.4% Feb 06 9,306 51,786 18.0% Mar 06 11,107 57,685 19.3% Apr 06 11,782 63,147 18.7% May 06 11,634 61,059 19.1% Jun 06 11,244 63,481 17.7% Jul 06 11,121 61,874 18.0% Aug 06 11,100 63,846 17.4% Sep 06 11,664 65,241 17.9% Oct 06 11,276 63,597 17.7%
Jun 05 11,495 59,046 19.5% Jul 05 11,528 60,750 19.0% Aug 05 9,935 53,886 18.4% Sep 05 11,398 59,369 19.2% Oct 05 11,573 60,848 19.0% Nov 05 10,890 56,634 19.2% Dec 05 10,044 55,378 18.1% Jan 06 8,749 50,412 17.4% Feb 06 9,306 51,786 18.0% Mar 06 11,107 57,685 19.3% Apr 06 11,782 63,147 18.7% May 06 11,634 61,059 19.1% Jun 06 11,244 63,481 17.7% Jul 06 11,121 61,874 18.0% Aug 06 11,100 63,846 17.4% Sep 06 11,664 65,241 17.9% Oct 06 11,276 63,597 17.7%
Jul 05 11,528 60,750 19.0% Aug 05 9,935 53,886 18.4% Sep 05 11,398 59,369 19.2% Oct 05 11,573 60,848 19.0% Nov 05 10,890 56,634 19.2% Dec 05 10,044 55,378 18.1% Jan 06 8,749 50,412 17.4% Feb 06 9,306 51,786 18.0% Mar 06 11,107 57,685 19.3% Apr 06 11,782 63,147 18.7% May 06 11,634 61,059 19.1% Jun 06 11,244 63,481 17.7% Jul 06 11,121 61,874 18.0% Aug 06 11,100 63,846 17.4% Sep 06 11,664 65,241 17.9% Oct 06 11,276 63,597 17.7%
Aug 05 9,935 53,886 18.4% Sep 05 11,398 59,369 19.2% Oct 05 11,573 60,848 19.0% Nov 05 10,890 56,634 19.2% Dec 05 10,044 55,378 18.1% Jan 06 8,749 50,412 17.4% Feb 06 9,306 51,786 18.0% Mar 06 11,107 57,685 19.3% Apr 06 11,782 63,147 18.7% May 06 11,634 61,059 19.1% Jun 06 11,244 63,481 17.7% Jul 06 11,121 61,874 18.0% Aug 06 11,100 63,846 17.4% Sep 06 11,664 65,241 17.9% Oct 06 11,276 63,597 17.7%
Sep 05 11,398 59,369 19.2% Oct 05 11,573 60,848 19.0% Nov 05 10,890 56,634 19.2% Dec 05 10,044 55,378 18.1% Jan 06 8,749 50,412 17.4% Feb 06 9,306 51,786 18.0% Mar 06 11,107 57,685 19.3% Apr 06 11,782 63,147 18.7% May 06 11,634 61,059 19.1% Jun 06 11,244 63,481 17.7% Jul 06 11,121 61,874 18.0% Aug 06 11,100 63,846 17.4% Sep 06 11,664 65,241 17.9% Oct 06 11,276 63,597 17.7%
Oct 05 11,573 60,848 19.0% Nov 05 10,890 56,634 19.2% Dec 05 10,044 55,378 18.1% Jan 06 8,749 50,412 17.4% Feb 06 9,306 51,786 18.0% Mar 06 11,107 57,685 19.3% Apr 06 11,782 63,147 18.7% May 06 11,634 61,059 19.1% Jun 06 11,244 63,481 17.7% Jul 06 11,121 61,874 18.0% Aug 06 11,100 63,846 17.4% Sep 06 11,664 65,241 17.9% Oct 06 11,276 63,597 17.7%
Nov 05 10,890 56,634 19.2% Dec 05 10,044 55,378 18.1% Jan 06 8,749 50,412 17.4% Feb 06 9,306 51,786 18.0% Mar 06 11,107 57,685 19.3% Apr 06 11,782 63,147 18.7% May 06 11,634 61,059 19.1% Jun 06 11,244 63,481 17.7% Jul 06 11,121 61,874 18.0% Aug 06 11,100 63,846 17.4% Sep 06 11,664 65,241 17.9% Oct 06 11,276 63,597 17.7%
Dec 05 10,044 55,378 18.1% Jan 06 8,749 50,412 17.4% Feb 06 9,306 51,786 18.0% Mar 06 11,107 57,685 19.3% Apr 06 11,782 63,147 18.7% May 06 11,634 61,059 19.1% Jun 06 11,244 63,481 17.7% Jul 06 11,121 61,874 18.0% Aug 06 11,100 63,846 17.4% Sep 06 11,664 65,241 17.9% Oct 06 11,276 63,597 17.7%
Jan 06 8,749 50,412 17.4% Feb 06 9,306 51,786 18.0% Mar 06 11,107 57,685 19.3% Apr 06 11,782 63,147 18.7% May 06 11,634 61,059 19.1% Jun 06 11,244 63,481 17.7% Jul 06 11,121 61,874 18.0% Aug 06 11,100 63,846 17.4% Sep 06 11,664 65,241 17.9% Oct 06 11,276 63,597 17.7%
Feb 06 9,306 51,786 18.0% Mar 06 11,107 57,685 19.3% Apr 06 11,782 63,147 18.7% May 06 11,634 61,059 19.1% Jun 06 11,244 63,481 17.7% Jul 06 11,121 61,874 18.0% Aug 06 11,100 63,846 17.4% Sep 06 11,664 65,241 17.9% Oct 06 11,276 63,597 17.7%
Mar 06 11,107 57,685 19.3% Apr 06 11,782 63,147 18.7% May 06 11,634 61,059 19.1% Jun 06 11,244 63,481 17.7% Jul 06 11,121 61,874 18.0% Aug 06 11,100 63,846 17.4% Sep 06 11,664 65,241 17.9% Oct 06 11,276 63,597 17.7%
Apr 06 11,782 63,147 18.7% May 06 11,634 61,059 19.1% Jun 06 11,244 63,481 17.7% Jul 06 11,121 61,874 18.0% Aug 06 11,100 63,846 17.4% Sep 06 11,664 65,241 17.9% Oct 06 11,276 63,597 17.7%
May 06 11,634 61,059 19.1% Jun 06 11,244 63,481 17.7% Jul 06 11,121 61,874 18.0% Aug 06 11,100 63,846 17.4% Sep 06 11,664 65,241 17.9% Oct 06 11,276 63,597 17.7%
Jun 06 11,244 63,481 17.7% Jul 06 11,121 61,874 18.0% Aug 06 11,100 63,846 17.4% Sep 06 11,664 65,241 17.9% Oct 06 11,276 63,597 17.7%
Jul 06 11,121 61,874 18.0% Aug 06 11,100 63,846 17.4% Sep 06 11,664 65,241 17.9% Oct 06 11,276 63,597 17.7%
Aug 06 11,100 63,846 17.4% Sep 06 11,664 65,241 17.9% Oct 06 11,276 63,597 17.7%
Sep 06 11,664 65,241 17.9% Oct 06 11,276 63,597 17.7%
Oct 06 11,276 63,597 17.7%
Nov 06 11,751 63,566 18.5%
Dec 06 10,368 57,200 18.1%
Jan 07 11,020 65,215 16.9%
Feb 07 11,067 63,110 17.5%
Mar 07 11,253 62,405 18.0%
Apr 07 11,521 63,948 18.0%
May 07 11,718 64,581 18.1%
Jun 07 11,219 63,405 17.7%
Jul 07 11,637 65,960 17.6%
Aug 07 11,679 61,514 19.0%
Sep 07 11,909 62,580 19.0%
Oct 07 11,962 64,541 18.5%
Nov 07 11,783 63,348 18.6%
Dec 07 11,209 61,690 18.2%

			Sentenced
	Sentenced	Total Jail	Felons as
Month	Felons in Jails	Population	Percent of Jail Population
		-	
Jan 08	11,024	62,872	17.5%
Feb 08	11,462	63,041	18.2%
Mar 08	11,642	62,726	18.6%
Apr 08	11,724	62,134	18.9%
May 08 Jun 08	12,263	63,986	19.2%
	11,672	62,300	18.7%
Jul 08	11,612	60,800	19.1%
Aug 08	11,038	59,663	18.5%
Sep 08 Oct 08	11,158	60,995	18.3%
Nov 08	11,422 11,125	62,633	18.2% 18.6%
	•	59,815 57,003	
Dec 08	10,376	57,003 59,243	18.2%
Jan 09	10,109	58,243 56,245	17.4%
Feb 09 Mar 09	10,367 10,649	56,215 57,576	18.4%
	10,727	57,576 57,264	18.5%
Apr 09 May 09	11,329	57,264 58,923	18.7% 19.2%
Jun 09	•	•	19.2 %
Jul 09 Jul 09	10,838	56,620 59,614	
	11,298 11,160	60,141	19.0% 18.6%
Aug 09 Sep 09	11,049	57,478	19.2%
Oct 09	11,025	57,478 57,127	19.3%
Nov 09	11,297	56,917	19.8%
Dec 09	11,130	57,085	19.5%
Jan 10	10,253	53,296	19.2%
Feb 10	11,160		
Mar 10	11,200	57,195 56,532	19.5% 19.8%
Apr 10	10,850	57,537	18.9%
Мау 10	9,817	52,798	18.6%
Jun 10	10,567	58,743	18.0%
Jul 10	10,503	56,653	18.5%
Aug 10	10,260	52,762	19.4%
Sep 10	11,154	56,834	19.6%
Oct 10	10,983	55,136	19.9%
Nov 10	10,976	53,982	20.3%
Dec 10	10,371	51,830	20.0%
Jan 11	9,961	51,413	19.4%
Feb 11	10,482	53,539	19.6%
Mar 11	10,591	52,388	20.2%
Apr 11	11,454	53,783	21.3%
May 11	10,840	53,636	21.3%
Jun 11	•		
Juli II	10,530	53,816	19.6%

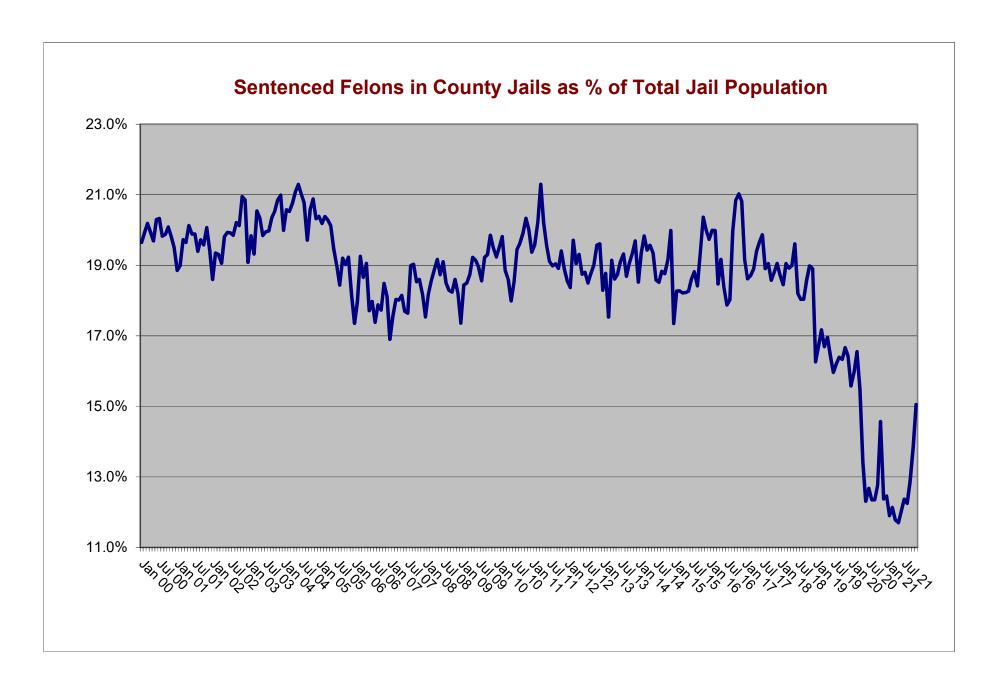
			Sentenced Felons as
Month	Sentenced Felons in Jails	Total Jail Population	Percent of Jail Population
Jul 11	9,350	48,918	19.1%
Aug 11	9,308	49,031	19.0%
Sep 11	9,129	47,949	19.0%
Oct 11	9,937	52,543	18.9%
Nov 11	10,000	51,526	19.4%
Dec 11	10,241	54,188	18.9%
Jan 12	10,292	55,498	18.5%
Feb 12	9,884	53,812	18.4%
Mar 12	9,628	48,853	19.7%
Apr 12	10,459	54,914	19.0%
May 12	10,634	55,075	19.3%
Jun 12	10,261	54,730	18.7%
Jul 12	10,341	55,015	18.8%
Aug 12	9,999	54,061	18.5%
Sep 12	10,562	56,269	18.8%
Oct 12	10,444	54,971	19.0%
Nov 12	9,730	49,707	19.6%
Dec 12	9,899	50,480	19.6%
Jan 13	9,615	52,562	18.3%
Feb 13	9,917	52,831	18.8%
Mar 13	10,025	57,184	17.5%
Apr 13	9,995	52,224	19.1%
May 13	9,606	51,614	18.6%
Jun 13	10,466	55,845	18.7%
Jul 13	10,340	54,114	19.1%
Aug 13	10,413	53,900	19.3%
Sep 13	10,018	53,611	18.7%
Oct 13	10,021	52,571	19.1%
Nov 13	10,075	52,113	19.3%
Dec 13	9,378	47,633	19.7%
Jan 14	9,028	48,737	18.5%
Feb 14	9,092	46,986	19.4%
Mar 14	9,648	48,644	19.8%
Apr 14	9,601	49,406	19.4%
May 14	9,985	51,037	19.6%
Jun 14	9,180	47,448	19.3%
Jul 14	7,918	42,617	18.6%
Aug 14	8,096	43,725	18.5%
Sep 14	9,505	50,488	18.8%
Oct 14	9,465	50,439	18.8%
Nov 14	9,785	51,089	19.2%
Dec 14	9,727	48,673	20.0%

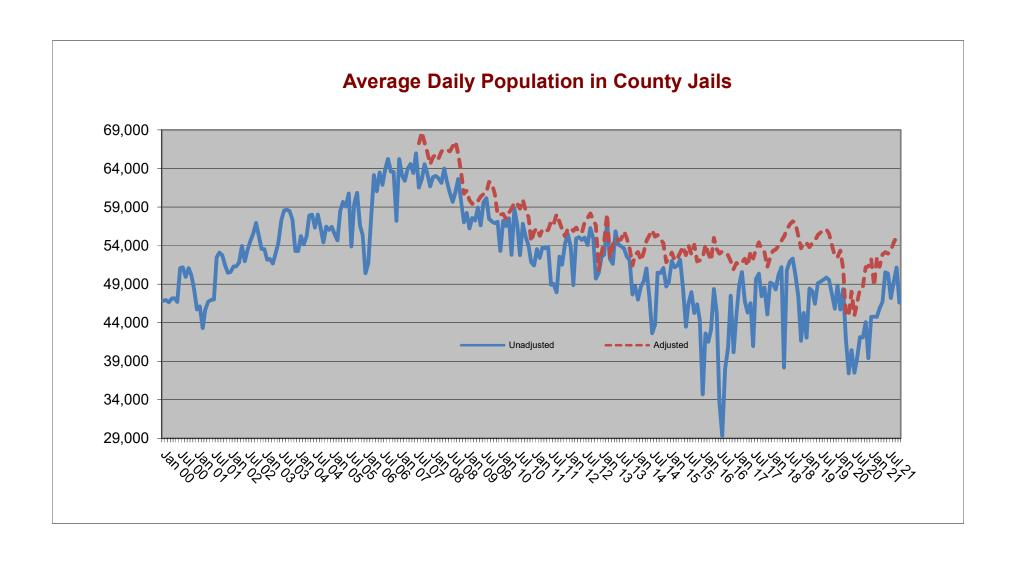
	Sentenced	Total Jail	Sentenced Felons as Percent of Jail
Month	Felons in Jails	Population	Population
Jan 15	8,549	49,285	17.3%
Feb 15	9,502	52,008	18.3%
Mar 15	9,352	51,178	18.3%
Apr 15	9,359	51,385	18.2%
May 15	9,507	52,163	18.2%
Jun 15	8,842	48,416	18.3%
Jul 15	8,087	43,473	18.6%
Aug 15	8,742	46,464	18.8%
Sep 15	8,833	47,961	18.4%
Oct 15	8,766	45,255	19.4%
Nov 15	9,443	46,377	20.4%
Dec 15	8,877	44,380	20.0%
Jan 16	6,848	34,694	19.7%
Feb 16	8,515	42,590	20.0%
Mar 16	8,294	41,504	20.0%
Apr 16	7,960	43,104	18.5%
May 16	9,267	48,352	19.2%
Jun 16	8,302	45,163	18.4%
Jul 16	6,027	33,719	17.9%
Aug 16	5,283	29,314	18.0%
Sep 16	7,588	37,994	20.0%
Oct 16	8,479	40,689	20.8%
Nov 16	9,984	47,494	21.0%
Dec 16	8,358	40,148	20.8%
Jan 17	8,611	44,955	19.2%
Feb 17	9,095	48,852	18.6%
Mar 17	9,458	50,574	18.7%
Apr 17	8,842	46,792	18.9%
May 17	8,788	45,312	19.4%
Jun 17	9,143	46,519	19.7%
Jul 17	8,137	40,956	19.9%
Aug 17	9,393	49,684	18.9%
Sep 17	9,588	50,341	19.0%
Oct 17	8,810	47,423	18.6%
Nov 17	9,124	48,540	18.8%
Dec 17	8,586	45,064	19.1%
Jan 18	9,206	49,190	18.7%
Feb 18	9,042	49,012	18.4%
Mar 18	9,203	48,318	19.0%
Apr 18	9,498	50,209	18.9%
May 18	9,725	51,205	19.0%
Jun 18	7,485	38,171	19.6%

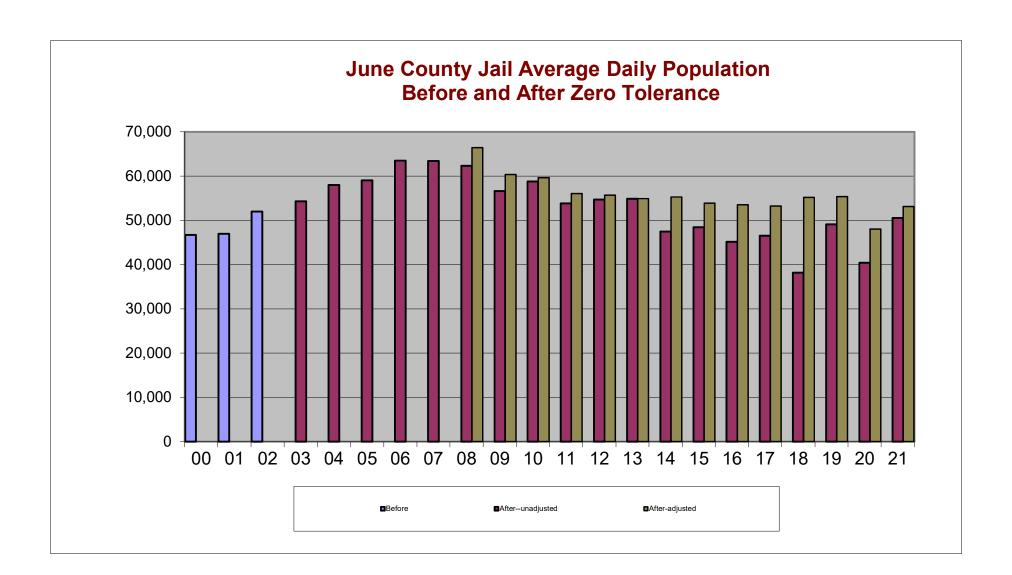
			Sentenced
	Sentenced	Total Jail	Felons as Percent of Jail
Month	Felons in Jails	Population	Population
Jul 18	9,252	50,863	18.2%
Aug 18	9,365	51,938	18.0%
Sep 18	9,440	52,326	18.0%
Oct 18	9,332	50,218	18.6%
Nov 18	9,012	47,478	19.0%
Dec 18	7,870	41,642	18.9%
Jan 19	7,359	45,249	16.3%
Feb 19	7,025	42,055	16.7%
Mar 19	8,314	48,420	17.2%
Apr 19	8,025	48,083	16.7%
May 19	7,877	46,443	17.0%
Jun 19	8,074	49,110	16.4%
Jul 19	7,876	49,346	16.0%
Aug 19	8,029	49,572	16.2%
Sep 19	8,170	49,844	16.4%
Oct 19	8,092	49,539	16.3%
Nov 19	7,947	47,689	16.7%
Dec 19	7,522	45,808	16.4%
Jan 20	7,604	48,820	15.6%
Feb 20	7,300	45,710	16.0%
Mar 20	7,997	48,324	16.5%
Apr 20	6,467	41,787	15.5%
May 20	5,026	37,421	13.4%
Jun 20	4,975	40,426	12.3%
Jul 20	4,751	37,495	12.7%
Aug 20	4,864	39,388	12.3%
Sep 20	5,200	42,111	12.3%
Oct 20	5,368	42,063	12.8%
Nov 20	6,418	44,056	14.6%
Dec 20	4,872	39,381	12.4%
Jan 21	5,576	44,761	12.5%
Feb 21	5,328	44,770	11.9%
Mar 21	5,427	44,745	12.1%
Apr 21	5,405	45,869	11.8%
May 21	5,462	46,693	11.7%
Jun 21	6,079	50,526	12.0%
Jul 21	6,227	50,362	12.4%
Aug 21	5,780	47,192	12.2%
Sep 21	6,337	49,291	12.9%

Month	Sentenced Felons in Jails	Total Jail Population	Sentenced Felons as Percent of Jail Population
Oct 21	7,089	51,142	13.9%
Nov 21	7,017	46,611	15.1%

Data Source: Florida Department of Corrections, Bureau of Research and Data Analysis, "Florida County Detention Facilities' Average Inmate Populations", various months.







Non-reporting Facilities:

Apr 96	Baker County Detention Facility, DeSoto County Jail, Nassau County Jail and Wakulla County Jail
May 96	Alachua County Detention Facility, Alachua County Work Release, Escambia County Jail/Main,
a, cc	Escambia County Jail/Annex, Escambia County Road Prison, Gadsden County Jail, Hernando
	County Jail, Indian River County Jail, Lafayette County Jail, Leon County Jail, Liberty County Jail,
	Madison County Jail, Palm Beach County/Main, St. Johns County Jail, Union County Jail,
	Wakulla County Jail
Jun 96	Alachua County Work Release Center, Baker County Detention Facility, DeSoto County Jail and
3011 30	Liberty County Jail
Jul 96	Baker County Detention Center, Duval County/Montgomery Cl, Duval County/Comm. Corrections,
301 90	
	Duval County/Goode, Gadsden County Jail, Hardee County Jail, Liberty County Jail and Pinellas
A 06	County Jail/Minimum Paker Caunty Detection Center Dade Caunty/TCK Manage Caunty Inil/Main Manage Caunty
Aug 96	Baker County Detention Center, Dade County/TGK, Monroe County Jail/Main, Monroe County
0	Jail/Plantation Key, Monroe County Jail/Marathon
Sep 96	Baker County Detention Center, Gadsden County Jail, Gilchrist County Jail, Glades County Jail,
	Monroe County Jail/Main, Monroe County Jail/Plantation Key and Monroe County Jail/Marathon
Oct 96	Dade County Jail/Main, Gadsden County Jail, Holmes County Jail, Monroe County Jail/Main,
	Monroe County Jail/Plantation and Monroe County Jail/Marathon
Nov 96	DeSoto County Jail, Gadsden County Jail, Monroe County Jail/Main, Monroe County Jail/
	Plantation and Monroe County Jail/Marathon
Dec 96	Baker County Detention Facility, Dade County Jail/Main, Dade County Jail/Women's, Dade
	County Stockade, Dade County Jail/North, Dade County Jail/ICDC, Dade County Jail West,
	Dade County Jail/TGK, Gadsden County Jail, Gulf County Jail, Highlands County Jail, Holmes
	County Jail, Lee County Jail/Main, Lee County Jail/Stockade, Monroe County Jail/Main, Monroe
	County Jail/Plantation, Monroe County Jail/Marathon, Okaloosa County Jail and Palm Beach
	County/Stockade
Jan 97	Gadsden County Jail, Gilchrist County Jail, Hendry County Jail, Lake County Jail, Monroe
	County Jail/Main, Monroe County Jail/Plantation Key, Monroe County Jail/Marathon and
	Nassau County Jail.
Feb 97	Bradford County Jail, Gadsden County Jail, Jackson County Jail, Monroe County Jail/Main,
	Monroe County Jail/Plantation Key, Monroe County Jail/Marathon, Nassau County Jail and
	Okaloosa County Jail.
Mar 97	Gadsden County Jail, Lee County Jail/Main, Lee County Jail/Stockade, Martin County Jail,
	Monroe County Jail/Main, Monroe County Jail/Plantation Key, Monroe County Jail/Marathon
	and Okaloosa County Jail.
Apr 97	Gadsden County Jail, Liberty County Jail, Manatee County Work Release, Manatee County
	Jail Central, Marion Tri-County Work Camp, Monroe County Jail/Main, Monroe County
	Jail/Plantation Key, Monroe County Jail/Marathon and Okaloosa County Jail.
May 97	Gadsden County Jail, Gilchrist County Jail, Gulf County Jail, Jackson County Jail, Marion
	Tri-County Work Camp, Monroe County Jail/Main, Monroe County Jail/Plantation Key,
	Monroe County Jail/Marathon and Okaloosa County Jail.
Jun 97	DeSoto County Jail, Manatee County Work Release, Manatee County Jail/Central,
	Marion Tri-County Work Camp, Monroe County Jail/Main, Monroe County Jail/Plantation Key,
	Monroe County Jail/Marathon.
Jul 97	DeSoto County Jail, Hillsborough County/Morgan Street, Hillsborough County/Orient Road,
· · · ·	Hillsborough County/Work Release, Hillsborough County/Falkenburg Road, Jackson County Jail,
	Lee County Jail/Main, Lee County Jail/Stockade, Leon County Jail, Marion Tri-County Work Camp,
	Polk County Jail/Main and Polk County Jail/Annex.
	. On County Camman and For County Cammanox.

None
None
Clay County Jail, Escambia County Jail/Main, Escambia County Jail/Annex, Escambia County Road
Prison, Gilchrist County Jail, and Lake County Jail.
DeSoto County Jail, Gadsden County Jail, Hardee County Jail, and Martin County Jail.
Alachua County Work Release, Dade County Jail/ICDC, and DeSoto County Jail.
Bradford County Jail, DeSoto County Jail, Lake County Jail, and Leon County Jail
Gilchrist County Jail, Lake County Jail, and Polk County Jail Annex
None
Bradford County Jail, Martin County Jail, Palm Beach County Jail/Main, Polk County Jail/Main, Polk County
Jail/Annex, St. Johns County Jail, and Wakulla County Jail. Due to technical difficulties, Taylor County only
reported 4 days worth of data.
Wakulla County Jail
Jackson County Jail, Manatee County Jail/Central, Sumter County Jail, and Wakulla County Jail.
Calhoun County Jail, Holmes County Jail, Okaloosa County Jail, and St. Lucie County Correctional Facility.
None
Baker County Detention Center and Taylor County Jail
None
Holmes County Jail and Wakulla County Jail. In addition, due to technical problems, Hillsborough County reported a
total ADP of 3,249 which is excluded because they were unable to provide a breakdown by category.
Nassau County Jail and Taylor County Jail. In addition, due to technical difficulties, Hillsborough reported a total
ADP of 3,182 which is excluded because they were unable to provide a breakdown by category.
Gadsden County Jail, Holmes County Jail, Nassau County Jail, and Taylor County Jail. In addition, due to technical
problems, Hillsborough County reported a total ADP of 3,208, which is excluded because they were unable to provide
a breakdown by category.
Taylor County Jail. In addition, due to technical difficulties, Seminole County underreported their population by an ADP
of 4.
None
Gulf County Jail and St. Lucie County Correctional Facility. In addition, due to technical difficulties, Seminole County
underreported their population by an ADP of 2.
Holmes County Jail and Leon County Jail. In addition, due to technical difficulties, Seminole County underreported
their population by an ADP of 3. Also, Broward County Conte Facility opened during May and reported for 20 days.
Bay County Jail-Main, Lee County Jails-Main and Stockade, Liberty County Jail, Martin County Jail, and Taylor County
Jail.
Gadsden County Jail, Monroe County Jails-Main, Plantation Key and Marathon. In addition, due to technical difficulties,
Broward County reported a total ADP of 4,529, which is excluded because they were unable to provide a breakdown
by category.
Gadsden County Jail and Holmes County Jail. In addition, due to technical difficulties, Broward County reported a
total ADP of 4,529, which is excluded because they were unable to provide a breakdown by category.
Charlotte County Jail and Holmes County Jail. In addition, due to technical difficulties, Broward County reported a
total ADP of 4,628, which is excluded because they were unable to provide a breakdown by category.
Gadsden County Jail and Miami-Dade County Jail/West. In addition, due to technical difficulties, Broward County
reported a total ADP of 4,577, which is excluded because they were unable to provide a breakdown by category.
Okaloosa County Jail. In addition, due to technical difficulties, Broward County reported a total ADP of 4,587,
which is excluded because they were unable to provide a breakdown by category.
Due to technical difficulties, Broward County reported a total ADP of 4455, which is excluded because they were
unable to provide a breakdown by category.
Duval County Montgomery CI, Duval County Community Corrections and Duval County Goode

Jail

	
Mar 00	Baker County Detention Center, Duval County Montgomery CI, Duval County Community Corrections, Duval
	County Goode, Jackson County Jail, Lee County Jail,/Main, and Lee County Jail/Stockade
Apr 00	Duval County Montgomery CI, Duval County Community Corrections, Duval County Goode, Holmes County Jail,
	Jackson County Jail, and St. Johns County Jail.
May 00	Duval County Montgomery CI, Duval County Community Corrections, Duval County Goode, Hendry County Jail,
	and Jackson County Jail.
Jun 00	Columbia County Jail, Duval County Montgomery CI, Duval County Community Corrections, Duval County Goode,
	Gadsden County Jail, Glades County Jail, Hernando County Jail, Hendry County Jail, Jackson County Jail, Manatee
	County Work Release, Monroe County Plantation Key, and Monroe County Marathon.
Jul 00	Holmes County Jail, Jackson County Jail, Liberty County Jail, and Manatee County Work Release. Due to technical
	difficulties, Duval County was unable to provide a breakdown by facility.
Aug 00	Holmes County Jail, Jackson County Jail, Manatee County Work Release, Monroe County Main, Monroe County
	Plantation Key, Monroe County Marathon, and Taylor County Jail. Due to technical difficulties, Duval County was
0 00	unable to provide a breakdown by facility.
Sep 00	Gadsden County Jail, Jackson County Jail, Lake County Jail, Manatee County Work Release, Monroe County Main,
	Monroe County Plantation Key, and Monroe County Marathon Jails. Due to technical difficulties, Duval County was
0.400	unable to provide a breakdown by facility.
Oct 00	DeSoto County Jail, Gadsden County Jail, Holmes County Jail, Jackson County Jail, and Manatee County Work Release
Nov 00	Gilchrist County Jail, Holmes County Jail, Jackson County Jail, Liberty County Jail, and Manatee County Work Release.
Dec 00	DeSoto County Jail, Gulf County Jail, Holmes County Jail, Jackson County Jail, Liberty County Jail, and Manatee County
	Work Release. Due to technical difficulties, Duval County was unable to provide a breakdown by facility. Also, Baker and
lan 01	and Gadsden counties only reported for 30 days.
Jan 01	DeSoto County Jail, Holmes County Jail, Jackson County Jail, Lee County Jail and Stockade, Manatee County Work
	Release, Okeechobee County Jail, Palm Beach County Jail and Stockade, and St. John's County Jail. Due to technical difficulties, Duval County was unable to provide a breakdown by facility and Taylor County reported an ADP of 126 which
Eab 01	was excluded because they were unable to provide a breakdown by category. Provided County Facilities (Main Steelands North Contract World Release and Conto), Helmon County Init, Jackson
Feb 01	Broward County Facilities (Main, Stockade, North, Contract Work Release, and Conte), Holmes County Jail, Jackson County Jail, Madison County Jail, and Manatee County Work Release. Due to technical difficulties, Duval County was
	unable to provide a breakdown by facility and Taylor County reported an ADP of 105 which was excluded because they
	were unable to provide a breakdown by radinty and raylor country reported all ABT of 100 which was excluded because they
Mar 01	Baker County Detention Center, Broward County Facilities (Main, Stockade, North, Contract Work Release, and Conte),
Wal 01	DeSoto County Jail, Gulf County Jail, Holmes County Jail, Jackson County Jail, Madison County Jail, Manatee County Work
	Release, Miami-Dade County Jail/Main, and Walton County Jail. Due to technical difficulties, Duval County was unable to
	provide a breakdown by facility. Columbia County Jail reported for only 28 days and Taylor County reported an ADP of 108
	which was excluded because they were unable to provide a breakdown by category.
Apr 01	Broward County Jails, Charlotte County Jail, Gulf County Jail, Holmes County Jail, and Jackson County Jail. Taylor County
, Ip. 0.	reported an ADP of 103 which was excluded because they were unable to provide a breakdown by category and Broward
	County reported an ADP of 4,599 which was excluded because they were unable to provide a breakdown by category.
May 01	Broward County Jails, Gulf County Jail, Holmes County Jail, and Jackson County Jail. Due to technical difficulties,
,	Gadsden County Jail reported for only 30 days and Broward County reported an ADP of 4,652 which was excluded
	because they were unable to provide a breakdown by category.
Jun 01	Gulf Count Jail, Holmes County Jail, and Jackson County Jail, Due to technical difficulties, Taylor County Jail reported an
	ADP of 97 which was excluded because they were unable to provide a breakdown by category and Broward County
	reported an ADP of 4,687 which was excluded because they were unable to provide a breakdown by category.
Jul 01	Bradford County Jail, Gulf County Jail, Holmes County Jail, and Jackson County Jail. Broward County reported an ADP
-	of 4,673 which was exclueded because they were unable to provide a breakdown by category.
Aug 01	DeSoto County Jail, Holmes County Jail, and Sumter County Jail.
Sep 01	Holmes County Jail, Nassau County Jail, and Sumter County Jail.
-	· · · · · · · · · · · · · · · · · · ·

Oct 01	Columbia County Jail, Glades County Jail, Holmes County Jail, Jefferson County Jail, Sumter County Jail, and Washington County Jail.
Nov 01	Columbia County Jail, Dixie County Jail, Gilchrist County Jail, Holmes County Jail, and Sumter County Jail. In addition,
D 04	due to technical difficulties, Broward County under reported their ADP by 671.
Dec 01	Columbia County Jail, Holmes County Jail, and Sumter County Jail.
Jan 02	Columbia County Jail, Hendry County Jail, Holmes County Jail, Liberty County Jail, and Sumter County Jail.
Feb 02	Columbia County Jail, Gulf County Jail, Holmes County Jail, and Sumter County Jail.
Mar 02	Bradford County Jail, Columbia County Jail, Gulf County Jail, Holmes County Jail, Levy County Jail, Sumter County Jail, and Walton County Jail.
Apr 02	Columbia County Jail, Holmes County Jail, Liberty County Jail, Miami-Dade TGK, and Sumter County Jail.
May 02	Gulf County Jail, Holmes County Jail, Orange County Jail, and Sumter County Jail. In addtion, due to technical difficulties,
	Orange County reported for an average of 30 days.
Jun 02	Baker County Jail, Bradford County Jail, Charlotte County Jail, Dixie County Jail, Gulf County Jail, Highlands County Jail,
	Holmes County Jail, Indian River County Jail, Liberty County Jail, St. John's County Jail, and Sumter County Jail.
Jul 02	Bradford County Jail, Gulf County Jail, Holmes County Jail, Indian River County Jail, Liberty County Jail, and St. John's
	County Jail. In addition, due to technical difficulties, Santa Rosa County reported for only 26 days
Aug 02	Gulf County Jail, Holmes County Jail, Indian River County Jail, and Liberty County. In addition, due to technical
	difficulties, Santa Rosa County reported for only 18 days
Sep 02	Gadsden County Jail, Gulf County Jail, Holmes County Jail and Okeechobee County Jail. Technical difficulties with Sumter
Oct 02	Holmes County Jail. Technical difficulties with Sumter County Jail.
Nov 02	Clay County Jail, Holmes County Jail, and Liberty County Jail. Technical difficulties with Sumter County Jail numbers.
Dec 02	Hamilton County Jail, Holmes County Jail. Technical difficulties with Sumter County Jail numbers.
Jan 03	Baker County Jail. Technical difficulties with Sumter County Jail numbers.
Feb 03	Gadsden County Jail and Liberty County Jail.
Mar 03	Duval County Jail , Gulf County Jail and Liberty County Jail.
Apr 03	Calhoun County Jail, Duval County Jail, Gulf County Jail and Hernando County Jail.
May 03	Calhoun County Jail, Duval County Jail and Gulf County Jail.
Jun 03	Calhoun County Jail, Duval County Jail
Jul 03	Baker County Jail, Gulf County Jail, and Liberty County Jail
Aug 03	Calhoun County Jail, Liberty County Jail
Sep 03	Calhoun County Jail, Hardee County Jail and Liberty County Jail
Oct 03	Hernando County Jail and Liberty County Jail
Nov 03	Calhoun County Jail, Flagler County Jail, and Liberty County Jail
Dec 03	Calhoun County Jail, Dixie County Jail, Gadsden County Jail, Gulf County Jail, Liberty County Jail, Oscelola County Jail,
	Sumter County Jail, and Walton County Jail
Jan 04	Brevard County Jail, Calhoun County Jail, Liberty County Jail, Monroe County Jail (Main Unit, Plantation Key Unit,
	Marathon Unit), Sumter County Jail, and Wakulla County Jail.
Feb 04	Calhoun County Jail, Jefferson County Jail, Monroe County Jail (Marathon Unit), and Sumter County Jail
Mar 04	Calhoun County Jail, Escambia County Jail/Main, Escambia County Road Prison, Escambia County Central
	Booking and Detention, Martin County Jail, and Okeechobee County Jail
Apr 04	Bradford County Jail, Calhoun County Jail, Liberty County Jail, Manatee County Jail, Okeechobee County Jail,
	Orange County Work Release, Wakulla County Jail, and Walton County Jail
May 04	Liberty County Jail, Sumter County Jail
Jun 04	Bradford County Jail, Monroe County Jail (Main facility), Okeechobee County Jail, Sumter County Jail, and
	Walton County Jail
Jul 04	Calhoun County Jail, Holmes County Jail, Liberty County Jail, Okeechobee County Jail, Seminole County Jail,
	Sumter County Jail, Wakulla County Jail, and Walton County Jail
Aug 04	Calhoun County Jail, Flagler County Jail, Liberty County Jail, Monroe County Jail (Plantation Key and Marathon),,
	Okeechobee County Jail, Putnam County Jail, St. Lucie County Jail, and Sumter County Jail

Sep 04	Alachua County Jail (work release), Hernando County Jail, Indian River County Jail, Lake County Jail, Manatee
	County Jail, Putnam County Jail, St. Lucie County Jail, Santa Rosa County Jail, and Walton County Jail
Oct 04	Brevard County Jail, Calhoun County Jail, Flagler County Jail, Gilchrist County Jail, Liberty County Jail,
	Monroe County Jail, Polk County Jail, Putnam County Jail, St. Lucie County Jail, Santa Rosa County Jail,
	Sumter County Jail, Union County Jail, and Walton County Jail
Nov 04	Alachua County Jail (work release), Brevard County Jail, Hendry County Jail, Hernando County Jail,
	Liberty County Jail, Monroe County Jail, Okeechobee County Jail, St. Lucie County Jail, and Sumter County Jail
Dec 04	Baker County Jail, Indian River County Jail, Liberty County Jail, Okeechobee County Jail, St. Lucie County Jail,
	and Sumter County Jail.
Jan 05	Hendry County Jail, Okeechobee County Jail, St. Lucie County Jail, Sarasota County Jail, and Sumter County Jail. Santa Rosa
	County Jail missing 5 days.
Feb 05	Bradford County Jail, Gadsden County Jail, Hendry County Jail, St. Lucie County Jail, Sumter County Jail, Walton County Jail,
	and Washington County Jail.
Mar 05	Bradford County Jail, Collier County Jail (Main Jail and Immokalee Center), Hendry County Jail, Levy County Jail, Polk County
	Jail (Central Jail only), St. Lucie County Jail, Sarasota County Jail, Sumter County Jail, and Wakulla County Jail.
Apr 05	Jefferson County Jail, Sarasota County Jail, Sumter County Jail, and Walton County Jail.
May 05	Dixie County Jail, Okeechobee County Jail, St. Lucie County Jail, Sumter County Jail, and Walton County Jail.
Jun 05	Hendry County Jail, Lafayette County Jail, Okaloosa County Jail, Okeechobee County Jail, St. Lucie Correctional Facility,
	Sarasota County Jail, Sumter County Jail, Union County Jail, and Washington County Jail.
Jul 05	Dixie County Jail, Okeechobee County Jail, Sarasota County Jail, St. Lucie County Correctional Facility, and Sumter County Jail.
Aug 05	Broward, Collier, Dixie, Hamilton, Highlands, Levy, St. Lucie, Sarasota, and Wakulla.
Sep 05	Alachua (Jail and Work Release), Bay, Dixie, Hendry, Martin, Monroe, St. Lucie, Santa Rosa, Sumter, St. Lucie, and Walton.
Oct 05	Dixie, Martin, Monroe (Main Jail, Plantation Key, and Marathon), Okeechobee, St. Lucie, Sarasota, Sumter, and Taylor
Nov 05	Dixie, Gulf, Hardee, Martin, Okeechobee, Orange, St. Lucie, Sarasota, Sumter, and Taylor
Dec 05	Dixie, Gulf, Okeechobee, Orange, St. Lucie, Sumter, and Taylor
Jan 06	Gulf County Jail, Orange County Jail, Pinellas County Jail, St. Lucie County Jail, Sarasota County Jail, and Sumter County Jail.
Feb 06	Desoto County Jail, Orange County Jail, Pinellas County Jail, and St. Lucie County Jail.
Mar 06	Dixie County Jail, Lafayette County Jail, Pinellas County Jail, and St. Lucie County Jail, and Sumter County Jail.
Apr 06	Sarasota County Jail.
дрг 00 Мау 06	Dixie, Hendry, Sarasota, and St. Lucie.
Jun 06	Dixie, Hendry, Sarasota, and St. Lucie.
Jul 06	Desoto, Dixie, Highlands, Lake, Leon, Liberty, Palm Beach(Jail/Annex), St. Johns, and Sarasota
Aug 06	Desoto, Dixie, Highlands, Lake, Leon, Liberty, Palm Beach(Jail/Annex), St. Johns, and Sarasota
Sep 06	Columbia, Flagler, St. Lucie, Taylor
Oct 06	Baker, Bradford, Columbia, Dixie, Hernando, Liberty, Palm Beach County Annex, Sarasota, and Volusia
Nov 06	Bradford, Columbia, Dixie, Liberty, and St. Lucie
Dec 06	Alachua CSO, Bradford, Columbia, Dixie, Escambia, Gadsden, Liberty, St. Lucie, Sarasota, Walton
Jan 07	Bradford, Collier County/Immokalee Jail Center, Columbia, Liberty, Wakulla, and Walton
Feb 07	Bay, Bradford, Calhoun, Columbia, DeSoto, Jefferson, Lake, Liberty, Nassau, and Walton
Mar 07	Bay, Bradford, Calhoun, DeSoto, Jefferson, Lake, Liberty, Walton and Washington
Apr 07	Bay, Bradford, Columbia, Monroe, Nassau, and Walton
дрг 07 Мау 07	Bay, Bradford, Columbia, Liberty, Nassau, and Walton
•	
Jun 07	Bay, Bradford, Glades, Jefferson, Lake, Liberty, Martin, Nassau, Sumter, Wakulla, and Walton
Jul 07	Bay, Jefferson, Lake, Liberty, Nassau, Sarasota, and Walton Rev. Lake, Nassau, Okoobbboo, Balm Reach, and Walton (total ADR for those counting 5.790)
Aug 07	Bay, Lake, Nassau, Okeechobee, Palm Beach, and Walton (total ADP for these counties=5,780)
Sep 07	Bay, Lake, Nassau, Okeechobee, Palm Beach, St. Lucie, Walton and Washington (total ADP for these counties=6,130)
Oct 07	Bay, Lake, Nassau, Okeechobee, and Walton (total ADP for these counties=2,772)
Nov 07	Bay, Calhoun, Lake, Nassau, Okeechobee, and Walton (total ADP for these counties=2,778)

Alachua, Bay, Escambia, Flagler, Lake, Nassau, Okeechobee, and Walton (total ADP for these counties=2,857)

Dec 07

Jan 08	Bay, Flagler, Jefferson, Lake, Nassau, and Walton
Feb 08	Bay, Dixie, Flagler, Lake, Nassau, Okeechobee, and Walton
Mar 08	Bay, Dixie, Flagler, Lake, Nassau, and Walton
Apr 08	Bay, Dixie, Flagler, Lake, Nassau, and St. Lucie
May 08	Bay, Flagler, Lake, Liberty, and Nassau
Jun 08	Bay, Flagler, Gadsden, Jefferson, Lake, Leon, Liberty, Nassau, and Walton
Jul 08	Bay, Flagler, Jefferson, Lake, Liberty, Nassau, St. Lucie, Sarasota, and Sumter
Aug 08	Bay, Citrus, Flagler, Jefferson, Lake, Leon, Liberty, Marion, Sarasota, and Sumter
Sep 08	Flagler, Gilchrist, Glades, Jefferson, Lake, Liberty, Manatee, Okeechobee, St. Johns, St. Lucie, Sarasota, and Sumter
Oct 08	Dixie, Flagler, Gadsden, Jefferson, Lake, Liberty, Okeechobee, St. Johns, Sarasota, and Union
Nov 08	Flagler, Gadsden, Jefferson, Lake, Lee, Liberty, Okeechobee, and Union
Dec. 08	Dixie, Flagler, Gadsden, Jackson, Jefferson, Lake, Liberty, Marion, Okeechobee
Jan. 09	Dixie, Flagler, Gadsden, Jackson, Jefferson, Lake, Liberty, Madison, Sarasota
Feb 09	Clay, Collier, Desoto, Dixie, Flagler, Franklin, Gadsden, Glades, Jefferson, Lake, Liberty, Okeechobee, Sarasota
Mar 09	Flagler, Franklin, Gadsden, Lake, Liberty
Apr 09	Dixie, Flagler, Franklin, Gadsden, Lake, Liberty, Okaloosa, Okeechobee
May 09	Flagler, Franklin, Gadsden, Liberty, Okeechobee
Jun 09	Collier, DeSoto, Dixie, Escambia, Flagler, Franklin, Gadsden, Holmes, Liberty, Okeechobee
Jul 09	DeSoto, Dixie, Flagler, Franklin, Gadsden, Gilchrist, Jefferson, Liberty, Nassau
Aug 09	DeSoto, Dixie, Flagler, Franklin, Gadsden, Liberty
Sep 09	Brevard, DeSoto, Dixie, Flagler, Franklin, Gadsden, Gilchrist, Lafayette, Liberty, Manatee, Osceola, Walton
Oct 09	DeSoto, Dixie, Flagler, Franklin, Gadsden, Liberty, Manatee, Marion, Osceola
Nov 09	DeSoto, Dixie, Flagler, Franklin, Gadsden, Liberty, Marion, Osceola, Sumter
Dec 09	DeSoto, Flagler, Gadsden, Liberty, Sumter
Jan 10	Brevard, Calhoun, Citrus, DeSoto, Dixie, Flagler, Franklin, Marion, Sumter, Walton
Feb 10	Baker, DeSoto, Dixie, Flagler, Franklin, Hamilton, Jefferson, Sumter
Mar 10	Dixie, Flagler, Franklin, Jefferson, Liberty, Nassau, Sumter
Apr 10	Dixie, Flagler, Franklin, Lafayette, Liberty, Sumter
May 10	Brevard, DeSoto, Dixie, Flagler, Franklin, Gadsden, Jefferson, Liberty, Pinellas, Sumter
Jun 10	Dixie, Flagler, Franklin, Gadsden, Liberty, Sumter
Jul 10	Dixie, Flagler, Franklin, Gadsden, Hendry, Levy, Liberty, Okaloosa, Osceola, Sumter
Aug 10	Baker, Dixie, Flagler, Franklin, Gadsden, Hendry, Indian River, Lafayette, Leon, Liberty, Okaloosa, Osceola, Palm Beach, Sumter
Sep 10	Baker, Dixie, Flagler, Franklin, Gadsden, Hendry, Lafayette, Liberty, Sumter
Oct 10	Baker, Dixie, Flagler, Franklin, Gadsden, Hendry, Lafayette, Liberty, Palm Beach, Sumter, Walton
Nov 10	Baker, Dixie, Flagler, Franklin, Hendry, Lafayette, Liberty, Monroe, Palm Beach, Sumter, Walton
Dec 10	Baker, Brevard, Dixie, Flagler, Franklin, Lafayette, Liberty, Palm Beach, Sumter, Suwannee
Jan 11	Clay, DeSoto, Flagler, Franklin, Liberty, Madison, Marion, Palm Beach, Sumter
Feb 11	Clay, DeSoto, Flagler, Franklin, Lafayette, Lake, Liberty, Palm Beach, Sumter
Mar 11	Baker, Columbia, DeSoto, Flagler, Franklin, Lafayette, Liberty, Palm Beach, Sumter
Apr 11	DeSoto, Flagler, Franklin, Holmes, Lafayette, Liberty, Palm Beach, Sumter
May 11	DeSoto, Flagler, Franklin, Liberty, Palm Beach, Sumter
Jun 11	DeSoto, Flagler, Franklin, Jefferson, Liberty, Palm Beach, Sumter
Jul 11	Clay, Miami-Dade, Flagler, Franklin, Holmes, Liberty, Palm Beach, Walton
Aug 11	Miami-Dade, Flagler, Franklin, Liberty, Palm Beach, Union, Walton
Sep 11	Charlotte, Miami-Dade, Flagler, Franklin, Liberty, Marion, Palm Beach, Union, Walton
Oct 11	Charlotte, Flagler, Franklin, Jackson, Liberty, Marion, Palm Beach, Walton
Nov 11	Clay, Flagler, Franklin, Liberty, Marion, Palm Beach, Putnam, Walton
Dec 11	Flagler, Franklin, Gadsden, Liberty, Putnam, Walton
Jan 12	Flagler, Franklin, Hamilton, Liberty, Walton

Feb 12	Calhoun, Flagler, Holmes, Indian River, Marion, Walton
Mar 12	Calhoun,, Flagler, Holmes, Jefferson, Lake, Levy, Liberty, Miami-Dade, Sumter, Walton
Apr 12	Calhoun, Flagler, Gadsden, Gilchrist, Holmes, Jefferson, Liberty, St. Johns, Walton
May 12	Calhoun, Flagler, Franklin, Holmes, Liberty, Union, Walton
Jun 12	Calhoun, Clay, Flagler, Holmes, Liberty, Walton
Jul 12	Calhoun, Escambia, Flagler, Holmes, Liberty, Union, Walton
Aug 12	Calhoun, Clay, Escambia, Flagler, Holmes, Jackson, Jefferson, Lake, Liberty
Sep 12	Calhoun, Columbia, Flagler, Franklin, Holmes, Jackson, Lake, Liberty
Oct 12	Calhoun, Flagler, Gadsden, Holmes, Lake, Liberty, Sumter, Union
Nov 12	Calhoun, Flagler, Holmes, Lake, Liberty, Miami-Dade
Dec 12	Calhoun, Flagler, Holmes, Jefferson, Liberty
Jan 13	Calhoun, Flagler, Holmes, Okeechobee
Feb 13	Calhoun, Flagler, Holmes, Jefferson, Lake. Okeechobee, Seminole, Taylor
Mar 13	Calhoun, Flagler, Holmes, Okeechobee
Apr 13	Flagler, Holmes
May 13	Holmes, Jefferson, Palm Beach
Jun 13	Holmes
Jul 13	Holmes, St. Johns
Aug 13	Calhoun, Holmes, Indian River, Sumter, Taylor
Sep 13	Holmes, Indian River, Marion Sumter
Oct 13	Highlands, Holmes, Lafayette, Marion, Okeechobee, Sumter
Nov 13	Holmes, Lafayette, Marion
Dec 13	Brevard, Holmes, Lafayette, Lake, Liberty, Marion, Union
Jan 14	Brevard, Holmes, Jackson, Lafayette, Lake, Liberty, Marion, Sumter
Feb 14	Brevard, Gilchrist, Holmes, Jackson, Lafayette, Lake, Levy, Marion, Okaloosa, Sarasota, Taylor, Union
Mar 14	Collier, Holmes, Jackson, Lafayette, Lake, Marion, Sarasota
Apr 14	Holmes, Jackson, Lafayette, Lake, Marion, Sarasota, Sumter, Taylor
May 14	Holmes, Jackson, Lafayette, Lake, Marion, Seminole, Taylor
Jun 14	Dixie, Holmes, Jackson, Lafayette, Lake, Liberty, Marion, Pasco, Polk, Putnam, Sarasota, Taylor
Jul 14	Baker, Broward, Holmes, Indian River, Jackson, Lafayette, Lake, Liberty, Marion, Monroe, Pinellas, Sarasota, Seminole, Union
Aug 14	Broward, Hardee, Holmes, Jackson, Lafayette, Lake, Liberty, Marion, Monroe, Pasco, Sarasota, Seminole, Wakulla, Walton
Sep 14	Dixie, Holmes, Lafayette, Lake, Levy, Liberty, Marion, Sarasota, Seminole, Wakulla, Walton
Oct 14	Holmes, Lafayette, Lake, Levy, Liberty, Marion, Putnam, St. Johns, Sarasota, Sumter, Walton
Nov 14	Holmes, Lafayette, Lake, Levy, Liberty, Marion, Sarasota
Dec 14	Holmes, Lafayette, Lake, Levy, Liberty, Marion, Sarasota
Jan 15	Holmes, Lafayette, Lake, Levy, Liberty, Marion, Sarasota
Feb 15	Gulf, Jackson, Lafayette, Lake, Levy, Liberty
Mar 15	Lafayette, Lake, Levy, Liberty
Apr 15	Lafayette, Lake, Levy, Liberty
May 15	Lafayette, Lake, Levy, Liberty
Jun 15	Lafayette, Lake, Levy, Liberty, Pasco, Pinellas, Taylor, Union, Walton
Jul 15	Bay, Hernando, Holmes, Lafayette, Lake, Levy, Liberty, Marion, Pasco, Pinellas, Putnam, Seminole, Taylor, Walton
Aug 15	Baker, Brevard, Clay, Collier, DeSoto, Dixie, Franklin, Hendry, Hernando, Holmes, Jackson, Lafayette, Lake, Levy, Liberty, Nassau,
	Okeechobee, Pasco, Putnam, St. Johns, Walton
Sep 15	Sep: Brevard, Clay, DeSoto, Gilchrist, Glades, Gulf, Holmes, Lafayette, Lake, Levy, Liberty, Nassau, Pasco, Union, Walton
Oct 15	Collier, DeSoto, Duval, Gulf, Hamilton, Highlands, Holmes, Jackson, Lafayette, Lake, Levy, Liberty, Nassau, Pasco, St. Johns,
	Santa Rosa, Union, Walton
Nov 15	DeSoto, Gulf, Holmes, Jackson, Lafayette, Lake, Levy, Nassau, Palm Beach, Pasco, Walton
Dag 15	Decreased Decreta Divis Culf Hamanda Halman Jackson Laferente Lake Lavy Nasacy Coronata Union Walton

Broward, DeSoto, Dixie, Gulf, Hernando, Holmes, Jackson, Lafayette, Lake, Levy, Nassau, Sarasota, Union, Walton

Dec 15

Jan 16	Alachua, Brevard, Broward, Dixie, Gilchrist, Glades, Holmes, Lafayette, Levy, Okaloosa, Orange, Putnam, Sarasota, Seminole, Volusia, Walton
Feb 16	Brevard, Broward, DeSoto, Dixie, Hernando, Highlands, Holmes, Lafayette, Lake, Levy, Nassau, Okaloosa, Putnam, Sarasota,
10010	Seminole, Union, Walton
Mar 16	Baker, Bay, Brevard, Broward, Holmes, Jefferson, Lafayette, Lake, Levy, Nassau, Okaloosa, St. Johns, Sarasota, Taylor, Union,
	Walton
Apr 16	Bay, Brevard, Clay, Holmes, Jackson, Lafayette, Lake, Levy, Nassau, Orange, Putnam, Sarasota, Seminole, Union
May 16	Charlotte, Gilchrist, Hendry, Hernando, Holmes, Lafayette, Lake, Levy, Nassau, Okaloosa, Putnam, Sarasota, Seminole, Taylor
Jun 16	Bay, Clay, Hernando, Holmes, Lafayette, Lake, Levy, Okaloosa, Orange, Sarasota, Seminole
Jul 16	Bay, Broward, Charlotte, Clay, DeSoto, Dixie, Duval, Escambia, Gadsden, Gilchrist, Glades, Gulf, Hendry, Hernando, Holmes,
	Jackson, Lafayette, Levy, Liberty, Nassau, Okaloosa, Okeechobee, Orange, Seminole, Taylor
Aug 16	Bay, Broward, Charlotte, Citrus, Clay, DeSoto, Dixie, Duval, Escambia, Franklin, Gadsden, Gilchrist, Glades, Gulf, Hendry, Hernando,
	Holmes, Jackson, Lafayette, Lake, Levy, Liberty, Monroe, Nassau, Okaloosa, Okeechobee, Orange, Pinellas, Sarasota, Seminole,
	Taylor
Sep 16	Broward, Charlotte, Citrus, Clay, DeSoto, Dixie, Duval, Escambia, Gadsden, Gilchrist, Glades, Gulf, Hernando, Holmes, Jackson,
	Lafayette, Lake, Levy, Liberty, Monroe, Nassau, Okaloosa, Taylor, Washington
Oct 16	Bay, Broward, Clay, Dixie, Glades, Gulf, Hendry, Hernando, Holmes, Lafayette, Lake, Levy, Liberty, Monroe, Nassau, Okaloosa,
	Orange, Seminole
Nov 16	Charlotte, Clay, Dixie, Gadsden, Gilchrist, Hernando, Holmes, Lafayette, Lake, Levy, Liberty, Santa Rosa, Seminole
Dec 16	Baker, Broward, Clay, Dixie, Glades, Hernando, Holmes, Lafayette, Lake, Levy, Liberty, Okaloosa, Orange, Seminole, Taylor
Jan 17	Broward, Clay, Dixie, Gilchrist, Glades, Holmes, Lafayette, Lake, Levy, Nassau, Seminole, Taylor, Union
Feb 17	Holmes, Lafayette, Lake, Levy, Okaloosa, Seminole
Mar 17	Gilchrist, Holmes, Lafayette, Lake, Levy
Apr 17	Dixie, Gilchrist, Glades, Hernando, Holmes, Lafayette, Lake, Levy, Liberty, Nassau, Orange, Seminole
May 17	DeSoto, Dixie, Glades, Hardee, Hernando, Holmes, Lafayette, Lake, Levy, Liberty, Martin, Nassau, Orange, Seminole
Jun 17	Broward, Columbia, Dixie, Gilchrist, Glades, Holmes, Lafayette, Lake, Levy, Liberty, Nassau, Seminole, Washington
Jul 17	Broward, Dixie, Glades, Gulf, Hernando, Holmes, Lafayette, Lake, Levy, Liberty, Nassau, Okeechobee, Orange, St. Lucie,
	Seminole, Sumter, Taylor
Aug 17	Baker, Clay, Dixie, Gadsden, Gilchrist, Glades, Gulf, Hamilton, Holmes, Lafayette, Lake, Levy, Liberty, Nassau, Putnam, Taylor,
	Volusia
Sep 17	Baker, Dixie, Gilchrist, Glades, Gulf, Holmes, Lafayette, Lake, Levy, Liberty, Nassau, Pasco, Taylor
Oct 17	Baker, Collier, Dixie, Gilchrist, Glades, Gulf, Hernando, Holmes, Indian River, Lafayette, Lake, Levy, Liberty, Nassau, Osceola,
	Sarasota, Taylor, Washington
Nov 17	Baker, DeSoto, Dixie, Gilchrist, Glades, Hernando, Holmes, Lafayette, Lake, Levy, Liberty, Sarasota, Seminole, Taylor
Dec 17	Brevard, DeSoto, Dixie, Gilchrist, Gulf, Hernando, Holmes, Lafayette, Lake, Levy, Liberty, Marion, Osceola, Sarasota, Taylor
Jan 18	DeSoto, Dixie, Gilchrist, Hernando, Holmes, Lafayette, Lake, Levy, Liberty, Sarasota, Taylor
Feb 18	DeSoto, Dixie, Gilchrist, Glades, Hardee, Hernando, Holmes, Lafayette, Lake, Levy, Liberty, Sarasota, Seminole, Taylor
Mar 18	Baker, DeSoto, Dixie, Gilchrist, Glades, Gulf, Holmes, Lafayette, Lake, Levy, Liberty, Manatee, Osceola, Sarasota, Taylor
Apr 18	DeSoto, Dixie, Gadsden, Gilchrist, Hendry, Holmes, Lafayette, Lake, Levy, Liberty, Pasco, Taylor
May 18	Columbia, DeSoto, Dixie, Gadsden, Gilchrist, Hamilton, Holmes, Lafayette, Lake, Levy, Liberty, Okeechobee, Sarasota, Taylor,
	Wakulla
Jun 18	Broward, DeSoto, Dixie, Gadsden, Gilchrist, Glades, Hamilton, Hendry, Holmes, Lafayette, Lake, Leon, Levy, Liberty, Manatee,
	Okaloosa, Orange, Palm Beach, Pinellas, Santa Rosa, Sarasota, Taylor, Union
Jul 18	Baker, Hillsborough, Holmes, Lafayette, Lake, Levy, Liberty, Taylor
Aug 18	Glades, Gulf, Hillsborough, Holmes, Lafayette, Lake, Levy, Liberty, Taylor
Sep 18	Hamilton, Hillsborough, Holmes, Lafayette, Lake, Levy, Liberty, Taylor
Oct 18	Calhoun, Clay, Columbia, Franklin, Glades, Hamilton, Hernando, Hillsborough, Holmes, Lafayette, Lake, Levy, Liberty, Sumter, Taylor
Nov 18	Glades, Gulf, Hillsborough, Holmes, Jackson, Lafayette, Lake, Levy, Liberty, Manatee, Okaloosa, Sarasota, Taylor
Dec 18	Citrus, Dixie, Hamilton, Hernando, Hillsborough, Holmes, Jackson, Lafayette, Lake, Levy, Liberty, Manatee, Nassau, Okaloosa,

Putnam, St. Lucie, Sarasota, Seminole, Taylor
Baker, Hamilton, Hernando, Okaloosa, Sarasota, St. Lucie, Union
Dixie, Hamilton, Lee, Manatee, Nassau, Okaloosa, Orange, Sarasota
Dixie, Nassau, Okeechobee
Clay, Dixie, Glades, Okaloosa, Okeechobee
Dixie, Glades, Okaloosa, Orange
Dixie, Gadsden, Okaloosa, Okeechobee
Dixie, Gadsden, Okaloosa, Okeechobee
Dixie, Gadsden, Okaloosa, Okeechobee
Dixie, Gadsden, Glades, Okaloosa, Okeechobee
Dixie, Gadsden, Glades, Okaloosa
Dixie, Gadsden, Glades, Hendry, Okaloosa
Dixie, Gadsden, Glades, Hendry, St. Lucie
Gadsden, Lee
Gadsden, Hillsborough, Jackson, Lee, St. Lucie
Gadsden, Jackson, Putnam
Baker, Gadsden, Gilchrist, Jackson, Putnam
Duval, Gadsden, Jackson, Leon, Nassau, Seminole
Duval, Gadsden, Jackson, Pasco, Seminole
Baker, Duval, Indian River, Jackson, Martin, Putnam, Seminole
Duval, Indian River, Jackson, Leon, Seminole
Duval, Jackson, Martin, Seminole
Baker, Duval, Gadsden, Jackson, Martin, Okeechobee, Sarasota, Seminole
Baker, Duval, Gulf, Jackson, Nassau, Okeechobee, Seminole, St. Johns
Baker, Duval, Gadsden, Hendry, Hernando, Jackson, Manatee, Nassau, Okeechobee, Palm Beach, Seminole, Volusia
Duval, Hernando, Lake, Nassau, Okeechobee, Seminole
Citrus, Hernando, Highlands, Lake, Manatee, Marion, Nassau, Seminole
Columbia, DeSoto, Gadsden, Hernando, Highlands, Lake, Manatee, Okeechobee, Seminole, Volusia, Washington
Gadsden, Hernando, Highlands, Lake, Manatee, Nassau, Putnam, Seminole, St. Johns, Wakulla
Gadsden, Gilchrist, Hernando, Highlands, Lake, Martin, Nassau, Putnam, Seminole, St. Johns
Gulf, Lake
Gulf, Lake
Lake, Martin, Okeechobee, Polk, Putnam
Gadsden, Lake, Manatee, Martin, Seminole
Gadsden, Gulf, Hernando, Manatee, Okeechobee

Duval, Gadsden, Gulf, Hardee, Hernando, Ma atee, Okeechobee, Wakulla

Nov 21